RESEARCH PAPER





Overcoming among-lineage rate heterogeneity to infer the divergence times and biogeography of the clubmoss family Lycopodiaceae

Weston Testo¹ | Ashley Field^{2,3} | David Barrington¹

Correspondence

Weston Testo, Department of Plant Biology, University of Vermont, Burlington, VT. Email: westontesto@gmail.com

Funding information

Division of Environmental Biology, Grant/ Award Number: 1601502; National Science Foundation, Grant/Award Number: DEB-1601502

Editor: Lars Chatrou

Abstract

Aim: To infer divergence times and historical biogeography of the cosmopolitan lycophyte family Lycopodiaceae.

Location: Worldwide.

Methods: We generated time-calibrated phylogenies of the Lycopodiaceae based on six regions of chloroplast DNA using a node-dating approach implemented in BEAST with eight fossil calibrations. To investigate effects of among-lineage substitution rate heterogeneity on divergence time estimation, we compared the performance of two relaxed clock models: an uncorrelated lognormal clock model and a random local clock (RLC) model. The historical biogeography of the family was inferred using two Bayesian models implemented in BioGeoBEARS.

Results: Divergence time estimates for major groups of the Lycopodiaceae obtained using the two substitution clock models differed substantially, and the RLC model was a better fit. The Lycopodiaceae crown group age is estimated to be late Devonian, and most deep divergence events date to the Carboniferous, with most extant species diversity accumulating during the Cenozoic. The timing of divergences of major clades in the Lycopodiaceae corresponds to the breakup of the Pangaean and Gondwanan supercontinents. Long-distance dispersal events are relatively common, but generally do not appear to be followed by subsequent radiations.

Main conclusions: Accounting for among-lineage substitution rate heterogeneity improves divergence time estimates for the Lycopodiaceae. The family has a deep evolutionary history, and continent-scale vicariance events in the Mesozoic appear to have been associated with major cladogenesis events, with long-distance dispersal playing a relatively minor role.

KEYWORDS

clubmoss, Gondwana, long-distance dispersal, Pangaea, phylogenetics, vicariance

1 | INTRODUCTION

Comprising three extant families (Isoetaceae, Lycopodiaceae and Selaginellaceae), the lycophytes hold an important phylogenetic position sister to all other extant vascular plants (Wickett et al., 2014). This ancient lineage has its origins in the Silurian (Garratt,

Tims, Rickards, Chambers, & Douglas, 1984; Rickards, 2000) and was among the dominant life-forms in Earth's ecosystems through the Carboniferous (DiMichele, Stein, & Bateman, 2001). Though modern lycophyte diversity and ecological prominence pales in comparison to that of their Palaeozoic relatives, and they are today overshadowed by seed plants and ferns, understanding the

¹Department of Plant Biology, University of Vermont, Burlington, Vermont

²Department of Environment and Sciences, Queensland Herbarium, Mt Cooth-tha Botanic Gardens, Cairns, Qld, Australia

³Australian Tropical Herbarium, James Cook University, Cairns, Qld, Australia

evolutionary history of the group is important because it provides insight into the timing and patterns of early land plant diversification. Recent studies have examined the divergence timing and historical biogeography of the Isoetaceae (Pereira, Labiak, Stützel, & Schulz, 2017) and Selaginellaceae (Klaus, Schulz, Bauer, & Stützel, 2017; Weststrand, 2016); however, the only dated phylogeny of the Lycopodiaceae (Wikström & Kenrick, 2001) was published more than 15 years ago and did not include a biogeographical analysis.

Though the Wikström and Kenrick study was an important early application of divergence time estimation (DTE) and has provided insight into the timing of lycophyte diversification, it does have significant limitations. First, fewer than 10% of described Lycopodiaceae species were included in the phylogeny. Sparse taxon sampling can lead to biased divergence time estimates (Duchêne, Lanfear, & Ho, 2014; Linder, Hardy, & Rutschmann, 2005; Renner, 2005; Zheng & Wiens, 2015), especially in the absence of sufficient fossils for node calibration, as is the case in the Lycopodiaceae. Furthermore, among-lineage substitution rate heterogeneity poses a significant challenge to DTE, especially when models that assume some sort of a molecular clock are used (Drummond & Suchard, 2010; Sanderson, 1997; Welch & Bromham, 2005). Since the Wikström and Kenrick study was published, methods that explicitly permit among-lineage rate heterogeneity have been developed (Drummond, Ho, Phillips, & Rambaut, 2006; Drummond & Rambaut, 2007; Drummond & Suchard, 2010; Renner, 2005); these have provided markedly different estimates of divergence times in numerous clades of organisms (Bell, Soltis, & Soltis, 2010; Douzery, Snell, Bapteste, Delsuc, & Philippe, 2004; Magallón, Gómez-Acevedo, Sánchez-Reyes, & Hernández-Hernández. 2015: Smith. Beaulieu. & Donoghue. 2010: Testo & Sundue. 2016). Given the demonstrated high rates of substitution in Selaginella (Korall & Kenrick, 2004) and evidence (from molecular branch lengths) of similarly elevated rates in some taxa in the Lycopodiaceae (Field, Testo, Bostock, Holtum, & Waycott, 2016), we expect that more sophisticated dating analyses may improve estimates of divergence times in the Lycopodiaceae as well.

The aim of this paper was to infer the evolutionary history of the Lycopodiaceae with improved marker and taxon sampling and more sophisticated analyses than were available to Wikström and Kenrick (2001). We increase sampling within the Lycopodiaceae to >50% of the family's diversity, use sequence data from six chloroplast markers, and incorporate eight fossil calibrations to construct our phylogeny and infer divergence times. To understand and mitigate the effects of among-lineage rate heterogeneity on our age estimates, we carry out model comparison between two relaxed molecular clock models implemented in BEAST—an uncorrelated lognormal clock (UCLN) and a random local clock (RLC)—and compare date estimates obtained using each method. Finally, we infer the historical biogeographical history of the Lycopodiaceae to place the diversification of the family within the context of Earth's complex geologic history and to elucidate the relative roles of vicariance and long-distance dispersal.

2 MATERIALS AND METHODS

2.1 | Taxon sampling

Ingroup sampling included a total of 199 taxa, representing all 16 Lycopodiaceae genera (Pteridophyte Phylogeny Group I, 2016). Species were sampled from all regions globally where significant species richness has been described. In some cases, multiple accessions of a given named taxon were included when that species was known to be polyphyletic and comprised of multiple cryptic species; these were treated as independent taxa in our analyses. Outgroups were selected from the sister families Selaginellaceae and Isoetaceae as well as representatives of the other major land plant lineages; representatives of outgroups were selected with a focus on capturing the deepest divergences in their corresponding clade.

2.2 | DNA extraction, amplification and sequencing

Total genomic DNA was extracted from silica-dried leaf material or herbarium specimens using a standard CTAB extractions protocol (Doyle & Doyle, 1987). PCR was performed in 25 µl mixtures of 12.5 µl Bullseye Tag mix (MIDSCI, St. Louis), 9 µl water, 1.25 µl each of 10 mm forward and reverse primers, and 1 μ l of 10–20 ng \times μ l⁻¹ DNA. Six regions of chloroplast DNA (rbcL, psbA-trnH, rps4-trnS, trnL, trnL-trnF and trnP-petG IGS) were amplified; amplification primers and reaction conditions are provided in Table 1. All primers were designed for this study based on publicly available chloroplast genome sequences. PCR products were purified using shrimp alkaline phosphatase and subsequently diluted to $2 \text{ ng} \times \mu \text{l}^{-1}$. DNA sequencing was performed in both forward and reverse directions using BigDve chemistry on an ABI 3730xl DNA analyzer at Genewiz. South Plainfield, New Jersey, USA and at Australian Genome Research Facility, University of Queensland, Australia. Sequences were assembled in Geneious 10.0.3 (Biomatters, Ltd.) and were visually inspected and manually edited as needed. Voucher information and GenBank accession numbers are provided in Appendix S1 in the Supporting Information.

2.3 | Divergence time analyses

Sequences for each region were aligned with the MAFFT (Katoh, Misawa, Kuma, & Miyata, 2002) plugin in Geneious using a gap-open penalty of 1.1–1.4 and an offset value of 0.123. We used jModelT-est 2 (Darriba, Taboada, Doallo, & Posada, 2012) on each marker partition to identify best-fitting substitution models for downstream phylogenetic analyses (Table 1); the concatenated six marker dataset was used for all subsequent analyses. To facilitate computation, we generated a starting tree for all DTE analyses using a maximum likelihood approach implemented in RAxML 8.2.10 (Stamatakis, 2006) implemented in the Cipres Science Gateway portal (Miller, Pfeiffer, & Schwartz, 2010). To generate the starting tree, the GTR+Γ substitution model was employed across all partitions following the suggestion of Stamatakis (2006), and the monophyly of seed plants, ferns

TABLE 1 Nucleotide substitution model parameters for each marker used, primers used for PCR and sequencing, and PCR conditions. PCR conditions include time in seconds on the top row and temperature in degrees Celsius on the bottom row of each cell

Marker	Aligned length	% missing	Best model	Primers	PCR conditions denat./ anneal/exten
petG-trnP	656	9%	TIM1+I+G	GATGTAGCGCAGCTTGGTAGC (f)	45/45/60
				ATGGTTGAAGCTCTCTTATCCGG (r)	94/55/72
psbA-trnH	419	23%	K80+G	GTTATGCATGAACGTAATGCTC (f)	45/45/60
				CGCGCATGGATTCACAATCC (r)	94/48/72
rbcL	1,417	56%	TIM1+I+G	ATGTCACAAACGGAGACTAAAGC (f)	45/45/90
				TCAGGACTCCACTTACTAGCTTCACG (r)	94/53/72
rps4-trnS	657	19%	GTR+I+G	ATGTCCCGTTATCGAGGACCTC (f)	45/45/60
				TTACCGAGGGTTCGAATCCCTC (r)	94/55/72
trnL	510	22%	F81+G	CGAAATCGGTAGACGCTACG (f)	45/45/60
				GGGGATAGAGGGACTTGAAC (r)	94/52/72
trnL-trnF	862	30%	GTR+I+G	GGTTCAAGTCCCTCTATCCC (f)	45/45/60
				ATTTGAACTGGTGACACGAG (r)	94/55/72

and lycophytes was enforced. The resulting best tree was retained for use in subsequent analyses; this tree is available in Appendix S2.

We performed all DTE analyses in BEAST 2.4.5, using the Cipres Science Gateway portal (Miller et al., 2010). For all analyses, the matrix was partitioned by marker, and substitution models were assigned to each partition following the results of our model test analysis. We ran the analyses with trees linked and rates unlinked. Because of a priori evidence of significant rate heterogeneity both between the Lycopodiaceae and one of its sister families (Selaginellaceae) as well as within the Lycopodiaceae itself, special care was taken to consider the effect of molecular clock models on DTE. We compared the performance of two molecular clock models: an UCLN model (Drummond et al., 2006), in which different rates are assigned to each branch from a lognormal distribution of values, and a RLC model (Drummond & Suchard, 2010), which allows for a set of distinct substitution rate regimes to be applied locally across a phylogeny. The UCLN model allows for substitution rates for each branch in the phylogeny to be drawn from a single unimodal prior distribution, whereas the RLC model works by proposing and comparing various regimes of local strict clocks; each of these clocks can arise along any branch in the phylogeny and is applied to a set of descendent branches. Evidence from both real and simulated datasets suggests that RLC models outperform UCLN models when sudden shifts in substitution rates occur across a phylogeny (Bellot & Renner, 2014; Crisp, Hardy, & Cook, 2014; Dornburg, Brandley, McGowen, & Near, 2012), but it may be a poor fit in cases where rate variation is not punctuated along the phylogeny.

For all analyses, a birth–death tree prior was selected with a uniform prior from 0–10 for speciation rate and 0–1 for relative extinction rate; starting values were 1.0 for speciation and 0.5 for relative extinction. For each analysis, we performed three separate MCMC runs of 100 million generations and sampled every 40,000 generations, resulting in 2,500 trees per run and 7,500 trees in total. The resulting log files were inspected for convergence and adequate sampling using Tracer 1.6 (Drummond & Rambaut, 2007); ESS values

all exceeded 200 and the first 20% of trees were discarded as burnin. A maximum credibility tree was generated from the remaining 6,000 trees. The fit of alternative clock models was compared by performing path sampling analyses (Baele, Li, Drummond, Suchard, & Lemey, 2013; Baele et al., 2012) and calculating Bayes factors. Both the UCLN and RLC trees are provided in the Supporting Information, as Appendices S3 and S4, respectively.

A node-dating approach incorporating eight fossils was used to calibrate the timing of divergences across the land plant phylogeny. In all cases, minimum ages assigned to fossils were based on the age of the oldest stratigraphic layer from which the fossil is known. To constrain the most recent common ancestor (MRCA) of land plants, we took a conservative approach and assigned a uniform distribution from 472-444 Ma, bridging the span of time between the oldest likely land plant fossils (cryptospores from the Middle Ordovician of Argentina; Rubinstein, Gerrienne, de la Puente, Astini, & Steemans, 2010) and the oldest fossils of certain affinity to the embryophyte lineage (trilete spores from the Silurian in Sweden, Steemans et al., 2009). All other fossil calibrations were provided lognormal prior distributions defined with the lower bound at the oldest age of the fossil and $\mu = 3$ and $\sigma = 1$, providing a prior shape that places the highest probability at an age just older than the fossil and 95% of the prior space within bounds of 100 Myr older than the fossil. We chose this conservative application of priors to allow the fossil record to constrain key divergence events in the land plant phylogeny, while allowing the possibility that lineages could predate their appearance in the fossil record by a considerable amount.

The node marking the divergence of lycophytes and euphyllophytes was constrained at a minimum age of 420 Ma based on the lycophyte *Baragwanathia longifolia*, which dates to the Upper Silurian (Garratt et al., 1984; Hueber, 1992). The node marking the divergence of heterosporous and homosporous lycophytes was constrained to a minimum age of 385 Ma, based on *Leclerqia complexa*, which belongs to the stem lineage subtending Selaginellaceae and Isoetaceae and is known from the Middle Devonian (Meyer-

Berthaud, Fairon-Demaret, Steemans, Talent, & Gerrienne, 2003). The crown node of the Selaginellaceae was given a minimum age of 311 Ma, based on Selaginella suissei, which dates to the mid-Pennsylvanian and clearly belongs to the Selaginellaceae (Thomas, 1997). The euphyllophyte crown node was assigned a minimum age of 385 Ma based on Ibyka, dating to the Middle Devonian (Skog & Banks, 1973), which has affinities to the fern lineage (Kenrick & Crane, 1997). The divergence of the Equisetales from the remainder of the ferns was given a minimum age of 346 Ma, given the occurrence of the Equisetalean Archaeocalamites in the Lower Carboniferous (Bateman, 1991). The crown node of leptosporangiate ferns was constrained at a minimum of 299 Ma, based on Grammatopteris, which belongs to Osmundales and is known from the Lower Permian (Skog, 2001). The seed plant crown node was given a minimum age of 323 Ma, corresponding the occurrence of Cordaitalean fossils from near the Lower-Upper Carboniferous boundary, which we interpret as members of an early divergent gymnosperm lineage, following Crane (1985).

2.4 | Ancestral range estimation

We inferred the biogeographical history of the Lycopodiaceae using the R package 'BioGeoBEARS' (Matzke, 2013) using a dispersal-extinction-cladogenesis (DEC) model (Ree & Smith, 2008) on the maximum credibility tree from our RLC DTE analysis. We ran the analysis with two variants of the DEC model, one with and one without the "jump" parameter (j) of Matzke (2014); these models were compared using a log-likelihood ratio test, and the better-fitting model was selected. Species distributions were determined through examination of floras (Mickel & Smith, 2004; Øllgaard, 1995; Wagner & Beitel, 1992: Wu. Dong. & Raven. 2013), taxonomic treatments (Øllgaard. 1989, 1992) and examination of herbarium specimens and scans from the following herbaria: AAU, B, BHCB, BISH, BM, BO, BONN, BR, BRI, CANB, CHR, CNS, COL, CR, E, FI, GH, GOET, HAL, HO, HUA, JCT, KLU, K, L, LD, LE, LINN, MEL, MICH, MO, NSW, NY, P, PR, PRC, QRS, S, S-P, SING, TUD, U, UC, US, UPS, VT and W. Nine biogeographical areas were included in the analysis: North America, Central and tropical South America, south-eastern Brazil, temperate South America, Eurasia, Africa and Madagascar, Eastern Asia, Southeast Asia and Oceania. These areas were chosen because they reflect the biogeographical patterns observed in the Lycopodiaceae and generally represent geologically distinct regions across most of the family's deep evolutionary history. We did not impose any limits on the maximum number of areas that could be occupied by a given taxon, and all combinations of areas were allowed, as one extant species, Lycopodium clavatum, occupies all of them. To account for change in geographic proximity of landmasses over time, we incorporated four different dispersal probability matrices in our analysis, with each corresponding to nonoverlapping periods of time. The time periods were defined as follows: more than 200, 200-100, 100-50 and 50-0 Ma; these time slices were chosen to reflect major motifs of continental drift, including the disintegration of Pangaea, the subsequent separation of both Laurasia and Gondwana, and the gradual shift of the resulting continents to their current positions. The bias towards finer division among more recent time slices is due to the fact that most diversification within the family appears to have occurred within the last 100 Myr. Attempts to run the analysis with additional time slices caused the analysis to take several weeks without approaching completion. The values provided in the dispersal matrices were based on rough estimates of the distance between landmasses and, for the most recent time slice, the directions of prevailing winds and general patterns of migration exhibited by wind-dispersed plant groups. The values assigned are arbitrary (see Ree & Smith, 2008) but represent our best estimates of relative dispersal probabilities among regions at different time periods. Species distributions and our dispersal matrices are provided as in the Supporting Information as Appendices S5 and S6 respectively.

3 | RESULTS

3.1 | Divergence time estimation

Our ML best tree recovered phylogenetic relationships generally concordant with those previously reported within the Lycopodiaceae (Field et al., 2016) and within other major lineages, and the relationships among major land plant lineages were consistent with those recovered in recent large-scale analyses (Magallón, Hilu, & Quandt, 2013; Testo & Sundue, 2016; Wickett et al., 2014). Support values in both the UCLN and RLC trees are generally high, except in some recently divergent clades, where support in moderate to weak (Appendices S3 and S4). Within the Lycopodiaceae, the only prominent difference between our UCLN and RLC analyses was the position of *Phylloglossum* (Huperzioideae); it was sister to the rest of the Huperzioideae in our RLC analysis and sister to *Huperzia* in our UCLN analysis. Our path sampling analyses indicated that the best-fitting clock model was the RLC (ΔInL = 70.06, BF = 13.7).

Our RLC analyses recovered three distinct substitution rate regimes across the Lycopodiaceae, with mean regime rates ranging from 1.3×10^{-3} (95% HPD 1.1–1.45) substitutions site $^{-1}$ Myr $^{-1}$ in Palhinhaea (Lycopodielloideae) to 2.1×10^{-4} (95% HPD 2.05–2.32) substitutions site $^{-1}$ Myr $^{-1}$ in Phlegmariurus (Huperzioideae). Apart from the background rate regime of the family, distinct elevated rate regimes were found in subfamily Lycopodielloideae and in Phylloglossum.

Divergence date estimates varied between the RLC and UCLN models (Figure 1). Dates obtained with the RLC model were generally older and had broader highest probability intervals, whereas the UCLN model tended to provide the younger ages and narrower highest probability intervals. Major differences in clade age estimates between these models were most evident for the crown age of the Lycopodiaceae, (mean age of 368.4 Ma [95% HPD 325–383 Ma] under the RLC model and 308.8 Ma [95% HPD 248–333 Ma] under the UCLN model) and among the subfamily Huperzioideae. The estimates generated from the best-fitting (RLC) clock model indicate that lycophytes diverged from the euphyllophyte lineage 431.5 Ma (95% HPD 426–440 Ma), that the homosporous and heterosporous

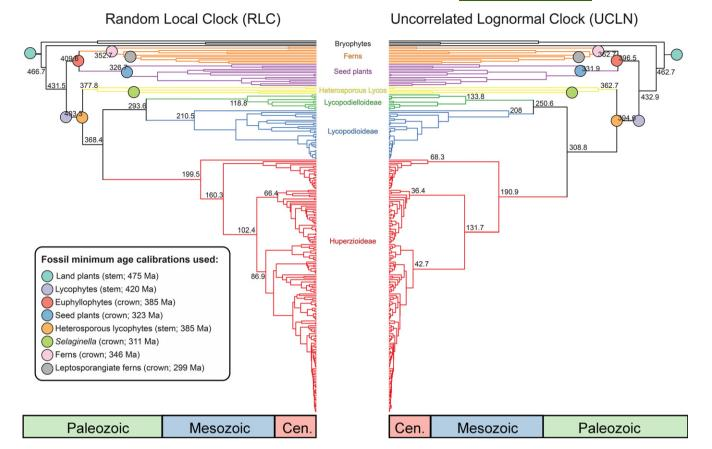


FIGURE 1 Comparison of divergence time estimates obtained using random local clock and uncorrelated lognormal clock models. Trees are maximum credibility BEAST trees obtained from each model with median dates shown. Branch colours designate major land plant clades, and coloured circles indicate the position of fossil node calibrations

lycophyte lineages diverged 403.3 Ma (95% HPD 394–414 Ma) and that the crown age of the Lycopodiaceae was 368.4 Ma (95% HPD 326–389 MYA). Within the Lycopodiaceae, we estimate that the crown age of subfamily Huperzioideae is 199.5 Ma (95% HPD 175–223 Ma) and that the divergence of subfamilies Lycopodioideae and Lycopodielloideae occurred at 293.6 Ma (95% HPD 262–320 Ma). Divergence time estimates for genera range from 210.4 Ma (95% HPD 202–236 Ma) for the split of *Lycopodiastrum* (Lycopodioideae) from the rest of subfamily Lycopodioideae to 53.1 Ma (95% HPD 35–66 Ma) for the divergence between *Austrolycopodium* and *Pseudodiphasium* (Lycopodioideae).

3.2 | Ancestral range estimation

Comparison of the DEC and DEC+j models implemented in BioGeo-BEARS indicated that the inclusion of the j parameter resulted in a more likely model (DEC InL = -447.02, DEC+j InL = -429.03, $\Delta = 35.98$, p = 0.023). Results obtained with the DEC+j model indicate that the most likely ancestral range of the Lycopodiaceae is North America+Eurasia+East Asia+Oceania, that the ancestral range of subfamilies Lycopodioideae and Lycopodielloideae were Oceania and that of subfamily Huperzioideae was East Asia+Southeast Asia+Oceania. Within the Lycopodioideae, most lineages are wide-spread in the north temperate region, though a clade comprising

Pseudolycopodium, Pseudodiphasium and Austrolycopodium diversified in Oceania, with a subsequent long-distance dispersal event in Austrolycopodium to southern South America. Subfamily Lycopodielloideae appears to have radiated out of Oceania in the late Mesozoic, with a generally north temperate affinity among Lycopodiella and tropical/austral distributions in Lateristachys, Palhinhaea and Pseudolycopodiella. In the Huperzioideae, we recover an ancestral range of Oceania for Phylloglossum, East Asia+tropical Asia for Huperzia and Neotropics+East Asia+Africa+tropical Asia+Oceania for Phlegmariurus. We recover several recent long-distance dispersal events between austral regions in Huperzia, and many species are shared between North America and East Asia. In Phlegmariurus, the divergence of its two principal clades into the Neotropics and Palaeotropics occurred during the lower Cretaceous (102 Ma); several subsequent long-distance dispersal events occurred between these regions.

4 | DISCUSSION

4.1 | Substitution rate heterogeneity and clock model effects

We find evidence for two shifts in nucleotide substitution rate across the Lycopodiaceae, in the subfamily Lycopodielloideae and *Phylloglossum*. The shifts in substitution rate observed in these

groups appear to be related to a transition in growth strategy, as both taxa are characterized by short life cycles in comparison to other members of the family. In particular, members of the subfamily Lycopodielloideae and Phylloglossum possess partly or wholly surficial, photosynthetic gametophytes that are fast-growing in comparison to the subterranean gametophytes found in other members of the family. Though elevated rates of substitution are known to occur in groups with fast generation times in plants (Clegg, Gaut, Learn, & Morton, 1994; Gaut, Muse, Clark, & Clegg, 1992; Lanfear et al., 2013), ours is the first evidence of coordinated shifts in substitution rates and gametophyte ecology. As gametophyte growth rates and reproductive biology vary dramatically across both lycophytes (Bruce, 1976; Whittier, 1998) and ferns (Haufler et al., 2016; Nayar & Kaur, 1971; Raghavan, 1989; Sessa, Testo, & Watkins, 2016; Whittier, 1981), this finding has important implications for understanding the variation in rates of molecular evolution observed across these clades of taxa, all characterized by independent gametophyte life phases. Further study of the correlation of gametophyte longevity and nucleotide substitution rates is needed, but this effect may explain the patterns of anomalous substitution rates in some fern genera with either fast- (e.g. Ceratopteris; Hickok, Warne, & Fribourg, 1995) or slow-growing (e.g. Botrychium, Ophioglossum; Whittier, 1981) gametophytes.

We demonstrate a significant effect of clock model on estimates of divergence times in the Lycopodiaceae (Figures 1 and 2), with a

RLC model outperforming the UCLN clock model. Our finding of improved performance of a RLC model is consistent with findings from other groups that include lineages in which punctuated shifts in molecular evolution rates are known, such as the monocot family Xanthorrhoeaceae (Crisp et al., 2014) and cetaceans (Dornburg et al., 2012). Given the strong effect of clock model on divergence time estimates reported here and in other studies (Beaulieu, O'Meara, Crane, & Donoghue, 2015; Crisp et al., 2014; Dornburg et al., 2012; Wertheim & Sanderson, 2011), researchers should be cognizant of potentially misleading inferences of divergence times stemming from ill-fitting clock models, especially if their study group presents a priori evidence for among-lineage rate heterogeneity.

4.2 Divergence time estimates

Considering estimates obtained from the RLC model, our divergence time estimates for the Lycopodiaceae are generally younger than those reported by Wikström and Kenrick (2001), though our estimates for the initial divergences in the family are similar. Congruence of our estimates and those of Wikström and Kenrick (2001) among deep divergences may be primarily a function of similar fossil calibrations constraining the backbone of both phylogenies; the influence of fossil calibration choice on age estimates deep in the land plant phylogeny has been demonstrated previously (Magallón, Sanderson, & Soltis, 2005; Magallón et al., 2013; Yang & Rannala, 2006). Among

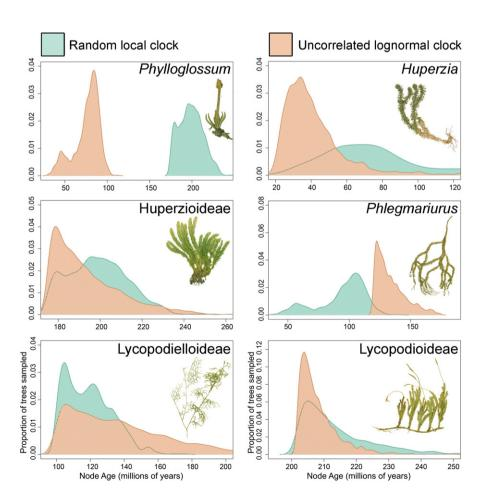


FIGURE 2 Comparison of crown age distributions from select clades in the Lycopodiaceae. Distributions are kernel density plots of mean ages obtained across the MCMC runs under each clock model

the internal nodes of the Lycopodiaceae, which were uncalibrated in Wikström and Kenrick (2001), and constrained only at a single node in our phylogeny, our dates diverge more conspicuously, though direct comparisons are difficult to make due to much denser taxon sampling in our study. Considering the crown ages for major clades that were well-sampled in both studies, we report considerably (c. 50–90 Myr) younger ages for all three subfamilies and most genera. These differences may be due to the dramatic acceleration of substitution rates found in subfamily Lycopodielloideae and *Phylloglossum*, given that major among-lineage heterogeneity in rates of molecular evolution can drive artificially old age estimates under relaxed clock models (Beaulieu et al., 2015). The difference in placement of *Phylloglossum* between our UCLN and RLC analyses may also have an impact on estimates; our analyses with fixed topologies indicated such an effect was minimal.

We recover the divergence of the homosporous and heterosporous lycophytes to be during the early Devonian (median age = 403 Ma). This age estimate is consistent with the hypothesis of a relatively rapid diversification of the major embryophyte lineages over approximately 50-75 Myr after the initial colonization of land by plants, which is corroborated both by fossil (Crane, Herendeen, & Friis, 2004; Kenrick & Crane, 1997) and molecular phylogenetic (Bateman et al., 1998; Finet, Timme, Delwiche, & Marlétaz, 2010; Magallón et al., 2013; Testo & Sundue, 2016) evidence. Consistent with the findings of Wikström and Kenrick (2001), our estimates of the divergences among subfamilies of the Lycopodiaceae date to the Carboniferous and Permian, indicating that the initial diversification of the family was underway well before the initial breakup of Pangaea at approximately 175 Ma. The divergence of the three ecologically disparate genera comprising the Huperzioideae (Huperzia, Phlegmariurus and Phylloglossum) coincided with the breakup of Pangaea, with these three lineages splitting during the lower to middle Jurassic. A critical innovation that appears to be attained during this initial burst of lineage diversification and specialization within the Lycopodiaceae is the evolution of epiphytism in Phlegmariurus, which several analyses have indicated to be the ancestral growth habit of the genus (Field et al., 2016). Assuming that epiphytism evolved in Phlegmariurus coincidentally with the divergence of the genus or shortly thereafter, this marks one of the earliest transitions to epiphytic growth known among vascular plants, along with filmy ferns (Henneguin, Schuettpelz, Pryer, Ebihara, & Dubuisson, 2008). Other early epiphytes, such as the ophioglossalean fern Botryopteris, grew as trunk epiphytes on Marattiealean tree ferns (Rothwell, 1991); the earliest epiphytic Phlegmariurus may have exhibited a similar growth strategy. Given that vascular epiphytes were rare until the late Cretaceous (Benzing, 1990; Schuettpelz & Pryer, 2009; Taylor, Taylor, & Krings, 2009; Watkins & Cardelús, 2012), the early radiation into and persisting success in the epiphytic niche by Phlegmariurus is remarkable. Altogether, it appears that the early divergence events in the Lycopodiaceae correspond to a partitioning of ecological strategies among the different subfamilies and genera of subfamily Huperzioideae; much of the family's functional diversity appears to have been attained early in its evolutionary history.

Though the initial diversification of the family occurred during the Carboniferous and Permian, much of the family's generic and species richness accumulated considerably later. Apart from the early divergences in subfamily Huperzioideae and the establishment of some depauperon lineages (Donoghue & Sanderson, 2015) such as Lycopodiastrum and Phylloglossum by the upper Triassic, most groups diversified primarily during the Cretaceous and Cenozoic, coincident with the rise of modern fern (Lehtonen et al., 2017; Schneider et al., 2004; Schuettpelz & Pryer, 2009; Testo & Sundue, 2016), gymnosperm (Condamine, Nagalingum, Marshall, & Morlon, 2015; Nagalingum et al., 2011; Saladin et al., 2017; Won, Renner, & Linder, 2006) and angiosperm (Magallón et al., 2013; Xi et al., 2012) lineages. The rapid diversification of some of these groups, such as leptosporangiate ferns (Schneider et al., 2004; Schuettpelz & Pryer, 2009; Watkins & Cardelús, 2012) and the angiosperm order Malpighiales (Davis, Webb, Wurdack, Jaramillo, & Donoghue, 2005; Xi et al., 2012) are clearly closely linked to the establishment of angiosperm-dominated rain forests by the early Cretaceous; this appears to be the case for some tropical and subtropical genera such as Phlegmariurus, Palhinhaea and Pseudodiphasium, but not for other groups, such as Huperzia, Diphasiastrum and Diphasium, which appear to be adapted primarily to open temperate and tropical alpine habitats. Most species-level divergences are recent; having occurred within the last 15 Myr.

4.3 | Historical biogeography

The biogeographical history of the Lycopodiaceae is complex, and ancient vicariance events appear to have played the most important role in shaping the group's distribution (Figures 3 and 4). The initial divergences within the family occurred while Earth's landmasses were united in Pangaea, and these lineages most likely were widely distributed across the supercontinent. Early divergences within the subfamilies Huperzioideae and Lycopodioideae correspond with the initial breakup of Pangaea into the Laurasian and Gondwanan landmasses during the early Jurassic; distributions of extant genera clearly reflect this pattern (Figure 4). The primary divergence event in the Lycopodielloideae split Lycopodiella, which has a primarily Laurasian distribution, from the principally Gondwanan lineage comprising the genera Lateristachys, Palhinhaea and Pseudolycopodiella. Similarly, the divergence of the Laurasian genus Huperzia from the otherwise Gondwanan Huperzioideae is estimated to have occurred in the mid-Jurassic, while Laurasia and Gondwana were separated yet still proximate. Similar patterns of lineage splitting concordant with the Pangaean breakup have been demonstrated for numerous animal groups (San Mauro, Vences, Alcobendas, Zardoya, & Meyer, 2005; Springer, Murphy, Eizirik, & O'Brien, 2003; Wildman et al., 2007), but appear to be exceedingly rare among plants; currently, robust phylogenetic evidence for this pattern is only known from the Cupressaceae (Mao et al., 2012) and Selaginellaceae (Klaus et al., 2017; Weststrand, 2016). In addition to providing a rare example of Pangaean vicariance in a plant family, the geographic affinity of these deep divergences within the Lycopodiaceae is remarkable

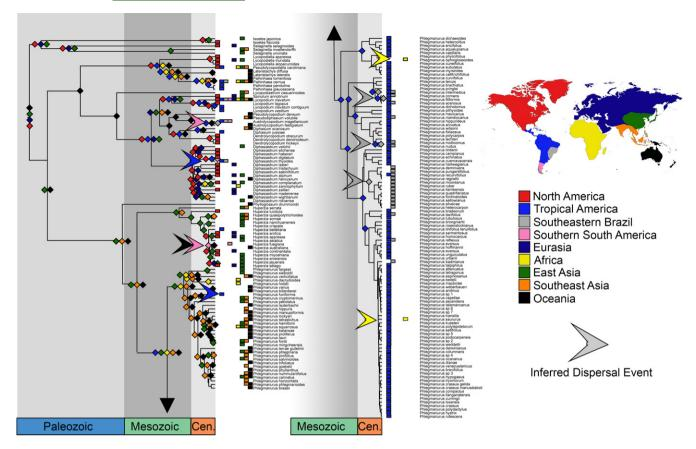


FIGURE 3 Historical biogeography of the Lycopodiaceae, as inferred using the DEC+J model implemented in BioGeoBEARS. Coloured blocks represent current (at branch tips) and inferred historical (at nodes) distributions of Lycopodiaceae taxa. Arrows represent inferred long-distance dispersal events and are colour-coded to the area to which the lineage is inferred to have dispersed

given the group's high potential for long-distance dispersal, which some authors (Vanderpoorten, Gradstein, Carine, & Devos, 2010; Wolf, Schneider, & Ranker, 2001) suggest could obscure ancient vicariance in groups of spore-dispersed plants. It is possible that long-distance dispersal may have also contributed to the early diversification history of the Lycopodiaceae, but we believe vicariance is the primary phenomenon at play, due to the coordinated timing of continent breakup and lineage divergence across the family.

The subsequent breakup of Gondwana also had an important role in shaping the geographic distribution of *Phlegmariurus*, the most species-rich genus in the Lycopodiaceae (Figure 4). *Phlegmariurus* comprises two clades—one nearly entirely Palaeotropical, the other almost entirely Neotropical—of approximately equal size, which diverged an estimated 102 Ma. Our estimate of the timing of this split is much younger than the lower Cretaceous estimate (184 Ma) reported by Wikström and Kenrick (2001) and corresponds closely with the final rifting of South America and Africa (König & Jokat, 2006; Seton et al., 2012). Both clades subsequently underwent exceptional species diversification during the Cenozoic, apparently radiating in angiosperm-dominated rain forests like most leptosporangiate fern groups (Schneider et al., 2004; Schuettpelz & Pryer, 2009; Testo & Sundue, 2016). Unlike most emblematic Gondwanan seed plant (e.g. *Podocarpus*, Quiroga, Mathiasen, Iglesias, Mill, &

Premoli, 2016; Nothofagus, Swenson, Hill, & McLoughlin, 2001; Proteaceae, Barker, Weston, Rutschmann, & Sauguet, 2007) and fern lineages (e.g. Cyatheaceae, Korall & Pryer, 2014; Trichomanes, Dubuisson et al., 2003; Dicksoniaceae, Noben et al., 2017), there is no evidence of migration between South America and Oceania through Antarctica (a connection that persisted until the middle Eocene; Wilf, Cúneo, Escapa, Pol, & Woodburne, 2013) or of intercontinental long-distance dispersal leading to subsequent diversification events in Phlegmariurus. The inferred pattern of ancient Gondwanan affinity within subfamily Huperzioideae may also be influenced by the position of Phylloglossum in the phylogeny. The phylogenetic position of this taxon is poorly supported in this and earlier studies (Field et al., 2016; Wikström & Kenrick, 2001) and if it were found to be sister to the rest of the subfamily rather than sister to Huperzia, it is likely that the inferred ancestral distribution of subfamily Huperzioideae would be East Asia+Oceania. This would indicate that the broad range posited here for subfamily Huperzioideae (Figure 4) may be a significant overestimate of a group with stronger affinities to Gondwana and Eurasia.

This study confirms the finding of a recent phylogeny (Gissi, 2017), which documented the presence of an endemic clade of Brazilian species nested within the Neotropical *Phlegmariurus* clade. This group is estimated to have diverged from its closest relatives

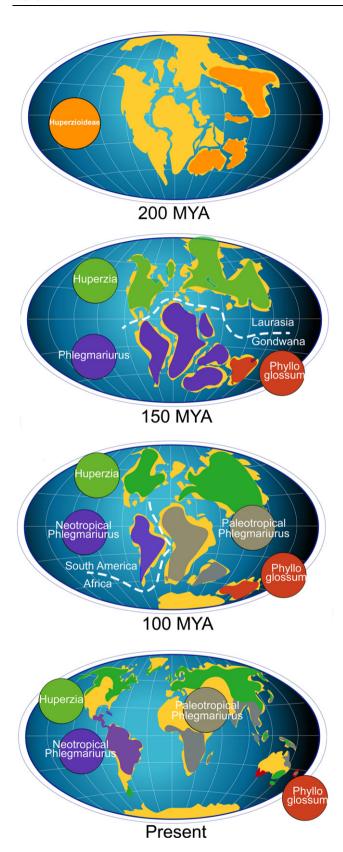


FIGURE 4 Generalized schematic of continental vicariance and cladogenesis in Lycopodiaceae subfamily Huperzioideae over the last 200 Myr. Coloured polygons represent generalized ranges of taxa, and white dotted lines identify key continental rifting events. Map from www.world-map-interactive.info

approximately 37 Ma (Figure 3), and has subsequently undergone considerable diversification in the mountains and rain forests of south-eastern Brazil. Unlike the tropical Andes, which formed primarily beginning in the Miocene (Gregory-Wodzicki, 2000), the mountain ranges of the Brazilian Highlands were established prior to the divergence of this clade, eliminating the possibility that this clade arose following a long-distance dispersal event from the Andes, as has been documented in other plant groups (Luebert & Weigend, 2014; McHenry & Barrington, 2014; Safford, 1999). Instead, it appears that this group radiated into these habitats from adjacent lowland forests and subsequently became adapted to a diversity of available habitat types in the region.

Compared to that of vicariance, the role of long-distance dispersal in shaping the diversity and distribution of the Lycopodiaceae is apparently minor. Nonetheless, several long-distance dispersal events have important implications for understanding the evolutionary history of some genera and warrant discussion. Recent trans-Austral long-distance dispersal occurred in both Austrolycopodium and Huperzia (Figure 3), fitting a pattern commonly found in Austral plant groups (Barker et al., 2007; Renner, Strijk, Strasberg, & Thébaud, 2010; Richardson, Chatrou, Mols, Erkens, & Pirie, 2004; Noben et al., 2017). Long-distance dispersal is also responsible for both species (Phlegmariurus saururus) and species pair (Phlegmariurus phylicifolius and P. ophioglossoides) range disjunctions between the Neotropics and southern Africa/Madagascar, as has been reported for numerous fern and lycophyte genera by Moran and Smith (2001). Interestingly, both P. phylicifolius (to at least 19° S) and P. saururus (to at least 31° S) have ranges that extend further south in the Andes than most other Neotropical Phlegmariurus; these southerly distributions may have permitted their (or their close relatives') dispersal to Africa via the prevailing westerly winds at south-temperate latitudes. Several long-distance dispersal events to south-eastern Brazil from the Andes have occurred since the Miocene; these dispersals did not result in subsequent radiations (Figure 3). Longdistance dispersal certainly has played an important role in the diversification of Phlegmariurus in tropical Asia and Oceania (Field et al., 2016), but the scale of these dispersal events is too fine to be detected in our analyses, as they have mostly occurred withinrather than between—the areas we defined in this study.

5 | CONCLUSIONS

This study improves our understanding of the evolutionary history of the Lycopodiaceae by providing a densely sampled, time-calibrated phylogeny and set of inferences for the family's complex biogeographical history. We demonstrate the importance of considering among-lineage rate heterogeneity when estimating lineage divergence times, and provide clade age estimates that differ considerably from previously published estimates. The Lycopodiaceae arose during the Devonian and early divergence events in the family appear to be associated with major geologic events, particularly the breakup

of Pangaea and the subsequent rifting of Gondwana; most well-supported long-distance dispersal effects are recent and were followed by limited subsequent diversification. Finally, though the family is ancient, most of its extant species diversity accumulated during the Cenozoic, coincident with the recent diversification of other major land plant lineages.

ACKNOWLEDGEMENTS

We thank Benjamin Øllgaard (Aarhus University, Denmark) for helpful discussions on the Lycopodiaceae, especially in the American tropics. Michael Sundue (University of Vermont, USA), Thaís Almeida (Universidade Federal do Oeste do Pará, Brazil), Fernando Matos (Universidade Federal do Oeste do Paraná, Brazil), Bianca Canestraro (Curitiba, Paraná, Brazil) and Carl Rothfels (University of California, Berkeley, USA) for providing material used in this work. Ingi Agnarsson (University of Vermont, USA), Cathy Paris (University of Vermont, USA) and Jill Preston (University of Vermont, USA) provided helpful comments on an earlier draft of this manuscript. This work was funded by a National Science Foundation Doctoral Dissertation Improvement Grant (DEB-1601502) awarded to the first and senior authors. ARF's involvement was supported by an Australian Biological Resource Study grant RFL215-34 and a Queensland-Smithsonian Fellowship 2017.

ORCID

Weston Testo http://orcid.org/0000-0003-3194-5763

REFERENCES

- Baele, G., Lemey, P., Bedford, T., Rambaut, A., Suchard, M. A., & Alekseyenko, A. V. (2012). Improving the accuracy of demographic and molecular clock model comparison while accommodating phylogenetic uncertainty. *Molecular Biology and Evolution*, 29, 2157–2167. https://doi.org/10.1093/molbev/mss084
- Baele, G., Li, W. L. S., Drummond, A. J., Suchard, M. A., & Lemey, P. (2013). Accurate model selection of relaxed molecular clocks in Bayesian phylogenetics. *Molecular Biology and Evolution*, 30, 239–243.
- Barker, N. P., Weston, P. H., Rutschmann, F., & Sauquet, H. (2007). Molecular dating of the "Gondwanan" plant family Proteaceae is only partially congruent with the timing of the break-up of Gondwana. *Journal of Biogeography*, 34, 2012–2027. https://doi.org/10.1111/j. 1365-2699.2007.01749.x
- Bateman, R. M. (1991). Palaeobiological and phylogenetic implications of anatomically-preserved archaeocalamites from the Dinantian of Oxroad Bay and Loch Humphrey Burn, southern Scotland. *Palaeonto-graphica Abteilung B*, 223, 1–59.
- Bateman, R. M., Crane, P., DiMichele, W., Kenrick, P. R., Rowe, N., Speck, T., & Stein, W. E. (1998). Early evolution of land plants: Phylogeny, physiology, and ecology of the primary terrestrial radiation. *Annual Review of Ecology and Systematics*, 29, 263–292. https://doi.org/10.1146/annurev.ecolsys.29.1.263
- Beaulieu, J. M., O'Meara, B. C., Crane, P., & Donoghue, M. J. (2015). Heterogeneous rates of molecular evolution and diversification could explain the Triassic age estimate for angiosperms. Systematic Biology, 64, 869–878. https://doi.org/10.1093/sysbio/syv027

- Bell, C. D., Soltis, D. E., & Soltis, P. S. (2010). The age and diversification of the angiosperms re-revisited. *American Journal of Botany*, 97, 1296–1303. https://doi.org/10.3732/ajb.0900346
- Bellot, S., & Renner, S. S. (2014). Exploring new dating approaches for parasites: The worldwide Apodanthaceae (Cucurbitales) as an example. *Molecular Phylogenetics and Evolution*, 80, 1–10. https://doi.org/10.1016/j.ympev.2014.07.005
- Benzing, D. H. (1990). Vascular epiphytes: General biology and related biota. Cambridge, UK: Cambridge University Press. https://doi.org/ 10.1017/CBO9780511525438
- Bruce, J. G. (1976). Gametophytes and subgeneric concepts in *Lycopodium*. *American Journal of Botany*, 63, 919–924. https://doi.org/10.1002/j.1537-2197.1976.tb13172.x
- Clegg, M. T., Gaut, B. S., Learn, G. H., & Morton, B. R. (1994). Rates and patterns of chloroplast DNA evolution. *Proceedings of the National Academy of Sciences*, 91, 6795–6801. https://doi.org/10.1073/pnas. 91.15.6795
- Condamine, F. L., Nagalingum, N. S., Marshall, C. R., & Morlon, H. (2015).
 Origin and diversification of living cycads: A cautionary tale on the impact of the branching process prior in Bayesian molecular dating.
 BMC Evolutionary Biology, 15, 65. https://doi.org/10.1186/s12862-015-0347-8
- Crane, P. R. (1985). Phylogenetic relationships in seed plants. *Cladistics*, 1, 329–348. https://doi.org/10.1111/j.1096-0031.1985.tb00432.x
- Crane, P. R., Herendeen, P., & Friis, E. M. (2004). Fossils and plant phylogeny. *American Journal of Botany*, *91*, 1683–1699. https://doi.org/10.3732/ajb.91.10.1683
- Crisp, M. D., Hardy, N. B., & Cook, L. G. (2014). Clock model makes a large difference to age estimates of long-stemmed clades with no internal calibration: A test using Australian grasstrees. BMC Evolutionary Biology, 14, 263. https://doi.org/10.1186/s12862-014-0263-3
- Darriba, D., Taboada, G. L., Doallo, R., & Posada, D. (2012). jModelTest 2: More models, new heuristics and parallel computing. *Nature Methods*, 9, 772–772. https://doi.org/10.1038/nmeth.2109
- Davis, C. C., Webb, C. O., Wurdack, K. J., Jaramillo, C. A., & Donoghue, M. J. (2005). Explosive radiation of Malpighiales supports a mid-Cretaceous origin of modern tropical rain forests. *The American Natural*ist, 165, E36–E65. https://doi.org/10.1086/428296
- DiMichele, W. A., Stein, W. E., & Bateman, R. M. (2001). Ecological sorting of vascular plant classes during the Paleozoic evolutionary radiation. In W. D. Allmon & D. J. Bottjer (Eds.), Evolutionary paleoecology: The ecological context of macroevolutionary change (pp. 285–335). New York: Columbia University Press.
- Donoghue, M. J., & Sanderson, M. J. (2015). Confluence, synnovation, and depauperons in plant diversification. New Phytologist, 207, 260–274. https://doi.org/10.1111/nph.13367
- Dornburg, A., Brandley, M. C., McGowen, M. R., & Near, T. J. (2012). Relaxed clocks and inferences of heterogeneous patterns of nucleotide substitution and divergence time estimates across whales and dolphins (Mammalia: Cetacea). *Molecular Biology and Evolution*, 29, 721–736. https://doi.org/10.1093/molbev/msr228
- Douzery, E. J. P., Snell, E. A., Bapteste, E., Delsuc, F., & Philippe, H. (2004). The timing of eukaryotic evolution: Does a relaxed molecular clock reconcile proteins and fossils? *Proceedings of the National Academy of Sciences of the United States of America*, 101, 15386–15391. https://doi.org/10.1073/pnas.0403984101
- Doyle, J., & Doyle, J. (1987). Genomic plant DNA preparation from fresh tissue the CTAB method. *Phytochemical Bulletin*, 19, 11.
- Drummond, A. J., Ho, S. Y. W., Phillips, M. J., & Rambaut, A. (2006). Relaxed phylogenetics and dating with confidence. *PLOS Biology*, 4, e88. https://doi.org/10.1371/journal.pbio.0040088
- Drummond, A. J., & Rambaut, A. (2007). BEAST: Bayesian evolutionary analysis by sampling trees. *BMC Evolutionary Biology*, 7, 214. https://doi.org/10.1186/1471-2148-7-214

- Drummond, A. J., & Suchard, M. A. (2010). Bayesian random local clocks, or one rate to rule them all. *BMC Biology*, 8, 114. https://doi.org/10. 1186/1741-7007-8-114
- Dubuisson, J., Hennequin, S., Douzery, E. J. P., Cranfill, R. B., Smith, A. R., & Pryer, K. M. (2003). rbcL phylogeny of the fern genus *Trichomanes* (Hymenophyllaceae), with special reference to Neotropical taxa. *International Journal of Plant Sciences*, 164, 753–761. https://doi.org/10.1086/377059
- Duchêne, S., Lanfear, R., & Ho, S. Y. W. (2014). The impact of calibration and clock-model choice on molecular estimates of divergence times. *Molecular Phylogenetics and Evolution*, 78, 277–289. https://doi.org/ 10.1016/j.ympev.2014.05.032
- Field, A. R., Testo, W., Bostock, P. D., Holtum, J. A. M., & Waycott, M. (2016). Molecular phylogenetics and the morphology of the Lycopodiaceae subfamily Huperzioideae supports three genera: Huperzia, Phlegmariurus and Phylloglossum. Molecular Phylogenetics and Evolution, 94, 635–657. https://doi.org/10.1016/j.ympev.2015.09.024
- Finet, C., Timme, R. E., Delwiche, C. F., & Marlétaz, F. (2010). Multigene phylogeny of the green lineage reveals the origin and diversification of land plants. *Current Biology*, 20, 2217–2222. https://doi.org/10. 1016/j.cub.2010.11.035
- Garratt, M. J., Tims, J. D., Rickards, R. B., Chambers, T. C., & Douglas, J. G. (1984). The appearance of *Baragwanathia* (Lycophytina) in the Silurian. *Botanical Journal of the Linnean Society*, 89, 355–358. https://doi.org/10.1111/j.1095-8339.1984.tb02566.x
- Gaut, B. S., Muse, S. V., Clark, W. D., & Clegg, M. T. (1992). Relative rates of nucleotide substitution at the rbcL locus of monocotyledonous plants. *Journal of Molecular Evolution*, 35, 292–303. https://d oi.org/10.1007/BF00161167
- Gissi, D. S. (2017). Phylogeny of Phlegmariurus (Lycopodiaceae) focusing on Brazilian endemic species. Master's thesis, Universidade de São Paulo, São Paulo, Brazil.
- Gregory-Wodzicki, K. M. (2000). Uplift history of the Central and Northern Andes: A review. GSA Bulletin, 112, 1091–1105. https://doi.org/10.1130/0016-7606(2000)112<1091:UHOTCA>2.0.CO;2
- Haufler, C. H., Pryer, K. M., Schuettpelz, E., Sessa, E. B., Farrar, D. R., Moran, R., ... Windham, M. D. (2016). Sex and the single gametophyte: Revising the homosporous vascular plant life cycle in light of contemporary research. *BioScience*, 66, 928–937. https://doi.org/10. 1093/biosci/biw108
- Hennequin, S., Schuettpelz, E., Pryer, K. M., Ebihara, A., & Dubuisson, J. (2008). Divergence times and the evolution of epiphytism in filmy ferns (Hymenophyllaceae) Revisited. *International Journal of Plant Sciences*, 169, 1278–1287. https://doi.org/10.1086/591983
- Hickok, L. G., Warne, T. R., & Fribourg, R. S. (1995). The biology of the fern Ceratopteris and its use as a model system. International Journal of Plant Sciences, 156, 332–345. https://doi.org/10.1086/297255
- Hueber, F. M. (1992). Thoughts on the early Lycopsids and Zosterophylls. Annals of the Missouri Botanical Garden, 79, 474–499. https://doi.org/ 10.2307/2399751
- Katoh, K., Misawa, K., Kuma, K., & Miyata, T. (2002). MAFFT: A novel method for rapid multiple sequence alignment based on fast Fourier transform. *Nucleic Acids Research*, 30, 3059–3066. https://doi.org/10. 1093/nar/gkf436
- Kenrick, P., & Crane, P. (1997). The origin and early diversification of land plants: A cladistic study. Washington, D. C.: Smithsonian Institute Press.
- Klaus, K. V., Schulz, C., Bauer, D. S., & Stützel, T. (2017). Historical biogeography of the ancient lycophyte genus Selaginella: Early adaptation to xeric habitats on Pangea. Cladistics, 33, 469–480. https://doi.org/10.1111/cla.12184
- König, M., & Jokat, W. (2006). The Mesozoic breakup of the Weddell Sea. *Journal of Geophysical Research: Solid Earth*, 111, B12102.
- Korall, P., & Kenrick, P. (2004). The phylogenetic history of Selaginellaceae based on DNA sequences from the plastid and nucleus:

- Extreme substitution rates and rate heterogeneity. *Molecular Phylogenetics and Evolution*, 31, 852–864. https://doi.org/10.1016/j.ympev. 2003 10.014
- Korall, P., & Pryer, K. M. (2014). Global biogeography of scaly tree ferns (Cyatheaceae): Evidence for Gondwanan vicariance and limited transoceanic dispersal. *Journal of Biogeography*, 41, 402–413. https://doi. org/10.1111/jbi.12222
- Lanfear, R., Ho, S. Y. W., Jonathan Davies, T., Moles, A. T., Aarssen, L., Swenson, N. G., . . . Allen, A. P. (2013). Taller plants have lower rates of molecular evolution. *Nature Communications*; *London*, 4, 1879. https://doi.org/10.1038/ncomms2836
- Lehtonen, S., Silvestro, D., Karger, D. N., Scotese, C., Tuomisto, H., Kessler, M., ... Antonelli, A. (2017). Environmentally driven extinction and opportunistic origination explain fern diversification patterns. *Scientific Reports*, 7, 4831. https://doi.org/10.1038/s41598-017-05263-7
- Linder, H. P., Hardy, C. R., & Rutschmann, F. (2005). Taxon sampling effects in molecular clock dating: An example from the African Restionaceae. *Molecular Phylogenetics and Evolution*, 35, 569–582. https://doi.org/10.1016/j.ympev.2004.12.006
- Luebert, F., & Weigend, M. (2014). Phylogenetic insights into Andean plant diversification. Frontiers in Ecology and Evolution, 2, 1–17.
- Magallón, S., Gómez-Acevedo, S., Sánchez-Reyes, L. L., & Hernández-Hernández, T. (2015). A metacalibrated time-tree documents the early rise of flowering plant phylogenetic diversity. New Phytologist, 207, 437–453. https://doi.org/10.1111/nph.13264
- Magallón, S., Hilu, K. W., & Quandt, D. (2013). Land plant evolutionary timeline: Gene effects are secondary to fossil constraints in relaxed clock estimation of age and substitution rates. *American Journal of Botany*, 100, 556–573. https://doi.org/10.3732/ajb.1200416
- Magallón, S. A., Sanderson, M. J., & Soltis, P. (2005). Angiosperm divergence times: The effect of genes, codon positions, and time constraints. *Evolution*, 59, 1653–1670. https://doi.org/10.1111/j.0014-3820.2005.tb01816.x
- Mao, K., Milne, R. I., Zhang, L., Peng, Y., Liu, J., Thomas, P., ... Renner, S. S. (2012). Distribution of living Cupressaceae reflects the breakup of Pangea. Proceedings of the National Academy of Sciences, 109, 7793–7798. https://doi.org/10.1073/pnas.1114319109
- Matzke, N. J. (2013). Probabilistic historical biogeography: New models for founder-event speciation, imperfect detection, and fossils allow improved accuracy and model-testing. PhD thesis, University of California, Berkeley, CA.
- Matzke, N. J. (2014). Model selection in historical biogeography reveals that founder-event speciation is a crucial process in island clades. *Systematic Biology*, 63, 951–970. https://doi.org/10.1093/sysbio/syu056
- McHenry, M. A., & Barrington, D. S. (2014). Phylogeny and biogeography of exindusiate Andean *Polystichum* (Dryopteridaceae). *American Journal of Botany*, 101, 365–375. https://doi.org/10.3732/ajb. 1300191
- Meyer-Berthaud, B., Fairon-Demaret, M., Steemans, P., Talent, J., & Gerrienne, P. (2003). The plant Leclercqia (Lycopsida) in Gondwana: Implications for reconstructing Middle Devonian palaeogeography. Geological Magazine, 140, 119–130. https://doi.org/10.1017/S0016756802007276
- Mickel, J., & Smith, A. R. (2004) Pteridophytes of Mexico. Bronx, NY: New York Botanical Garden Press.
- Miller, M. A., Pfeiffer, W., & Schwartz, T. (2010). Creating the CIPRES Science Gateway for inference of large phylogenetic trees. Gateway Computing Environments Workshop (GCE), 2010, 1–8.
- Moran, R. C., & Smith, A. R. (2001). Phytogeographic relationships between Neotropical and African-Madagascan pteridophytes. *Britto*nia, 53, 304–351. https://doi.org/10.1007/BF02812704
- Nagalingum, N. S., Marshall, C. R., Quental, T. B., Rai, H. S., Little, D. P., & Mathews, S. (2011). Recent synchronous radiation of a living fossil. *Science*, 334, 796–799. https://doi.org/10.1126/science.1209926

- Nayar, B. K., & Kaur, S. (1971). Gametophytes of homosporous ferns. *The Botanical Review*, 37, 295. https://doi.org/10.1007/BF02859157
- Noben, S., Kessler, M., Quandt, D., Weigand, A., Wicke, S., Krug, M., & Lehnert, M. (2017). Biogeography of the Gondwanan tree fern family Dicksoniaceae—A tale of vicariance, dispersal and extinction. *Journal* of Biogeography, 44, 2648–2659. https://doi.org/10.1111/jbi.13056
- Øllgaard, B. (1989). Index of the Lycopodiaceae. Copenhagen, Denmark: Royal Danish Society of Sciences and Letters.
- Øllgaard, B. (1992). Neotropical Lycopodiaceae-an overview. Annals of the Missouri Botanical Garden, 79, 687–717. https://doi.org/10.2307/ 2399760
- Øllgaard, B. (1995). Lycopodiaceae. In R. C. Moran & R. Riba (Eds.), Flora Mesoamericana, Vol. 1. Psilotaceae a Salviniaceae (pp. 5–22). Mexico City, Mexico: Universidad Nacional Autónoma de Mexico.
- Pereira, J. B. S., Labiak, P. H., Stützel, T., & Schulz, C. (2017). Origin and biogeography of the ancient genus *Isoëtes* with focus on the Neotropics. *Botanical Journal of the Linnean Society*, 185, 253–271. https://doi.org/10.1093/botlinnean/box057
- PPG I (2016). A community-derived classification for extant lycophytes and ferns. *Journal of Systematics and Evolution*, 54, 563–603.
- Quiroga, M. P., Mathiasen, P., Iglesias, A., Mill, R. R., & Premoli, A. C. (2016). Molecular and fossil evidence disentangle the biogeographical history of *Podocarpus*, a key genus in plant geography. *Journal of Biogeography*, 43, 372–383. https://doi.org/10.1111/jbi.12630
- Raghavan, V. (1989). Developmental biology of fern gametophytes. Cambridge, UK: Cambridge University Press. https://doi.org/10.1017/CBO9780511529757
- Ree, R. H., & Smith, S. A. (2008). Maximum Likelihood inference of geographic range evolution by dispersal, local extinction, and cladogenesis. Systematic Biology, 57, 4–14. https://doi.org/10.1080/10635150701883881
- Renner, S. S. (2005). Relaxed molecular clocks for dating historical plant dispersal events. *Trends in Plant Science*, 10, 550–558. https://doi. org/10.1016/j.tplants.2005.09.010
- Renner, S. S., Strijk, J. S., Strasberg, D., & Thébaud, C. (2010). Biogeography of the Monimiaceae (Laurales): A role for East Gondwana and long-distance dispersal, but not West Gondwana. *Journal of Biogeography*, *37*, 1227–1238. https://doi.org/10.1111/j.1365-2699.2010.02319.x
- Richardson, J. E., Chatrou, L. W., Mols, J. B., Erkens, R. H. J., & Pirie, M. D. (2004). Historical biogeography of two cosmopolitan families of flowering plants: Annonaceae and Rhamnaceae. *Philosophical Transactions of the Royal Society of London B: Biological Sciences*, 359, 1495–1508. https://doi.org/10.1098/rstb.2004.1537
- Rickards, R. B. (2000). The age of the earliest club mosses: The Silurian *Baragwanathia* flora in Victoria, Australia. *Geological Magazine*, 137, 207–209. https://doi.org/10.1017/S0016756800003800
- Rothwell, G. W. (1991). *Botryopteris forensis* (Botryopteridaceae), a trunk epiphyte of the tree fern *Psaronius*. *American Journal of Botany*, 78, 782–788. https://doi.org/10.1002/j.1537-2197.1991.tb14479.x
- Rubinstein, C. V., Gerrienne, P., de la Puente, G. S., Astini, R. A., & Steemans, P. (2010). Early Middle Ordovician evidence for land plants in Argentina (eastern Gondwana). New Phytologist, 188, 365–369. https://doi.org/10.1111/j.1469-8137.2010.03433.x
- Safford, H. (1999). Brazilian Páramos I. An introduction to the physical environment and vegetation of the campos de altitude. *Journal of Biogeography*, *26*, 693–712. https://doi.org/10.1046/j.1365-2699.1999. 00313 x
- Saladin, B., Leslie, A. B., Wüest, R. O., Litsios, G., Conti, E., Salamin, N., & Zimmermann, N. E. (2017). Fossils matter: Improved estimates of divergence times in Pinus reveal older diversification. BMC Evolutionary Biology, 17, 95. https://doi.org/10.1186/s12862-017-0941-z
- San Mauro, D., Vences, M., Alcobendas, M., Zardoya, R., & Meyer, A. (2005). Initial diversification of living amphibians predated the breakup of Pangaea. *The American Naturalist*, 165, 590–599. https://doi.org/10.1086/429523

- Sanderson, M. J. (1997). A nonparametric approach to estimating divergence times in the absence of rate constancy. *Molecular Biology and Evolution*, 14, 1218–1218. https://doi.org/10.1093/oxfordjournals.molbev.a025731
- Schneider, H., Schuettpelz, E., Pryer, K. M., Cranfill, R., Magallón, S., & Lupia, R. (2004). Ferns diversified in the shadow of angiosperms. *Nature*; *London*, 428, 553–557. https://doi.org/10.1038/nature02361
- Schuettpelz, E., & Pryer, K. M. (2009). Evidence for a Cenozoic radiation of ferns in an angiosperm-dominated canopy. *Proceedings of the National Academy of Sciences*, 106, 11200–11205. https://doi.org/10.1073/pnas.0811136106
- Sessa, E. B., Testo, W. L., & Watkins, J. E. (2016). On the widespread capacity for, and functional significance of, extreme inbreeding in ferns. *New Phytologist*, 211, 1108–1119. https://doi.org/10.1111/nph.13985
- Seton, M., Müller, R. D., Zahirovic, S., Gaina, C., Torsvik, T., Shephard, G., ... Chandler, M. (2012). Global continental and ocean basin reconstructions since 200 Ma. *Earth-Science Reviews*, 113, 212–270. https://doi.org/10.1016/j.earscirev.2012.03.002
- Skog, J. E. (2001). Biogeography of Mesozoic leptosporangiate ferns related to extant ferns. *Brittonia*, 53, 236–269. https://doi.org/10. 1007/BF02812701
- Skog, J. E., & Banks, H. P. (1973). *Ibyka amphikoma*, gen. et sp. n., a new protoarticulate precursor from the Late Middle Devonian of New York State. *American Journal of Botany*, 60, 366–380. https://doi.org/10.1002/j.1537-2197.1973.tb05937.x
- Smith, S. A., Beaulieu, J. M., & Donoghue, M. J. (2010). An uncorrelated relaxed-clock analysis suggests an earlier origin for flowering plants. *Proceedings of the National Academy of Sciences*, 107, 5897–5902. https://doi.org/10.1073/pnas.1001225107
- Springer, M. S., Murphy, W. J., Eizirik, E., & O'Brien, S. J. (2003). Placental mammal diversification and the Cretaceous-Tertiary boundary. *Proceedings of the National Academy of Sciences*, 100, 1056–1061. https://doi.org/10.1073/pnas.0334222100
- Stamatakis, A. (2006). RAxML-VI-HPC: Maximum likelihood-based phylogenetic analyses with thousands of taxa and mixed models. *Bioinformatics*, 22, 2688–2690. https://doi.org/10.1093/bioinformatics/btl446
- Steemans, P., Hérissé, A. L., Melvin, J., Miller, M. A., Paris, F., Verniers, J., & Wellman, C. H. (2009). Origin and radiation of the earliest vascular land plants. *Science*, 324, 353–353. https://doi.org/10.1126/science. 1169659
- Swenson, U., Hill, R. S., & McLoughlin, S. (2001). Biogeography of Nothofagus supports the sequence of Gondwanan break-up. Taxon, 50, 1025–1041. https://doi.org/10.2307/1224719
- Taylor, E. L., Taylor, T. N., & Krings, M. (2009) Paleobotany: The biology and evolution of fossil plants. San Diego, CA: Academic Press.
- Testo, W., & Sundue, M. (2016). A 4000-species dataset provides new insight into the evolution of ferns. Molecular Phylogenetics and Evolution, 105, 200–211. https://doi.org/10.1016/j.ympev.2016.09.003
- Thomas, B. A. (1997). Upper Carboniferous herbaceous lycopsids. *Review of Palaeobotany and Palynology*, *95*, 129–153. https://doi.org/10.1016/S0034-6667(96)00032-2
- Vanderpoorten, A., Gradstein, S. R., Carine, M. A., & Devos, N. (2010). The ghosts of Gondwana and Laurasia in modern liverwort distributions. *Biological Reviews*, 85, 471–487.
- Wagner, W. H., & Beitel, J. M. (1992). Generic classification of modern North American Lycopodiaceae. Annals of the Missouri Botanical Garden, 79, 676–686. https://doi.org/10.2307/2399759
- Watkins, J. E., & Cardelús, C. L. (2012). Ferns in an angiosperm world: Cretaceous radiation into the epiphytic niche and diversification on the forest floor. *International Journal of Plant Sciences*, 173, 695–710. https://doi.org/10.1086/665974
- Welch, J. J., & Bromham, L. (2005). Molecular dating when rates vary. *Trends in Ecology & Evolution*, 20, 320–327. https://doi.org/10.1016/j. tree.2005.02.007

- Wertheim, J. O., & Sanderson, M. J. (2011). Estimating diversification rates: How useful are divergence times? *Evolution*, 65, 309–320. https://doi.org/10.1111/j.1558-5646.2010.01159.x
- Weststrand, S. (2016). Spikemoss patterns: Systematics and historical biogeography of Selaginellaceae. PhD thesis, Uppsala, Sweden: Uppsala University.
- Whittier, P. (1981). Spore Germination and Young Gametophyte Development of Botrychium and Ophioglossum in Axenic Culture. American Fern Journal, 71, 13–19. https://doi.org/10.2307/1546671
- Whittier, P. (1998). Germination of spores of the Lycopodiaceae in axenic culture. American Fern Journal, 88, 106–113. https://doi.org/10.2307/ 1547683
- Wickett, N. J., Mirarab, S., Nguyen, N., Warnow, T., Carpenter, E., & Matasci, N., . . . Leebens-Mack, J. (2014). Phylotranscriptomic analysis of the origin and early diversification of land plants. *Proceedings of the National Academy of Sciences*, 111, E4859–E4868. https://doi.org/10.1073/pnas.1323926111
- Wikström, N., & Kenrick, P. (2001). Evolution of Lycopodiaceae (Lycopsida): Estimating divergence times from rbcL gene sequences by use of nonparametric rate smoothing. *Molecular Phylogenetics and Evolution*, 19, 177–186. https://doi.org/10.1006/mpev.2001.0936
- Wildman, D. E., Uddin, M., Opazo, J. C., Liu, G., Lefort, V., Guindon, S., . . . Goodman, M. (2007). Genomics, biogeography, and the diversification of placental mammals. *Proceedings of the National Academy of Sciences*, 104, 14395–14400. https://doi.org/10.1073/pnas.0704342104
- Wilf, P., Cúneo, N. R., Escapa, I. H., Pol, D., & Woodburne, M. O. (2013). Splendid and seldom isolated: The paleobiogeography of Patagonia. Annual Review of Earth and Planetary Sciences, 41, 561–603. https://doi.org/10.1146/annurev-earth-050212-124217
- Wolf, P. G., Schneider, H., & Ranker, T. A. (2001). Geographic distributions of homosporous ferns: Does dispersal obscure evidence of vicariance? *Journal of Biogeography*, 28, 263–270. https://doi.org/10.1046/j.1365-2699.2001.00531.x
- Won, H., Renner, S. S., & Linder, P. (2006). Dating dispersal and radiation in the gymnosperm *Gnetum* (Gnetales)—clock calibration when outgroup relationships are uncertain. *Systematic Biology*, 55, 610–622. https://doi.org/10.1080/10635150600812619
- Wu, Z., Dong, H., & Raven, P. (2013). Flora of China, Vol. 2-3, Lycopodiaceae through Polypodiaceae. Beijing, China: Science Press.
- Xi, Z., Ruhfel, B. R., Schaefer, H., Amorim, A. M., Sugumaran, M., Wurdack, K. J., ... Davis, C. C. (2012). Phylogenomics and a posteriori data partitioning resolve the Cretaceous angiosperm radiation Malpighiales. Proceedings of the National Academy of Sciences, 109, 17519–17524. https://doi.org/10.1073/pnas.1205818109
- Yang, Z., & Rannala, B. (2006). Bayesian estimation of species divergence times under a molecular clock using multiple fossil calibrations with soft bounds. *Molecular Biology and Evolution*, 23, 212–226. https://d oi.org/10.1093/molbev/msj024

Zheng, Y., & Wiens, J. J. (2015). Do missing data influence the accuracy of divergence-time estimation with BEAST? *Molecular Phylogenetics and Evolution*, 85, 41–49. https://doi.org/10.1016/j.ympev.2015.02.

BIOSKETCHES

Weston Testo is a postdoctoral research associate at the University of Florida, USA. He is interested in the evolution and functional ecology of ferns and lycophytes, especially in the American tropics.

Ashley Raymond Field is a Senior Botanist at the Queensland Herbarium and the Australian Tropical Herbarium, Australia. His research investigates the evolution, biodiversity and conservation of Oceanian ferns and lycophytes with a special focus on the diversification of *Phlegmariurus* (Lycopodiaceae).

David Barrington is a professor of plant biology at the University of Vermont, USA. His research interests are principally focused on the evolution and historical biogeography of ferns, especially the genus *Polystichum* (Dryopteridaceae).

Author contributions: W.T. and D.B. developed the project idea; W.T. and A.F. collected material in the field and performed laboratory work; W.T. analysed the data and led the writing.

SUPPORTING INFORMATION

Additional supporting information may be found online in the Supporting Information section at the end of the article.

How to cite this article: Testo W, Field A, Barrington D. Overcoming among-lineage rate heterogeneity to infer the divergence times and biogeography of the clubmoss family Lycopodiaceae. *J Biogeogr.* 2018;00:1–13. https://doi.org/10.1111/jbi.13373