

# **Your CFD Forex statements**

Where do I find my daily statements

Selecting the right data

Reading the statement

**Alternative reports and statistics** 



WH SELFINVEST
Est. 1998
Luxemburg, France, Belgium,
Germany, Netherlands, Switzerland

Copyrigh 2007-2016: all rights attached to this guide are the sole property of WH SelfInvest S.A. Reproduction and/or transmission of this guide by whatever means is not allowed without the explicit permission of WH SelfInvest. Disclaimer: this guide is purely informational in nature and can in no way be construed as a suggestion or proposal to invest in the financial instruments mentioned. Persons who do decide to invest in these financial instruments acknowledge they do so solely based on their own decission and risks. Alle information contained in this guide comes from sources considered reliable. The accuracy of the information, however, is not guaranteed.



# **Daily account statements CFD Forex accounts**

This manual will help you find, read and understand the statement for your CFD Forex accounts.

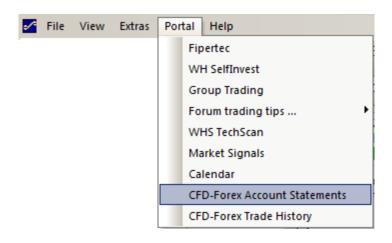
Statements can be found directly on the trading platform at any given time.

In case of questions about this document or about the content of your statement, please contact our support desk via e-mail on <a href="mailto:info@whselfinvest.com">info@whselfinvest.com</a>

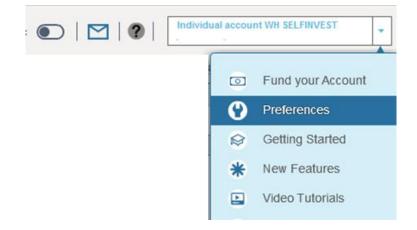


## Where do I find my daily statements:

## In NanoTrader



### In the Web version





# **Selecting the right data:**

Statement		☐ Contract Notes	
ate Range om		То	
1/06/2016	<b>#</b>	06/06/2016	Ê
Search	1		

#### Results of Statements searched for



The search will result in a list of PDF documents, one per business day.



## **Reading the statement:**

The statement consists of the following elements:

### \* Account Summary

The big picture of the account showing start-of-day balance, the different bookings and the end-of-day balance

### \* Position Summary

All open positions as on 23:00 on the date of the statement. Showing the traded size, the floating P & L per instrument, as well as the total

#### \* Trades

All closed trades as on 23:00 on the date of the statement. Showing the date and time, the instrument, traded size, the execution price and the type of entry(to open or to close)

## \* Open Trades

List of all open trades as on 23:00 on the date of the statement. Showing the traded size, the floating P & L per instrument, as well as the total.

#### \* Closed Positions

Detailed list of all closed positions during the day and the resulting profit and loss

## \* Financial Activity

The financial activity – in this case Financing – that occurred on the account



## **Account Summary**

Currency	EUR			Currency in which the values are shown
Opening Cash Balance		<del>-&gt;</del>	2,160.71	Cash amount at start of day
1 Commission	-6.00			
<sup>2</sup> Financing	2.15			
3 Realised P& L	-44.70	+		
5 Miscellaneous	0.00			
Funding	0.00			
End Cash Balance		=	2,112.16	Cash amount at the end of day
Unrealised P & L	-112.60			Floating P&L on open trades
Net equity			1,999.56	
Margin requirement	-150.09			Margin required for the open trades
Trading Resources			1,849.47	Amount available to trade

- 1 Sum of all the order commissions paid during the day
- 2 Sum of all financing (interest) paid and/or received overnight
- 3 Sum of all realised P&L (on closed trades)
- 4 Corrections, commercial gestures, adjustments etc.
- 5 Incoming transfers



## **Position Summary**

Market	Trade Ccy	Amount	Unrealised P&L
EUR/USD	USD	-7500	-112.60
		Total	-112.60

List of all open positions as on 23:00 on the date of the statement. Showing the traded size, the floating P&L per instrument, as well as the total.

### **Trades for 05 Jun 2016 23:00 to 06 Jun 2016 23:00**

### CFD

Date & Time	Reference	Market		Ccy	Buy / Sell	Order	Quantity	Price	Commission EUR	Open/Close
06 Jun 2016 09:44	566843476	Germany 30	CFD	EUR	Sell	Limit	-1	10145.6		Open
06 Jun 2016 09:50	566843478	Germany 30	CFD	EUR	Buy	Stop	1	10190.3		Full Close

List of all closed trades done as on 23:00 on the date of the statement. Showing the date and time, the instrument, traded size, the execution price and the type of entry(to open or to close).



## **Open Trades**

#### FX

Reference	Open Date & Time	Market	Туре	Trade Ccy	Amount	Open Price	Market Close	Trade Unrealised P&L	Indicative Conversion Rate	EUR Unrealised P&L
561293605	13 Apr 2016 13:44	EUR/USD	Sell	USD	-2000	1.1085	1.1335	-50.00	0.8818	-44.09
561297741	13 Apr 2016 14:23	EUR/USD	Sell	USD	-3000	1.10792	1.1335	- 76.75	0.8818	-67.68
563575448	04 May 2016 15:29	EUR/USD	Sell	USD	-2500	1.13323	1.1335	-0.94	0.8818	-0.83
				Total	-7500			-127.69		-112.60

List of all open trades as on 23:00 on the date of the statement. Showing the traded size, the floating P & L per instrument, as well as the total.

## **Trades for 05 Jun 2016 23:00 to 06 Jun 2016 23:00**

#### CFD

Date & Time	Reference	Market		Ссу	Buy / Sell	Order	Quantity	Price	Commission EUR	Open/Close
06 Jun 2016 09:44	566843476	Germany 30	CFD	EUR	Sell	Limit	-1	10145.6		Open
06 Jun 2016 09:50	566843478	Germany 30	CFD	EUR	Buy	Stop	1	10190.3		Full Close

List of all closed trades done as on 23:00 on the date of the statement. Showing the date and time, the instrument, traded size, the execution price and the type of entry (to open or to close).



### **Closed Positions**

#### CFD

Close Ref Open Ref	Close Date & Time Open Date & Time	Market	Ссу	Buy / Sell	Quantity	Open Price	Close Price	Trade Realised P & L	Conversion Rate	Realised P & L EUR
566843478 566843476	06 Jun 2016 09:50 06 Jun 2016 09:44	Germany 30	EUR	Buy	1	10145.6	10190.3	- 44.70	-	- 44.70
Realised P & L:							Total		-44,70	

Detailed list of all closed positions during the day and the resulting profit and loss.

# **Financial Activity**

Type: Financ	cing			Ccv	Conversion	EUR
Reference	Date & Time	Description	Ссу	Amount	Rate	Amount
644214165	04 Jun 2016 00:04	EUR/USD FINANCING	USD	2	0.8818	0.57
644214166	04 Jun 2016 00:04	EUR/USD FINANCING	USD	3	0.8818	0.86
644214167	04 Jun 2016 00:04	EUR/USD FINANCING	USD	2	0.8818	0.72

The financial activity – in this case Financing – that occurred on the account.



# **Alternative reports and statistics**

## **CFD-Forex Trade History**



Different from the account Statements that are structured per business day, the Trade history can be requested to see a chronologic list of all done trades and realised p & I.

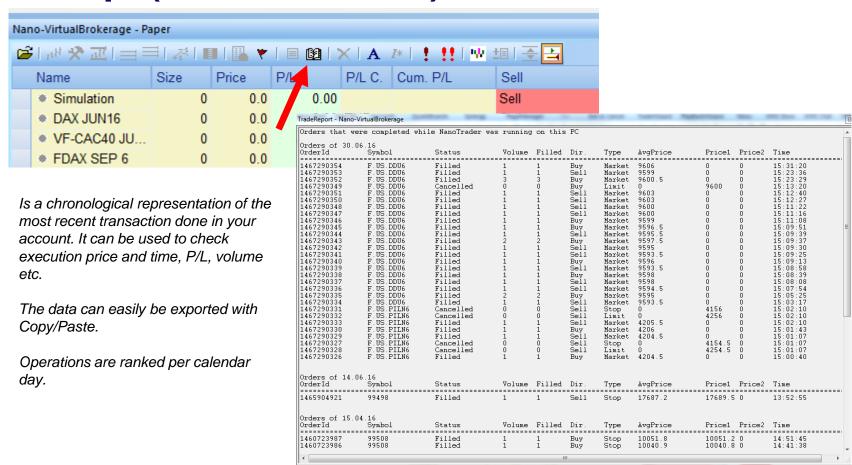
The data can easily be exported using the buttons at the bottom of the report.

Once exported, the data can be personalized, modified and saved in the desired lay-out and format.



# **Alternative reports and statistics**

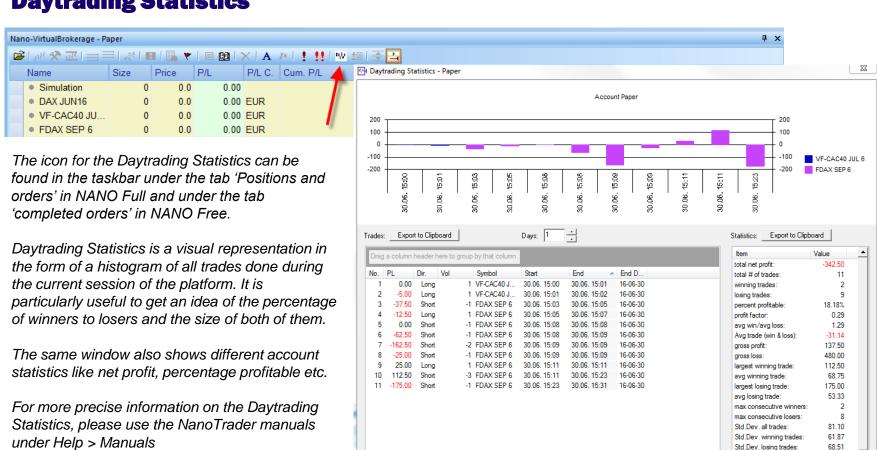
## Trade Report(exclusive to NanoTrader)





# **Alternative reports and statistics**

## **Daytrading Statistics**



max # shares/contracts:

max drawdown:

Expectancy

342.50

-0.8531

Important: The statements mentioned in 'Alternative reports and statistics' are for indicative purposes only.