

DEVOTED ENTIRELY TO

AMEUR

Published by the American Radio Relay Teague

On the Seven Seas and all Between

Thy (822)

OCTOBER 1927 25¢



The Right Tube in the Right Socket

THERE are now twenty distinct types of Cunningham Radio Tubes each expressing the correct balance in design and specification to perform a definite function most efficiently in your radio. Your dealer will tell you the correct type your radio is designed to use. Equip throughout with Cunningham Radio Tubes. By so doing you insure maximum performance in your radio.

Twenty different types—all in the Orange and Blue Carton

E. T. CUNNINGHAM, Inc.

NEW YORK

CHICAGO

SAN FRANCISCO

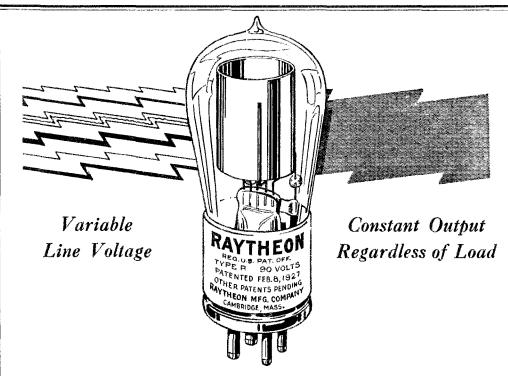
Since Standard for all Sets



The Majestic Most popular B Power Unit for radio sets in the world

The Super"B, illustrated above is only \$2950, complete with Majestic Super~Power B~Rectifier Tube.

CRIGSBY - GRUNOW - HINDS - CO 4572 ARMITAGE AVE CHICAGO-ILL



Raytheon Voltage Regulator Tube

Experience gained in seven years of exhaustive research, experiments and tests, have enabled the Raytheon Research Laboratories to produce a new and fundamentally improved Voltage Regulator Tube of marked characteristics.

Raytheon—Type R, when incorporated in the proper B Power circuits, maintains constant voltage on the 90 and lower voltage taps and greatly improves the voltage regulation on the 180 and 135 volt taps, regardless of variations in either the line voltage or load current. The variable voltage controls can be thus eliminated and the construction of the unit simplified.

Furthermore, this new tube has a very pronounced effect in eliminating the last vestige of ripple from the output, and when connected to an amplifier will completely eliminate "motor-boating".

A new feature—the starting anode—incorporated in Type R, maintains constantly a state of ionization in the tube to prevent any "going out" regardless of the load fluctuation.

Raytheon—Type R, can be used in any power unit circuit now on the market employing a regulator tube with greatly improved results. Diagrams of an improved Type R tube installation, in connection with the heavy duty Raytheon BH tube, can be had from the Raytheon Research Laboratories upon request.

Raytheon, Type R, 90 volts, 60 milliamperes-Price \$4.00

Raytheon BH—a 125 milliampere rectifying tube, because of its constant heavy duty output, is especially designed for use in conjunction with the Raytheon type R Regulator Tube in light socket power units.

Raytheon A—The compact efficient rectifier, new in principle and construction. For A battery chargers and A battery eliminator units. Raytheon BA—a 350 milliampere rectifying tube for complete battery elimination. Watch for the new ABC power units employing this rectifier.

RAYTHEON MANUFACTURING COMPANY CAMBRIDGE, MASS.




Section Communications Managers of THE COMMUNICATIONS DEPARTMENT, A. R. R. L. ATLANTIC DIVISION

	ATLANTIC DIVIS	ION	
Eastern Pennsylvania 8BQ Maryland-Delaware-District of	H. M. Walleze	597 No. James St.	Hazleton
Southern New Jersey ZEH Western New York SPJ	A. B. Goodall H. W. Densham C. S. Taylor	1824 Ingleside Terrace 140 Washington St. 598 Masten St.	Washington, D. C. Collingswood Buffalo
Western Pennsylvania SXE	C. L. Crossley	1041	State College
Illinois 9AAW	CENTRAL DIVIS W. E. Schweitzer	4264 Hazel Ave.	Chicago
Indiana 9CYQ Kentucky 9ARU	D. J. Angus D. A. Downard	310 N. Illinois St. 116 No. Longworth Ave.	Indianapolis
Michigan SZZ Ohio SBYN	C. E. Darr H. C. Storck	137 Hill Ave. 694 Carpenter St.	Highland Park, Detroit Columbus
Wisconsin 9VD	C. N. Crapo	143 Newton Ave.	Milwaukee
	DAKOTA DIVISI		
North Dakota 9EFN South Dakota 9DB	G. R. Moir F. J. Beck	618 11th Street, South	Fargo Milbank
North Minnesota 9EGU South Minnesota 9BYA	C. L. Barker D. F. Cottam	3538 Third Ave. So.	Henning Minneapolis
Ç., <u></u>	DELTA DIVISIO		,
Arkansas 5AIP	Leonard Clippard	2408 North Pierce St.	Little Rock New Orleans
Louisiana 5UK Mississippi 5AKP	C. A. Freitag	129 Camp St. 1708 23rd Ave.	Meridian
Tennessee 4KM	L. K. Rush	4 Second St.	Bemis
Eastern New York 2ADH-	HUDSON DIVISI	10 N Box 113	Violegue
N. Y. C. & Long Island 2CWR	F. H. Mardon	117-11 140th St.	Yonkers So. Ozone Park, L. T.
North New Jersey 2WB	A. G. Wester, Jr.	50 Princeton St.	Maplewood
Jowa 9BKV	MIDWEST DIVIS A. W. Kruse		Akron
Kansas 9DNG	F. S. McKeever	Rt. 6, Box 19 1317 Mich. St.	Lawrence Kansas City
Missouri 9RR Nebraska 9BYG	L. B. Laizure C. B. Deihl	8010 Mercier St. 5605 Cedar St.	Omaha
	NEW ENGLAND DI	VISION	
Connecticut IBM Maine 1BIG	H. E. Nichols Frederick Bost	82 Elmwood Ave. 13 E. Crescent St.	Bridgeport Augusta
Eastern Massachusetts 1RVL	R. S. Briggs	393 Ashmont St.	Dorchester
Western Massachusetts IDR New Hampshire 1ATJ	A. H. Carr V. W. Hodge	30 Vassar St. 227 Main St.	Worcester Claremont
Rhode Island 1RVB Vermont 1AJG	D. B. Funcher C. T. Kerr	22 Summer St.	Westerly Poultney
	NORTHWESTERN DI	VISION	•
Alaska* TDE	L. H. Machin	Box 452	Cordova
Idaho 78T Montana* 7AAT	Henry Fletcher O. W. Viers R. H. Wright	1610 N. 10th St.	Boise Red Lodge
Oregon CPP Washington* 7FD	R. H. Wright Otto Johnson	310 Ross St. 4340 30th Ave. W.	Portland Seattle
	PACIFIC DIVISI	ON	
Hawaii 5BDL Nevada 6UO	John A. Lucas C. B. Newcombe	Box 1142, Fort Shafter	Oahu Yerington
Los Angeles 6AM	D. C. Wallace	109 W. Third St.	Long Beach Calif.
Santa Clara Valley 6NX East Bay 6ZX	F. J. Quement P. W. Dann	252 Hanchett Ave. 1821 Chestnut St.	San Jose Berkeley
San Francisco 6VR Sacramento Valley 6CRS	J. W. Patterson C. F. Mason	1338 Fell St. 2530 N. St.	San Francisco Sacramento
Arizona BANO Philippines op1AU	D. B. Lamb Manuel I. Felizardo	2530 N. St. 229 W. First St. 252 Galicia St.	Mesa Manila
San Diego 6BQ	G. A. Sears	236 Bonair St.	La Jolia
	ROANOKE DIVIS		
North Carolina 4JR Virginia 3CA	R. S. Morris J. F. Wonlford	413 S. Broad St. 118 Cambridge Ave.	Gastonia Roanoke
West Virginia SBSU	C. S. Hoffman	126 Chantal Court	Wheeling
	ROCKY MOUNTAIN D		***
Colorado 9CAA Utah-Wyoming 6RM	C. R. Stedman Don C. McRae	1641 Albion St. 214 Belvedere Apts.	Denver Sait Lake City
	SOUTHEASTERN DI		7.6
Alabama 5AJP Florida ILK	A. D. Trum C. E. Ffoulkes	217 Catoma St. 502 Spearing St.	Montgomery Jacksonville
Georgia-South Carolina Cuba-Po 4KU	rto Rico-Isle of Pine H. L. Reid	11 Shadowiawn Ave.	Atlanta
44.12	WEST GULF DIV	ISION	
Northern Texas 5AJT Oklahoma 5APG	W. B. Forrest, Jr. K. M. Ehret	502 Royal St. 2904 N. Robinson St.	Waxahachile Oaklahoma City
Southern Texas 5YK	E. A. Sahm L. E. Radka	146 N. Academy St.	New Braunfels Tocumeari
New Mexico 5TT	MARITIME DIVIS	ION	, actuality t
Newfoundland SAR	Loyal Reid	Avalon House	St. Johns
New Brunswick IEI Nova Scotia IDD	T. B. Lacey W. C. Borrett F. W. Hyndman	eto N. B. Power Co. 14 Sinclair St.	St. John Dartmouth
Prince Edward Island 18Z	F. W. Hyndman ONTARIO DIVISI	25 Fitzroy St.	Charlottetown, P. E. t
Ontario 9BJ	W. Y. Slean	167 Close Ave.	Toronto
	QUEBEC DIVISI	ON	
Quebec 2BE	Alex Reid	169 Logan Ave.	St. Lambert
Alberta 4GT	VANALTA DIVIS A. H. Asmussen	10723 111th Ave.	Edmonton
British Columbia 5BJ	E. S. Brooks	c/o Forestry Dept. Radi	o Court House, Vancouver
Manitoba 4DE	PRAIRIE DIVISI F. E. Rutland, Jr.	ON 452 St. John Ave.	Winnipeg
Saskatchewan 4FC	W. J. Pickering	514 19th St. W.	Prince Albert
*Temporary officials appointed t SCMs by the nomination and	o act until the membership of the S	ection concerned choose per	manent
** We of the nontherion and	ene seati		



Grebe Naiural Speaker

\$35



Grebe Syncbrophase Seven \$135

A Great Set a Wonderful Speaker

What is good reception?

Hear this Grebe combination! In no other way can you gain adequate conception of what radio should be—full, true, absolutely natural in tone, without discordant note.

Space does not permit explanation of the new Grebe developments which make possible such remarkable performance.

Booklet Q gives all details. Send for it before you decide on any set.

A. H. Grebe & Co., Inc. 109 West 57th Street, New York City Factory: Richmond Hill, N. Y. Western Branch: 443 So. San Pedro St., Los Angeles, Cal. The oldest exclusive radio manufacturer





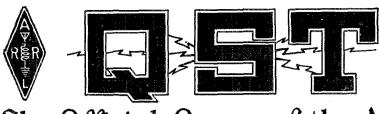


"The gods cannot help one who loses opportunities."

If you do not at once hear the Synchrophase Seven your loss cannot be estimated.



The





The Official Organ of the A:R:R:L

VOLUME XIII

OCTOBER, 1927

NUMBER 10

Editorials	7
NXL Standard Frequency Transmissions	8
An Arctic Adventure	9
Ohio State-Central Division Convention	14
Pacific Division Convention	14
An Oscillating Amplifier for the Crystal Transmitter	15
The Western and Central New York Convention	18
Traffic Routing of Currents in Condensers	19
Official Wavelength Stations	24
The Naval Reserve in the Army-Navy Mancuvers	25
Vanalta Division Convention	26
Experimenters' Section Report	27
The International Test Results Lawrence A. Jones	33
More Selectivity With Three Tubes	34
nu9CM	37
International Communication	39
"The Voice of the Sky"	40
Calibrating S/W Receivers and Wavemeters from Broadcasting Stations F. S. Huddy	41
A 100-Watt Test Oscillator	43
I.A.R.U. News	44
Calls Heard	45
Correspondence	46
Silent Keys	54
Election Notices	72
Financial Statement	80
Hamads ,	91
ORA Section	93

QST is published monthly by The American Radio Relay League, Inc., at Hartford, Conn., U. S. A. Official Organ of the A.R.R.L. and the International Amateur Radio Union

Kenneth B. Warner (Secretary, A.R.R.L.), Editor-in-Chief and Business Manager F. Cheyney Beckley, Managing Editor and Advertising Manager

Robert S. Kruse, Technical Editor Harold P. Westman, Assistant Technical Editor David H. Houghton, Circulation Manager

Subscription rate in United States and Possessions, Canada, and all countries in the American Postal Union, \$2.50 per year, postpaid. Single copies, 25 cents. Foreign countries not in American Postal Union, \$3.00 per year, postpaid. Remittances should be by international postal or express money order or bank draft negotiable in the U.S. and for an equivalent amout in U.S. funds. Intered as second-class matter May 29,1919, at the rost office at Hartford. Connecticut, under the act of March 3, 1879, Acceptance for mailing at special rate of postage provided for in section 1103. Act of October 3, 1917, authorized September 9, 1922. Additional entry as second-class matter, acceptable at special rate of postage provided for above, at Springfield, Mass., authorized September 17, 1922.

Copyright 1927 by the American Radio Relay League, Inc. Title registered at United States Patent Office, Member of the Radio Magazine Publishers' Association.

The American Radio Relay League

The American Radio Relay League, Inc., is a non-commercial association of radio amateurs, bonded for the promotion of interest in amateur radio communication and experimentation, for the relaying of messages by radio, for the advancement of the radio art and of the public welfare, for the representation of the radio amateur in legislative matters, and for the maintenance of fraternalism and a high standard of conduct.

It is an incorporated association without capital stock, chartered under the laws of Connecticut. Its affairs are governed by a Board of Directors, elected every two years by the general membership. The officers are elected or appointed by the Directors. The League is noncommercial and no one commercially engaged in the manufacture, sale or rental of radio apparatus is eligible to membership on its board.

"Of, by and for the amateur", it numbers within its ranks practically every worth-while amateur in the world and has a history of glorious achievement as the standard-bearer in amateur affairs.

Inquiries regarding membership are solicited. A bona fide interest in amateur radio is the only essential qualification; ownership of a transmitting station and knowledge of the code are not prerequisite. Correspondence should be addressed to the Secretary.

Directors

President
HIRAM PERCY MAXIM
Drawer 2102,
Hartford, Conn.

Vice-President
CHARLES H. STEWART
St. David's, Pa.

Cunadian General Manager
A. H. K. RUSSELL
5 Mail Bldg.,
Toronto, Ont.

Atlantic Division
DR. EUGENE C. WOODRUFF
234 W. Fairmount Ave.,
State College, Pa.

Central Division
CLYDE E. DARR
137 Hill Ave., Highland Park,
Detroit, Mich.

Dakota Division
C. M. JANSKY, JR.
Dept. of Elec. Eng., U. of M.,
Minneapolis, Minn.

Delta Division
BENJ. F. PAINTER
424 Hamilton Nat'l Bank Bldg.,
Chattanooga, Tenn.

DR. LAWRENCE J. DUNN
480 East 19th St.,
Brooklyn, N. Y.

Midwest Division
PORTER H. QUINBY
1034 Planters' Building,
St. Louis, Mo.

New England Division DR. ELLIOTT A. WHITE Darmouth College, Hanover, N. H.

Northwestern Division K. W. WEINGARTEN 3219 No. 24th St., Tacoma, Wash. Pacific Division
ALLEN H. BABCOCK
65 Market St.,
Southern Pacific Co.,
San Francisco

Roanoke Division
W. TREDWAY GRAVELY
Box 245,
Danville, Va.

Rocky Mountain Division
PAUL M. SEGAL
c/o District Attorney
West Side Court Bldg..
Denver, Colo.

Southeastern Division HARRY F. DOBBS c/o Dobbs & Wey Co., Atlanta, Ga.

West Guif Division FRANK M. CORLETT 2515 Catherine St., Dallas, Tex.

Officers

 President
 HIRAM PERCY MAXIM, Hartford, Conn.

 Vice-President
 CHAS. H. STEWART, St. David's, Pa.

 Secretary
 KENNETH B. WARNER, Hartford, Conn.

 Treasurer
 ARTHUR A. HEBERT, Hartford, Conn.

 Communications Manager
 F. EDWARD HANDY, Hartford, Conn.

EDITORIALS

NOTHER month has rolled around and again it's time to write the monthly story for this page. There ought to be lots to talk about. During the summer a really wonderful progress has been made in the solidification of the amateur world. Shortwave summer contact has been better than ever before. In the world of "organiza-tion" an equal amount has been accomplished, for our International Amateur Radio Union has now begun to take form as the world-wide federation of national societies which we have so long envisioned Fall has come, bringing with it it to be. an added zest in operating. Yes, there should be much to talk about, but for us there has been only one thing in radio this past month—this coming international radiotelegraph conference. No operating for us—we've been reading Mr. Berne's Propositions pour la Conference. We've lived, slept and eaten nothing but "I.R.C." the past month, so it is all we know to talk about to-day.

It's been lots of fun. We didn't exaggerate when we said last month that there were going to be hundreds of delegates, thousands of hangers-on, and printed matter by the carload. This, people, is going to be some conference. Why, it's going to make a disarmament conference look like a micro-vernier. The most optimistic estimate is that it will last six weeks. The guesses go from there all the way thru the winter. Such radio talk has never been heard of before, and it is sincerely to be hoped that it will hold the world for another fifteen years when the deed is done.

All over the world the national delegations have been preparing for the big parade which commences in Washington on October 4th. Our American delegation in August divided itself into seven committees and with the assistance of numerous technical advisors started a study of the proposals of all the other countries, holding hearings to obtain the views of all the American interests, and in general working to establish an American viewpoint on all the propositions that will arise at the conference. The volume of work done, and yet to be done, is simply prodigous. We thot our A.R.R.L. Headquarters was a busy place but you ought to see the headquarters of the American delegation!

The work so far done at Washington has been strictly an American party, so for the most part a nice harmony on what ought

to be done has prevailed. It has been pleasant to see the American amateur recognized as one of the important components of radio in this country. We have been given a liberal participation in the work. Our Vice President was appointed a technical advisor to the committee on technical matters, our Secretary was ap-pointed to present a study of all the proposals bearing upon amateur matters, and both of them were appointed to the subcommittee on short-wave allocations, that never-failing subject of anxiety in the amateur breast. It is pleasant to be able to report that we have been received with the utmost consideration everywhere. Army and Navy people in particular have backed us amateurs—we made good friends and powerful ones when we entered upon programs of cooperation with the services. For a time during the discussions our 20-meter band was in danger, some of the commercial people suggesting that the great commercial value of those waves might make it in the best public interest to move amateurs down to the region around 12 or 14 meters, admittedly border-land waves of questionable usefulness. But we were able to make out a good case for 20, particularly by virtue of its harmonic relation to our other waves, and so it stands to-day. This does not mean that our present allocations are sewed up secure for us, but it does mean that there is every disposition on the part of the American delegation to-day to stand behind us in our request for these waves. It means that if there are no changes in the American attitude, our delegation will go into the conference proposing that the so-called 20-, 40- and 80-meter bands be reserved for point-to-point services that are not open to general public correspondence. It means in effect that the United States is proposing that these be the bands assigned all over the world to amateurs. It sounds good to us. It will be great to have the American delegation as a champion of amateur privileges before the world. It is of course much too early to hazard any guess about the outcome of the conference itself. Anything can happen. We must realize that there will be many governments represented that in the past have been unwilling to think favorably of amateur radio. Some of them want to rule us out of the picture completely; others would give us only the barest opportunity for existence.

We may be very sure that the American delegation will not accept an international proposition that would seriously injure her amateurs, for our government is sold on us. And we believe that our delegation will be able to show the other nations that it is to their benefit to be as liberal themselves. The amateur societies of almost

every nation have made efforts to tell the story of amateur radio to the delegates of their countries, and with both the League and the Union represented at Washington during the conference, it seems to us that we have reason to be optimistic about the outcome.

K. B. W.

9XL Standard Frequency Transmissions

THE Official Wavelength Station Committee of the Experimenters' Section, A.R.R.L. announces the following standard frequency schedules for station 9XL, operated in conjunction with broadcasting station WCCO at Anoka, Minnesota, through the courtesy of the management and the personal cooperation and effort of the operating force. The frequency values at 9XL are based on the standards of the Bureau of Standards and have been checked by Cruft Laboratory at Harvard University and by the Communications Laboratory of the Massachusetts Institute of Technology. While an accuracy of 1/10 of 1% is to be expected no guarantee is made. Station 1XM may resume shortly. Mean-

while 9XL is covering the country in a very

creditable manner.

It is a great pleasure to be able to say that there has been a very fine response to the efforts of the crew at 9XL this summer and that it has been possible to forward many dozens of "appreciations" to Anoka. Since this is the only reward for the tedi-ous S. F. work these acknowledgments should by all means be continued. Please send them to the Ex. Section at Hartford. Mimeographed blanks for making the records will be supplied to all who write the Experimenters' Section for them. In time these records will not only be highly useful



to 9XL's crew but will also gradually grow up into a unique and valuable record of transmission tests, made on the very exceptional basis of a station which operates with exactly the same conditions over a long period of time, and on exactly known wavelengths in all the regularly used amateur bands.

Details on station 9XL may be found on page 8 of the June issue. 9XL now operates with a small percentage of "tone" modulation to distinguish the signals from

broadcast harmonics.

In the following, "f" is the frequency in MEGACYCLES and the approximate wavelength in meters follows.

SCHEDULES

(Figures are frequencies in MEGACYCLES per sec.; approx. wavelengths in parentheses.)

Friday Evening Schedules			Sunday Afternoor Schedules				
Central	Standa	ard T	ime		Centr	al St Tin	andard
Time (PM)	Sched	7		edule B	Time (PM)	S	hedule C
	1	λ	f	λ		f	<u> </u>
8:30		5.7)	6.50	(46.1)	3:00	10.0	(30.0)
8:42		33.3)	6.75	(44.4)	3:12	12.0	(25.0)
8:54	-3.75 (8	30.0)	7.00	(42.8)	3:24	14.0	(21.4)
9:06		76.9)	7.25	(41.3)	8:36	14.5	(20.7)
9:18	4.00 (75.0)	7.50	(40.0)	2:48	15.0	(20.0)
9:30	5.70 (52.6)	7.75	(38.7)	4:00	15.5	(19.8)
9:42	6.50 i	46.1)	8.00	(37.5)	4:12	16.0	(18.7)
9:54	7.00 (42.8)	8.25	(36.3)	4:24	18.0	(16.7)
10:06	7.50 (40.0)	8.50	(35.3)	4:36	20.0	(15.0)
10:18	8.00 (37.5)	8.75	(34.3)			,,
10:30	8.50 (35.3)	9.00	(33.3)	he-off-consequence		

October 9.	C
,, 14,	A
,, 28,	В
November 6,	C
., 11,	A
,, 25,	В
December 4,	C
., 9.	A
,, 28,	В

DIVISION OF TIME

- 5 minutes—QST QST QST nu 9XL. 3 minutes—5 sec. dashes broken by station call letters
- every half minute.

 I minute—announcement of frequency in mexacycles per second (8.75 mexacycles per sec. is sent as "3 r 75 MC.")

 I minute—announcement of frequency in mexacycles averaged to the second of the s

Special Notice—The continuation and possible extension of these transmissions depends entirely upon the response of the A.R.R.L. If you use the transmissions send a note to Experimenters' Section, A.R.R.L., Hartford, Conn.

-R. S. K.

An Arctic Adventure

By Howard F. Mason*

OW that we are home again, we can look back upon the happenings of the past four months as an experience never to be forgotten. Quite different is getting out and making low powered sets work over long distances in the arctic from sitting at home in a warm room with the old set and lots of power hooked to it.

KFZG and KFZH, you know, were operated at Point Barrow, Alaska, and Fairbanks, 560 miles apart, by the 1927 Detroit-News Wilkins Arctic Expedition from February 28th to June 5th. Fairbanks is a town near

the center of Alaska; Barrow is a village of seven white people, two hundred Eskimos and about eight hundred dogs, just seven miles south of Point Barrow, which is the northernmost tip of the American Continents and of Alaska. From Barrow it is over four hundred miles to the nearest

tree, two hundred miles to the nearest hill, over five hundred miles to the nearest telephone or power leak, and about ten steps to the arctic ice pack. In fact, the little village would be an oasis in a desert-if there were a desert. Mail usually reaches there three times a year after a month's journey by dog team. Once a year the ice opens sufficiently so that boats can reach there with supplies. For three months in the winter the sun never rises-for three months in the summer it never sets. As the old skipper said, "Diz iz da blace you reed about.'

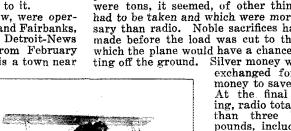
And this is the place for which we headed from Fairbanks one day in late March in one of the two Stinson-Detroiter airplanes of the expedition.

To go back a moment, several weeks and even months had been spent in preparation for this trip. Equipment had to be built, parts secured, a careful list of spares arranged, and everything put in readiness. Now, with Hemrich' and KFZH comfortably installed at the Eighteen Mile Roadhouse, near Fairbanks, and with the base station working fine, we turned our attention towards the Barrow end of our communications.

Everything needed for maintaining good communication for from one to six months *7BU, Seattle Radio Laboratory, and Chief Radioman for Wilkins' 1926 and 1927 Arctic Expeditions. Formerly Department Editor, QST.

1. 7MB, ex-7SC, Radioman on Wilkins' 1927 Ex-

pedition.



THE DN-2

had to be taken to Barrow in the plane. And this means everything; transmitter, receiver, power supply, antenna system, operator, and spares for fixing anything that could conceivably go wrong with the equipment. This sounds easy, but this was an arctic expedition not a radio expedition; and there were tons, it seemed, of other things that had to be taken and which were more necessary than radio. Noble sacrifices had to be made before the load was cut to that with which the plane would have a chance of getting off the ground. Silver money was even

exchanged for paper money to save weight. At the final reckoning, radio totalled less than three hundred pounds, including the operator.

Bright and early the next morning we were to start.

Five trials were made at getting into the air and we were still on the ground.

Heavy snow on the field held us back and the heavy load held us down. At the sixth attempt we made it. Al Graham, pilot, and myself in the DN-2 circled the field to see how the other plane would get off with its heavy load. It left the snow at the first attempt and after gaining a little altitude, we fell in about half a mile behind as it headed northward.

One hour's flight and we crossed the Yukon, Alaska's largest river. Two hours put us over Wiseman, a cluster of cabins between two mountains, and the last habitation we would pass. Three hours' flying put us in the heart of the Endicotts, ribbed snowclad peaks as far as one could see in every direction, and with our two little planes just on a level with the highest peaks at 8000 feet. The mountains drop abruptly on the north to the coastal plain or tundra which extends for over three hundred miles to the arctic coast. The fourth hour found us past the mountains trying to follow the plane ahead down through a dense cloud bank to 3,000 feet where it was clear again. Then for three hours or more we saw nothing but a sea of level white below us. Occasionally there was the outline of cut banks on a river, or a snow-swept spot on the tundra, but of landmarks, there are none in this country. Like the "pretty little bird" we "flew, and flew and flew and flew," Al had just finished insisting that we had missed Barrow entirely and were out over

the arctic ice when I spotted an area to the right that was a little bluer than the rest and which might have been the ice of Smith's Bay, an arm of the Arctic Ocean. About ten minutes later we saw the plane ahead turn to the left and start down, so we guessed they must have seen something.



We followed. Soon two black spots appeared on the horizon, which, as we came closer, proved to be the two halves of the village of Barrow, situated as they are about a half mile apart on opposite sides of a lagoon. The plane ahead went right down and landed, but we circled the village once, real low, to let the people know we had arrived.

This was unnecessary. Eskimos swarmed out of igloos like ants out of hills. All came running; men, women, kids, dogs, even one old codger on crutches, to the place where the other plane had landed. We landed, taxied up alongside, and stopped. All crowded around excitedly jabbering Eskimo at us and all insisted on shaking hands. Eskimos are great at shaking hands, we afterwards learned. They shake hands with all strangers from the new-born babies to the corpses. The Eskimos all helped take our stuff up to the trading post where we made the acquaintance of Mr. Fred Hopson, the mayor, and the rest of the white populace, all very congenial people.

That night we rigged up the hand generator and the Barrow transmitter temporarily so we could let Hemrich know we had arrived OK. One wire up the flagpole and another to a shovel handle stuck in a snowbank constituted the antenna system. First thing heard was KFZH calling us and we immediately "clicked him", sent him some press, and gave him the dope.

Next came preparations for the long hop over the arctic ice. I was to stay at Barrow and listen for the signals from the plane, transmitted automatically every half hour during its flight over the arctic ice pack. The crystal controlled set on the plane was the one used last year, built by Mr. Hanson of NKF, and pictured in the June, 1926, QST This time it was powered by a hand gen-

erator having a device geared to it to send two-letter signals automatically, when cranked. It was an ideal unit for our purnose

There ensued at Barrow a period of beautiful weather—though cold of course. Test flights were made and preparations hurried so the long flight could be started

while the weather was yet good.

One fine morning, (it was 42 below zero —I remember it!) Capt. Wilkins and Ben Eielson climbed into the DN-2 and after taxiing the length of the lagoon with the heavy load of gas for the long flight, took off and headed northward. They were soon lost to sight but the "OK" signal, cranked out on the hand generator, came through fine every half hour telling us that they were still going. That is, for the first two hours. Then signals became weaker. gave me a rather sinking feeling because I knew the old set was not kicking out like it should and that with them putting 100 miles between us every hour we would soon lose their signals altogether, which we did. It was only weeks afterwards that Wilkins told me why. Whenever he would crank the hand generator, the heat liberated from his body would cause hoarfrost to form on all metal work in the little cabin, including the radio set-it was that cold. As long as he would sit still there would be no frost. Rather an unusual excuse for a radio set not working, but true.

Along in the afternoon it clouded up quite suddenly and by evening there-was a howl-




THE DN-2 NOSING AROUND A CORNER OF THE TRADING POST

ing gale and blizzard blowing. The worst storm of the season. We at Barrow hoped for the best, and hoped the DN-2 had completed its long flight and had at least reached the coast on its return before running into the storm. But with no radio signals after two days, and the storm continuing unabated, things looked serious. Schedules were forgotten and almost continuous listening instituted.

Then, the next afternoon, some dashes were heard right on the plane's wavelength which told us that they had weathered the storm and were trying to get the set going. That was good news but not enough of it. The dashes ceased. It was over an hour later we heard them again; pretty good signal, about R4 this time. Then the slow even sending of the automatic contactor on the hand generator started sending the two letter combinations that stood for, "forced landing on sea ice," "out of gas," "plane damaged." This was followed by some jerky hand sending giving a doubtful position about 100 miles from Barrow. The whole message was repeated several times and that was all. I longed for a good ham operator with a receiver out on the ice so we could QSO and get all the dope. But that would not have helped any; not until they start sending gasoline, food, and spare parts for airplanes by radio.

So we at Barrow sat around helpless all of three weeks waiting for more word, and with hope dwindling that the two men out on the ice would be able to get ashore safely. Searching flights were made up and down the coast and as far out to sea as it was safe to venture. The proverbial needle in the haystack is but a drop in the bucket compared to the chances of finding two men and an airplane somewhere on the Arctic Ocean or any other ocean. The arctic ice is continually moved by strong and uncertain currents. Leads several miles wide open up, then close again and the great ice chunks are piled high under enormous pressure. Travelling over this is very slow, difficult and exceedingly dangerous. You might be drifting from your objective faster



THE "MAYOR OF BARROW"

Mr. Fred Hopson, listening in to PCGG. Incidentally, he has lived at Barrow 36 years and hasn't been "outside" since 1900.

than you are travelling toward it, and there are no landmarks to go by.

A few days later, one night about one a.m., I had just finished logging a flock of Aussies, when there was a racket outside and the yowling (Eskimo dogs don't bark) of more dogs than usual. In came Takpuk, an Eskimo who had just arrived from the eastward after six days travel, bringing a letter from Wilkins They were safe! After

we last heard their signals they had abandoned the plane and walked to the coast, reaching there in sixteen days. They came in to Beechey Point, fatigued but in good condition, and with food for several days of



THE AUTHOR SHAKING HANDS WITH HIMSELF UPON ARRIVAL AT BARROW

travel yet. The next afternoon Graham hopped over to Beechey Point in the DN-1 and brought the two men back to Barrow. We were just as glad to see them as they were to get back.

After resting up a bit, plans were formulated for another trip over the ice, this time in the DN-1, and with hopes for better luck.

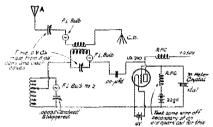
Hemrich and I discussed the radio situation over the air which ended by his sending up by plane what spare parts he had from which I could build a transmitter for use at Barrow. The regular Barrow transmitter had to be installed in the plane, since Hanson's set was "last seen going north."

The powers that be, at Barrow, were quite alarmed to watch me build a transmitter out of the few parts at hand, improvised with condensers made of pieces of five gallon gas cans, etc., and were sure that it was not going to work and that we would be out of communication with the outside world. I told them not to worry; that I had not been monkeying with radio ever since there was any without learning what made the

wheels go 'round, and proceeded to get 'er going and KFZH and I resumed our four

schedules a day.
So the regular Barrow transmitter was installed in the DN-1 plane, with a block of 400-volt Burgess batteries for plate and a small storage battery for the filament of the 7.5-watt tube. In this set, the fundamental of the crystal was radiated by the trailing antenna, the current being about .8 ampere.

It was light all night by now, so the long flight was started in the afternoon. As



NOTE: Short F1 Bulks No. 16 2 When crossit is agreeded. Use armoites of 1. Bulks was Care find.

THE CIRCUIT USED IN THE IMPROVISED TRANSMITTER THAT SOLVED THE DAY-LIGHT PROBLEM

before, signals were sent from the plane every half hour. With the plane three hours out and nearly 900 miles from Fairbanks, Hemrich was reporting KDA (the airplane) as R6, while KDA was a good R8 at Barrow. If they had not decided to turn back after flying through dense clouds and fog I believe we could have followed that signal anywhere. This time the return flight was made without mishap.

It was getting late in the season. Continued fogs had put a damper on flying. Several warm days had put several inches of water on top of the ice on the lagoon which was our landing field, and cracks began to appear in the ice. The return to Fairbanks had to be made quick or we were all going to have a nice three months wait until the boats could get there and take us home. That would have been fine with a good transmitter handy and lots of power, but the batteries were all pretty flat and I was losing my enthusiasm for the place itself. So it was good news extraordinary when Capt. Wilkins told us to pack up and prepare to leave for Fairbanks in the morn-

we did. The first attempt at getting off ended when water splashed into the carburretor about the time we were leaving the ice. With better luck next time we got into the air and were immediately enshrouded in fog through which we climbed for twenty minutes. When we broke through, it was clear as a bell overhead, and our course was shaped for the mountains. Barrow was be-


To the mountains the trip was uneventful. We were above the clouds most of the time and saw little. The snow was now all gone from the mountains, for with the sun shining twenty-four hours a day it melts fast. Unknowingly, the plane had been drifting westward and when, three hours later, we came to the Yukon river, there were no places to be seen that checked with the map. We were lost, just plain lost. Well, we couldn't stop and think it over, so the rivers were followed this way and that, and over an hour was spent in looking for some landmark. Finally a town was seen far to the eastward which, on our coming closer, appeared to be Tanana. The question now was: Would there be enough gas to take us to Fairbanks? Careful calculations were made. There might and there might not be.

But we kept going and were just expecting the motor to cough its last when the wonderful city of Fairbanks was seen ahead. That is, wonderful to us, after being at Barrow. But we were not there yet. There were skiis on our plane instead of wheels, made necessary by the water and ice at Barrow. The wheels were in the cabin, in fact I had been holding them in my lap for the past eight and a half hours. And I had been told that landing with skiies on the bare ground is "not what it's cracked up to be." So we held on tight and again hoped for the best. Due to Graham's skilful piloting there was hardly a jar when we landed, though we did stop within fifty feet. We heaved out the wheels, got untangled, and the gas tanks were looked into. Three

gallons were left.

Now for something about the radio work:

KFZH at the Eighteen Mile Roadhouse



THE ORIGINAL TRANSMITTER THAT SIGNED KEZG

was a 50-watt tube controlled by a 7.5 watt crystal-controlled oscillator. The set was powered by storage batteries for the filaments and a 750-volt Esco dynamotor running from a 32-volt Delco supply for the amplifier plate. Burgess batteries supplied the oscillator plate current. The complete

transmitter was built into a trunk like cabinet measuring ten by twelve by twentyfour inches inside, for portability. The receiver was a regenerative set with one stage of audio, a duplicate of the one used at Barrow.

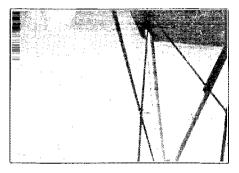
KFZG, the Barrow transmitter, used a UX-112 usually with the filaments supplied by Burgess dry cells. This set, too, was crystal-controlled, and built into a compact unit weighing five and a half pounds and having everything accessible from the front. Plate supply was furnished also by Burgess batteries. The set was keyed in the plate circuit. After the 400-volt block taken to Barrow on the first trip had expired, the ten 45-volt 9½-pound blocks brought to Barrow and used by Waskey on last year's expedition were resurrected and after scraping the frost off of them and thawing them out and fixing correded connection wires, were found to possess 38 volts apiece! This was luck. Two other 400volt blocks, used last year and now reading less than 200 volts each were torn apart and the 22½-volt units matched for voltage and paralleled. By breaking all of our batteries into 221/2-volt blocks (or rather what was once 221/2 volts) and paralleling them so as to have all of our batteries in circuit all of the time the set was used, the current drain on each unit was lessened. transmitter normally ran at about 250 volts and 60 milliamperes plate, or 15 watts inňut.

Because of the low power and necessity for reliable communication, it was necessary to pick carefully the right wavelength for the distance over which we had to work and the time of day. Queerly enough, even though the sun is above the horizon all night after May 11th at Barrow, regular night radio conditions seemed to prevail. Upon arriving at Barrow, March 25th, four schedules a day were run with KFZH, both stations being near 46 meters. Later in the season, as the sun rose higher, this wave dropped out in daylight and was sometimes uncopyable at night. A shorter wave was necessary. But how? Our thinnest crystal at Barrow had a fundamental of 46 meters and there was no carborundum in the place to grind it thinner. We had to have daylight communication to handle important messag-The circuit shown in Fig. 1 was tried and used with good success. This radiates the second harmonic of the crystal Energy on the crystal fundamental was not even enough to block a nearby receiver. Two tenths of an ampere were put into a vertical antenna near its fundamental and that solved our daylight problem. But this wave did not always get through at night so sometimes we shifted back to 46 meters.

We started with four schedules a day

but this soon grew to as many as eight sometimes. With weather reports, press, expedition business, private messages, and ham traffic, the average words sent from KFZG averaged about 200 a day. This does not count one 6,000-word press message which was in a class by itself. When we closed the station in June some of those 22½-volt batteries were being used four in parallel and delivering 4 volts. They were sure good to the last drop.

The U. S. Signal Corps office at Fairbanks, in charge of Sgts. Payne and Reeser, coöperated in every way, not only in handling regular messages expeditiously, but is sending us time signals relayed over the cable from Scattle, and press. Hemrich hooked the telegraph line that goes from



FLYING OVER THE SNOWCAPPED ENDICOTTS

Eighteen Mile to Fairbanks right to the radio relay at KFZH and the Fairbanks operator sent to Barrow directly.

A daily paper, based on 2UO's press, was published at Barrow. The people received quite a kick out of receiving the news on the day before it was published in New York, due to difference in time. It is usually six months or more before news reaches the village of Barrow.

No less than a dozen and a half messages were sent from Barrow, via KFZH, to all parts of the U.S. All were delivered and answers to every single one relayed back in good time! Putting those messages through were greatly appreciated by the people at Barrow, fellows, and they wish to thank all who handled them, and especially 7ABK, for the good work.

Hemrich established regular communicatin with the Baymaude, CKA, wintering in the Canadian Arctic in Coronation Gulf; also with Can. 5FS at Herschel Island. We thank these stations for their weather reports which were of great value to the expedition.

At KFZH, Hemrich did excellent work in handling the regular schedules with Barrow, and in keeping in touch with amateur sta-

tions from Japan and New Zealand to Connecticut. It was only through his testing different antennas, trying different wave-lengths, and by constantly improving his set, and by good operating, that 90 percent of the traffic was handled on schedule with the

low power available at Barrow.

Reception at Barrow was wonderful. Because it is quite far north, by listening the right time of day stations in one continent after another come in regularly each day as the earth revolves once daily! PCGG's 30.2meter broadcasting was R6 and enjoyed by all; the first broadcasting to be heard at Barrow. WGY's short wave was also good at times. Due to daylight, there was nothing on regular broadcast waves that could be heard.

In conclusion, short wave radio in arctic exploration has been proven. And the amateur is the man for the job. If you get a chance to join an expedition you no doubt will find it a lot different from what you are used to, and different from what you will be expecting. There will be a lot of hard work, many obstacles that must be overcome, and a lot of hard tack and corned willie as well as ice cream and cake. if your health is good, and you are sure you can stand the cold weather, go to it. You will have the time of your life.

The Ohio State Central Division Convention

ITH one of the largest registration lists for the first day, the Sixth Annual Central Division Ohio State Convention opened at Youngstown, August 19th, under the auspices of the Mahoning

Valley Amateur Radio Club.

As it had been announced, "Amusement" was to be the key-note of the convention, and soon after the opening, about twenty automobiles left for Idora Park where athletic events took place. The ball game between the two- and three-letter calls. was most exciting and was won by the two-letter fellows. The three-legged, wheelbarrow and shoe-untangling race caused a lot of merriment and got every one well acquainted.

Saturday forenoon was devoted to the traffic meeting, with section manager Storck in charge. After lunch the automobiles were again commandeered and the crowd taken to the club headquarters a few miles out of town and an opportunity given to inspect the club's radio station, SDPQ, and to listen to a fine description of KDKA by Mr. R. W. Burgess of Westinghouse. The open-air meeting was concluded by Prof. J. R. Martin of the Case School of Applied Science, Cleveland.

Central Division Director Darr presided at the Banquet and introduced the speakers of the evening, Lieut. Roberts and Dr. Burka from McCook Field. The former told us of his amateur work in the Philippines and the latter explained how aerial photographs are taken and later showed two very fine reels. A.R.R.L. Headquarters was represented by A. A. Hebert, Treasurer and Fieldman, who in a reminiscent mood, told of amateur radio since 1903. Wm. Kidd, 8KG, the founder of the Mahoning Valley Radio Club, was a surprise visitor, having travelled quite a distance to attend. He told about the early beginning of the club before the war. But the most interesting speaker of the evening proved to be 8CNO, Mrs. Thomas, of Delaware, Ohio, a real-to-goodness "Ham-O.W."

The evening closed with the showing of several movie-films and the distribution of the largest assortment of prizes ever seen at any convention. In the wee small hours every one grouped around the convention Committee and personally thanked V. D. Gettys, 8AWX; C. M. Chorpening, 8WR; J. H. Borden, 8DMX; and other members for the pleasent time given

the pleasant time given.

-A. A. H.

Pacific Division Convention Hotel San Diego, San Diego, Calif.

October 14-15


HIS is our last announcement, fellows. We have planned a great many things for your benefit, but your attendance is the only thing that will make it a success. Don't forget that the annual award of the Wouff Hong trophy donated by the Modesto Radio Club will be made, so please enter the contest. The award will be made on the following four points:

I—DX in miles per watt max. 35%

2—Maximum traffic handled 25%20%

3—Operating ability 4—Percentage apparatus home-made 20%

Drop a postal to D. C. Good, Convention Manager, 1821 Altura Place, San Diego, California.



An Oscillating Amplifier for the Crystal Transmitter

By Ralph Pierce*

NE of the main reasons that a crystal controlled transmitter might not be as reliable as the self-oscillating circuit is that if anything happens to the crystal tube or its associate equipment, the entire action of the set stops until the necessary repairs or adjustments are made. One way to get around this is to use an oscillating tube instead of a pure r.f. amplifying stage to follow the crystal tube. This is much easier to adjust than is


an arrangement where the amplifier must be kept from oscillating while at the same time regeneration must be encouraged to a point closely approaching the oscillating condition.

Regeneration in the amplifier is very desirable and absolutely necessary in cases where a UX-210 crystal oscillator tube is expected to control a power output of 200 or 300 watts without any intermediate amplifiers.

At the same time, if the usual amplifier is allowed to oscillate it will do so at a wave that is far enough off the crystal wave to cause all signs of crystal stability to disappear entirely which means that the transmitter goes "off the air" until necessary readjustments are made. is not the case where the amplifier is designed to oscillate at the same wave as the crystal, for, if the crystal end goes bad, the amplifier still oscillates merrily on, the output wave shifting but a couple of kilo-cycles at the most. In a well designed out-fit, this shift will be quite small and well within the audible range. The signals at the receiving end are, therefore, not completely lost at all but may change in pitch somewhat which can be corrected by a slight amount of retuning. While the stabilization of the crystal may be lost, the set will still be "on the air" and the necessary adjust-ments and repairs may be made after the particular QSO is over. It is also possible to control much larger powers when the amplifying stage is oscillating than when it is used as a pure r.f. amplifier with regeneration reduced to a point giving satisfactory stability.

A good example of the action taking place is had in the case of received c.w. signals when using an oscillating detector tube. Take a signal that is moderately loud and with a high ratio vernier dial (or a

small tuning condenser so that the tuning control may be used to vary the beat note of the signal), tune to the wavelength of the signal. As the tuning approaches exact resonance, the audible frequency of the beat note will gradually decrease until a point of 200 or 300 cycles is reached. After that, instead of going gradually to zero beat, the audio signal suddenly jumps to zero. When the signal reappears after exact resonance has been passed, it does not do



FRONT VIEW OF TRANSMITTER

so gradually but, again, suddenly appears with a frequency somewhat higher than the one at which it disappeared. From there, it increases in pitch uniformly until it passes out of audibility. What has happened is that the comparatively weak incoming signal has, when the more powerful oscillations of the detector tube approached closely to its frequency, been able to pull these more powerful oscillations into step with itself. It has been able to keep the local oscillations in step exactly so that there is no beat or frequency difference between them at all. It is quite possible to hold this condition over quite a large andible frequency hand.

audible frequency band.

This action is made use of in the case where the amplifier is adjusted so as to oscillate at the wave at which the crystal is resonant (or preferably at a harmonic of the crystal oscillation). It is advisable that the oscillator-amplifier operate at a harmonic of the crystal oscillator as this prevents a large amount of energy from the amplifier, affecting the crystal at its fundamental frequency causing its destruction. As in all self-oscillating arrangements, a large amount of capacity should be used in the circuit determining the frequency of oscillation in order to increase stability.

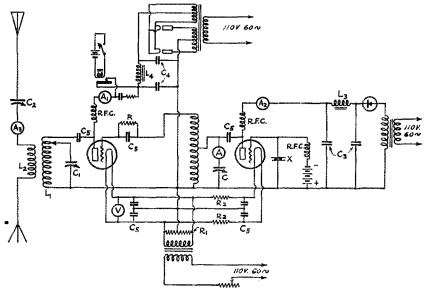
In the set to be described, the crystal oscillator is of the commonly used variety employing a UX-210 supplied with 300 volts of rectified and filtered a.c. The plate current is normally about 40 mils but will

^{*1}AXA, 1B. South Spooner Street, Plymouth, Mass.

vary considerably with the negative bias applied to the grid of the tube. The normal bias will be between 22.5 and 45 volts. The plate inductance has 14 turns of wire and is 4 inches in diameter. It is tuned by a 500-µµfd. condenser which shunts 6 or 7 turns and constitutes the oscillator tank circuit. Two radio frequency chokes are required for the oscillator and consist of 90 turns of 26 d.s.c. wire on a 2" bakelite form. One is

sistance units one of which is placed in each of the leads to the 210 filament.

The grid of the amplifier-oscillator connects to the top end of L while the tank circuit condenser is connected across about half the inductance. These extra turns in the grid circuit of a 203-A are adjusted to allow the amplifier to oscillate at the crystal frequency for a multiple of it. If the grid excitation fails, the amplifier will not draw



THE CIRCUIT DIAGRAM OF THE TRANSMITTER

L—12 or 14 turns edgewise wound strip 4" diameter, Li—8 or 9 turns edgewise wound strip 4" diameter, Li2—8 turns edgewise wound strip 4" diameter, Li3—30-henry "B" climinator choke, Li4—10-henry choke, C—500 µµfd.
Ci—500 µµfd.
Ci—500 µµfd.

C4—3 μfd.
C5—.002 μfd.
R—5000 to 15000 ohms.
R1—200 ohms potentiometer
R2—1 ohm each.
A—0-5 amperes. (radio frequency)
A1—0-150 milliamperes.
A2—0-100 milliamperes.
A3—0-1 amperes (radio frequency)

used in series with the bias battery and the other in the power lead to the plate.

C3-10 µfd.

The crystal holder consists of two brass plates approximately one inch in diameter and 3/16" thick, each having been ground separately on an optical flat, or a machinist's lapping block. A flexible lead is attached to the top plate and connects to the grid. Make sure that the lead due to its stiffness does not cause the plate to rest unevenly on the crystal. If you do not desire to make your own mounting, one can be obtained very reasonably from the General Radio Company.

The filament of the UX-210 is heated from the same transformer that supplies the filament of the 203-A, the necessary voltage drop being taken care of by two 1-ohm reexcessive plate current as the tube will oscillate at a frequency close to that of the operating one.

In the amplifier circuit the necessary grid bias is obtained by shunting a 5000-ohm leak across the grid condenser. It is possible to do this because shunt plate feed is being used whereas if series feed were being used, it would apply a positive voltage to the grid. The use of the resistor across this condenser allows the elimination of a radio frequency choke which would be necessary otherwise. The leak may have a value as high as 15,000 ohms according to the type of tube used and the various conditions which may be met with in practice. While I have employed a C battery, there seems to be no material gain by using

one and the resistance is far more simple.

The inductance in the plate of the 203-A consists of 9 turns and is tuned by a condenser of 500 µµfd. which shunts 7 of the turns. A shunt feed of plate supply is also used on this tube and the r. f. c. is of the same dimensions as those used in the

crystal tube circuit.

Radio frequency by-pass condensers of .002 µfd. capacity are connected directly across the filament terminals of the sockets and the center point of both sets are connected to the arm of a 200-ohm potentiometer which is shunted across the filament supply. The filament end of the inductance, negative high voltage, crystal and positive C batteries are all connected to this point which may also be grounded to help stabilize the system if that is necessary. The potentiometer allows the electrical center of the system to be located with ease.

The antenna inductance has 8 turns. antenna that will give satisfaction on both 40 and 20 meters may be approximately 125 feet long. It may be either bent or straight and need not exceed a height of 30 feet. The antenna at this station happens to be an inverted L 4 wire cage, 60 ft. high, and has a total length of 110 feet. The counterpoise is a single wire 25 feet long and 8 feet high. The antenna series condenser has a maximum capacity of 125 µµfd.

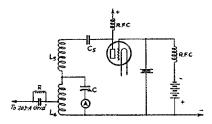
All inductances are spaced with glass beads and are mounted on glass towel rods. However, since constructing the set I have made a change in the mounting of the oscillator inductance and it is now so arranged that by having two sets of plug-in-coils, the set may be operated on either 40 or 20

meters from an 80-meter crystal.

When working on 20 meters, an inductance consisting of 25 furns of No. 26 d. s. c. wire is wound on a 2" form and is close enough to the natural period of the 80meter crystal to make it oscillate strongly. A tank circuit tuned to 40 meters is connected in series with this inductance. grid excitation for the amplifier is obtained by coupling to the 40-meter tank circuit and the plate circuit of the amplifier is tuned to 20 meters.

In order to get the set into operation the first problem is to get the crystal oscillator working properly. With the grid clip of the power amplifier detached from the crystal plate circuit inductance and the filaments of both tubes hot, apply the plate voltage to the UX-210 and turn the tank circuit condenser slowly from zero toward maximum capacity. If the crystal has a fundamental somewhere near the 80-meter band and is a good oscillator, a point will be reached where there is a sudden decrease in plate current. Adjust the condenser until you get the maximum value of current possible from the tank circuit of the crystal tube. This current will usually approach a value of 2 or 3 amperes when the plate potential is 300 volts.

Having adjusted the crystal oscillator, proceed with the amplifier by connecting the grid clip to a point 6 or 7 turns above the plate tap of the tank circuit condenser. Having done this, a readjustment of the tank circuit condenser will be necessary and the current will drop to a value of about 1 ampere. Next, apply the plate voltage to the amplifier and turn the tank circuit condenser in the plate of the amplifier from zero toward maximum capa-The plate current will be approximately 300 mils, the amplifier being, no doubt, out of resonance. Continue turning the condenser until a sudden decrease in plate current is noted and it will be found that as the capacity is still further



FOR 20-METER OPERATION -8 turns 4" diameter -25 turns 24 d.s.c. 2 inches diameter. C-500 uufd. R-About 15,000 ohms.

increased, the plate current will rise again indicating that the amplifier is now coming out of resonance. The proper condenser setting is at the lowest value of plate cur-While tuning the amplifier, the antenna may be in resonance or entirely removed and in the latter case, some readjustment will be necessary when the antenna is brought into resonance. Some readjustment of capacity and inductance values will be necessary to suit each individual case in order to obtain the maximum output. Plate input to the power amplifier may run as high as 150 watts without excessive heating. The plate voltage of the UX-210 should never exceed 300 and it may be advisable to keep it at a value of about 275. A good voltmeter will come in handy here.

The photo clearly indicates the layout of parts and if this general idea is carried out no trouble should be experienced in tuning the transmitter. The instruments on the panel from left to right are: Antenna ammeter; series condenser; amplifier plate milliammeter; amplifier plate voltmeter; filament voltmeter; crystal oscillator plate voltmeter; crystal oscillator milliammeter; crystal oscillator plate condenser and tank circuit ammeter.

The keying is done in the positive plate lead of the 203-A by means of a relay.

contacts are shunted by a 1-ufd, condenser and a resistor of 350 ohms. This reduces

sparking to a very small amount.

The plate supply for the amplifier is obtained from a 300-watt transformer and a full-wave Kenotron rectifier. The plate supply for the crystal tube comes from a transformer and half wave "S" tube rectifler. The filter for the amplifier consists

REAR VIEW SHOWING COMPLETE LAYOUT OF THE SET

of a 10-henry choke and 6 microfarads of capacity while the other filter uses a 30henry choke and 10 microfarads of capacity.

The set has been in contact with Australia the long way around on six consecutive week-ends, constituting 13 QSOs which were not schedules previously arranged. It operates well on either the 40 or 20-meter band and shifting wave is a simple matter with plug-in-inductances and knowledge of the proper condenser dial reading.

The Western and Central New York Convention

ITH delegates arriving the night before the convention was scheduled V to open, it was a good augury that August 5th and 6th would see a goodly crowd at the Hotel Powers, Rochester, N. Y., for this year's annual convention—and sure enough, the first day saw the largest registration of any New York State Convention. Buffalo led all with 15 men, with Utica a close second.

A great portion of the first day was devoted to all kinds of amusements with a large number of the "gang" participating. but the evening session was the best with real good information presented in a unique way by F. A. Lidbury, 8BAG, and Dr. Elliott White, New England Division Director. Both addresses were followed by discussions.

Radio Inspector Brown from Detroit was present and seemed well satisfied with his trip as a large number of the fellows passed

their examinations for operator's licenses. Visits were made to the Bausch & Lomb plant and we were privileged to listen to Mr. H. F. Kurtz of the scientific bureau who, while not a radio man, gave us real information on "Crystals". Another interest-ing trip was that to the plant of Stromberg-Carlson where several guides took the fellows around and gave every one an oppor-

tunity to watch manufacturing opcrations, which is so seldom allowed, and, to top it off, as every one filed out two young ladies handed each delegate the nicest little souvenir consisting of a miniature desk telephone paper

weight.

The up-state New York fellows have started a precedent at the closing Banquet which we sincerely hope may be followed by other conventions that is, invite your mothers, YL's, and OW's. It has a good influence on the "gang" and moreover it shows the gentle sex the "inside" doings of an A.R.R.L. convention. With "Jer-

ry" Hall, 8AHK, acting as Toastmaster, the after-dinner speakers consisting of Dr. White, Radio Inspector Brown, A. Lawrence. President of the Radio Association of Buffalo. Charles Schrader of the Utica Brass Pounders and A. A. Hebert of A.R.R.L. Headquarters, were duly and properly introduced and appropriate remarks were made by each one. The convention came to a close with the distribution of prizes under the able assistance of Al Balling, 8ALY. The thanks of all those present goes to the S.R.T.A. of Rochester for a well conducted and interesting convention.

-A. A. H.



Traffic Routing of Currents in Condensers

By Alexander Nyman*

N CONSTRUCTING apparatus for operating with currents of short wavelength, it is necessary to take into account the peculiar nature of these currents and the manner in which they behave when they are confronted with an electrical circuit. This is especially true when dealing with the design of condensers where a number of fairly complicated parts have to be assembled together for the purpose of conducting radio frequency current and at the same time adding capacitive reactance in the circuit.

As a matter of fact, the rules which govern the operation of short-wave current are so strict that unless they are followed closely in the design of the condenser it will be found that the apparatus will either

A A

FIG. 1. HIGH-FREQUENCY CURRENT FLOWING LENGTHWISE OF A CYLINDRICAL CAGE Note that the distribution as shown at B is not even but that the current mainly resides on the outer side of the wires.

over-heat or else spark at most unusual spots and in general the operation of the condenser will not be reliable.

These rules of routing the short-wave currents may be expressed about as follows:

First: They follow the outside of a conductor; they do not penetrate even a slight depth of solid metal if any "outside" path (even of considerable length) offers itself.

Second: They do not follow into re-entrant angles in the surface of a conductor, such as those that frequently occur at joints.

The flow of such currents over the out-

The flow of such currents over the outside of a conductor does not take place in

*Consulting Engineer, Dubilier Condenser Corporation, 4877 Bronx Boulevard, New York, N. Y. such a simple manner as would be expected at first sight, for the current may not distribute itself all over the superficial area of the conductor. Assume that the currents

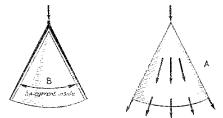


FIG. 2. HIGH-FREQUENCY CURRENT FLOWING DOWN A CONE

The current stays on the outside. Naturally the density decreases toward the larger end of the cone as the area increases.

are passed longitudinally through a metal bird cage or through a cylinder of netting, Figure 1A, such as is placed around small trees. The current would not distribute itself completely around the surface of each individual wire, but would travel along one side only of each wire, the side which is (see Fig. 1B) outermost with respect to the longitudinal axis of the cage or cylinder of netting. Assume again that such a current were being passed longitudinally through a sheet metal cone, Figure 2, say from the edges of the base, to the apex (the cone, of course, having two surfaces, one inside and one outside with respect to the longitudinal axis), the current would not split, half of it traveling along each surface, but all of the current would follow along the outside surface, while none of it would utilize the inside surface.

With respect to solid sheet of metal at right angles to the path of current (Figure 3) the current does not even penetrate a very thin piece of sheet metal if a surface path (that is not of extreme length and complication) offers itself. Furthermore, the width of the surface path is of some importance, for an apparently crooked or curved path may offer scarcely any resistance if the path is quite wide.

The aversion of these currents to flow into re-entrant angles, such as those found in carelessly designed joints, is well illustrated by Litz wire, for the current instead of following any given surface after the wire passes into the body of the plaited mass of wires, simply leaps across the intervening space and takes up its path along the surface of some other wire which happens to be at the surface of the mass.

Returning to the case of the joint, assume that the path of a high frequency current is at right angles to the contact joint between two conductors, the joint being so shaped as to make a deep recess (Figure 4) where the two bodies join. Now as the frequency is increased the current more and more, instead of following all the way into



FIG. 3. TWO WIRES WITH FLAT ENDS ARE PRESSED AGAINST A METAL SHEET

High-frequency current does not go thru the sheet but around the edge, altho the path is longer.

the bottom of the recess and coming up at the opposite side, tends to leap from edge to edge, penetrating the intervening atmosphere. In other words, the current has a tendency to follow along a tangent to the general surface rather than to follow in detail into re-entrant angles and depressed irregularities.

HIGH-VOLTAGE CONDENSERS

Figure 5 illustrates a construction of a condenser designed for short wave operation. It consists of two metallic covers T₁ & T₂ which also act as terminals, a condenser clamping ring held inside of one of these covers, and an insulating ring 1 between them and separating the top from the bottom cover. These covers are concave and convex respectively, in such a manner that a number of these condensers can be stacked together, leaving a free passage in the center for the cooling of the central terminal.

Referring now to Figure 6, which shows a stack of condensers of this type in section,



FIG. 4. WHEN MEETING A DEPRESSION IN THE METAL SURFACE, SUCH AS IS FOUND AT A JOINT, THE CURRENT ATTEMPTS TO JUMP ACROSS BY CAPACITY RATHER THAN TO FOLLOW THE SURFACE INTO THE DEPRESSION

the arrow line indicates the manner in which the current travels. It will be seen that the current follows in general the outside of the condenser stack. This "outside" is however sometimes the inner surface of the cover and sometimes the outer surface of the cover.

Following the path of current from the bottom up the first path is along the inside surface A of the base which is really on the outside of the conical surface of that base and therefore obeys the first rule. On reaching point A, where there is a joint between the base and a central block, provisions are made to connect the inside sur-

face of the base directly to the condenser stacks so as to permit the current to conform to the second rule. After passing radially outward through the condenser stacks and reaching point B a similar arrangement is made so that the current is conducted directly to the inside surface of the cover. From here the current follows Rule 1, and travels around the edge of this cover at C, but since the circumference of the cover is long it follows that the path is very wide and it has only low resistance and inductance. The joint D where one condenser unit joins the next one is purnosely made very tight, and over a large circumference so that the current acting according to Rule 2 can pass without difficulty. From this point following again Rule 1, the current travels to point A on the next condenser.

The manner of routing the current is therefore such that an easy path is provided for the current to follow the rules.

HIGH-CURRENT CONDENSERS

An entirely different problem of routing of current occurs in another type of con-

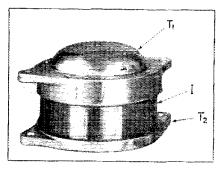


FIG. 5. A HIGH-VOLTAGE HIGH-FREQUENCY CONDENSER UNIT DESIGNED IN ACCORDANCE WITH THE PRINCIPLES EXPLAINED IN THE TEXT

TI is a terminal formed by one of the end castings, T2 being the other. I is the insulating spacing cylinder which at the same time closes the housing. The internal structure is shown in Fig. 6. The units shown here is rated at 25 µµfd. to withstand 25 amperes at any wavelength within specified limits. As the frequency is raised the IX drop is less but the current carrying capacity remains the same, therefore a fixed current-rating has been adopted for such units.

denser where a large current is to be handled thru a comparatively large capacity. The question of heating occurs again, although in a different connection. Early models of such condensers simply contained a sufficient amount of mica and tinfoil, with a rigid clamp and good spacing and all other provisions made which were found necessary with currents of lower frequency to secure a cool-operating condenser. In spite of all this the condenser was found

to operate extremely hot, so the cause of the losses had to be analyzed.

Now, it is a well-known fact that when a condenser carries a current, this current establishes an electro-magnetic field sur-

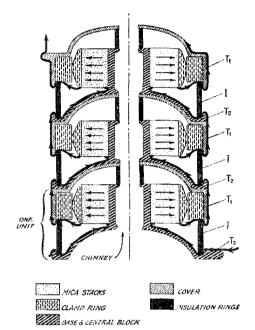


FIG. 6. SKETCH INDICATING INTERNAL STRUCTURE AND CURRENT DISTRIBUTION IN A STACK OF CONDENSERS SUCH AS SHOWN IN FIG. 5

Note that the currents thruout follow the outer surfaces of the bell-shaped base castings and that metal by-pass strips are provided to avoid the necessity of leading current over the joints and the inner surface of the cover castings.

rounding the conductor. An electro-magnetic field at radio frequency is of course always accompanied by an electro-static field at the same frequency and it is also known that an electro-static field of high frequency in dielectric will cause losses known as dielectric hysteresis.

Here is another case where the proper routing of radio frequency currents is necessary to improve the operation of the condenser.

Figure 7 illustrates the construction of a condenser section which is suitable for this service. It will be seen that the currents in each section are in the opposite direction to the adjacent section. Thus, taking the body of the condenser as a whole, the electro-magnetic field is almost cancelled and therefore there is no accompanying electro-static field and no losses, other than those anticipated in the design of the condenser.

Figure 8 shows a side view of a section built on this principle. There are two con-



FIG. 7. THE MAGNETIC FIELD AROUND A CONDENSER SECTION CAN BE DECREASED BY PUTTING THE CURRENT THRU THE PARALLEL SECTIONS IN OPPOSITE DIRECTIONS, THUS CANCELLING THE FIELDS OF THE SECTIONS AGAINST EACH OTHER

necting leads projecting upwards, which are the incoming leads and are connected to alternating sections on alternating sides. The current entering one of the sections, say on the back, goes through this section and comes out on the bottom lead in the front, and vice versa.

Figure 9 is a photograph of the external appearance of such a condenser. It was found that a condenser made in this manner operated absolutely cool, showing that the technical analysis of the problem was correct.

Figure 10 illustrated a radio frequency generating set in which condensers as described above find a ready application.

Figure 12 is the diagram of connections for the same set. This set has been used

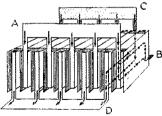


FIG. 8. PRACTICAL FORM OF THE PRINCIPLE SHOWN IN FIG. 7

Current entering at the bus A departs at the bus B while current entering at the bus C departs by the bus D. This construction materially decreases the heating due to high frequency magnetic and electrical fields.

successfully in our laboratory for testing condensers at short waves, and is capable of delivering up to 100 amperes at wavelengths ranging from 100 to 20 meters. Observing the diagram, the oscillating circuit




FIG. 9. A HEAVY-CURRENT CONDENSER DESIGNED IN ACCORD WITH THE PRINCIPLES OF FIGS. 7 AND 8

The unit shown is a filament bypass but similar construction is used in a 50-ampere meter shunt whose principle may be understood from the diagram of Fig. 12.




FIG. 10. 11/2-KILOWATT 20-TO 100-METER TEST SET USED FOR OVERLOAD TESTS OF HIGH-VOLTAGE AND HIGH-CURRENT CONDENSERS

The set is connected in the manner shown in Fig. 12. The test circuit is at the extreme right and consists of the secondary "pancake" spiral, the test condenser on the glass table top and the current measuring device consisting of the condenser shunt at the left front of the table which is connected thru a shielded lead to the meter at the upper right of the instrument panel. In the rack back of the meter shunt may be seen the fixed and variable grid condensers and above that the high-voltage stopping condenser. The R S 207 Telefunken tube itself is dimly visible at the center of the structure. It may be exchanged for other tubes up to 10-kilowatt sizes. The housing on the bench at the left contains the kenotron system. On its face may be seen the small box containing the water-slarm relays. The filter for the oscillator plate supply is in the main frame, under the tube.

consists of two coils L₁ and L₂ in series with a stopping condenser marked 100 μμfd. for




FIG 11. THE TELE-FUNKEN LOW-CAPACI-TY RS 207 TUBE USED AS AN OSCILLATOR

AS AN OSCILLATOR

Note that like the General Electric UX-852, this
tube has the grid, filament
and plate leads brought
out thru separate mashes
and is designed for low
internal capacity.

Plate 4,000 volts, 625
mils. maximum, 540 normal; filament 16 amperes.
16 volts, plate apports.

Plate 4.000 voits, 625 mils. maximum, 540 normal; filament 16 amperes, 16 volts; plate circuit efficiency 70 % at rated voltages, output 1500 watts at wavelengths down to 20 meters; load resistance should be about 6000 ohms.

which the upper condenser on the rack in the photograph (Fig. 10) is being used.

This condenser happens to be an early type of short-wave condenser, before the large terminal structure was properly appreciated, and shows for a terminal a rather thin spider with six independent leads, which is satisfactory, but a good deal too complicated. The circuit diagram also shows a variable con-

but a good deal too complicated. The circuit diagram also shows a variable condenser V.C. which can be seen in the photograph and which serves for adjustment of the grid circuit to stabilize the operation of the set at extreme values of wavelength or current.

The oscillating circuit is coupled to one or two turns Ls or the operating circuit which contains a condenser shunt (C1, C2 and T.C.), for the purpose of measuring the current thru the test condenser. Condensers to be tested are set on the glass topped test table as shown in the photograph. The current thru the test condenser is measured by the meter and condenser shunt. The frequency is measured by a wavemeter and if for any reason one wishes to know the peak voltage on the test condenser rather than the r.m.s. voltage (which can be calculated from current, capacity and frequency) there is available a sphere spark-gap calibrated over the entire range of fre-

quencies at which condensers are tested. The secondary or test circuit is operated at resonance, in fact this is generally the circuit which determines the oscillating frequency. The current which circulates in the test circuit is determined mostly by the wavelength and the capacity. If the wavelength is low it is quite easy to secure high currents, with a small amount of secondary inductance. If, however, the wavelength is high the capacity generally has to be quite large as otherwise the voltage across the test condenser multiplied by the current thru it will exceed the K.V.A. capacity of the test set. In general it is possible to secure from 100 to 200 times the Kw. rating of the set. Thus if the test set is rated at 2 kilowatt with the particular tube that happens to be in use it is possible to operate a test circuit carrying 200 to 400 K.V.A. Knowing the current that is to be induced in the test circuit, the maximum voltage that can be obtained may be calculated. This is the upper limit of the set at that particular set of conditions and in general it will be seen that the range adjusts itself rather automatically to the requirements at various wavelengths since the capacities used

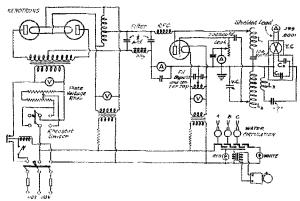


FIG. 12. CONNECTIONS OF THE 11/2 KILOWATT TEST SET The heavy lines show the oscillatory system which is connected The neary these show the distinctory system which is connected in a shunt-feed Hartley circuit to which is coupled the secondary circuit consisting of L3, C1, C2 and "?". The condenser marked "?" is the one under test and may be almost anything. C1 and C2 are the condensers of the moter-shunting system. The two C2 are the condensers of the meter-shunting system. The two condensers are in parallel and together have a capacity of .2µµfd. Off this C2 has but .001 µfd and therefore but 1/200 of the current flows thru C2 and the thermo couple TC in series with it. At full load the condenser C1 (built as shown in Fig. 8) carries 49% amperes while C2 and the thermo couple TC carry ¼ ampere. Thus a small meter may be used to read currents to 50 amperes, and the meter may be at a distance, being connected to the thermo-couple by a shielded lead just as in low-frequency and D.C. work. By altering the capacity of C1, any desired range may be secured. desired range may be secured.

at the shorter wavelengths are smaller and therefore it is still possible to generate somewhat the same test voltages in spite of the lower reactance of the test condenser.

The rest of the diagram illustrates the

power supply to this oscillating set. There is a full wave kenotron rectifier for the

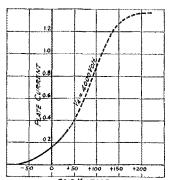


FIG. 13. CHARACTERISTIC CURVE OF SHORT-WAVE 11/2 Kw. TUBE

plate supply, with a controlling rheostat in the primary of the transformer, there are two independent filament transformers, the one for the rectifier filament being insulated. to the full value of rectifier potential, and

there is a filter consisting of two ½-microfarad condensers and a 5-henry choke coil. In the photograph these condensers and the choke coil will be seen on the bottom of the frame under the other apparatus. The tube itself is illustrated in Figure 11 and its operating characteristics in Figure 13. This is a tube which was developed abroad especially for high frequency work. It will be seen that the plate and grid terminals instead of passing through the base are brought out separately. The diagram also indicates the arrangement for water circulation, as the rectifier tubes, and some of the other oscillating tubes in use, utilize water circulation. Provision is made for supplying three such cooling jackets and giving warning if any one runs dry. For this purpose the water supply from each tube empties into a small can with a small hole in the bottom. When the water flows properly through the cooling coils, this can is filled with water and holds

lever connected to contacts. These conas illustrated in the diagram. tacts then connect a white light, showing that the water circulation is in operation. If, however, the water fails to flow in any one of the cooling coils, immediately the corresponding can is drained of its water, rises, and releases the contacts operating the white light. Instead, another contact is closed, switching on a red light and ringing a bell to indicate trouble.

The diagram furthermore shows a number of instruments which in the photograph are seen to be mounted all on the same switchboard. The instrument which is protected by an insulating box is the rectifier filament voltmeter. The instrument on the extreme right is the radio frequency meter in the testing circuit, connected by a shielded lead to the condenser shunt. The plate ammeter and the grid ammeter are both by-passed by a small condenser, as otherwise the radio frequency is likely to damage them. The double condenser connected to the oscillator filament is the filament by-pass and is of the type described and shown in Figures 8 and 9. Of course the radio frequency current divides evenly between the two halves of this condenser, giving in effect one radio frequency current balancing itself through the body of the

This set has been in successful operation for over a year, with constant use at all sorts of frequencies and with all sorts of condensers.

Official Wavelength Stations

HE Official Wavelength System furnishes a service cooperative with, but differing from, that of the Standard Frequency Stations 9XL and 1XM, which are also operated in accordance with plans made with the O.W.L.S. Committee. Contact with the O.W.L.S. is through Mr. D. C. Wallace, 6AM, who is also chairman of the committee. Mr. Wallace is continuing the practice of checking up all O.W.L.S. to make sure that they are really indicating their wavelength (or frequency) at the end of each transmission—and are doing so with proper accuracy; which is to say 2%. They do this in the course of regular operation and do not send calibration schedules as do the S.F. stations.

The list is as follows:


The list is as follows:

1AAC, 1AVW, 1AWW, 1BHW, 1BZQ,
1CCW, 1CK, 1KP, 1ZL, 1ZO, 2CLA,
2DS, 2MU, 2SZ, 2XI, 3APV, 3BE, 3XW,
4LK, 5AGN, 5AKN, 5EW, 5MN, 5OX, 5PH,
5SP, 5XBH, 5ZAV, 6AKW, 6AM, 6BB,
6BCP, 6BGM, 6BMW, 6BQB, 6CAE, 6CMQ,
6CVO, 6LJ, 6SX, 6TI, 6TS, 6XAG, 6XAO
6ZE, 6ZZH, 6ZV, 7AGI, 7BE, 7BU, 7GQ,
7NX, 7QK, 7XF, 7ZX, 8AA, 3APZ, 8BAU,
8BZT, 8EQ, 8GU, 8GZ, 8XC, 8ZG, 9AXQ,
9BCH, 9BGK, 9BMR, 9CPM, 9CXU, 9DXN,
9EGU, 9ELB, 9FF, 9IG, nc1AE, nc2BE,

nc3CO, nc3NI, nc3FC, nc4BT, nc9AL, eg2OD, eg2SE, Ireland 5NJ, oa2CM and oz2AC. Crystal Controlled O.W.L.S.; NKF, 1AXA, 2BO, 2BRB, 2EF, 2WC, 4BY, 4XE, 6AOI, 6DLL, 8CMM, 8DAJ, 9AUG, 9BVH, 9UZ-NRRL, 9ZA, eg2NM, eg5LF and oa5BG. Standard Frequency Stations: 1XM and 9XL.

Strays D

T. J. Sadilek of Des Moines sends in the accompanying photo of his tube collection.



We'll bet he knows what "snaffle" means. If he paid for 'em, he's not like the rest of

It is customary to use a saturated solution of borax in our chem. rectifiers. the water dissolves, the excess borax comes out of the solution and forms crystals. This is not so good. It is better to use a mix which is not saturated and the proper proportions have been given us by ÎAÑA. He tells us that it will be exactly correct if we use 18 Mule Team Borax!

We are told by 2ABZ, that the BH Ratheon tube makes a fine rectifier for a set using four 171s. As it is possible to get about 21/2 watts out of one of these tubes, such an arrangement will make a compact ten-watt set. There are some transformers on the market for "B" sub work that have filament windings for the UX-213 rectifier tube. This winding can be used for the 171 filaments.



HOW TO MAKE MONEY ON A SIDE SHOW AT A HAM CONVENTION

The Naval Reserve in the Army-Navy Maneuvers

By Fred C. Best*

Z IBIG V NRRA Y GR 48 0008 FOUR ENLISTED MEN ARE NEEDED FOR OPERATORS ON NAVY TUGS DURING MANEUVERS PERIOD TUGS WILL LEAVE APPROXIMATELY TWELVE MAY PERIOD RECOMMEND CAPABLE OPERATORS TO YOUR BEST JUDGMENT COMMA NOTIFYING THEM THAT ALL APPLICATIONS SHOULD BE AT PERSONNEL OFFICE NINE MAY PERIOD 1885

N THE evening of May third the above message was sent from NRRA, the Master Amateur Control Station of the First Naval District, to 1BIG, 1VR, 1CAB, 1ZD and 1AUA. Acting in accordance with it, 1BIG, 1KL, 1BMS and 1AJK sent in their applications for duty, and were all accepted.


The tugs on which they were to do duty were, however, dispatched to take part in the hunt for the missing fliers, Nungesser and Coli, so the four men were detailed to the Eagle 19 in Boston Navy Yard until the Mohave and Wandank returned. The intervening period was taken up with instruction in Naval procedure under the direction of 1BIG.

Early on the morning of May fifteenth the Mohave left Boston and steamed through Cape Cod canal and Buzzard's Bay to New Bedford. The Wandank had left Boston several hours earlier. The next day, at Ft. Rodman, instructions and copies of the code to be used were received. Both the Mohave and the Wandank, the former senior in command, were part of the Blue Fleet which was to act with the Army in defending the coast between New Bedford and New London against the attacking Black Fleet. This was the eastern defense area—the territory to be patrolled consisting of the waters and islands adjacent to the Cape Cod Canal, New Bedford and as far west as the Saconnet River. In the afternoon the Mohave transferred one radioman to the tugs on the western patrol area and left for sea. At this time a radio silence went into effect. The Mohave arrived at New Bedford about 7:30 p.m. and tied up at the State Pier where the Commanding Officer of Ft. Rodman called on the skipper of the Mohave and issued final instructions.

The crew had liberty until midnight. The following morning the ship left New Bedford and anchored at the entrance to Quicks Hole Passage between Pasque Island and Naushon Island where a patrol

*Ensign, U.S.N.R.; 1BIG, Augusta, Me.

of four men was landed to watch and signal of any attempt to gain access thru the defense area. This passage, about 700 yards wide, was the only entrance to Buzzard's Bay without coming in between Cuttyhunk Island and Saconnet Point.



THE U.S.S. WANDANK

After landing the patrol the Mohave stood over its patrol and anchored near Cutty-hunk Island.

As the radio outfit on the *Mohave* was not in good repair, 1KL and 1BIG, who had been assigned to her, proceeded to go over everything from antenna to power supply. The ½-k.w. outfit was given a thorough overhauling and put in readiness for the coming patrol.

At sundown the *Mohave* and the *Wandank* took up their patrols, running at reduced speed and with darkened lights, but the night passed without incident.

During the following day, various flights of airplanes of the defense passed over and out to sea. At about 2:30 p.m. heavy smoke was sighted in the vicinity of "No Man's Land" and soon a division of the Black Fleet, made up of the U. S. S. West Virginia, U. S. S. Maryland, and U. S. S. California hove in sight. They maneuvered in the vicinity of Gay Head and Vineyard Sound until about five o'clock when they headed west and disappeared in the mist. At about 3:00 p. m. a division of destroyers headed our way and we hove up anchor and stood out to meet them.

Meanwhile, upon sighting the enemy, coded reports were sent thick and fast by the Mohave and Wandank, via Newport,

NAF, to Ft. Rodman. As the Mohave had difficulty in raising NAF, the Wandank with 1BMS at the key, did its part well in prompt reliable relays ashore. the previous day had been one of absolute quiet for the radio gang, now all kinds of

contact signals were flying thick and fast and every radioman was busy.

As darkness set in, the sky was over-cast. Late in the evening the whole Black Fleet made an approach, all ships being darkened and not sighted until

close aboard. Contact reports were at once made and some more snappy work was pulled off by 1KL and 1BMS. Visible signals consisting of rockets, red and green stars, etc., were fired to let the observers ashore know that actual contact had been made with the main force of the enemy. Throughout the remainder of the night we patrolled through the Black Fleet with our running lights turned on. The following morning we picked up our patrol on Quicks Hole and returned to Newport with the problem over.

1AJK, the "ham" transferred to the luka did not get much of a chance to do his stuff, as his ship was not equipped with a trans-

mitter. However, he did well and nobly in intercept work, which after all is the hardest

part of a radio job. 1BMS and 1KL, who handled the bulk of the contact reports, conducted themselves like veterans, and their snappy reliable work was favorably mentioned by ranking communication officials at Boston Navy Yard.

It must be remembered that the hams who took part were working with apparatus with which they were not at all familiar, and which had only a small radius as compared to the usual simple ham outfit. In view of these limitations, their work is all the more commendable.


The Vanalta Division Convention

UGUST 6th and 7th were the dates to be well remembered by all who attended. A.R.R.L. Headquarters was represented by Mr. K. W. Weingarten, the Northwestern Division Director. Seven delegates came from the Radio Club of Tacoma, three from the Victoria Radio Association, one from Alberta and the remainder of the 37 from Vancouver. Our worthy president, Fred Elliott, acted as chairman and handled the gang like a veteran.

The banquet was held at the Orpheum Cafe. After the eats, Bill Rowan, 5GF, tendered a toast to the A.R.R.L. and expressed regret at not having our worthy Fieldman, Mr. Hebert, with us. The reply was very ably put by Mr. Weingarten.
The nc9AJ orchestra tendered several

selections during which an exhibition of the Charleston was given by Marv Wilson (janitor 5GO).

The R. I. told the gang how the Govern-



THE GANG AT THE VANALTA DIVISION CONVENTION ASSEMBLED AT THE HARDING MEMORIAL, VANCOUVER.

ment is cooperating with the amateurs. The Halliday Trophy, donated by Mr. E. Halliday for the best operating at the B.C.A.R.A. station 9AJ, was awarded to King Cavalsky. nc5AL, who was as pleased as punch.

The big kick of the evening was the Wet Contest for the U.S. delegates. J. Mardesich, nu7MX, showed the gang how to do it and walked off with the prize. nc5GF and nc5BJ handled the keys for the code contest with QRM. High frequency auto horns were used and the prize was taken by nu7MH with one mistake.

Sunday morning the gang assembled at

Stanley Park, where a group photo was taken at the President Harding Memorial.

The Tacoma gang had to be at work Monday morning so thought it best to get an early start. They stepped on the gas and were off, and thus ended the Third Annual Vanalta Division Convention (B. C. Section) under the auspices of the British Columbia Amateur Radio Association (Inc.), Vancouver.



UNKNOWN CAPACITY

Experimenters' Section Report

ITH this report the Experimenters' Section makes one of the changes proposed by the members in their response to the recent questionnaire, by presenting a report on the progress made by a section member in his work on one of the Comment on this report is problems. solicited since there is now enough material available and in preparation to make such a report possible each month, either from an individual or on the work of several men.

One important point about these reportarticles must be mentioned; unlike QST's other articles their purpose is not to present information nearly so much as to excite further study. They are not supposed to close out a problem but to activate it. Thus in presenting Mr. Lidbury's excellent study of r.f. chokes, the intention is not to "kill the subject" but rather to encourage further thought. One may as well say that at this moment there is already at hand a variety of material on the same subject, some of which covers other phases of the subject. Mr. Lidbury's study is presented first because it is perhaps the most com-prehensive and because it arrives at some definite conclusions that are immediately useful to the "brass pounding" portion of this organization, whose attention should be called to the results.

Report on Problem T-25-Radio-Frequency Chokes

By F. A. Lidbury*

F. chokes are coils which we use, always hopefully and sometimes successfully, to keep r.f. currents where we want them, that is, in the circuits consisting of the tube elements and the r.f. circuits connected to these, while allowing direct currents to flow to or from plate, grid or filament to which the chokes are connected.

An r.f. choke has been defined as "a device having inductance which offers a high impedance to alternating currents." If inductance were all it had, there would be no r.f. choke problem. All we would have to do would be to figure an inductance having a reactance of a few megohms at the frequency at which we wished to use it. Unfortunately all coils have distributed capacity-which makes the matter considerably less simple: and resistance—which to a certain extent helps to counteract the mischief which capacity introduces.

Most amateur r.f. chokes are single layer coils. If such a coil, with open ends, be

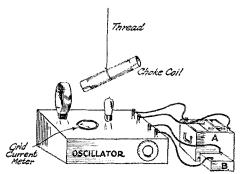


FIG. 1. AN R.F. CHOKE HUNG NEAR AN OSCIL-LATOR WHICH IS PROVIDED WITH A GRID-CURRENT METER CAN EASILY BE INVESTI-GATED FOR RESONANCES. As the tuning dial of the driver is turned the grid meter will indicate the more marked "humps" and

"hollows."

suspended near an oscillating circuit as in Fig. 1, it will "resonate" at some particular wavelength, just like a wavemeter. It constitutes, in fact, a tuned circuit. The text books explain that the distributed capacity acts like the shunt condenser of the wavemeter-and then proceeds to state that it acts quite differently, but don't state how or why; so neither will we. What is more important for our purpose is that a coil will

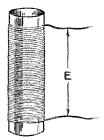
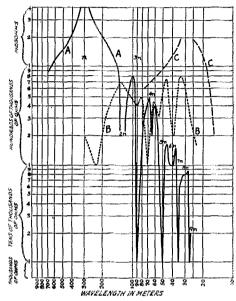


FIG. 2. THE USUAL PROBLEM IS NOT WHAT HAPPENS WHEN R.F. VOLTAGE IS INDUCED IN THE COIL BUT WHAT HAPPENS WHEN IT IS APPLIED ACROSS THE ENDS OF THE COIL, AS SUGGESTED HERE

"resonate" at wavelengths roughly ½, 1/3, ¼ . . . of its first resonant point; which a wavemeter won't do. Further, and this is important, if you now short-circuit

the ends of the coil, it won't resonate at its previous "fundamental," but will continue to resonate at harmonic points which



CURVES SHOWING THE MANNER IN THE IMPEDANCE OF R.F. CHOKES WHICH THE VARY WITH FREQUENCY

These curves are not a part of the present report but are taken from a preliminary report and are therefore stated to be approximate only.

therefore stated to be approximate only.

A—Rather large single-layer choke resonant at 300 meters. Note that the choke is good from about 135 to 750 meters and below 135 is alternately fair and worthless. 2n, 3n etc. are the harmonic frequencies and humps or hollows will be found for each.

B—Curve for a sectional choke of 8 "pies." each of 40 turns of No. 38 D.S.C. wire wound on ½" rod with 3/16" between pies.

3/16" between pies.
C.—Single layer choke 2" long wound with No. 38
D.S.C. wire on a ½" rod. Best at 30M. but very good from 1834 to 85 meters. Note resemblance to long-

good from 183/2 to 85 meters. Note resemblance to iong-wave end of curve A.

Of these curves the preliminary report says—"The concentrated chokes (and semi-concentrated ones) work more or less satisfactorily over a very wide range because over most of the low wave part of this range they are functioning hardly at all as a re-actance but almost entirely as r.f. resistance." He also indicates that such chokes may do well enough for reception since the tube will oscillate when the choke is working even moderately but in a trans-mitter the losses would be rather bad hence it is ad-visable to use a single-layer choke satied to the wavevisable to use a single-layer choke suited to the wave-length—and change it when necessary.—Tech. Ed.

are as a rule very close to the 1/2, 1/3, 1/4 . . points previously obtained.

For example:

TOT CAMERITADIOS					
Coil 6¼"x3%"	wound	with	No.	30	wire.
Resonance at		Ope	n	SI	orted
		164	.5		None
		88	.5		94
		61			64
		47	.3		47.6
		38			39.5

Multiplying in each case by n we have

164.5		
177		188
183		192
189		190
190		192

14 sections of about 20 turns No. 38 D.S.C. sections 14" long and separated by 3/16" space

Resonance at	Open	Shorted
	57	
	32.5	35.2
	23.6	25.3
	19.4	19.8

Multiplying by n as before

57	
65	70
71	76
77	79

If a source of r.f. voltage of variable frequency be applied across the choke as in Fig. 2, it is found that at its fundamental resonant point (which will now in general be appreciably higher in wavelength than the "click" point of the choke when its ends weren't connected to anything) it acts very much as a wavemeter would if so connected. that is, as a very high impedance. It is in fact a similar case of parallel resonance. There are very important and vital differ-The wavemeter has an inductance tuned by a lumped capacity, of considerable magnitude, and has a low resistance; the choke has a much higher inductance tuned by distributed capacity, of extremely small magnitude, and has a very appreciable resistance. For these reasons the impedance of the choke never reaches the cnormous values shown by the ordinary tuned circuit at parallel resonance; but on the other hand it falls off comparatively slowly as the wavelength is increased or decreased, so slowly in fact that it is still high enough to act as a reasonable choke at wavelengths two or three times the "fundamental" and would act similarly at wavelengths down to perhaps 1/3 or ¼ of the "fundamental" if it were not for the "holes." These "holes" (see Fig. 3) occur at points roughly 4, 1/3, 4 . . . of the "fundamental" wavelength, and are nearly the same as the corresponding points found by the "click" method. At these points the impedance drops to very low values indeed and if you happen to strike one of them in your transmitter, the thing probably goes out of oscillation; in your receiver, they give you blank spots where oscillation is either not possible or requires an enormous amount of feed-back.

Let us now take a receiver, capable of tuning from 18M. to 85M, and place a choke (as in Fig. 4) across the terminals of the tuning condenser, avoiding coupling with the tuning inductance. We will now tune in signals (harmonics of oscillator for preference, if one is handy, if not, various

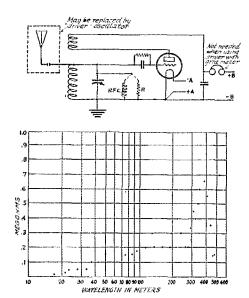


FIG. 4. ARRANGEMENT FOR DETERMINING NATURAL FREQUENCY, EQUIVALENT CAPA-CITY AND "EQUIVALENT RESISTANCE" OF R.F. CHOKES

The method explained in the text. Usually the receiver will oscillate unless the "equivalent resistance" of the choke falls to 10,000 ohms or less. The points shown were obtained with a commercial concentrated choke designed for the 200-to 600-meter range. The curve has not been drawn since the L/C ratio appeared to affect the exact location of the points and therefore the conditions of operation may place the curve almost anywhere in the "shotgun diagram."

fixed points like WIK, WIZ, etc.) at various points through the range, with and without the choke shunting the condenser. shall find that above a certain wavelength the dial setting of the tuning condenser for the same signal is greater with the choke than without it; below, the dial setting is less. In the first case the choke is acting as an inductance; in the second as a capacity. At some particular wavelength the presence or absence of the choke makes no difference in this respect. It will further be noticed that an increased amount of feedback is necessary to make the receiver oscillate with the choke in position. rough measure of the increased feed-back necessary can be obtained by (a) tuning in signal with choke placed, and noting position of feed-back condenser which just sets receiver in oscillation. (b) tuning in same signal without choke, and placing

grid leaks across the condenser terminals till a value of shunting resistance is found which requires approximately the same position of feed-back condenser as before to just set the receiver in oscillation. The resistance value so found is a rough but very useful measure of the value of the choke at that wavelength, and by repeating these observations over a wide range of wavelengths a good picture can be obtained of the range over which the choke is usable. It will be found that in the vicinity of the "fundamental"; that is, the point at which the choke has no tuning effect, these resistance values will be (in the case of a good choke) very high, i.e., one or more megohms. Values falling to several hundred thousand ohms will be obtained as the wavelength is increased above this up to points twice or thrice the wavelength; and similar values obtained as the wavelength is decreased, until we approach the "second harmonic," i.e., about half the "fundamental," at which point the value sinks very rapidly to perhaps ten thousand ohms or less. As we go still further down, we get an irregular curve showing definite minima at the harmonics.

A large number of chokes has been measured in this way, and the results in the case of a number of them checked by

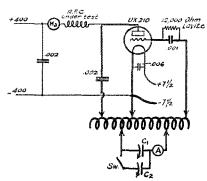


FIG. 5. SHUNT-FEED HARTLEY CIRCUIT USED TO OBTAIN CURVES OF FIG. 6 AND 7 C1 has a max. capacity of 100 μμfd. and is used below 31.5M. after which C2 with a capacity of 300 μμfd. is added. The other constants are given to show that the circuit is normal.

using them as plate chokes in a shuntfeed Hartley oscillator. It would take too long to go into the details, but the following general conclusions may be mentioned:

- 1. Nothing has been found better than a good single layer choke.
- 2. Chokes should be (a) wound with the smallest possible diameter of wire—No. 38 D.S.C. is heavy enough for anything

up to and including a 50 watter; (b) of small diameter— $\frac{1}{2}$ " for forty meters, for example; (c) of such length that the "fundamental" found as described above falls in or slightly below the band in which the choke is to be used.

3. A choke made according to the recommendations of the last paragraph and having its "fundamental" about 30M. is usable in the 80, 40 and 20-M. bands; the losses

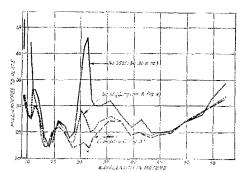


FIG. 6. EFFECT OF GOOD AND BAD CHOKES ON THE INPUT TO THE PLATE CIRCUIT OF A NORMAL SHUNT-FED HARTLEY OSCILLATOR

Similar effects were obtained with other types of circuits. The coils are the same as for Fig. 7. $\,$ C2 of Fig. 5 is switched in at X on both figures.

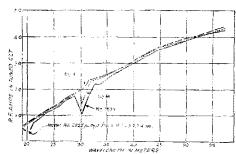


FIG. 7. EFFECT OF GOOD AND BAD CHOKES ON THE R.F. CURRENT IN THE TUNED OUTPUT CIRCUIT

No. 1. Same as for curve C of Fig. 3, single layer No. 38 D.S.C. on $\frac{3}{2}$ " core 2" long with resonance near 30M.

No. 14. Semi-concentrated choke with 14 sections each having about 40 turns of No. 38 D.S.C. wood with 3-16" between sections. (Same as B of Fig. 3 except for number of sections.) Resonances at 57. 32.5 & 23.6M.

No. 2525. 100 turns No. 30 D.C.E. on 2½" form.

No. 2525. 100 turns No. 30 D.C.E. on 2½" form. Note that this is about the usual amateur choke. Resonance at 54, 23 & 20M. Wave jumps from 19.7 to 20.4 and cannot be made to stay betwen these points. Note that choke No. 1 gives more output with less input.

in the 80 and 20-M. bands with such a choke, while measurable, are small compared with those due to the imperfect adjustment of the transmitter in other respects.

- 4. Nearly all the trouble experienced with chokes in practice is due to them being too large, either in size of wire or diameter. This can be readily avoided by determining the W.L. at which the choke has no detuning effect when shunted across the tuning condenser of an oscillating receiver, and taking care that the range over which the choke is to be used is not below .6 of this, nor above from 2½ to 3 times this.
- Various forms of concentrated chokes have been examined; and it is astonishing to what extent some of them will work fairly well over an extremely wide wavelength range. They are not recommended for use in transmitters, however, without careful examination and measurement of the type described above. For receivers, where a moderate amount of plate loss does not matter, they are sometimes useful in extending the wavelength of plug-in systems over more than 2 octaves. Usually they will be found to have "holes" but these are not so pronounced as in the case of single layer chokes. (See the curves of Fig. 3. Tech. Ed.)

Some idea of how No. 38 D.S.C. "makes up" may be found from the following table, showing the "fundamentals" of a number of single layer coils of different diameters and lengths:

Dia- meter	g" long	g" long	11/2" long	i‴ long	½″ long
1" 1/2"	Over 90M. 48M.	78M. 38M.		55M. 25M.	
1/4"	20414	oom.	14M.	11.5M.	Below 9M.

Any of these coils would be good at wavelengths twice to three times the figures given, and down to nearly half—except possibly the smallest ones; when we get down to 10M. and below the choke problem takes on a new aspect altogether; of which, possibly more later. The most striking thing in these figures is the fact that the wavelength varies somewhat faster than the diameter. The most practical diameters for the amateur bands, using fine wire, are clearly around half an inch.

There are, of course, cases where chokes can be undesirably tuned through capacities connecting them to other portions of the circuit; but these do not exist in the case under consideration (plate shunt-fed) as long as the plate-stopping and other condensers have values so high as to be of quite a different order of magnitude from that of the distributed capacity of the choke, which of course in amateur transmitters they always have, and as long as reasonable care is employed in the placing of the choke to avoid small stray capacities as far as possible.

In conclusion, while a good single layer choke is the best, don't try to use it at wave-

lengths approaching half its resonant wavelength and below, that is to say, in the region of irregular behavior where you may happen to hit a "hole." Even if you don't hit a "hole," a smaller choke will act better and save you power.

tests. This may seem an early reminder but the assembly of apparatus is often slower than one expects—and it takes even longer to make the thing work. The whole story is told on page 24 of the September issue.—R. S. K.

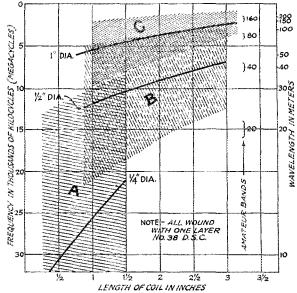


FIG. 8. CHART DRAWN FROM THE AUTHOR'S DATA TO SUGGEST SUITABLE CHOKES FOR THE VARIOUS AMATEUR BANDS

Area "A" is the approximate "useful territory" of chokes \(\frac{1}{4}\)" in diameter and the heavy line thru this area shows the natural frequency of such chokes of various lengths. Similarly; areas "B" and "C" with their heavy lines show the "useful territory" and natural frequency of \(\frac{1}{2}\)" and \(\frac{1}{2}\)" with their heavy lines show the "useful territory" and natural frequency of \(\frac{1}{2}\)" and \(\frac{1}{2}\)" chokes—all of course being wound with one layer of No. 38 D.S.C. wire. Thus the 160-meter band can be covered by a choke \(\frac{1}{2}\)" and \(\frac{1}{2}\)" of lameter with a length around \(2\) \(\frac{1}{2}\)" may be better. The 80-meter band may be covered by a choke \(\frac{1}{2}\)" 2" which will also be good in the 40-and 20-meter bands and is perhaps the best "all around choke." The 40-meter band evidently is best handled by some sort of \(\frac{1}{2}\)" choke while the 20-meter band will be taken care of by either a \(\frac{1}{2}\)" choke or a \(\frac{1}{2}\)" choke, or perhaps even better a \(\frac{1}{2}\)" choke or a \(\frac{1}{2}\)" choke, or perhaps even better a \(\frac{1}{2}\)" choke or a \(\frac{1}{2}\)" choke or a cvidently be very small indeed—in fact the capacity between the things connected to them is the main difficulty and a straight length of thin wire may be as good as anything. Where the No. 33 wire will not handle the plate current several chokes may be used in parallel, spaced well apart (at least their length) and connected by No. 38 wires at the ends. The present curves are meaningless for larger sizes of wire.—Tech. Ed.

A RECORD IN DOUBT

At this moment it appears from advice received from the participants that the 5-meter two-way record reported on page 41 of the September issue was incorrectly reported to us. It seems probable that no record was made. The matter is being investigated.—R. S. K.

THE NOVEMBER TESTS

Do not overlook the November 5-meter

Strays \$

S. G. Thomas of NYC gives these suggestions on clearing up trouble in W.E. tubes having poor grid insulation.

A spark coil that will give about a half-inch spark has one side of its secondary connected to the filament of the tube to be treated. The other end of the secondary is connected to the grid lead and the current turned on and off a few times. This is repeated with the secondary connected between the filament and the plate. If the insulation is poor, a slight spark will be noted at the top of the press just where the leads enter it. The tube should be "flashed" until this sparking stops and if it is continued too long, the tube will become gasey.

It is, of course, better to treat the tubes when they are unbased as there is, then, no danger of the spark jumping between the studs on the base and burning it. The basing cement is made of shellac and whiting, so, it may be burned off or soaked in alcohol and pulled off.

Do not twist the leads of an unbased tube too much (this goes for the UX852) as the weld or seal between the leads and the glass will become loosened and the tube will be useless.

If you are having trouble with a noisy bearing in your variable condensers, 4NF suggests putting a few drops of carbontetrachloride on them while revolving the rotor plates. It will clean up the contacts nicely.

Some of the Florida gang who were on the Naval Reserve cruise, had a regular ham convention in Wilmington, N. C., when their ship stopped there over the Fourth. The North Carolina boys were responsible for the good time that was had by all.

"Electrician's wife: Watt's the meter? Wire you insulate?"

"Electrician: I got shocked by a coupler vamperes."

The International Test Results

By Lawrence A. Jones, Assistant Communications Manager


HE question, "May I ask for a report on my standing in the International Tests?", has been popping up in some form or other in a bunch of letters recently, and here's the answer. It's been a long time coming, but waiting for confirmations from all over the world, and then checking all the messages carefully takes more time than a little.

The contest as a whole was a very great success, and many things were learned which will help in the planning of future ones. As an example of this; the rule which prevented any one U. S. or Canadian station from sending more than one message to a foreign country, probably cut down our totals considerably, since the foreign stations for the most part held to the slogan, "A fair exchange is no robbery," and wouldn't part with a reply message unless they could get another for it. And we don't blame them, either. However, the interest shown was very high, and many hams say that they enjoyed the party more than any other one that has ever been held.

Now the first thing to get off our chests is the matter of certificates. An even dozen Official Foreign Contact Station Certificates are being awarded to eleven different U.S. and Canadian stations, and here's the dope: 2AHM gets the honors for Great Britain, having made 16 points with that country. 6BUX spent all his time looking for points with Australia, thereby grabbing off a certificate to the tune of 25 points. 6AM snagged two of 'em, namely New Zealand with 19 points, and China with 1 point. 4IZ gets the credit for the only point that was made with Spain, thus winning a certificate for himself. 1AJM gets the one for Denmark, having squeezed out four points with that country. 2CUQ had four with Morocco, which rates a certificate. 7EK, way out west, took the honor with Sweden with his four points. 9AEK got four with South Africa for which he will receive a certificate. 10N takes the honors for Norway with four points. 1CPB gets one for the Netherlands with four points; and lastly nc5AJ puts in an oar for Canada by being the only station to give a message to New Caledonia which gives him one point and a certificate.

You'll probably wonder why so few certificates were awarded. The answer is easy. At least two stations, and sometimes as many as 35, were tied for high place with all other countries, and it would be impossible to give certificates to all these. They were all equally reliable, hence no certificate could be awarded for the "most

reliable." However, it may be interesting to list some of these duplications: 1CMP and 2APD each had a high score of 7 points with Germany, while 6CKV and 6AM tied for Chile with 13 points. 4IZ and 2CUQ had 7 with Italy. 2TP, 8AHC, 2AHM and 1ADM each had 7 with Belgium. 8ADG, 2AQW and 2CUQ had 7 points with France. 8GZ, 2APD and 1CKP had 7 with Brazil, 2TP, 4JP and 9ADN had 4 with Cuba. 6CKV and 6BQ earned 7 with Argentina. 2APD, 2CUQ and 10N each had 4 points



NECESSITY WAS THE MOTHER OF INVENTION DURING THE INTERNATIONAL RELAY CONTEST

with Cameroun (fq). 2AHM and 6AM tied with 7 for Uruguay. 2TP, 4IZ, 1AMU, 1AUR and 4JP had 4 with Netherlands. 6CTX, 7EK and 5AHP had 4 with Polynesia (00). 6CKV and 5AHP made 4 with Japan. 6CKV, 6AM and 6BYH had 4 with Alaska, while 6AM, 6BJX and 6AMM each had 4 points with the Philippine Islands. The remaining countries had so many "nc" and "nu" stations tied for first place that it is impossible to list them, but look at this: 12 stations were tied for Finland; 24 for Canal Zone; 18 for Nicaragua; 7 for Mexico; 8 for Venezuela; 16 for Austria; 28 for Costa Rica; 10 for Portugal; 9 for Hawaii, and 35 for Porto Rico.

Hawaii, and 35 for Porto Rico.

Now let's have a look at some of the total scores: 2AHM 90, 8GZ 82, 4IZ 74. 6AM 72, 2CUQ 71, 2APD 70. 8ADG 69, 2TP 66 1ADM 61, 1AUR 55, 6CKV 54, 2AQW 54, 1AMU 50, 2GX 48, 1CKP 40, 7DF 40, 8AHC 39, 4FU 34, 9ADG 34, 7EK 33, 5WW 32, 8DLD 32, 9ARN 31, 3OQ 31, 5WZ 31, 1IC 31, 9AEK 31, 3HS 30, 1AJM 30, 5ACL 30—

that's about all we have room for, but it will give you a pretty good idea of where you stand. You'll notice it covers all stations other than those of Headquarters' Staff that had a total score of 30 or more. In countries outside the United States and Canada, the story is somewhat different. The scores, of course, average a good bit higher, and more certificates could be awarded. Eighteen stations won certifi-




cates, as follows: In Italy (ei), 1CR made a high score of 88 points; in Belgium (eb), 4AU made 118 points; in Costa Rica (nr), 2FG made 133; in Australia (oa), 2SH made 100; in Chile (sc), 3AG made 232; in New Zealand (oz), 2AC made 72; in Austria (ea) GP made 77; in Finland (es), 2CO made 57; in Sweden (em), SMTM made 9; in Germany (ek), 4UAH made 151; in the British Isles (eg), 5BY made 132; in Hawaii (oh), 6BDL made 20; in Porto Rico (np), 4SA made 145; in Canal Zone (nz), EZ5 made 112; in Mexico (nm), 1N made 152; in French Equatorial Africa (fq), PM made 17; in Uruguay (su), 1CD made 32, and in Brazil (sb), 1AK won his certificate with 24 points. In the remaining countries no certificates could be awarded owing either to lack of reports, or to tie scores. More stations have reported as participating in the tests in Australia than in any other country. There were eighteen of them.

If letters are any sign of how the tests were enjoyed, one might safely say that they were the best yet. Such phrases as: "I had a lot of fun"; "A very fine contest"; "The whole test was a wow," and "The tests surely were the berries," are to be found in practically every report. Most of these letters also offer criticism and suggestions, but these narrow down to merely the one point expressed earlier in this article. Many QSOs were effected without an interchange of messages, due to the limitations of the "nc" and "nu" stations. Incidentally, the fact that the new official list of International Intermediates was to be

adhered to strictly was perhaps not stressed quite strongly enough, with several slight misunderstandings as a result. For instance, although stations in Ireland were using the intermediate "gi," these stations had to be counted as in the same locality as "eg," since Ireland is listed under "eg." Similarly, Tasmania had to be counted as "oa," and Newfoundland as "nc." This will perhaps account for one or two missing points on some of your scores. One station in Newfoundland worked up a beautiful score for himself, but unfortunately he used "ne," and was exchanging messages with "ne" and "nu" stations. None of these could be counted. This may not seem exactly fair to some of you, but some definite system had to be adopted to avoid difficulties even greater than those encountered, and the list of Intermediates seemed the most logical.

Although actually unable to participate in the contest—at least as far as winning certificates is concerned—several of the HQ gang tried their luck at their own stations. IBDI, 1BHW, 1SZ and 1MK were all in the swim, and here's how they came out: 1SZ scored 1 point with Poland (et), which would have rated him a certificate had he not been one of the QST staff, and he also



tied with the high stations for Germany, Italy and Cuba. 1BHW made the same score with Spain as did 4IZ, the certificate winner, and also tied with others for high score with Cameroun (fq). The total scores were: 1BHW 64, 1SZ 57, 1BDI 56, and 1MK 5.

The second week of the contest saw excitement at a fever heat in the QST office. At the beginning of the contest the participants drew up a certificate signed by all, to go to the individual station having the highest number of points. The undisputed honor of being allowed to have the certificate framed went to the lowest scorer. 1BDI won the certificate with 1KP on the "framing" end. If everyone got as

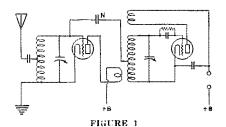
(Continued on Page 42)

More Selectivity With Three Tubes

By Allan T. Hanscom*

HE problem of selectivity in radio receivers has probably had as many kilowatts of brain power expended upon it as any feature connected with the art. Unfortunately, good selectivity can only be obtained by reducing the pick-up ability of the receiver and increasing the tuned amplification after the pick-up. This characteristic has produced the Rolls Royce types of broadcast receivers with their attendant expense, while the Chevrolets have traveled along with their four and five tubes and provided almost as enjoyable programs except in the extremely congested areas. For the purpose of providing the needed selectivity without the complication of many stages, the writer has made some interesting experiments.

Of all the difficulties which beset a designer of radio receiving equipment the most important is the interaction between two



or more circuits which are resonant at the same frequency. The modern demands of selectivity make it imperative to use more than a single tuned circuit, and it has been pretty definitely established that a commercial radio amplifier with all interaction and consequent regeneration removed will not provide the necessary selectivity and voltage gain.

Most readers are familiar with the various methods in use to provide stability. These include the bridge methods, such as Rice and Hazeltine, or the introduction of sufficient resistance in the grid circuits of the vacuum tubes.

With the idea of avoiding the interaction between stages and deliberately introducing sufficient feed-back in the tubes to provide extreme sensitivity, the writer has developed a circuit containing a novel combination of features which make possible a very high gain per stage.

Figure 1 represents the conventional

Figure 1 represents the conventional type of regenerative detector preceded by

one stage of stabilized r.f. amplification. The best operating condition for this set is when the detector tube is approaching the oscillating point, but it has been noticed that a far greater signal gain results when the first tube is also approaching the oscillating point. However, should the first tube reach this condition before the second tube approaches it, we find that results are very inferior. This will probably explain why, in certain cases, a poorly neutralized Browning Drake set will give louder signals than one which is carefully balanced.

If we could tune the first tube to the

If we could tune the first tube to the frequency of the received signal and then change the frequency so that the second tube would not have any tendency to act on the first tube, it would be theoretically possible to provide a great degree of amplification.

Furthermore, if the second tube could be tuned to a constant frequency, the feedback could be adjusted at the most sensitive point and the tube would always be working with maximum efficiency.

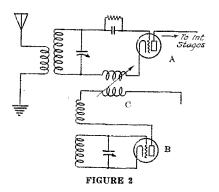
After reading the above, you will be reminded of the fundamentals of the superheterodyne, which accomplishes these results by a succession of stages tuned to a low frequency but with the attendant complication of a number of stages,

By properly selecting a fixed frequency for the second stage, it is possible to provide a tuning system in which the signal can only be received at one point on either of the two tuning controls. If, for example, we choose a detector frequency of 550 meters or 546 k.c., this must be the difference which exists between the frequency of the incoming signals and a frequency which is to be generated within the set. The broadcast spectrum covers the wave bands between 200 meters or 1500 k.c. and 546 meters or 550 k.c. We, therefore, must cover with our oscillator a band of frequencies which will provide a constant difference of 546 k.c. between the oscillator and the incoming signal which ranges from 1500 k.c. to 550 k.c. This condition will be met for the above mentioned frequencies when the oscillator will tune from 2046 k.c. to 1096 k.c., which corresponds in wavelength to the bands between 147 and 274 meters.

The design of an oscillator covering this band is not difficult, and it will be noted that the oscillator does not encroach upon the broadcast band except between 200 and 274 meters. In actual practice, the choice of a detector frequency somewhat higher than this will reduce the overlap still fur-

^{*}Formerly of Woonsocket, R. I. Mr. Hanscom sent QST this article shortly before his death in August.

ther. It is interesting to note that for any given signal frequency there is only one point on the oscillator scale which will provide the necessary beat frequency for the detector. For example, at 300 meters the frequency of the oscillator is 1546 k.c. and the only other frequency at which the neces-



sary condition would be met is when the oscillator is tuned to 454 k.c., which corresponds to a wavelength of 662 meters. This point cannot be reached on the oscillator because it is designed to tune only as high as 274 meters.

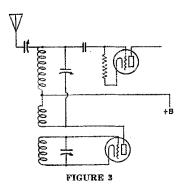
It is possible to combine the functions of first detector and oscillator in the first tube, but since we are interested in securing regeneration in this tube at signal frequency this method was abandoned, as it involved tuning of the grid of the tube to two different frequencies, allowing it to oscillate on one frequency and bringing it up to the oscillating point on another frequency, all at the same time. It was found that with this arrangement the tuning of one circuit affected the tuning of the other, and it did not provide the independent control so essential for easy tuning.

In order to properly generate a new frequency within the set and transfer to it the modulation which has been impressed on the signal frequency at the broadcasting station, it is necessary that a certain relation should exist between the amplitude of the signal frequency and that of the locally generated oscillator frequency. This is the reason why some experimenters have had difficulty with superheterodyne oscillators. If the oscillator frequency is not coupled sufficiently tight or if it is coupled too tight, the resultant beat frequency will not be properly modulated.

Figure 2 represents the conventional oscillator coupling which is used for superheterodynes in various forms. The tube B is the oscillator and it is coupled to the grid of the tube A through the pick-up coil C. In this case, however, the grid circuit of the tube A is tuned to the signal frequency and therefore it takes a relatively stronger oscillation to produce enough effect on the grid of the tube to create the proper beat note. In attempting to secure a better coupling without the necessity of a large power waste in the oscillator the writer evolved a method of coupling as indicated in Figure 3. It will be noted that the plate coil of the oscillator is a part of the tuned grid circuit for the first tube, and therefore we have the effect of a series resonant circuit which provides a big voltage change on the grid of the first tube, with a minimum of power in the oscillator.

It will be noted in Figure 3 that the antenna is coupled directly to the grid of the first tube through a small variable condenser of about 80 µµfd. This method of coupling provides an excellent selectivity control and also prevents the formation of an absorption circuit for the oscillator, which would occur at certain frequencies if the antenna were coupled through a coil having a limited number of turns in the so-called "aperiodic" method. If the antenna should be coupled by the conventional "aperiodic" method, the antenna ground capacity together with the few turns in the antenna circuit would have a natural resonant point lying somewhere in the oscillator range, and this is likely to cause the oscillator to cease functioning at a particular frequency.

Due to the series resonant characteristic, the plate coil of the oscillator in Figure 3



need not be inductively coupled to the grid coil of the first tube, although the fact that it is coupled does not seem to produce any harmful effects.

Figure 4 is a wiring diagram of the complete tuner. The coil A consists of 41 turns on a 3-inch tube, while B consists of 7 turns separated from the end of coil A by % of an inch. The coil C, twenty turns, which is the tuned grid circuit of the oscil-

lator, is also wound on the same form and separated from B by % of an inch. violence of the oscillation is controlled by the coupling between B and C, and a milliammeter in the plate circuit of the oscillator will give a good indication of this. As the oscillator had no grid condenser or leak the plate current will increase when the tube is oscillating, but the ideal condition exists when there is practically no increase in the plate current and this can be provided by a very loose coupling be-tween B and C. The bias for the first tube is obtained by connecting one end of the coil A to the minus filament and the B battery voltage is prevented from reaching the grid of the tube by means of the 1 μ fd. condenser connected between the coils A and B.

The tickler coil D is coupled to the grid end of the coil A and can be made as a conventional moveable tickler, or can be controlled with a shunt resistance. It consists of 8 turns on a $2\frac{1}{2}$ " tube, and the oscillation can be controlled by a 200-ohm resistance mounted on the panel.

The fixed condenser shunted between the grid and filament of the oscillator is for the purpose of spreading the dial settings

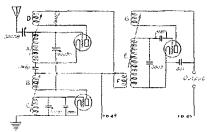


FIGURE 4

and permitting the two dials to read approximately alike for any given signal. The 1-µfd. by-pass condenser, connected between the +B45 and the filament, which is grounded, is placed at this point to take the B batteries out of the tuned grid circuit of the first tube.

The coil E represents the secondary of a tuned R. F. transformer, and this is tuned by means of a fixed condenser having a capacity of .0003 µfd. which corresponds with the beat frequency of about 600 meters. The commercial Browning Drake regener-former can be used at this point by substituting a fixed condenser for the variable usually supplied. The primary coil F should have about 20 turns wound in a manner that would tend to reduce the capacity coupling between E and F to a minimum. The second tickler coil G is not controlled from the panel of the set but can be adjusted to the point of maximum

sensitivity and allowed to remain. In the diagram of this circuit (Figure 4) we see that there are three tubes, all tuned to a different frequency, and therefore no special precautions are necessary to prevent interaction between the circuits. In an experimental model the writer was able to mount the two sets of coils 4 in. apart with their axes parallel, without detrimental effects.

The normal operation of the set is extremely simple. Both tuning controls will be found to be extremely sharp as there are in reality three tuned circuits, namely, the first tube or signal frequency, the oscillator or generated frequency. Only 45 volts of B are used on the tuner, with the result that the total milliammeter drain for the three tubes will not exceed 7 mils. The first tickler control can be used on weak signals to greatly increase the response, and the variation of this control has little or no effect on the other tuned circuits.

Still another advantage possessed by this arrangement as compared to the usual superheterodyne lies in the fact that the intermediate frequency is sufficiently high to permit a good by-pass action in the plate circuit of the detector so that the quality of output does not suffer as is the case where a low intermediate frequency is used.

The pick-up ability of the set can be demonstrated by disconnecting the antenna completely, and under these conditions it is possible to tune in a 500 watt station at a distance of twenty miles with fair loud speaker volume when using two stages of audio, but by far the greatest advantage of the circuit lies in its extreme selectivity which is in excess of what might normally be expected from a like number of tubes.

\$ Strays 3

We have been informed by the General Radio Company of Cambridge, Mass. that due to the inadvisability of working crystals having a fundamental in the vicinity of 160 meters for transmission in the 20-and 5-meter amateur bands, they are prepared to supply crystals having a fundamental wavelength of about 80-meters for this work. These are to be known as Type 276-E to differentiate from the 276-A plates which are ground to the 160-meter wave.


Due to the smaller size of the new plates, there will be more difficulties encountered in their operation than are had with the longer wave crystals and they are not recommended for operation in transmitters for the 40-or 80-meter bands. It is recommended that the 160-meter crystals still be used for these waves.

nu9CM

NY amateur may be proud of having a crystal-controlled transmitter but it must be more than pride that fills a man who has not only mastered the queer antics of a crystal and its associate circuits but has also mastered the destructive tendencies of our old friendly enemy, the chemical rectifier. How many radio shacks have been threatened with annihilation because of the disfiguring spots that appeared on the best rug? How

The rectifier is a twenty-jar affair using the usual aluminum lead-borax triumvirate but which differs somewhat from the regular run of them in that two aluminum electrodes are used to one lead strip. This allows the use of a smaller lead strip for a given amount of active area and probably gives some improvement in the current distribution through the electrolyte.

The plate transformer is rated at 450 watts and either 1,000 or 1,500 volts may be



CRYSTAL-CONTROLLED nu9CM

many hours have been spent in rigging up wiring so that the old "slop-jars" may be safely placed in the cellar out of everyone's way including yourself when it comes time to add water to them?

Edward N. Fridgen got around this trouble quite effectively by building a wooden frame to contain the entire set from power transformers to the antenna tuning and coupling instruments. The frame is of quarter-sawed oak and stands 59 inches high. It is 18½ inches wide and 24 inches deep which gives plenty of room for all the equipment used. There are four shelves, the upper three of which are spaced to give nine and a half inches of "head-room" for the equipment to be mounted in while the lower shelf, holding the rectifier has somewhat more space above it to allow better ventilation and also to give enough room for checking the height of the electrolyte and the adding of distilled water when that is necessary.

had each side of the center tap. There are ten of the rectifier jars on each side of the transformer. The filter used is the normal arrangement of a 40 henry choke and four microfarads of capacity. A 350 watt transformer giving a secondary voltage of ten is controlled by means of a 500-watt Radiostat in its primary and supplies the filaments.

The transmitter proper consists of a UX-210 crystal oscillator and a 203-A power amplifier. The crystal has its fundamental frequency corresponding to a wavelength of 80.6 meters and the power stage is worked off the second harmonic of the oscillator. This makes it unnecessary to shield or neutralize the circuits and no trouble is had from tendencies toward self-oscillation due to feed-back from the power stage to the crystal circuit.

The circuit diagram of the set is given in Figure 1. Resistors R_1 and R_2 are Clarostats having a range of from 0 to 3

megohms and are used to adjust the bias on the grids of the tubes. The grids of the tubes pick up a certain number of electrons as they pass from the filament to the

SIDE VIEW OF THE TRANSMITTER


The lower shelf holds the rectifier, and the second one, the transformers, chokes, conforme...densers, ra-blocks rheostats. and switches. The third one holds the crystal tube and the top one the amplifier equipment. A bakelite panel covers all but the lower shelf.

plate which are forced to return to the filament by way of the resistors as there is no other path of low d.c. They canresistance. not pass through either the crystal or the coupling condenser. The rate at which they can get back to the filament depends upon the value of it and the higher its resistance, the smaller the number that get back and the higher the negative potential applied to the grid. Therefore, by varying the resistance, the negative bias on the grid can be

In order to prevent too much of the input grid energy from being by-passed across the resistor between grid and filament of the power tube, a radio frequency choke is inserted between the grid and the resistor. Another choke could be placed in the leak circuit for the crystal tube but may pick up enough energy from the power stage

controlled.

to cause self-oscillation with a possibility of damaging the crystal. Even though the amount of energy picked-up may not be enough to destroy the crystal,



THE RECEIVER IS SHOWN BEFORE BEING PUT INTO THE SHIELDED CABINET The neat wavemeter is shown at the right.

it may be sufficient to cause trouble in the obtaining of a good note.

The resistor R3 is a Bradleyohm, model

E210 with a resistance range of from zero to thirty thousand ohms and rated at a maximum dissipation of twenty watts. is used to drop the voltage applied to the amplifier stage to a desired value for the crystal tube.

The two resistors, R4, are needed to reduce the ten volts applied to the power tube filament, to 7.5 volts for the crystal tube. Each unit is of one ohm and by using one in each leg of the filament, the center tap arrangement is not unbalanced.

The antenna consists of a single wire, thirty-four feet long and thirty feet high. The counterpoise which is of the same length is located directly beneath the an-

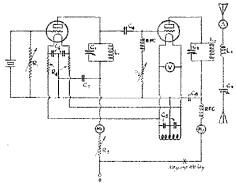


FIGURE 1

FIGURE 1
L1—15 turns No. 14 d.c.c. on 2.5 inch tube.
L2—12 turns flat wound ribbon 4.5 inches diameter,
L3—6 turns ½ inch copper tubing 2.25 inches
diameter, C1—250 µµfds., C2, C3—330 µµfds, maximum, C4, C7, C8—.002 µfd, 4000-volt fixed condensers,
C5, C6—1 µfd, by-pass condensers, RFC—40 turns,
No. 36 d.c.c., 1,75 inch diameter, M1—0-100 milliamperes, M2—0-300 milliamperes, A—0-3 amperes,
radio frequency, and V—0-15 volts. a.c.

tenna but is only fifteen feet high. lead-in comes through the wall and is insulated with Pyrex cups. Corona shields of copper are put on each end of the leadins. For receiving, the antenna counterpoise are tied together and changeover made by means of a double-pole, double-throw switch. The antenna current (for those who must know this unenlightening fact) is approximately one ampere with an input of twelve and ninety watts respectively to the crystal and power tubes.

The receiver employs Aero coils and uses the capacitive control of regeneration that is so popular. Two stages of audio amplification are available and jacks provided to allow either a single or both stages to be used. An eighth-inch aluminum panel is used and the cabinet is completely shielded by thin aluminum sheeting. The leads from the "A" and "B" batteries are in lead covered cable and the box holding these

(Continued on Page 42)

International Communication

By Fergus Sunshine McKeever*

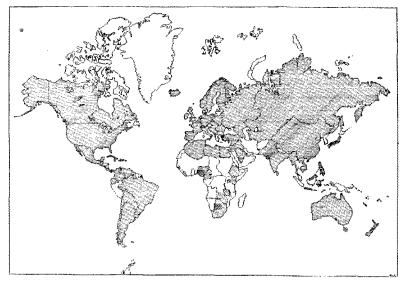
O-CALLED "international communication" has become such a commonplace and every-day affair that most of us take it as a matter of fact and do not think of its reason for development, its present tendencies and even less of its future possibilities.

By way of review: It was not until the Fall of 1924 that the transmitting amateurs of the world began to communicate over great distances in an established and matter-of-fact way, and not until then that

new ones in new locations, thereby broadening the geography of amateur radio. Nearly all of the countries of the world have now been worked by someone. Nearly all of these countries have active stations at this moment. In not a few cases an individual amateur has communicated with a great many countries.

IS THAT ALL?

To the man who has just learned to operate his transmitter, or to the older operator



THE RADIO FRIENDSHIP MAP OF THE WORLD

Every country or other territorial division shown shaded has at the moment, stations that speak to amateur stations in other countries and make international friendships. There are even single stations on several continents which have spoken to well over half the places marked as active. Can you imagine the satisfaction of having friends in all those places? Can you imagine the kindlier feeling toward other peoples that must follow? May one not look forward to the time when all inhabited countries will be forming such friendships?

any considerable number of amateurs took part. It was not until the 80- and 40-meter bands were put into general use that any practical results were obtained.

During our three years of international radio, the so-called "DX hound" has played a prominent rôle in radio development, although he has not realized this as a rule. It has been the lot of this person to be called undesirable names; nevertheless he served his purpose; to stimulate interest in foreign "QSO" by sitting up many long nights to continue his contacts and to add

who has just become aware of these possibilities, this sort of thing is very attractive for a time. But after the man has worked too many points, what then? Shall he now throw away his set and call amateur transmission completed? No! He must add deeper layed interests than those of merely working DX because it is DX. We must therefore stimulate other interests to work hand in hand with DX.

I am working DX just as long as it does not become a stiff and formal process,

OCTOBER, 1927

"The Voice of the Sky"

A Really Different Loud Speaker

In THE past few weeks a number of New England towns have been surprised by a tremendous voice from overhead, a voice so loud that it drowned out the very roar of the airplane carrying it. Ordinary traffic noises were swamped by the volume, it could even be heard underneath the elevated railroads whose racket we usually think of as deafening, and the words of the speaker could at times be understood as far as 5 miles from a point directly underneath the plane—though the plane was 3000 feet up and the sound was being directed downward.

To generate such a voice that drowns out the roar of three airplane motors and makes a whole city stop to listen is naturally the work of a loudspeaker system that is at the least to be classed as unusual. Fundamentally, of course, it operates along the usual lines, beginning with a microphone in a soundproof booth in the fuselage of the big



Fokker FVII Tri-Motor plane, passing thru a number of stages of vacuum tube amplifiers and then arriving at three highpower loudspeakers built into the shin and pointing downward. The details of the arrangement are quite naturally not for publication since they are the result of much painstaking and expensive experiment in the direction of overcoming the excessively severe operating conditions of which the chiefest are the vibration, noise and finally the relatively immense demand for audio power. There seems to be no secret though, as to the final power. The last stage employs a quartet of Western Electric 4-kilowatt tubes fed at full voltage by a pair of wind-driven generators delivering 500 watts each. Power for the filaments of this stage is derived from still a third wind-driven generative generators delivering 500 watts each.

erator. The preceding stages are operated partly from these same generators and partly from batteries.

One may guess immediately that the operation of such an amplifier system is not exactly cheap, especially as there must be added in the cost of operating the Fokker



F-VII tri-motored plane with a crew of five. Several such are operated by an organization called "Voice of the Sky, Inc." The plane which operated for some days with the Hartford airport as a base was engaged in advertising the "Old Gold" eigarette by voice and music and was under the care of George W. McCauley operator of the amplifier equipment and Vice President of "Voice of the Air, Inc.," and further known to this outfit as ex 5YG (spark), 5AJR (C. W.) and WTAW (B. C.). The crew consisted of Lew Gower, pilot, Louis Avaritt, mechanic and of two entertainers, McGrath and Bell—the latter known to some of our readers from his work at the Radio News' station WRNY.

When flying over Hartford at 3000 feet elevation the voice of the plane reached the earth with sufficient intensity so that nobody who was outdoors in the half-mile strip under the plane's line of flight could possibly have overlooked it. The intensity naturally decreased as one went further away but perhaps 50% of the words were still intelligible at 6 miles—though this is unusual. The manner of operating was to traverse the city repeatedly on lines half a mile apart, taking about an hour to cover Hart-ford. East Hartford and West Hartford which have a total population of perhaps 180,000. Naturally, the time required is proportional to the area to be covered. On the day mentioned there were covered in addition, the towns of Middletown, Berlin, New Britain, Plainville. Kennsington, Bristol, Torrington, Winchester, and Manchester, totalling 5½ hours; during most of which time the loudspeaker system was in operation. The audience that came within the range of the 1000-watt voice is hard to estimate but must certainly have come very close to including the total population of all the towns named—and an audience of 300,000 isn't so bad when one is transmitting at audio frequency, even though it is being done with the world's most powerful loud speakers.

41

Calibrating S/W Receivers and Wavemeters From Broadcasting Stations

OST

By F. S. Huddy*

HOUGH it is Fall now, there are still some nights when even 20 meters is jammed with rattles and crashes and the mind of the really active amateur turns to improving his station. Then too, some of us cannot send during B. C. hours and find that this time hangs heavily on our hands. The enforced quiet can be turned to benefit for there is no better way to improve a station than by adding a good wavemeter and no better time to calibrate it than during B.C. hours.

Not long ago, an article appeared in QST telling how receivers might be calibrated from broadcast station harmonics. An article also appeared describing a method of

finding the points of highest resistance in an antenna by means of an oscillating receiver. The author combined the two and obtained a very excellent calibration for his home-made wavemeter. The method has the advantage that it calibrates both the receiver and the wavemeter at no additional cost of effort, and may be carried out regardless of whether or not the broadcast stations are going.

So many good wavemeters have been described in QST that it is unnecessary to give any constructional details here. It might be said, though, that it is well to have a substantial wavemeter since, the filmsy condensers and coils used in most ham meters make the calibration "subject to change without notice!" The apparatus needed is as follows. First, a regenerative broadcast receiver. The Radiola III or IIIa is very good and was used by the

author. Second, a shortwave receiver with a wavelength range as great as that over which it is desired to calibrate the meter. Third, a wavemeter, and fourth some good graph paper. No. 3776c National Simplex Notebook Graph Paper can be had for \$.35 for 18 sheets and is ideal for this work.

The procedure is as follows. Set up the broadcast receiver and adjust it so that it will tune from 200 meters to say 360. Put plenty of B battery on the detector so that it will generate strong harmonics. A high

resistance gridleak will also help in this matter, but the higher the value of the leak the higher the value of B battery must be. Lay off the graph paper with wavelengths as ordinates and dial settings as abscissas. Then listen on the receiver and tune in a station on zero beat, preferably one of the larger ones. WPG makes a good one and is on 2731 meters. Opposite 273 on the ordinate line and at a distance from the ordinate line equal to the dial setting for WPG, put a small dot with a small circle around it. Tune a little higher and find another_station say WRNY on 309. Plot the point as before. Then go down to say

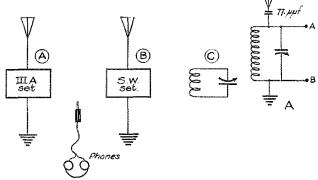


FIG. 1. THE METHOD OF CALIBRATION

Plug the phones into A and by using zero beat on successive broadcast stations make a curve such as shown in Fig. 2. Now put the phone plug into B and set B to (for instance) the 16th harmoutic of A, getting the approximate setting of B from the rough wave-meter C by the click method. When B has been set exactly to the zero beat of A, turn the condenser of C slowly and record on the dial of C or on a curve sheet the exact setting for resonance with B. In this way the rough wavemeter C is point by point made into a good wavemeter.

recent list of B.C. Stations .- Ed.

246 meters and find WAAT or WSOM. Plot the point as you did the others. Repeat this operation for as many stations as you can hear. You will be greatly surprised to find that almost every one of the stations will come in on a point on a smooth curve drawn thru the points you have plotted. Now-a-days, the stations are careful about their waves, too, because the new Radio Commission get after them if they aren't! When you finish, you have 1. The particular wavelengths mentioned have been changed, very probably, since this article was written. They are given merely as examples. For up-to-date information see the newspapers or a

^{*1}II-1ZS, Ex. Section, A.I.E.E., 204 Bowen St., Providence, R. I.

a quite accurately calibrated long-wave oscillating wavemeter. If, during the course of your plotting and testing, you have not been murdered by your neighbors, you are ready to calibrate the wavemeter and the short-wave receiver.

Set the broadcast receiver oscillating and adjust it by reference to the curve to say 200 meters. Tune with the short-wave reciver, placed near the broadcast set, to approximately 20 meters. As you cross 20, you will hear a weak squeal which is the 10th harmonic of the long wave. Then carefully get the click on the short-wave receiver by means of the wavemeter to be calibrated. Use the loosest possible coupling between the wavemeter and the re-

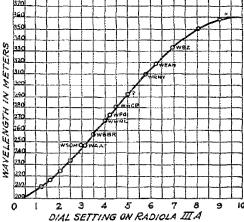


FIG. 2. CURVE MADE FROM BROADCASTING STATIONS IN ABOUT 15 MINUTES

Note that even with this hasty curve the points fall nicely on the curve. Remember however that if the antenna, or the setting of the regeneration control be changed the curve becomes worthless. It is best to make calibrations immediately when the curve is finished. The curve shown was made with a 70-foot vertical antenna connected to terminal 1 and with the switch on 4.

ceiver. When you have the point, either mark it on the wavemeter dial or plot it as you did the points on the broadcast receiver. The point on the short-wave receiver should also be noted—although the author has very little faith in the accurate calibration of very high frequency receivers. Next, set the broadcast receiver to 205 meters. The harmonic is then 20.5. Then set it at 210 and pick off 21.0 meters. If you are patient and careful, you can get as many points as you wish and make an excellent curve. If you can draw a good curve easily, make yours as large as possible since it will then be more accurate and easier to read. By all means, check yourself up as you work by reference to the waves of the various short-wave com-

mercial stations that fill the high frequency bands with QRM. As you go up on the wavelength, you will find it possible to use the lower harmonics such as the 3rd, 4th, 5th, etcetera and these will be easier to hear. The odd harmonics are the strongest. If you wish to be real fussy, you can change the broadcast receiver to work with a biasing battery and a high plate voltage and get some real strong harmonics.

It is possible to make perfectly human errors in the above manipulations. But, fortunately, a point taken wrong will always betray itself by being well off the smooth curve drawn thru the other cor-

rect points.

This method of calibration is not offered as a means of beating the standard frequency transmissions. They can be used as checks and should be so employed, and if you have done your work carefully, you will be delighted to see point after point click off perfectly as you cover the scale.

nu9CM

(Continued from Page 38)

batteries is also completely shielded. It's a pretty sure bet that what signals are heard, come down the antenna lead and are not picked up by the coils or wiring of the set itself. UX-199 tubes are used.

The outfit is owned and operated by Mr. Fridgen who is an operater at WST of the Ford Motor Company and the court of the court of the ford Motor Company and the court of the court o

The outfit is owned and operated by Mr. Fridgen who is an operater at WST of the Ford Motor Company and who can't get enough operating during the day to keep him happy. Hence, the "night work". It is located in the upper peninsular of Michigan or N. Lat. 46° 45′ 20″ and W. Long. 88° 27′ 30″ with a postal QRA of Box 329, I.'Anse, Michigan.

International Test Results

(Continued from Page 23)

big a kick out of the tests as we did here, they can certainly be proclaimed a success.

A FEW PERTINENT FACTS

Of the 178 reporting stations in the U.S. and Canada, 31 worked entirely on twenty meters, 42 worked on both twenty and forty, and 105 worked on forty only.

27% of all messages handled were handled on twenty meters and the rest on forty.


42% of all messages handled by stations using both bands were handled on twenty meters.

64% of 2AHM's total score of 90 was made on twenty meters.

A 100-Watt Test Oscillator

By Oliver B. Parker*

EING of some interest to amateurs the Cardwell laboratory oscillator is being described for those who may wish to make use of some of the features of its construction. The unit has been used very extensively to "burn up" condensers on the comparative efficiencies of the various types, and also in comparing different insulating materials in the same type. This was not the original purpose of the unit which was built for measurements



THE R. F. GENERATOR UNIT

and calibration, where a steady wave was essential. The reason for making a "driver" as large as 100 watts was to make its power large compared to that absorbed by the test circuit. This keeps the test circuit from changing the frequency of the driver noticeably. A circuit can be tested 20 feet away. A tuned circuit within several feet of the set will usually are through the condenser or coil.

The illustrations tell most of the story. The oscillator circuit is the "straight" Hartley. Using the inductance shown the tuning range is from 65 to 3,000 meters, with a Cardwell 43-plate double-spaced condenser having a breakdown voltage of 8,000. This condenser does not stand up at the extremely low wavelengths and a special one has been built which does not are even at 25 meters. The same difficulty would not occur in a transmitter since the energy is transferred to the antenna instead of being left in the primary as it is here. The tun-


ing range of the set is extended upward to 25,000 meters by loading coils and condenser or downward to 25 meters by reducing the inductance.

The frame of the set is of light angle brass riveted and soldered at all rivets. The panel and shelves are of quarter-inch bakelite. The shells of all the meters are connected to the frame which is grounded when the set is in use. Before this was done it was possible to burn out coils and hair-springs in the meters, although the instruments were short circuited and the hair-springs were not even in the circuit. This is not so surprising when one considers that the current in the helix rises as high as ten amperes when the set is operating normally.

ARRANGEMENT

An interesting feature of the set is its fairly compact arrangement. On the top shelf is the inductance with room to put on clips or to exchange coils if necessary. On the shelf below are the two 50-watt oscillators and the kenotron rectifiers for the plate supply, also the tuning condenser and some of the filter condensers. On the lowest shelf are the power transformer and the filter choke. Full-wave rectification is used.

Referring to the panel, the control arrangement is as follows. The upper left meter is the plate milliammeter (0-300), next below is the grid milliammeter (0-50) and at the lower left is the plate voltmeter.



THE PORTABLE M. G. SET

The upper right meter is the r.f. ammeter in the tuned circuit, below that is the filament voltmeter and still below that is the filament ammeter.

(Continued on Page 78)

^{*} Engineer, The Allen D. Cardwell Mfg. Co., Brooklyn, N. Y.




BELGIUM

BELGIAN stations have been very active during the summer and several have placed themselves on a plane with the best performers. Many have shifted their waves to the 20-meter region with excellent results following almost immediately. The majority use Hertz antennas and oscillators of the Mesny type.

"There have been quite a large number of new members admitted to the Reseau Belge, the official I.A.R.U. Section for this country, and it is hoped that soon there will appear on its membership list the names of all the amateurs in Belgium.

"4CK has been appointed as manager for the Official Relay Station Section of the



A GLANCE AT eb4UU

Reseau Belge and there are at present, five stations in the Section which are 4AC, 4BC, 4BL, 4CK and 4XS. Unfortunately it is only possible to handle messages of an experimental nature as the handling of those of other types is strictly against the law."

—Paul de Neck, eb4UU, President, Reseau Belge.

We are showing a photo of the equipment at 4UU. Two French type E4M tubes having a rated maximum plate dissipation of 60 watts each are arranged in a push-pull oscillating circuit using a tuned plate circuit and obtaining grid excitation through capacity coupling to the grids. The plate power is obtained from 2,000-volt generator rated at a maximum output of 500 watts.

Two 50-henry chokes and two 1-µfd. condensers make up the filter system.

The antenna is a single-wire Hertz about 34 feet long and about 65 feet high. It is current-fed by a two-wire transmission line.


rent-fed by a two-wire transmission line. We have been informed that 4BC has been appointed as District Manager for the Province of Antwerp and 4AC has filled his old position as City Manager.

BRAZIL

The following news is from sb1AA via nu1SZ by radio.

"Receiving conditions are rather bad in Rio de Janeiro and 'nu' stations are hardly ever heard on the 20- and 40-meter bands. Until about a month ago, 'nu' and European stations were coming in nicely on these bands but lately, both faded out almost entirely although occasionally one or two would come in with an audibility of about R1 or R2.

"It is interesting to note that such conditions do not exist all over the country and at 1AA which is about 50 miles from Rio, both 'nu' and Europeans come in nice-



THE OUTFIT BEHIND foA50's SIGNAL

ly. Stations located in Rio working on the 20-meter band are heard only occasionally in contrast with conditions of a short time ago when all of them were heard R7 to R9 plus.

(Continued on Page 56)

alls Heard

G. Bivort, 37, rue Elise, Brussels, Belgium (20 meters)

ladm laep lahi lajm lamu lanz laqa laur lawe lawo layg lbdo lbeb lbgt lbhs lbig lbkv lbqq lbux lbyv lcab lcac icd lcjh lck lcmx lcra ldf lff lfl lhj thn ika ink ini irf iro iry isw ivc iwi ixaw izi 2avb 2avw 2bsc 2bsl 2bwr 2bww 2ch 2cmx 2cvj 2gk 2gp 2cu 2ie 2jn 2nm 2or 2ox 2qu 2tp 2wc 2xbc 2xs 2xt 3ads 3ahl 8akw 3bgg 3cc 8di 8le 3mw 3sj 3tn 3xan 4fa 4jr 4km 4oh 4nh 4qb 4rn 4tu 4xe 5afb 5mx 5wz 6agr 6atw 6azs 6bb 6bcr 6ccm 6cdw 6dch 6dfe Swa dagi dagw daas dab dhet occin doow dden ddee 6fr 6kg 6vz 6vat 7adm 7ek 7tm 8ade 8adg 8adm 8ahc 8akx 8alb 8aly 8asb 8asf 8avb 8avd 8axa 8azo 8baj 8bau 8bbe 8bde 8bdp 8bev 8bkc 8bna 8byt 8ccq 8che Scid Scil Scil Scip Scmb Scro Scsr Sdan Sdcm Sdgx Sdia Sdkx Sdld Sdod Sdon Sdrj Sdrx Sdsy Seq Sgz Snn Sdia Sdkx Sdid Sdod Sdon Sdr; Sdrx Sdsy Seq Sgz Snn Suk Sve Saex Sake Salm Sanu Sanz Sark Sas Saz Sbaz Sbbh Sbkd Sblw Sbmx Sbpb Sbqc Sbqq Sbqy Sbvh Sbwo Scei Scki Scn Scpq Sczk Sddz Sdes Sdij Sef Sehm Sein Selo Skv Sza nclap nclar nclby nclco nc2al nc2be nc3bt nc3cs nc3mp nc9bz nc3af nriur nrcto sblad sblak sblaw sblay sblbw sb5ab sc2ah sc2ar sesag sulbu oa2no oa4bd oa4rb oa5bw oa7cw oh6axw ohebdl ohedba oz2ac.

(40 meters)

(40 meters)

laao labn lacr iadl laep lafl lafy lag labb lahc
lahv lam lala lald lall land lapv lapz laqm lare
las latv laxx layj layl lbbd lbdp lbef lbez lbft
lbhm lbhe lbkp lblb lbvd lcal lcaw lcax lch lcjc
lck lchp lcmi lcnz lcpf ldi ldl lcl lgw lhy lin lhc
llw llz lnt lgb lrd lrn lsi lsl lsz lue luw lxam
lyb lyd lza lzd 2ab 2acs 2acf 2acv 2afg 2afm 2agb
2ahk 2ahm 2ait 2akb 2ale 2alm 2amf 2amy
2anc 2anm 2apm 2apv 2are 2arm 2atc 2atx 2awu
2axh 2baa Chad 2blx 2bco 2bir 2bn 2bo 2bdb 2bum
2lv 2bwa 2bzo 2cej 2cft 2cgj 2cgk 2crb 2ctn 2cuz
2cvj 2cvu 2cxl 2cyx 2cy 2cv 2fa 2fc 2fk 2gh 2ha
2lin 2lm 2lx 3md 2mk 2mm 2mz 2nc 2 2pp 2cs 2tp 2tc 2jn 2lm 2lx 2md 2mk 2mm 2nz 2ot 2pp 2qs 2tp 2ty 2uk 2wb 8aci 8acm 3ads 3aha 3ahl 3atw 3auv 3avk Say Sbd 8bf Sbit Sbkt Sble Sbne Sbqj Sbta Sbuv Sbwj 3bz 3bzo 3ca 3ce 3cel 3ci 8cjn 3cjw 3cka 8chj 3ckl 3dw 3ef 3gp 3hg 3jj 3jw 3ld 3lw 3mt 3mc 3pf 3qf 8qt 3wn 8ww 4ak 4av 4bl 4bn 4cn 4cu 4dd 4dl 4fa 4ft 4hu 4hw 4ic_4ir 4it 4iz 4ji 4jk 4jr 4lg 4nk 4oa 4ob 4oy 4pf 4ry 4si 4sx 4ux 5aky 5alz 5aqy 5tap 5atx 5atz Saut 5eb 5ew 5fc 5jf 5kc 5ms 5ng 5oz 5qo 5yd 5zai 6oi Sabw Sadm Safq Sajn Sakk Saks Salf Saly Sarb Sarg Saty Sanb Saul Sawa Sba Sbau Sbbl Sbcg Sbds Sben 8bf 8bi 8bin 8bja 8bjg 8bpl 8bpn 8bpq 8bth 8btr 8btw Sbyn 8byv 8bzk 8cac 8cbi 8ccm 8ccr 8cfr 8cjm 8ckm Senx Sdaa Sdae Sday Sdbe Sdcm Sded Sdew 8dfk 8dgp 8dia 8djg 8don 8dpn 8dsy 8es 8jj 8jq 8ks 8pl 8qb 8rh 8vx 8wk 8xe 8zae 8ze 9adg 9adk 9aio Salp Saot Satd Sbbw Shmd Sbpl Sbge Sbr Sbvh Sbwn 9cin 9cn 9cpm 9ctg 9cxc 9cys 9cyw 9cyi 9day 9dol 9dqu 9drs 9dte 9eag 9egh 9eil 9pu 9si 9sn 9xe 9zt nclam nclar ncldi nc2al nc2ax nc2be nc2bg nc2fo nezhv nezit ngzit ng2le ng2mk ng5az foa3b foa4l foa4z sabal sadb2 saga2 saha2 sade8 safa8 sadb5 saha3 sahd4 sadm7 saaa8 saen3 sadm9 sblaa sblab sblac sblad sblae sblaf sblai sblai sblak sblai sblam sblao sblap sblaq sblar sblaw sblax sblay sb1bb sb1bd sb1bh sb1bi sb1bl sb1bu sb1bw sb1ia sb1ib sblic sblid sblix sb2ab sb2af sb2ag sb2ai sb2aj sb2ia sb2ig sb5ab sb6qa sbsq4 se2ab sc2ar sc2as sc2bl oa2bk oa2cm oa2cs oa2rc oa2uk oa2yi oa8bd oa8ef oa3gm oa3hl oa3ls oa3wm oa3xo oa4an oa7cw oa7dx oa7la op1bd ozlax oz2aq oz2xa oz3af oz3am oz4aa oz4ac oz4al oz4am oz4ao oz4ap oz4ar oz4av.

eg-2BQH, G. G. E. Bennett, 26, Blenheim Park Road, Croydon, Surrey, England) (Heard during May and June)

(On 20-meter band)

laaq ladm laef laep lahg lahi laiq lakz lajm lapf laga lasu laun laur laxa layi lbbm lbbr lbcn lbcz lbeb lbhm lbbk lbkv lbyv lbyx lcab lcax lcfo lbcz lbeb lbdm lbjk lbkv lbyv lbyx lcab lcax lcro lcra ldf lfn lic lid lfn lom lsw luw lvw lacer 2agn 2ahm 2aol 2apl 2awh 2awx 2ayi 2bal 2bg 2bsc 2cjj 2gp 2gq 2jn 2nm 2or 2px 2sy 2tp 2tr 2wc 2xad 2xr 3ads 3ais 3akw 3aqe 3bgg 3bwj 3ccc 3dd 3jm 3qp 3tn 3wc 3xan 4dv 4hx 4iz 4jr 4km 4ll 4nj 4ob 4px 4qb 4qq 4rm 4rr 4si 4tk 4tu 4we 4xe 5aci 5agq 5aqu 4qq 4rm 4rr 481 4ck 4cu 4we 4ke baci bagq baqu 5aws 5dx 5hz 5mx 5d] 5sh 5wz 6abq 6axr 6arv 6azs 6bxi 6dfe 6ec 6fr 6ur 6vz 6zat 7dr 7ek 7rl 7sf 7tm 8acz 8adg 8ahc 8ahd 8aly 8aov 8ard 8atv 8aul 8avd 8avl 8axy 8ayo 8azo 8baj 8bau 8bde 8ben 8bev 8bgo 8bgx 8bke 8bnn 8ccg 8ccs 8ces 8clc 8clp 8cmb 8csr Sexi 8dem 8ddn 8ded 8dgx 8dkl 8dsf 8gz Snn 9acl 9afa 9anl 9ara 9ark 9az 9bba 9bdq 9bht 9bil 9bjp 9bmw 9bay 9cee 9cfn 9cmv 9cn 9cvy 9db 9des 9dij 9dc 9duv 9dws 9cag 9cbw 9cf 9cfz 9cin 9clx 9kv kdka wik wiz xnu-crio nc-lad nc-lap nc-lar nc-lbi nc-lbr wik wiz knu-crio ne-lad ne-lap he-lar ne-loi ne-lor ne-leo ne-lob ne-lob ne-lob ne-lop ne-los ne-8mp ne-4fv ne-9al ne-9bz na-7mn ne-kaf nj-2pz np-4sa nr-eto se-2as oa-2mh oa-2ss oa-4bd oa-5bw oa-7cw oa-7dx oa-vis ch-6axw ob-6bdl oh-npm oz-2ac af-1b ai-2kt am-vs8ab fm-tun2, fo-abx.

(On 40-meter hand)

laac laae laao labt ladm lads laff lafl lahy lakm lair lamu lanz lao laoh laos laqu lar lany laur lavi lavi lavi lavi lawm laxx lazd lazw ibat lbca lbcg lbcn lbdi lbcd lbcz lbfx lbgq lbhm lbhs lbhw lbko Iblf 1bmj 1bqq 1bux 1bvr 1bxx 1cax 1cdi 1cdw 1cmp long lenw lenz lepb lepe leue ide idl ifi igh igp thi lie iid lib ika ikg ile ilu ilw imk imp imr inx lqb lql lrn iro lrp lsz lul lus lvc lvw lwl lxm lxv lyb lza lzs 2aas 2abf 2abp 2aby 2adl 2agn 2agp 2agr 2ags 2abb 2ahm 2aib 2akv 2all 2alr 2amf 201d 201d 20ns 2crb 2cs 2cue 2cuq 2cuz 2cvu 2cx 2cyx 2fg 2fs 2gp 2gx 2hi 2iz 2kr 2kw 2le 2lv 2mb 2mt 2nk 2qf 2qs 2sg 2sq 2tp 2ty 2ub 2uc 2xaf 2xd 2xg 2za 3acb 3adl 3adv 3acd 3acw 3afu 8afv 3afw 3ag Sazg Sazj Sbas Sbau Sbdl Sbdp Sbek Sben Sbgh Sbho Sbit Sbja Sbjb Sbk Sbni Sbno Sbou Sboz Sbpl Sbra Sbrd Sbsc Sbsg Sbth Sbto Sbub Sbuj Sbun Sbvj Sbwd Sbyn 8bzc 8cae 8cau 8cc 8ccs 8cgr 8chc 8cln 8cnh 8cnl 8rh 8vj 8wk 8xe 8zzb 9aam 9aao 9aat 9acs 9adg 9adk 9adn 9aeb 9aek 9ahu 9ak 9akt 9alm 9aoh 9aui 9axb 9axz 9bat 9bcg 9bcn 9bcs 9bdq 9be 9bcq 9bff 9bgq 9bnc 9bnd 8bpb 9bqe 9brc 9bsh 9but 9bvp 9bwo 9ccq 9cem 9cet 9cia 9cmj 9cn 9cnc 9cpm 9cpq 9crj

(Continued on Page 82)

Correspondence

The Publishers of QST assume no responsibility for statements made herein by correspondents.

М



An Accidental Convert

Box 643, Louann, Arkansas.

Editor, QST:

I am a member of that ever increasing order of converted BCLs, most of whom have been led over by QST. I have gone through the usual stages of "one tube and up" sets and, located as I am where the only interest in radio of any kind is listening, I have trod a rocky path. To get information on my pet subject, I was forced to buy every radio publication that newsstands offered and purchased a copy of *QST* one time mistaking it for a BCL magazine. After discovering my error I decided that it should be read rather than let the twobits be a total loss and the further I got between the covers, the more interested I became. My previous idea of amateur radio transmitters was that they were something that rich men's sons and single men with sizable incomes could play with. Imagine my surprise and subsequent gratification when I discovered that a small workable cutfit could be put up for the cost of a fair broadcast set and that, with the junk on hand and very few purchases, I had one at my command.

I soon discovered the joker, however, in the ten words per minute. Work on the receiver was under way, though, and after its completion followed many hours of listening and copying the various ham and commercial stations and the old key and buzzer had its workout. I seined the whole countryside for someone in whom enough interest could be fired to hold key and buzzer sessions with me, all without avail. When I reached the stage where some of the commercial stations could be copied solid, Uncle Sam was approached in the matter of a license which was promptly granted.

In the meantime, the balance of the BC set had gone into a tuned plate, tuned grid transmitter using a couple of 201-A's. Then came the matter of power supply. The only available current supply was 110 volts, d.c., generated locally with a large gas engine as the motive power which ran unsteadily and generated a brand of power out of the question. The one silver lining came in the fact that the current came free of charge and was ideal for charging storage batteries and 180 volts of storage plate power it was.


Don't imagine that I went on the air im-

mediately and gathered in a lot of DX. I listened and answered CQs and sent them in great flocks without result. The weather was almost unbearably hot and the neighbor. hood electric fans on this d.c. supply put out a brand of QRM that could not be beat. Another kind of unbeatable QRM was put up by the more important half of the family who insisted that a lot of swimming time was being lost on account of a bunch of junk which would not work and was not productive of music. This was overcome, however, by a division of time arrangement and she bore up admirably and gave lots of assistance. The non-music productivity was completely overcome when the recent Dempsey-Sharkey bout came off and was nicely received on the speaker without a trace of any kind of interference or static when the neighboring BCLs received a lot of QRM and a few words now and then about the affair from the nearest BC station.

After the receiver had been rebuilt twice and the transmitter had been reborn three times, the thrill of a lifetime came when a "6" answered a CQ and came back with, "R5 dc fb om". This, on twenty meters with a plate current of twenty-two mils and an antenna current of .025 amps as near as it could be read on a .5 amp meter. Since that time, all U. S. districts have been worked on twenty meters with R5s from California to Massachusetts. At noon, Mass. gave me R3. My antenna current will not light a 1.5-volt lamp and the cover had to be removed from a Spark C and the glass grasped right over the live end to get an indication from the stator plates of the plate coil tuning condenser.

Sitting down here working without help, I learn lots of things and hear lots of things. Some things I hear are good and make for the advancement of amateur radio and some things are not so good. The fellows working on the twenty-meter band are one fine bunch of boys and I would like to have some means of thanking those of them who have been so patient with a new ham just starting out and whose sending must be atrocious. I will welcome any suggestions from those boys; in fact, I invite them. The forty-meter boys are in somewhat of a hurry for the most part, and have very little time to spend with the beginner. However, some very pleasant contacts have been made in this band.

This type of letter is, perhaps, a little unusual from a new member but as I have



No. 523 Stromberg - Carlson A. C. Receiver. Treasure Chest.

Coils shielded. Equipped with new Audio-Power Unit containing audio-output system and supplying all "A," "B" and "C" voltages direct from house lighting circuit. Operates from ratenna. Equipped with Voltmater, Jack in panel for magnetic phonograph pick-up. Mahogany. Price, with Audio-Power unit and 8 R. C. A. Tubes—but not including Cone Speaker,

East of Rockies, . \$295.00 Rockies and West, . 315.00

No. 501 Strombers - Carlson Universally Powered Receiver.

Similar Cabinet. For use where 60-cycle current is not available. Price, including tubes, but not including other accessories,

East of Rockies, . . \$193.75 Rockies and West, . 206.25

A Cleared Ether Necessitates Clear Tone

The crisp fall days ahead mean a return of finest reception conditions; the radio commission has practically eliminated interference between stations; broadcast transmitters are greatly improved in tone and power—and inadequate Receivers have lost most of their "alibis".

The better radio conditions are—the more outstanding is the performance of the Stromberg-Carlson.


Its trustworthy tone is not a matter of opinion but of laboratory proof. Its freedom from self-made interference is a matter of "total shielding". Its suitability to any room in any home, is a matter of an external cone type speaker which may always be placed wherever it sounds best.

Stromberg-Carlson Telephone Mfg. Co. Rochester, N.Y.

Stromberg-Carlson

Makers of voice transmission and voice reception apparatus for more than 30 years

A HEAVY-DUTY BETTER B



AN ENTIRELY NEW AND UNIQUE HEAVY DUTY BETTER-B. Supplies detector voltages from 22 to 45, adjustable; R. F. voltages from 50 to 75, A. F. voltages from 90 to 135, Power tube voltage 180; fixed. Tubes and by-pass condensers are protected against excessive and harmful voltages. An Exclusive Feature.

DESIGNED FOR LASTING SERVICE WITH LIBERAL FACTORS OF SAFETY.

A STRICTLY HEAVY-DUTY POWER UNIT.

Output rating is 70 mils at 180 volts. Uses R.C.A. UX-280 or Cunningham CX-380 Rectron. Licensed under patents of Radio Corporation of America and Associated Companies. For 105-115 volts, 50-60 cycles A.C.

List price, with cord, switch and plug, \$40.00. Rectifier Tube, \$5.00.

Write National Company Inc., W. A. Ready, Pres., Malden, Mass., for new Bulletin Q-123.

NATIONAL - B

TYPE 7180

A "B" That's Built for Service

At Booth 5. Section F. F. New York Radio World's Fair
Booth 94 and 95 Boston Show

previously told you, I have no other hams to chew the rag with down here and it just has to be done.

I wish to mention also that Handy's Handbook has been priceless to me.

-D. L. Edmondson, 5ARA.

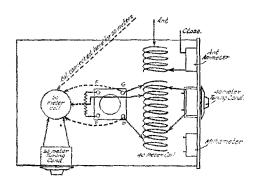
Some Ideas on QSY

1603 South Orange Grove Avenue, Los Angeles, Calif.

Editor, QST:

I have had a license about six months and have been on the air about the same length of time. I started out on 40 meters and all was fine until two other amateurs, 6COT and 6CPI, located about two hundred feet from my transmitter, started up on the same wave band. This caused very bad QRM at times and led me to try out 20-meter transmission where I found the harmonics of the other two interfering stations were sharp enough to eliminate serious interference. However, on the 20-meter band, I found it impossible to work any station closer than about 800 miles although my signals were reported R5 on the East coast often. I did work a few locals around town but my audibility was never better than R6.

On account of the large distance at 20 meters and the desire to have more reliable



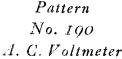
local communication which 40 meters allows, I made up a transmitter which can be shifted from one band to the other and still work efficiently in each band.

The accompanying sketch shows the essential details of the layout. The Hartley circuit is used, laid out breadboard fashion. The two main inductances are at right angles to each other and about eight inches apart. At this distance there is no noticeable reaction between the two coils, although to eliminate further electrical losses, the tank circuits are so tuned that the shorter wave one does not fall on the harmonic of the other. The grid, plate and filament connections may be quickly changed from one coil to the other by using clips.

For the 40-meter band, the conventional antenna-counterpoise system working near



AQuality Product





VOLTS

The advent of vacuum tubes having filaments adaptable for excitation from alternating current creates the necessity for an absolute means of control other than the filament rheostat, for it is frequently found that a particular setting of the filament voltage is necessary to eliminate objectionable hum.

For A. C. filament control the new Jewell A. C. voltmeter, Pattern No. 190 is very desirable. Jewell Pattern No. 190 instruments have a body diameter of 2 inches and in general appearance are similar to the Jewell Pattern No. 135 direct current type. The movement is of the moving vane type with special modifications for the small size case. The instruments are accurate and neat in appearance and are designed for continuous service. Energy consumption is very small.

Pattern No. 190 instruments are available in many ranges, of which the O-1.5, O-3, O-15 and O-150 volt ranges are most in demand. The O-1.5 volt range is suitable for tubes having a direct heated Cathode, the O-3 volt range for tubes having an indirectly heated Cathode and the O-150 volt range where primary control is used.

Write for a copy of our 15-C catalog supplement, which describes this instrument in detail.

"27 Years Making Good Instruments"

Jewell Electrical Instrument Co. 1650 WALNUT ST., - CHICAGO




Two Remarkable Radio Resistors

Bradleyunit-A is an outstanding success! It is a fixed resistor for radio circuits of all kinds, and has a capacity of two watts. It is rugged and can be soldered easily, without affecting the rating of the unit.

Bradleyohm-E is widely used by manufacturers of B-eliminators for plate voltage control. Its remarkably wide, noiseless range, accomplished with two columns of graphite discs, accounts for its tremendous popularity.

Use Allen-Bradley resistors in your own hookups for superlative results. Follow the example of prominent radio manufacturers. They know!



Bradleyohm-E is available in several ranges and ratings. Sold in distinctive checkered cartons. Ask your dealer for Bradleyohm-E



its fundamental is used. When it is desired to use 20-meters, the grid, plate and filament clips are moved to their marked positions on the 20-meter coil and the antenna is shifted from the coupling coil to the 20-meter coil. It is then used as a single wire, voltage feed antenna working at its fundamental on 20-meters. The position of the antenna tap is determined by experiment and the nearer to the plate it is, the greater the load upon the circuit and the greater the input. The 20-meter signals seem to get out well and "oa" and "oz" stations have been worked using an input of 50 watts to two UX-210s.

The same coil and antenna idea could be used for other of the amateur bands such as the 40- and 80- and the 80- and the 160-meter ones.

Sincerely,
—Bruce H. Dalton, 6DFV.

QRM and Phone

Tilghman, Maryiand.

Editor, QST:

The article on "QRM" contained in the August, 1927 issue of QST prompts me to write of my experience.

Signals from my station were being heard all over the dials of several broadcast listener's regenerative receivers. The interference was caused mostly when phone transmission was used.

While this might be expected when the amount of selectivity of the regenerative detector is considered, on several occasions the signals were heard on neutrodyne receivers when they were tuned to certain broadcast stations. This puzzled me for a time until upon thinking of what an excellent transmitter a regenerative receiver may be, I decided to make some tests to find out something about this.

I selected three receivers, one regenerative and the other two non-regenerative, and asked the owners to tune in WRC at Washington. I asked the owners of the non-regenerative receivers to ask the man with the regenerative set to shut it off if they heard my signals. When the regenerative set was tuned to WRC, the others could hear my signals but at no other frequency and when it was shut off, they could not hear me on any wave within their range. From this it can be seen that the regenerative set was rebroadcasting my signals.


This QRM problem is now up to the owners of the different type sets and not between the broadcast listeners and myself. Those who are in similar trouble might find it advantageous to look for the regenerative receiver (or transmitter). We might also remember when voicing loudly about America's being so much farther advanced in radio than other countries that many of these other countries prohibit the use of this type of set. The set owners are not to blame; the manufacturers should know better than to continue putting these sets on the market.

Diffign The Pioneer

A history of the Dubilier organization takes us back to the very conception of wireless telegraphy. Then, practically every Dubilier device was a "special order" built for experimenters whose names are now famous. Today, these same electrical and radio engineers turn instinctively to Dubilier for either standard articles of manufacture or laboratory models for their research. This keeping step with the industry has given Dubilier a merited reputation for condensers which are way above the average in ruggedness, safety factor and long life.

DUBILIER CONDENSER CORPORATION

4377 Bronx Boulevard, New York




Present-day broadcasting and modern receivers don't require outdoor aerials. A Dubilier Light Socket Aerial and a tew feet of cord will give you a highly efficient antenna and do away with lead-in wires, insulators, faulty connections and lightning arresters. The device consumes absolutely no current and needs no attention whatever. Works on any cycle, A. C. or D. C. Sold on a five day money-back basis.



Dubilier Condenser Blocks

Dubilier condenser blocks for Raytheon and other leading circuits are rugged in construction, and have the unusually high factor of safety of better than five to one — insuring the longest condenser life obtainable.



Dubilier Micadon

Here's the famous Dubilier *Micadon* in its modern shape and new case of rich Bakelite. Compact, handsome and efficient. Terminals adapted to screwed or soldered connections.

Prices 40c to \$1.50



TO GET full value from your "B" Eliminator you must know that your "B" Power is delivering the right amount of voltage to detector, amplifier and power tube.

Low resistance voltmeters suitable for testing batteries are worthless for testing "B" Eliminators. This specially designed High Resistance Sterling is accurate for both.

Whether this voltmeter is used in your business or for your own set, it is essential if you want the facts about any "B" Eliminator.

It is the Universal Voltmeter for the Amateur R-415

Sterling voltmeter meets the special needs of the amateur in a variety of ways—for testing the output of D. C. Generators, and for every other purpose calling for a high resistance voltmeter.

Never before has a laboratory instrument been available at a price so reasonable

> Iterling R-415 VOLTMETER

A laboratory meter at the remarkably low price of \$8.50

THE STERLING MFG. CO. 2831 Prospect Ave. Cleveland, O.

Now, if space permits, a few words about 80-meter phone. Why all this fuss among members of the League when harmony is the strength of all institutions. Why not go about it in a more pleasant manner and profit by each others experiences. While I am a young amateur (so far as operation applies) I have listened to amateur phones for a number of years. I've heard good phones on the 170- to 180-meter band (before it was vacated) and I now hear and work many phones on the upper end of the 80-meter band that are just as good, if not better. I speak of both signal strength and modulation. Surely, I never heard as many distant phones on the former band as on the latter. If a c.w. signal carried better on the higher frequency, why not a phone?

According to my opinion (take if for what it's worth) formulated from information and observation of a number of 80-meter phones, there are several contributing factors which keep them from being a pleasure to listen to. In the first place, it appears that a number of fellows are using too much 170-to 180-meter apparatus for the higher frequency work, such as, antenna systems, r.f. chokes, grid and plate blocking condensers, incorrect values for and poorly constructed inductances, etc. For all of which the correct values may be found in Handy's Handbook or QST.

Plate and filament supplies must be good. I saved a considerable item of expense and a lot of trouble by locating my motor-generator set about twenty-five feet from the set. The leads to the set are twisted wire in a metal cable (bx) the outer metal covering of which is grounded. I have heard the hum of dynamotors or motor-generators (not commutator ripples) due to the vibration caused by their being located too close to the transmitter which had caused the station owners a considerable amount of worry in trying to filter but which disappeared immediately upon the machine's being moved to a distance from the set. It doesn't pay to bring the machine too close.

It is hoped that we amateurs will receive more latitude in our efforts to develop 80-meter phone to a higher degree and secure for the League greater recognition than it has heretofore received.

-J. M. Howeth, 3CV.

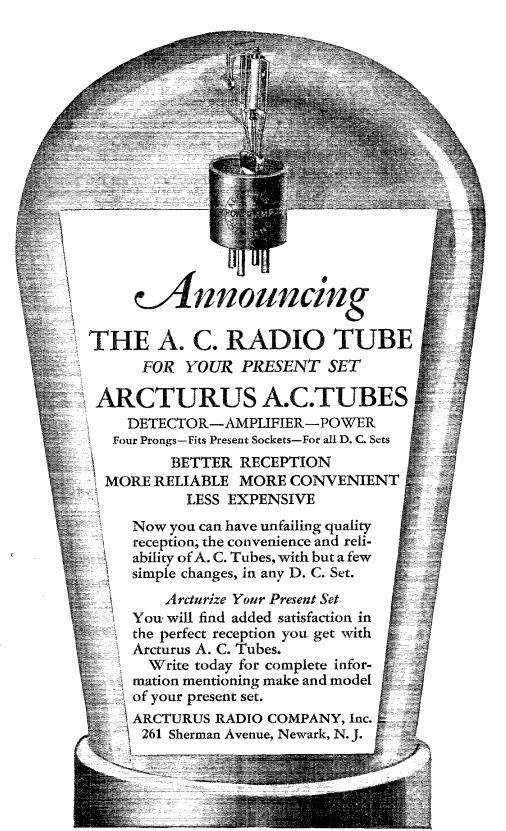
QSZ

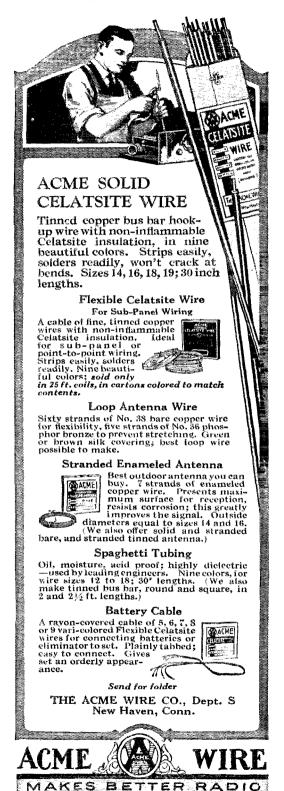
Greenville, S. C.

Editor, QST:

It is a strange thing how some hams will ask you to please send double after giving you a report of R-7 and steady. You know that they aren't beginners by their well spaced words and all-around smotth sending.

Of course, QRM can interfere but in most of my cases they fail to get the message even after it has been repeated sending double, and I know that all the remaining





stations could not be R-7 so as to cause permanent ORM.

The trouble is that nine times out of ten my signals were never R-7, and the ham friend is just tickling my vanity so as to get a good report on his sigs whether it is deserved or not. This plays havoe if I have any messages for him, because I go ahead and send the message at a speed that R-7 and steady would justify and of course it means several repeats if my sigs are just R-5.

Fellows, let's cut out this foolishness and show the world that we are real ops and can shoot the traffic thru.

-C. E. Wells, MK

VOQ

Bethlehem, Penna.

Editor, QST:

I desire to call your attention to the courteous treatment which I have received from Mr. Charles J. Heiser, of station 8DME, 55 Frances Street, Auburn, New York, in connection with radio messages from and to a member of the Putnam Expedition on board the Schooner Morrissey.

It is indeed a wonderful service which these amateur radio operators perform and I want you to know that I am deeply grateful to Mr. Heiser.

-H. G. Lewis.

Silent Reps

It is with deep regret that we record the passing of these amateurs:
Mildred S. Lorentson, Providence,
R. I., 1AID

Rowland C. Martin, Bridgeport, Conn., 11M

Harold W. Davis, Paterson, N. J., 2CQP

Fred Hindson, Toronto, Ontario, Canada, nc3BM

William A. Marsh, Miami, Florida ex4DE

Edward Laurance, San Bernardino, Calif., 6CTF

Harrison M. Haskell, Pleasantville, Pa., 8AQP

Herbert D. Twitchell, Hamilton, Ohio, 8BYV

Russell J. Muman, Scottdale, Pa., 8BJT.

Rudolph Graf, Rockford, Ill., ex9RP Edward Gable, Cleveland, Ohio Allan T. Hanscom, Woonsocket, R. I. George L. Hedges, Lincoln, Nebraska William G. McClarren, Altoona, Pa.


4 Adjustable "B" Voltages

in any combination from 0 to 180

Also Adjustable "C" Voltage from 0 to 50

Type 405—Plate Supply. Price \$55

Ux-280 or Cx-380 Rectification Tube for above \$5



The New GENERAL RADIO PLATE SUPPLY

Embodying new and distinctive features in plate supply design.

- 1. ADJUSTABLE WIRE WOUND RESISTANCE WITH SLIDING TAPS which control voltages so that any combination of voltages from 0 to 180 may be taken from the four positive "B" terminals. This method of voltage control is superior to the use of several resistances with exterior knob controls. It has the advantage that once the sliding taps are adjusted to the proper operating voltages of the subset. They are tightened in place by thumb screws and voltages will remain constant, but are immediately available for readjustment whenever the unit is used with a different set.
 - 2. ADJUSTABLE "C" VOLTAGE FOR POWER TUBE.
 - 3. HIGH VOLTAGE TEST CONDENSERS IN FILTER CIRCUIT.
 - 4. USES UX-280 OR CX-380 RECTIFIER TUBE which has maximum output of 100 milliamperes, thereby providing sufficient current for sets of the multi-tube type.
 - 5. AUTOMATIC CUT-OUT SWITCH breaks the 110 volt A. C. circuit when cover is removed for adjusting voltages or connecting wires to taps, thereby making unit absolutely safe even in the hands of persons not familiar with electrical apparatus.
 - 6. DESIGNED TO MEET THE SPECIFICATIONS ADOPTED BY THE NATIONAL BOARD OF FIRE UNDERWRITERS.
 - 7. Absolutely guaranteed against mechanical and electrical defect upon leaving the General Radio factory.

Cost, which has been a secondary consideration to over-all efficiency, has been kept as low as peak performance and production economies permit.

Price from your dealer, or direct from the factory if your dealer cannot supply you

Type 445 Plate Supply Unit \$55.00 Type UX-280 or CX-380 Rectifier Tube for above \$5.00


Licensed by the Radio Corporation of America only for Radio Amateur, Experimental and Broadcast Reception.

Under terms of R. C. A. license unit may only be sold with tube.

GENERAL RADIO CO., Cambridge, Mass.

<u>Pee Dee</u>

All Metal Cabinet



THIS beautiful, metal cabinet is designed to house all the lates thook-ups—A.C. or Battery sets using 7 x 18—7 x 21—8 x 18—8 x 21 panels. Inside dimensions 25" x 14\frac{1}{4}" x 9\frac{1}{8}". Hinged top—with stay joint. Rigidly formed for strength and appearance. Felt foot rests—rubber lid stops. A welded job doing away with troubles of swelling shrinking, cracking, splitting and the uncertain fit of wood cabinets.

Vee Dee metal cabinets combine the original beauty of natural wood grains with the efficiency of all metal construction—and the price is low!




Metal Panel and Chassis for Silver-Marshall

Improved Laboratory Model

Complete assembly consisting of panel and chassis, fully drilled, beautiful wood finish with special two-color decoration, all fibre bushings and washers included, also screws, bolts and hardware accessories.

"Unipac" Housing

Especially designed and provided for Silver-Marshall Power Hook-ups-including cabinet and chassis, drilled and with all small hardware.



VEE DEE Metal Panels in all standard sizes— Metal Panels for Popular Hook-Ups.

JOBBERS, DEALERS-WRITE FOR PRICES
Set Builders-If your dealer cannot supply you, write direct

THE VAN DOORN COMPANY
160 North La Salle Street Chicago, Ill.

Factories, Quincy, Ill.

I. A. R. U. News

(Continued from Page 44)

"South African stations are heard sometimes about Noon G.C.T. with signal strengths between R5 and R6. sb1AD claims to have heard af1B among Europeans on the 20-meter band at about 1900 G.C.T. which is still daylight here. He becomes greatly concerned when anyone doubts him.

"Major Raven-Hart who was on his way to Europe, stopped in for a few hours at Rio and met almost the whole gang. A fine hamfest developed that was thoroughly

enjoyed by all present.

"One of the heartiest desires of our men has been to get in communication with Australia. Such a contact had never been made until a short time ago when sb2AX and then shortly after sb1IC bridged the gap and worked a third district Aussie."

_sh1 A A

CZECHOSLOVAKIA

"The Post-Office Department of Czechoslovakia is just beginning to license amateur transmitting stations. However, the conditions are rather stiff and some of the requirements are as follows:

"The examining committee consists of three members and the examination is not public. Before the test starts, the applicant must pay an amount of three hundred crowns which is equivalent to about ten

dollars in American money.

"The practical part of the examination which consists of a code test in both transmitting and reception is taken first. An ability of reading about fifty words in five minutes is required and the transmitting test is quite similar.

"The theoretical portion which is given the applicant after having passed satisfactorily through the practical test, covers high frequency work in general and if a good knowledge is not shown, the license not issued.

"If a man fails on the test, he forfeits the three hundred crowns paid at the start and another examination may be taken after an interval of six months. He must again pay the same amount and in case of a second failure, can never take another try at it and is, therefore, excluded from ever becoming an active licensed transmitting amateur.

"From this it will be seen that these conditions are not particularly favorable to the average amateur who cannot afford to pay out such a large sum of money for a license and who, therefore, continues to operate his station as an unlicensed one.

"It is hoped that the Post-Office Department will soon see just what the state of conditions are and amend the requirements so that it will be possible for us to obtain licenses. In this way, illegal operation will be reduced whereas the object of the present regulations is not being fulfilled as no amateurs are applying for licenses under its conditions."

-ec1KX, not licensed.



THORDARSON

EDERAL, Freed-Eisemann, Howard, Kennedy, Murad, Murdock, Pfanstiehl, Prestolite, Radiodyne, Sparton, Valley, Willard, Zenith. These outstanding trade names are representative of the highest degree of radio workmanship and performance.

No wonder, then, that they should all select Thordarson transformers as best in keeping with the high standards of performance maintained in their receivers and power units.

You, too, can benefit by the careful research of these manufacturers. Whatever your radio problem there is a Thordarson transformer ready for you at your parts dealer.

If you enjoy good musical reproduction, insist on Thordarson transformers.

THORDARSON ELECTRIC MANUFACTURING CO.

**THORDARSON ELECTRIC MANUFACTURING CO.

**WORLDS OLDEST AND LARGEST EXCLUSIVE TRANSPORMER MANUS.

Chicago, U.S.A.

3585

MAIL THIS COUPON

R-200 AMPLIFYING TRANS FORMERS, \$8.00

STANDARD AMPLIFYING TRANSFORMER

> 2:1 ratio, \$5.00 314:1 ratio, \$4.00 6:1 ratio, \$4.50

SPEAKER COUPLING TRANSFORMER R-76, \$6,00

OUTPUT CHOKE R-196, \$5.00

POWER PUSH PULL TRANS-FORMER AND CHOKE

T-2408 Input Transformer, \$8.00 T-2420 Output Choke, \$8.00

AUTOFORMER IMPEDANCE R-190, \$5.00

POWER COMPACTS (for power amplifiers) R-171, \$15.00 R-210, \$20.00

130 M. A. FULL WAVE RECTIFIER

T-2098 (Transformer) \$20.00 T-2099 (Double Choke) \$14.00

R. C. A. A. C. TUBE SUPPLY TRANSFORMER T-2445, \$10.00


McCULLOUGH A. C. TUBE SUPPLY TRANSFORMER T-2504, \$7.50

VAN HORNE A. C. TUBE SUPPLY TRANSFORMER T-2370, \$5.00

damon Electric Miss. Co., Dant

500 W. Huron Street Chicago, III. Gentlemen: Please send me your fi cation and power supply.	ree booklet on audio ampli	f
Name		
Street		
·	Øbab.	





Two additions to last year's Radio Sensation

H.F.L. C-16 is the most efficient Audio Transformer built. It carries signals at highest volume and lowest amplitude without blasting or developing harmonics. Operates with all power tubes as well as standard tubes.

H.F.L. C-25 Output Transformer handles the voltage output of power amplifying tubes, at the same time matches the impedance of the average speaker to the tubes. Protects loud speaker unit without reducing plate voltage.

Mechanical features of these two transformers are: A coil designed and treated to exclude moisture and withstand heavy electrical surges without breaking down—complete magnetic shielding to avoid interstage coupling—terminals brought out so as to insure short leads.



SET BUILDERS! Write Us for the Name of Our Nearest Distributor

HIGH FREQUENCY LABORATORIES 131R-North Wells St., Chicago, III.

IRELAND

"All our stations, as far as I am aware, work in the 44- to 46-meter waveband with the exception of 18B who is capable of working on 23 meters. Several of the other stations are making plans to lower their wavelengths to work in this region and there probably will be several more there soon.


"Unfortunately, we are not permitted by the terms of our licenses to use any but the intermediate "gw" so our stations will not be able to adopt the more uniform official I.A.R.U. intermediate reserved for us."

—H. Hadgens, Hon. Sec., Wireless Society of Ireland.

Mr. W. H. Martin, eg-gi5HV, while on a trip to the U. S. A., paid us a short visit during the latter part of July. Unfortunately, he had but a small amount of time to spend with us which was regretted by all.

NEW ZEALAND

We understand that the amateurs of New Zealand have recently made a decided effort to get permission from their Government to allow the handling of friendly messages as is permissible in the U.S.A. Their efforts met with an absolute refusal from the "powers that be" and they are still in the "land of darkness" as far as these matters are concerned. Won't it be a shock to some of these countries when they finally discover how they have been cheating themselves out of a large number



THE 201-A TRANSMITTER AT nu6HM
This is the one that worked all continents. The receiver is at the left.

of well-trained message-handling operators just because they had an idea that everything connected with communication must be a government monopoly? We hope the idea will get over before it is too late to do either them or us any good!

SOUTH AFRICA

We are mighty pleased to be able to announce that the South African Radio Relay League is now the official South African Section of the I.A.R.U. Congrats OMs! May you grow bigger each day!

At the second S.A.R.R.L, conference, it was decided that it would be necessary for the future expansion and progress of the League that the members be kept in more intimate contact with each other than has been the case heretofore. It was recommended that a news sheet of some sort be published which should contain news items



The Standard Insulating Material

OST amateurs know Formica panels, tubing and parts. They are familiar with the better finish of Formica, its excellent working qualities and high insulating efficiency for all sorts of high frequency as well as direct current work.

Ask for Formica when you buy insulating panels, tubing and rod. The Standard Formica panels are packed in craft paper envelopes carrying the Formica name and trade mark. Formica has a line of front and subpanels for broadcast receivers which are already drilled and decorated in gold.

The Formica Insulating Company
4620 Spring Grove Avenue Gincinnati, Ohio





Automatic Power Control



No more plugging in sockets and turning switches every time you use your set—no more tinkering with them every

time you turn off the set. The Yaxley Automatic Power Control takes care of your B eliminator or trickle charger or both. You know that when you turn on your set, the trickle charger is off, the B eliminator is on. When you turn the set off the power control is standing guard for you, automatically, surely and without fail turning off the B eliminator and on with the trickle charger.

No. 444—Series Type, for sets with current draw equivalent to four 199 type tubes up to eleven 201 type tubes. \$5.00

No. 445—Multiple Type

6.00

Radio Convenience Outlets



Install a Yaxley Radio Convenience Outlet for loud speaker and phone connections in every room. Consists of a wall plate and a wall

socket jack with screw terminals. Fits any standard switch box. Easily wired. Wiring diagrams in each package.

No. 135 Radio Convenience Outlet— Each \$1.00

Your Jobber or Dealer has these Yaxley Products in stock-or send your order with his name to

YAXLEY MFG. COMPANY Dept. S, 9 So. Clinton Street CHICAGO, ILL. from all the divisions. Messrs Lowe and Coombs are undertaking the task of getting such a scheme under way.

The first issue of the S.A.R.R.L. FO Experimenters' News is under the date of May 1st, 1927 and contains a great deal of interesting reading matter concerning South African doings. It gives a complete account of the Conference and the most interesting visits that were made to several of the prominent "fo" stations in Division 1.

Unfortunately for the rest of the world's amateurs, the News is only for members or associate members of the League and cannot be subscribed to by others. Subscription to those eligible is three shillings for six months.

The accompanying photo shows a view of foA5O, the station of H. W. G. Becker located at 28 Cuyler Crescent, Port Elizabeth, South Africa. The transmitter employs a Phillips Z.5 valve and is located at the left of the picture. Three receivers are at hand; a 5-tube Burndept set is used for broadcast reception while all of the telegraph work is done with a three tube Reinartz affair. The other set is a seven-tube super-heterodync which has a wavelength range of from twenty to twenty-thousand meters and which brings in 2XAF, and the short-wave WGY and KDKA signals at loud speaker volume.

The transmitter uses the reversed feedback circuit with an inductively coupled antenna circuit. Plate power is supplied by a split secondary transformer giving 2,500 volts each side of the center tap. Two Phillips Z.5.G rectifier tubes take care of the rectification and a large choke in the positive high voltage lead supplies the necessary filtration.

The antenna is a single-wire inverted L about eighty feet long and forty feet above the ground.


Some 239 American stations were worked during the Springbok Competition and if it hadn't been for a breakdown causing an eight-day period in which no operation took place, it is quite possible that A5O might have won the contest. As it is, second place was obtained, A3B making the greatest number of points.

URUGUAY

The following is being quoted from a letter written by E. H. Fritschel, nu2DC, who is located for the time being in Montevideo.

"As it is now, the only formality in getting a call (it doesn't even amount to a license, I think) is to ask for one, giving the power you intend to use. No code knowledge is required and any wavelength below two hundred meters may be used.

"The new law will require a code speed of twelve words per minute and that the wave be within a specified band. In general, the amateurs are in favor of the proposed law but it is liable to be quite some time before it is passed.



New Transformers

For AC Power Supply

Type PF-281, illustrated above, becomes virtually an A-B-C eliminator when used with AC tubes and the proper filter circuit for DC voltages of from 425 to 650 volts, plate current 110 Ma. This unit is designed for use with the new UX-281 rectifying tube, and has a 750 volt plate winding which enables it to be used with a UX-281 or 216-B rectifying tube. In addition, there are filament heating windings for the new AC tubes. Used with types 709 and 854 AmerChokes in the filter circuit, a receiver may be constructed to operate entirely from the house lighting circuit.

Type H-67 Heater Transformer is a new unit recommended for use with the RCA UX-226 raw AC amplifier tubes and the UY-227 detector tube. It also has a third filament winding capable of handling two UX-171 tubes. In connection with the new AC tubes, type H-67 becomes the power source for the filament and is therefore a real "A" battery eliminator. This transformer sells for \$12.00.

Write for booklet, "Improving the Audio Amplifier," and data on Power Supply Units.


AMERICAN TRANSFORMER CO.

178 EMMET STREET

NEWARK, N. J.

"Transformer Builders for Over 26 Years"

SILVERPLATED!



Our inductances are now all SILVER PLATED—a tremendous improvement. Silver has less than ¼ the resistance of nickle used in other inductances. Think what it means! No increase in cost!

	Single	Coupled
	Coil	Unit
Type 154 for 40-80-160 meters	\$5.50	\$12.50
Type 123 for 20-40-80 meters	4.75	11.00
Inductance clips EXTRA, each		,20

Important Announcement!

Soveral new items will soon be ready for release, including a transmitting tube of 500 Watts output at a surprisingly low price. Send for advance information and be sure to get our free Ham Catalog.

E. F. JOHNSON COMPANY

WASECA, MINNESOTA

What Volume
?

TONATROL

Volume
?

TONATROL

A True Tone and Volume Control

Exclusively Licensed by Te. nidyne Corporation under U. S. Patent No. 1598638, July 27, 1926.

If you want volume to fit the music you love—volume to meet your mood and fancy—you can have it always at your fineer-tips by equipping your set with "Tenatrol."

Sturdily built of genuine bakelte. Very easy to install. Get "Tonatrol" from your d aler today. "Tonatrol"—Standard Volume Control \$1.50. "Tonatrol"—Type W. S. (with filament switch attached) \$2.00.

Write for free installation booklet for the correct way to control volume.

Dept. 68A. 175 Varick Street, New York, N. Y.

"At the present time, most stations are working around 33 meters with some on the regular 20-meter band. There are, perhaps, a dozen who are active most of the time, most of them being located in Montevideo. The station using the greatest amount of power is su2AK with his 100 watts. He is, perhaps, the best bet for contact with the States.

"A considerable amount of interest is being shown in the new UX-852 transmitting tube and it is most likely that there will be several of these in operation here soon.

"'su' stations have all been getting weak signal reports from the States during the last several months although the 'nu' stations come in quite well here. I have a short-wave receiver set up in the hotel but as this is in the center of the business district, the air is terribly noisy. I would send in a list of 'calls heard' but it would not be fair to the fellows as I hear but am am unable to copy only the loudest due to the local QRM. Let me cast my vote right now for the crystal-controlled sets with their tone readable through almost anything.

"The gang here in Montevideo has a post office box, Casilla Correo 37, and will forward any cards for Uruguayan stations if sent to that box. They are certainly treating me royally and are sure making my stay in the country a real pleasure. I don't think I've ever met a finer bunch."

WAC


While nu6ZAT was visiting nu6HM, they dug out the little TG&P transmitter using a single 201-A tube and on 20.2 meters worked eg5HS. This set is the same one that Col. Foster had used in Canada during the previous summer. Contact was established for over twenty minutes when 5HS had to quit on account of a sked. This was on June 6th and on the 10th, both ac8HB and fo1SR was worked with the outfit. This completed a very interesting record for the set which has now worked stations in all continents with an input under 10 watts. We imagine this to be a record that very, very few will ever duplicate unless radio conditions change considerably.

There is one station that has very nearly matched this in the shape of oa2SH operated by Alfred Short in Lambton, N.S.W. The following is quoted from a letter of his to nu6HM.

"Whenever I hear your call on the air, I always remember reading about your first QSO with Australia using a 201-A tube as a transmitting tube. I marvelled at the time that such a small tube should be capable of sending a signal such a tremendous distance and I still marvel when I receive a reply from distant station telling me that my signals are 'R6 FB' and are the best heard from Australia that morning. It is truly remarkable that such a small tube should cause a bigger commotion in the



Presenting the New BROWNING-DRAKES



Browning-Drake has long been known for its natural tone quality and only a few months ago made a record for transcontinental reception. Los Angeles from Boston, on seven consecutive nights. The ability of the new receivers to demonstrate even more remarkable distance performance, to give finer tone, and to cut through the strongest local interference, gives them an unmistakable appeal.

The two new models are the first Browning-Drakes to use more than five tubes. An unusual single control drum dial is used, which is exceptionally powerful in its action and operates without the slightest trace of backlash.

These receivers are the result of nearly five years of exhaustive research and steady progress. Backed by the reputation of the Browning-Drake Corporation, we believe these receivers will occupy a paramount position in radio this year. Ask your dealer to show you the new Browning-Drakes TODAY!


Model 6-A. (illustrated above), uses conventional Browning-Drake circuit with slight modifications. Four audio tubes give natural tone and great volume when desired. Small auxiliary condenser brings signals of distant stations to maximum intensity. Beautiful two tone Duco walnut cabinet is 27 inches long, 15 inches deep and 11 inches high. List without tubes and batteries, \$105.

Some of you fans are dealers. If so, we invite your request for further information on the Browniny-Drake line of factory-built receivers and the Official Browniny-Drake Kit Set for home construction.

BROWNING-DRAKE CORPORATION CAMBRIDGE :: MASS.

Model 7-A

Seven tubes, single dial, illuminated drum control. Completely shielded. Four audio tubes give perfect tone and ample volume. Cabinet can be had in either two tone Duco mahogany or walnut. Length, 30 inches; depth, 15 inches, height, 11 inches. Beautiful console is available for this model. List without tubes and batteries, \$145; with console, \$185.



BROWNING CABINETS DD A KE RECEIVERS


PARTS

RECEIVERS KITS

Have you seen the new Balkite "AB"?

It replaces both "A" and "B" batteries, and supplies radio current from the light socket. It contains no battery in any form. It operates only during reception. Ask your dealer. Fansteel Products Co., Inc., North Chicago, Ill.

Balkite Radio Power Units



TOBE DEUTSCHMANN CO., Cambridge, Mass, (

ether in distant countries than some of its bigger brothers with, at a conservative estimate, forty times the input power!

"Since last writing you, I have been QSO ei1NO with an input of about ten watts into the 201-A and was reported R3. A few days earlier, I was reported R3 by 3SR in Rhodesia with about the same input. During the same week, with an input of around six watts, Canadian 5AJ reported me as 'R6 vy FB'. Having previously worked Japan and French Indo China in Asia, I need only to work South America to have been QSO all continents with the 201-A.

"South America is a very difficult continent for us to work as we hear their stations only occasionally. However, you may be sure I am on the look-out for an opportunity to work one of these stations and once more rewin my WAC certificate."

It is interesting to know that although oa2SH first won his WAC membership when using a "fifty watter", he was not satisfied until he had duplicated this using a "fiver". Now he has come mighty close to deing the job over again with a 201-A. This is certainly a fine example of what makes amateur radio what it is today. Our congratu-



THE LOW-POWERED OUTFIT AT 0a2SH WHICH USES A 201-A FOR A TRANSMITTING TUBE It needs only one continent more to its credit to have worked 'em all.

lations to both these stations who don't stop trying as soon as they obtain their certificates but put in front of themselves seemingly insurmountable obstacles and then, jump over them. That's the real amateur spirit!

There are at present ninety-nine members in the Club of which thirty-eight are outside the U.S.A. It is also interesting to know that fifty-two of them have been admitted since the first day of April 1927, that is within the last five months (this being written at the last of August). During the year previous to April 1927, there was obtained only forty-seven members. From noting the latest QSOs on the cards that are sent in, it appears that the sudden increase in membership is due to the fact that most of these stations worked their hardest continent on 20-meters and were then able to apply for their certificates. From the looks of things, it appears that there will be many more members admitted in the months to come.



Experts concerned with important applications of electrostatic condensers are content only with capacitors of proven dependability.

Faradon Capacitors have made good in exacting applications.

In high grade Radio Broadcasting and Receiving equipment where reliable performance is essential as well as in Marine Direction Finders and Train Control Systems where protection of life and property is paramount, Faradon units are doing their bit.

There are several hundred distinct Faradon units in regular production on which data is available upon mention of the required application. Faradon engineers are always ready to assist in effecting a solution of any special capacitor problem.

WIRELESS SPECIALTY APPARATUS COMPANY

Jamaica Plain, Boston, Mass., U.S.A.

Established 1907



1136

SANGAMO



Mica Sending Condensers

Among the large users who put their faith in Sangamo Mica Sending Condensers is the United States Navy. Permanent accuracy and unvarying performance are inbuilt characteristics of Sangamo Mica Sending Condensers.

SANGAMO ELECTRIC COMPANY

SPRINGFIELD, ILLINOIS



We don't know how many more times we will be able to print the complete list of member stations as the size of it increases and it takes up more and more space each month that it appears. To date we have the following. nu6OI, nu6HM, nu1AAO, nu9ZT-9XAX, np4SA, nc4GT. eb4UZ, nu9DNG, op3AA, nu2APV, opiAU. nu5ACL, nu5JF, eg2IT, eg-gi5NJ, op1CW. folsk, nulCMP, nulCMX, eb4ks-3AA nu7IT, nu1CH, sc9TC, nu5TW, nu6CTO, op1BD, nu9BSK, nu4SI-4TN, am-vsiAB (known as ss2SE when issued), eg5XY, sc2LD, ef8CS, nu2CRB, oa2SH, nu7VH-7TM, nu2MK, nu2AHM, nu2CYX, su1BD, nu4BL, nu9BHT, nu6ZAT, eg5SZ, nu5QL, nu8ALY, eg5MA, foA5X, nu6ALR, nuIVC, nu6VZ, nu6CCT, nu7EK, eg6TD, sc2AS, nj2PZ, nu6VC, nu9ARA, eg2QB, ek4UAH, nu5AQ, nu1ALR, op1HR, ai2BG, eg5BY, nu6CKV, foA3Z, cg2NH, eg5KU, eg5MA, nu1PY, nu6NX, nu6CDW, oz4AO, oz3AR, nu7DF, nu1AZD, foA3X, eg6UW, ei1GW nu6KB, oa2RC, eb4BC, sb2AS, saGA2, nu7RL, nu9CCS, foA4L, nu6BUX, su1FB, eg5HS, nu2APD, ei1RM, nu6AZS, nu10N, eg6YD, eg5YK, nu2GX, and nu6BJL.

NEW QRAS

There seem to be but few new QRAs being turned in and we list them herewith. ej7AA—Ing. Charles Riesner, Dugaresa,

Jugoslavia

ej700—Branko Pilar, Zagreb, Tuskauac 1803, Jugoslavia.

en0JA—This appeared as enJA on page 69 of the July issue.

nr2FG-Federico Gonzalez, Box 384, San Jose, Costa Rica.

saFH4-No. 3126, Brown Street, Rosario, Argentina.

sb2AY—Samuel Toledo Filho, Box 182, Sao Paulo, Brazil.

ss2BN—SS Canadian Seigneur, QRD New Zealand. QSL to ne2BN.

(intermediate should be "xne")

We would like to get some information on GX, BO and HJG.

Seventh Edition Just Off the Press

ROBISON'S MANUAL OF RADIO TELEGRAPHY AND TELEPHONY

Completely Revised and Up-to-Date
Of the 6th edition of this book reviewed by QST it was said this is perhaps

"The Best Radio Book That Ever Came To This Desk"

The standard Navy book on radio originally prepared in 1907 by Lieutenant (last year Admiral and C-in-C of U. S. Fleet) S. S. Robison. The 6th edition and the present edition revised by Commander S. C. Hooper, U. S. Navy, late Radio Officer, U. S. Fleet.

Price \$5.50 postpaid (former edition sold for \$8.00)

Address: Secretary-Treasurer, U. S. Naval Institute, Annapolis, Md., U. S. A.

Announcing

ANOTHER

ELKON

IMPROVEMENT


The ELKON CHOKE COIL

Plenty of reason for calling it an "improvement," not just another choke coil, for it possesses substantial advantages you will be quick to recognize.

For example, it is used, with its charger, ONLY DURING RE-CEPTION, having ample capacity for supplying undiminishing filament "A" power up to full capacity of the charger. Here are both economy and convenience.

Connected up with full wave rectifier it will provide filament "A" power of uniform high quality with any good "A" battery.

It's new, and your dealer may not have it in stock, but he will gladly order it for you, or we will send direct.



The Elkon Choke Coil \$6.00

made by the manufacturers of

ELKON TRICKLE CHARGER

The original silent bone dry Trickle Charger. I amp. capacity. Tapers automatically.

ELKON "A" POWER Flawless filament "A" Power Instantly. No liquids, tubes or moving parts.

ELKON 3 AMPERE CHARGER

The silent rugged rectifier. Bone Dry. Recommended for use with the Elkon Choke Coil.





Makes All Tests On Any Radio Set Equipped with precision voltmeter, 1,000 ohms per volt with 3 1-2 inch hand-calibrated, 4-range scale = 9-10 and 0-500 volts, and 25 and 100 M. A. Cased in polished bardwood box with cover and leather carrying handle.

Price, complete with Adapters \$65.00
Send for new Radio Catalog Q-10

BURTON-ROGERS CO.

Sole Selling Agents Boston, Mass.

How to Select a Resistor

EVERY radio engineer is confronted by two important questions when he selects a resistor—"How accurate is it?" and "How long will it maintain its accuracy under the average load?" Until the resistor answers these two with perfect satisfaction, all other questions are unnecessary. Here's how Hardwick, Field, Inc., answer them:

- 1. Harfield Resistors can be supplied to you as accurate as plus or minus 1%, if you wish.
- 2. Under average load conditions, all Harfield Resistors are guaranteed to maintain the accuracy your order specifies.

Tell us about the resistor you want and let us send you a sample with prices. Write

HARDWICK, FIELD, Inc. 215 Emmet St. - Newark, N. J.



International Communication

(Continued from Page 39)

which seems to be its present unfortunate tendency. In my estimation the time has passed for the "ham" variety of amateur with no idea in his head other than DX. The pure "DX hound" is as a rule a poor operator who causes interference with long CQs and long calls, who sneaks down below the legal band to escape the interference of other amateurs; and thereby unknowingly gots into the commercial ORM

ly gets into the commercial QRM.

The proper sort of QSO with foreigners, together with the changing of QSLL is certainly a factor in international relations. It may seem to have a rather small scope but really does give one a new light on other countries. One may have a grudge against a certain type of person in some particular country; after chatting with him by radio and then exchanging cards we find that after all he is much the same as we are and has the same interests at heart.

FRIENDSHIPS INSTEAD OF "QRK-CUL"

Certainly we should combine other interests with mere DX. How can this be done?

To begin with, let us stop calling stations merely for "QRK QSLL CUL". This does not lead to greater friendship, nor in my estimation to greater enthusiasm. Chat with your foreigner. Find out something about him, discover the interests you have in common and above all go out of your

way to please him.

I recall last December working fq-PM which is a station operated by a Californian gentleman in the Cameroun, West Africa. It was nearly Xmas and he wanted to send greetings to his family in the U.S.A. Interference was bad and his signals were none too loud so I was tempted to avoid taking the message. I tried, however, and finally succeded in getting his greetings to California and a reply back to him. My! How much more fun that is than just asking "QRK?" and then saying "CUL"!

On other occasions I have sat for two hours sending the latest news from a paper to a ship or to an out-of-way island.

The appreciation shown for such thing is surprising. This has convinced me that going a little bit out of the way for the other fellow, giving him what he wants, even if it takes a little time and keeping schedules with him faithfully is the easiest way to keep up a real interest.

WHERE QST COMES IN

In the development of international radio one cannot overlook QST. Through it such great factors as c.w., short waves, and crystals have been popularized amongst us amateurs. QST also introduces new circuits, new constructions, types of antennas and frequently sets standards of operation. We cannot give its influence too much credit.

THE STATION ITSELF

Concerning the making of a transmitter that will have a worldwide range I will say

3 New AERO Products You Should Know About!

Here are 3 new items recently added to the famous AERO line of transmitting and receiving inductances. Each is built up to the usual AERO high-quality standard and exactly fills an urgent existing need

among radio amateurs.

Read all about this new AERO equipment so that you can make sure of even better performance by building these new chokes and transmitting coils into your new set or substituting them in your present equipment.

AERO Key 9018 Transmitter Kit

This new AERO Interchangeable Transmitter Kit has a range of 90 to 180 meters. The kit includes two mounting bases and two Aero Choke 248 coils.

This new kit is designed for use in the popular AERO Transmitter and is completely interchangeable with the Key 2040 Kit

and the Key 4080 Kit, using the same mounting bases and the same choke coils. Every amateur who has built the AERO Transmitter will appreciate the extra working range offered by this new kit.

Code 9018-KPrice \$12.00

The New AERO Choke 60



Modern circuits of high sensitivity demand the use of radio frequency chokes in certain parts of the circuit. The Aero Choke-60 is designed to have a uniform choking action over a wide range of wave lengths, including Broadcast bands and Amateur Short Wave bands as well. Many chokes employed on short waves have an unpleasant characteristic of showing so-called "holes" in the tuning range, which is present also on the broadcast band but in a minor degree. These faults are corrected in the Aero Choke-60.

New AERO Choke 248

The Aero Choke 248 is especially designed for operation in Aero Transmitter kits 2040K, 4080K and 9018K, and other circuits. Aero Choke 248 presents a high impedance or choking action over the usual amateur wave lengths. It efficiently covers the entire transmitter band up to 190 meters. It is wound with a conductor sufficiently liberal to handle transmitters up to 100 Watts.



Price \$1.50

A NEW SERVICE

We are now able to furnish complete Foundation Unit for the Aero Short Wave Receiver, the Aero Transmitter, the improved Aero-Dyne 6, the Aero 7, the Aero 4 and the Chicago Daily News 4-Tube Receiver, drilled and engraved on Westinghouse Micarta, at a very reasonable price. These fully finished panels greatly simplify construction of these circuits and are a great convenience for the home set builder. Detailed blue print and wiring diagram for each circuit included with every Foundation Unit. Write for prices and complete information.


You should be able to get any of the above Aero Coils and parts from your dealer. If he should be out of stock order direct from the factory.

AERO PRODUCTS, Inc.

Department 16

1772 Wilson Ave.

Chicago, Ill.



The NEW CHI-RAD Short Wave Coils

20-40-80 Meter Band

Designed by Chi-Rad engineers to meet the demands for an extremely efficient short wave coil. Complete with mounting, hardware and three interchangable plug-in coils to cover 20, 40 and 80 meter wave bands. These coils are noteworthy for their convenience in design, neatness in appearance and sturdiness in construction. All plugs give positive contact.

Chicago Radio Apparatus Co. 415 South Dearborn St. Chicago, III.

EVERYTHING FOR THE

HAM

(Send for Catalogue.)

NICHOLSON ELECTRIC CO.

1407 FIRST NORTH ST.

SYRACUSE, N. Y.

but little as there is neither a set rule nor a sure path.

What kind of an antenna should one use? I don't know. Certain antennas are superior under certain conditions. A person in a crowded locality surrounded by trees and large buildings will do well to get the antenna up out of all that mess; either a large antenna worked on a harmonic or a small antenna well up in the air and fed by a one-wire or two-wire r.f. line would be best. On the other hand a person in a clear and fairly high location cannot, in my opinion and experience, find one better than a small fundamental aerial which need not be very high.

As to the circuit to use in the transmitter, everyone has his pet. I don't think it makes much difference which is used if you adjust it for a steady note with fair efficiency and then set your wavelength.

efficiency and then set your wavelength.

Why set the wavelength? Because the only way to carry on dependable traffic work schedules or even plain hit-or-miss contacts is to set your wavelength. Stations will then soon know just exactly where to listen for you and will be able to find you whenever they desire.

Many station owners complain that they can't get out because they have low power. I don't think this is true to any very great extent. If moderate power is used with a fairly steady note on a wavelength which is set and if common sense is used in operation these stations have nearly the same chance of raising a distant one as has a higher power station. It is merely a case of waiting your turn and then calling the other man. Consider that 250 watts in the antenna can after all make only a little more signal at the distant receiver than is produced by 50 watts. The difference is not large as one can show by either theory or test.


The length of a call and the kind of sending are factors to be reckoned with; the hours of operation are very important. Most of us know that in the 40-meter band signals are usually loudest when it is just getting dark or just getting light at one of the circuit. With a little experimenting, and keeping records on the experiments, it is easy to find the best time for QSO with the different localities in our network of international communication.

FOR TRANSMITTING!

When your filter condensers "blow," replace with Flechthime and forget them—absolutely guaranteed to stand up. "Flechthime condensers are made for transmitting sets" and will stand up!

Complete transmitters built and installed for broadcasting or telegraph (C.W.) use, from 5 to fifty kilowatts. High grade speech amplifiers. Full line of transmitting apparatus for amateur stations.

AMATEUR RADIO SPECIALTY CO., 77 Cortlandt Street, NEW YORK CITY



Every DUDLO Coil must be O.K. in every respect

–number of turns

-no short circuits

—dimensions Complete satisfaction is assured to Dudlo customers because each individual coil is thoroughly tested and accurately checked in every way possible.

-- resistance

Dudlo coils must be up to specifications. There is no passing mark short of perfection.

-output

Here in the world's coil headquarters has been developed the most complete testing apparatus in the industry. Special methods and equipment have been developed that would be impossible with any but the largest volume.

Unlimited volume, deliveries on schedule and exact adherence to specifications make Dudlo the logical source of supply for magnet wire and windings.



DUDLO MANUFACTURING CORPORATION, FORT WAYNE, IND.

56 EARL STREET NEWARK, N. J.

160 NORTH LA SALLE STREET CHICAGO, ILL.

4153 BINGHAM AVE. ST. LOUIS, MO.



Easy to learn and easy to operate. Simply press the lever—the Vibroplex does the rest. Adjustable to any speed from 10 words per minute up. Saves the arm, prevents cramp and improves sending 50 to 100%. Over 100,000 users. No station complete without this up-to-date BUG. Can be used in majority of DX circuits without relay.

Special Radio Model

Equipped with Extra Heavy, Specially Constructed Contact Points to break high current without use of telay, Sent anywhere on receipt of price. Money order or registered mail.
Liberal allowance on old Vibroplex.
Insist on the Genuine Improved Martin Vibroplex. The Vibroplex Nameplate is YOUR protection. Order NOW!

THE VIBROPLEX CO., Inc. NEW YORK Cable Address: "VIBROPLEX" New York



ELECTION NOTICES

To all A.R.R.L. Members Residing in the Atlantic, Dakota, Delta, Midwest, Pacific (including Territory of Hawaii and Philippine Ids.), and Southeastern (including Porto Rico, the Republic of Cuba and Isle of Pines) Divisions:

- You are hereby notified that an election for an A.R.R.L. Director, for the term 1928-1929, is about to be held in each of the above Divisions, in accordance with the Constitution. Your attention is invited to Sec. 1 of Article IV of the Constitution, providing for the government of A.R.R.L. affairs by a Board of Directors; Sec. 2 of Article IV, defining their eligibility; and By-Laws 14, 15, 16, 17 and 18, providing for their nomination and election.
- The election will take place during the month of November, 1927, on ballots which will be mailed from Headquarters in the first week of that month. The ballots for each Division will list the names of all eligible candidates nominated for the position by A.R.R.L. members residing in that Division.
- Nominating petitions are hereby solicited. Ten or more A.R.R.L. members living in any Division have the privilege of nominating any member of the League in their Division as a candidate for Director. The following form for nomination is suggested:

(Place and date)

Executive Committee, A.R.R.L. Headquarters, Hartford, Conn.

Gentlemen: We, the undersigned members of the A.R.R.L. residing in the Division, hereby nominate

of as a candidate for Director from this Division for 1928-1929.

(Signatures)

The signers must be League members in good standing. The nominee must be a League member in good standing and must be without commercial radio connections. His complete name and address should be given. All such petitions must be filed at the headquarters office of the League in Hartford, Conn., by noon of the first day of November, 1927. There is no limit on the number of petitions that may be filed, but no member shall append his signature to more than one such petition.


- 4. Present Directors from these Divisions are as follows: Atlantic, Dr. Eugene C. Woodruff, State College, Pa.; Dakota, Prof. C. M. Jansky, jr., Minneapolis; Delta, Mr. Benj. F. Painter, Chattanooga; Midwest, Mr. Porter H. Quinby, St. Louis; Pacific, Mr. Allen H. Babcock, San Francisco; Southeastern, Mr. Harry F. Dobbs, Atlanta.
- This is your opportunity to put the man of your choice in office as the repre-



FALL IS HERE!



How about your supply of "A.R.R.L. Apparatus" for the coming season?



Members' Correspondence Stationery

Write your radio letters on League letter-heads—it identifies you with the biggest radio organization in the world. Lithographed on 8½ x 11 heavy bond paper. 100 sheets postpaid for 75c or 250 sheets for \$1.70. Sold to members only.

•	• • • •	HART	IOGI			•
		,	#10# 17 MAA	****	24	~
**		*****				
70						
70 square,	as make) **	***************************************		· —	-	
To remain	-5 mole)	***************************************		· #00: —	-	
To summer	at make)			- 700	-	
te sprang	man manha) - d - d - d - d - d - d - d - d - d -	er er er er er er er er			-	
To represent		andrews and an ang		- Man -		
To		error erroration	The state of the s	- Muss	•	
hart attr	O'Marris.	and the second			-	

Message Delivery Cards

Neatest, simplest way to deliver a message to a near-by town. On U. S. stamped postals 2c each. On plain cards (for Canada, etc.) 1c each postpaid.

A.R.R.L. Log Sheets

Designed by hams for hams. $8\frac{1}{2}$ x 11 bond paper, punched for standard three-ring loose-leaf binder. 125 sheets postpaid for \$1.00 or 500 for \$3.50.



Official A.R.R.L. Message Blanks

Most convenient form. Designed by the Communications Department of the A.R.R.L. Well printed on good bond paper. Size 8½ x 7¼. Put up in pads of 100 sheets. One pad postpaid for 35c or three pads for \$1.00.



American Radio Relay League 1711 Park Street Hartford, Conn.

DUO-POWER B Current Supply



\$29.50. Slightly higher west of the Rockies, Sturdily constructed and dependable in operation. Embodies all the latest improvements in B Power Unit manufacture.

Adaptable to any receiver requiring up to 180 volts at 60 mils. Easy to install. Fixed resistances insure selection of proper voltages for any set.

BOUTIN ELECTRIC COMPANY 722 So. 4th St.

Minneapolis, Minn.

A.R.R.L. Members and Service men - User agents wanted. Write for very attractive agency proposition.

For Your "B" Battery Eliminator, Ask Your Dealer for Guaranteed

Gaseous Rectifier Tubes ARE BETTER

60 Milliamperes \$4.50

400 Milliamperes With Ionizer - 300 Volts for A. Band C Eliminators 85 Milliamperes with Charts and Diagrams \$7.00

\$4.50 Manufactured by

THE Q · R · S COMPANY

Est. 1900 CHICAGO References: Dun, Bradstreet, or any bank anywhere

FREE-NEW CATALOG

DEALERS & SET BUILDERS . . . Write for our new 1928 Catalog. Its FREE. Shows latest and best nationally advertised radio equipment. Complete Kits as specified in articles in leading radio magazines now ready for shipment. No delays in filling orders. Best Prices.

Miller-Welles Co., 18 W. Kinzie St., Chicago

Learn the Code at Home With the Omnigraph



Morse and Wireless—taught at home in half usual time at trifling cost. Omnigraph Automatic Transmitter will send, on Sounder or Buzzer, unlimited messages, any speed, just as expert operator would. Adopted by U. S. Govt. and used by leading Iniversities. Colleges, Technical and Telegraph Schools throughout U. S. Send & for catalog UMNIGRAPH MFG. CO., 13M Hudson St., New York

sentative of your Division. Members are urged to take the initiative and file nominating petitions immediately.

For the Board of Directors:

K. B. WARNER, Secretary. Hartford, Conn., 3 September, 1927.

To All A.R.R.L. Members Residing in the Dominion of Canada, Newfoundland, and Labrador:

- You are hereby notified that an election for an A.R.R.L. Canadian General Manager, for the term 1928-1929, is about to be held, in accordance with the Constitution. Your attention is invited to By-Law 29, defining the policy of the League in Canada; Sec. 1 of Article IV of the Constitution, providing for the government of A.R.R.L. affairs by a Board of Directors, of which the Canadian General Manager is a member; Sec. 2 of Article IV, defining the eli-gibility of Directors; By-Laws 26 and 27, specifying the duties and authority of the Canadian General Manager; and By-Laws 23, 24, and 25, providing for his nomination and election.
- 2. The election will take place during the month of November, 1927, on ballots which will be mailed from Headquarters in the first week of that month. The ballot will list the names of all eligible candidates nominated for the position by League members residing in Canada, Newfoundland and Labrador.
- 3. Nominating petitions are hereby so-Ten or more A.R.R.L. members licited. · living in the Dominion of Canada, New-foundland or Labrador, have the privilege of nominating any Canadian member of the League as a candidate for Canadain General Manager. The following form for nomination is suggested:

(Place and date)

Executive Committee. A.R.R.L. Headquarters, Hartford, Conn.

Gentlemen:

We, the undersigned members of the A.R.R.L. residing in the Dominion of Canada, Newfoundland or Labrador, hereby

nominate

of as a candidate for A.R.R.L. Canadian General Manager for 1928-1929.


(Signatures)

The signers must be League members in good standing. The nominee must be a Canadian member of the League in good standing, and must be without commercial radio connections. His complete name and address should be given. All such petitions must be filed at the headquarters office of the League in Hartford, Conn., by noon of the first day of November, 1927.. There is no limit on the number of petitions that may be filed, but no member shall append his signature to more than one such petition.

THE SUPER SYNC

The Synchronous Rectifier That Can Be Filtered

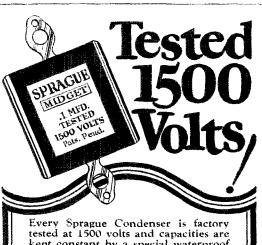
If you want your ham transmitter to rival commercial performance with the power available, we recommend crystal control with super sync plate sup-This combination gives you the ultimate in modern short wave transmission. By using such a method you obtain an output that only commercial apparatus can duplicate. Crystal control of your transmitter provided with super sync plate supply will materially reduce the



PAT. PENDING

Price Now \$55 F.O.B. St. Louis. Mo.

MARLO ELECTRIC CO., 5241 Botanical Ave., St. Louis, Mo., U.S.A.



kept constant by a special waterproof asphalt wrapper and a new process of triple impregnation.

Capacities from .00007 to .1 MFD.

The new .1 MFD, no larger than ordinary condensers of smaller capacities, is truly a con-denser revelation. Order from your dealer or send one dollar for sample, complete with mounting bushings.

SPRAGUE SPECIALTIES COMPANY Dept. T Duincy, Massachusetts





size and capacity of the

is no small item when

high power is used. The

wave is of course steady

to an unparalleled degree

and the tone beyond com-

parison. Another advan-

tage of this system is

that it can be applied to

either low or high power

words by installing a su-

per you have prepared

your station for the fu-

ture should you desire to

transmission.

increase power.

This

In other

high voltage filter.

The BANDBO


Since Crosley is licensed to manufacture under nearly all important radio patents, this combination with Crosley leadership and experience, naturally produced an amazing radio—the "Bandhox" AC model using the new B.C.A. AC tubes and working directly from electric light sacket through the Crosley Power Converter, \$65. Power Converter, \$66 extra. If you cannot locate a Crosley dealer write Dept. 18 for his name and literature.

The Crosley Radio Corporation Cincinnati, Ohio

Powei Crosley, Jr., Pres. Crosley is licensed to manufacture under patents of the Radio Crostes is incessed to manufacture of the Corporation of America and associate companies, also the Hazelttee Corporation and Latour Corporation only for Radio Amateur. Experimental and Broadcast Reception.

Prices slightly higher west of the Rockies.

PARCO TRANSMITTER



Designed to use the $7\frac{1}{12}$ watt tube and comes delivered to you completely wired and tested with full set of instructions and guaranteed to perk!

PARCO	20	Meter	Transmitter	 \$20.00
PARCO	40	Meter	Transmitter	 \$20.00
PARCO	80	Meter	Transmitter	 \$25.00
			ceiver with 3	
			's	
			iver with 1 P	
			band	
			ceiving coils,	
PARCO	5 1	Meter i	Receiver	 \$25.00

Prepaid, if money order is sent with order

PARMATER PRODUCTS CO. LANSING SNX MICHIGAN

OST Oscillating Crystals

Prices for grinding POWER crystals for the various Amateur bands as follows: 150-170 Meter band \$15.00

1-0-10 Meter band \$43.00 75-86 Meter band \$25.00 37.5-42.5 Meter band \$40.00 We will state the frequency of the crystal accurate to better than a tenth of one per-cent. All crystals guaranteed.

BROADCAST BAND

We will grind for zon a crystal accurate to plus or minus 500 cycles of zour assigned frequency for \$50.00 unmounted, or \$56.00 mounted. This crystal is our POWER type and is absolutely guaranteed. PROMPT DELIVERIES.

We krind crystals to any frequency between 40 and 10.000 kHocycles. Let us quote prices for your particular requirement.

"The Crystal Specialists" SCIENTIFIC RADIO SERVICE

P. O. Box 86 Dept. Q Mount Rainier, Maryland



HE BLUE RIDGE 7x18x1011 Mahagany or Walnut Finish

Manufacturers

Mr. A. H. K. Russell of Toronto. Ont.,

is the present Canadian General Manager.
5. This is your opportunity to put the man of your choice in office as the Canadian member of the A.R.R.L. Board. Members are urged to take the initiative and file nominating petitions immediately.

For the Board of Directors:

K. B. WARNER, Secretary. Hartford, Conn., 3 September, 1927.

Strays 🕽

Speaking of plug-in-coils, 6BWS tells us that 6BJF goes one better and uses plugin-tuning condensers.

Talking about tuned plates, did you ever try a good listen while in a restaurant. nu6BWS.

5NW says he is getting out pretty well on the yl band with his new Chevrolet.

A 160-meter crystal can be made to oscillate with the first tank circuit tuned to either 160, 80, or even 40 meters if the crystal and mounting are clean.

A pressure type of mounting is good if the pressure is not too great and it is clean. However, a mounting employing no extra pressure other than that due to the weight of the top plate will usually give a bit more output.

Be sure the crystal and mounting are clean.

nu6CMO.

9BAN sends out his QSLs in the form of a blotter. The idea, we suppose, being that after it has been completely used up, it will be necessary to QSO again in order to get another one.

For those who are desirous of making a display of their QSL cards but are prevented from doing so due to the mess tacks make of a wall, the following scheme in use at nc3XM may be of some help.

A large sheet of cardboard is hung up and paper clips fastened to it so that the cards may be held by them. In order to fasten the clips to the cardboard, it is only necessary to cut a small slit with a razor blade or knife and spread the clip so that one half of it is in front of the cardboard and the other half behind it. The cards may then be slipped under the clips, there being two provided for each card. The whole affair may be hung up like a picture or calendar if a piece of wood is tacked to the top of the cardboard.

9HF says that you can control the filament voltage on the transmitting tubes by inserting the primary of a toy transformer in series with the primary of the filament lighting transformer. If a six ohm rheostat is then shunted across the secondary of the toy transformer, the filament voltage may be controlled by varying the load on the toy transformer.

MERSH CONDENSE

A thoroughly tested product. It has been used extensively during the past six years by expert radio amateurs for filtering plate supply in their transmitting equipment, which is a very severe The Mershon Electric Condenser is even better requirement. adapted for smoothing "A" and "B" filter circuits used in conjunction with radio receivers.

Made in copper cans of four Made in copper cans of four different sizes, namely, 11½ inch, 1½ inch and 3 inch diameters. The three smaller sized cans are of the single anode type. The 3 inch can is produced in double, triple or quadruple anodes having a maximum capacity of 80 mfd. containing two 25 mfd. and two 15 mfd. units. In general the triple anode condenser is sufficient for filtering a "B" ficient for filtering a "B" climinator when using an elec-trolytic or double wave filament type rectifier. With a gaseous type rectifier. With a gaseous tube rectifier the quadruple condenser is recommended.

Of the several uses the most important are as follows:

1. Connection to any "B" eliminator for improving tone quality of reproduction.
2. For preventing "thumping" or "motor-boating" of "B"

eliminators,



3. As the basis unit of capacity in building a super "B" eliminator.

4. For constructing an and "B" power unit.5. For "smoothing" the For "smoothing" the plate supply current for amateur transmitters.

6. For greatly prolonging the useful life of ordinary dry cell "B" batteries.

7. For protecting receiving sets from punctured parts or insulation breakdowns when using "B" eliminators.

8. Mershon Electric Condensers

may be connected in series, to withstand higher voltages at lower capacity, or in parallel, for larger capacity. 9. For eliminating A.C. "hum."

10. Acts as a reservoir to store

energy.
11. To take the "ripple" out of a D.C. Motor-generator.

It is self-healing. If the dielectric should be broken down by accidental over-voltage, a re-application of direct current will shortly restore it. Economically this is of great importance, as when other forms of condensers are punctured, they are useless Send for descriptive folder. and must be thrown away. charts, etc.



CORPORATION

Medford Hillside, Mass.

Smooth Control

for

POWER CIRCUITS



CENTRALAB 4th Terminal Potentiometer is the new heat-proof, warp-proof Power Potentiometer with an added variable contact arm which is adjustable behind added variable contact arm which is adjustable behind panel. Provides two variable vidtage taps on the same resistor. Resistance values of 175 and 250 ohms are suitable for "A-B-C" lower circuits. The 2,000 ohm units will give two variable "C" blases in "B" power and power pack circuits. Two of the 5,000 ohm units in series across the output of a "B" power circuit will provide four variable voltage raps and give inst possible voltage regulation. All Centralab Fourth Terminal Potentioneters are wound with Nichrome wire on a metal sirip insulated with asbestos. They will safely dissipate a continuous current load of 35 waits or more and give voustant, smooth and reliable voltage regulation.

These are variable resistors that you simply can't burn out in any ordinary radio circuits.

175. 250 ohms-\$2.00; 2.000. 3.000, 5.000 ohms-\$2.25

At your dealer's or C. O. D. There is a Centralab Resistance for every Radio Purpose. Send for Circuit literature.

CENTRAL RADIO LABORATORIES 20 Keefe Ave Milwaukee, Wis.

BECOME A RADIO OPERATOR

See the World. Earn a Good Income Duties Light and Fascinating.

LEARN IN THE SECOND PORT U.S.A.

Radio Inspector located here. New Orleans supplies operators for the various Gulf ports. Most logical location in the U.S.A. to come in for training. Fractically 100% of radio operators graduating on the Gulf during the past five scars trained by MR. CLEMMONS. Supervisor of Instruction. All graduates secure positions.

Member of the A.R.R.L. - Call "5 G R"

Lay and Night Classes—Enroll anytime—Write for circular,

GULF RADIO SCHOOL

844 Howard Ave.

New Orleans, La.



Quality Fixed Electrical Condensers

Fast Hi-Test extra-capacity Condensers for all purposes meet all tests, High Insulation resistance. One-piece die-press, steel housing impervious to elimatic changes, Laboratory treatment—moisture content redependable service. Millions in use since pitch and the content redependable service. Assures dependable serve.

Fit all units.

Write for free attractive booklet.

JOHN E. FAST & CO., 3982 Barry Ave., Dept. H. Chicago, U.S.A.


Ensett Radio Laboratory Products are Quality Built for Transmission and Reception. We supply Transmirrers for Radiophone or C. W. Receivers of the Three to Eight Tube Designs with Wavelength Range from 15 to 210 Aleters. Our Speech Ampliflers are sumplied for Direct or Remote Control, We also make and supply. Wavemeters, Inductances, Choke Volts, etc., Distributors for Nationally known Microphones, Transformers, Plate Reactors. Motor Generators, etc. We Build to order using your parts if destred, Prices on Application. Ensail Radio Laboratory, 1208 Grandview Ave., Warren, Ohio Amateur, Broadcast, Marcu. Warren, Ohio Amateur, Broadcast, Marcu.

A 100-Watt Test Oscillator

(Continued from Page 43)

Auxiliary Power


Where alternating current is not available a motor-generator must be used. This



A HIGH-POWER TRANSMITTING CONDENSER COMPARED WITH A MIDGET RECEIVING CONDENSER. THE STEEL SCALE IS ONE FOOT LONG.

may be of amateur interest also as it has been made up in compact form for portability and therefore a photograph of it is shown.


The control switches and starting box are on one of the slanting panels, while the



THE 60-CYCLE TEST SET
THIS SET IS USED TO TEST BREAKDOWN VOLTAGES OF CONDENSERS. THE CONNECTIONS CAN BE UNDERSTOOD FROM THE PHOTOGRAPH. THE CONDENSER BEING TESTED IN OIL IS A NEW HIGH-POWER TRANSMITTING TYPE.

other panel carries the field rheostats. This motor-generator set is also used to supply 60-cycle power for the high voltage transformers shown in one of the photographs.


The cost of the test set, including the M. G. set, was about \$2,000. Being fairly portable it has been used for odd jobs of every description which has meant a saving over the usual delays of sending things to a laboratory. Its cost, measured in service, is therefore nominal.







TRANSMITTING INDUCTANCES -



TUNED PLATE TUNED GRIO



SO WATT SOCKET

WAVEMETERS


SHORT WAVE



TRANSMITTING ::

RECEIVING REL





INDUCTANCES


Ultra construction embodies flatwise wound copper nickel plated ribbon mounted on high insulating glass spacers. Three clips furnished with each unit. The last word in Transmitting Inductances. Prices on application.



RECEIVING COILS

These were the first short wave coils made for the Amateur and are now a part of the receiving equipment in every well known amateur station throughout the world. Wavelength range 15 to 100 meters with .0001 mfd. condenser. Kit includes six coils with base mounting. Price \$6.00.





TRANSMITTING KITS

Tuned Plate Tuned Grid (pictured), Hartley, M. O. P. A. and Beginner's Transmitter are all noted for their peerless construction and fine performing qualities. We have a transmitter that will fill your need. Prices on application.



UX-852

TUBE HOLDER

For the new S. W. Xmitting tube. Holds tube absolutely rigid. Connections for grid and plate leads. Provisions for mounting grid and plate condensers. Insures direct leads in the transmitter. Price \$2.50.

REL owns and operates experimental Station NU2XV on 15.1, 30.2, and 60.4 meters

Radio Engineering Laboratories

100 Wilbur Avenue, Long Island City, N. Y.



REL CHOKE COIL



DE FOREST "H" TUBE HOLDER




SO WATT COUPLED HARTLEY



11% 852 TUBE HOLDER



SPECIAL SHORT WAVE COIL KIT





PACENT **DUO-LATERAL** COILS

PACENT Duo-Lateral Inductance Coils are specially de-

signed for laboratories, engineers, experimenters, as well as for special circuits.

We are "Headquarters" for Duo-Lateral Coils and carry a complete line of all standard turn ratios.

Write for information and prices.

Pacent Electric Corp., 91 Seventh Ave., N.Y. City

SEND AND RECEIVE nine Terminal Cam switches in case British) type SES 42 for \$1,25; Marconi hand driven C. W. Magcito generators, 2500 rmp, 1500 voits D. C. 12 millamps for \$8.50; United States Navy iong wave receiver type C.F.83 range 1000 to 10,000 meters, maker DeForest, slightly used condition, price \$27.50; Edison Storage Batteries, 10 voits, 8 twin cells in case, type L-4 price \$5.00. Largest stock Government Radio Transmitting and Receiving material in U. S. Send 2c stamp for our new and lates reduced price list.

WEIL'S CURIOSITY SHOP, 20 South 2nd St., Philadelphia, Pa.

The Radio Tool Set contains circle cutter, scriber, drills, taps, reamer, countersink and instructions. Buy this bargain now.

WINGRA TOOL CO., Dept. F, Box 626, Madison, Wis.

Financial Statement

Y order of the Board of Directors the following statement of the income and disbursements of the American Radio Relay League for the second quarter of 1927 is published for the information of the membership.

K. B. WARNER, Secretary.

STATEMENT OF REVENUE AND EXPENSES FOR THE THREE MONTHS ENDED JUNE 30, 1927.

REVENUE

Advertising sales, QST	\$14,090.49	
Advertising sales, Handbook	2.015.00	
Newsdealer sales	10,758.67	
Handbook sales	4,402.22	
Newspaper syndicate sales	167.00	
Dues and subscriptions	7,491.60	
Back numbers, etc	382.78	
Emblems	240.56	
Interest earned, bank deposits	301.38	
Cash discounts earned	328.93	
Bad debts recovered	. 5 7.8 8	\$40,285.9

Deduct

Returns and allowances \$5,714.63 Less portion charged to reserve		
	8,874.58 308.08	
Exchange and collection charges	9.56	4,187.1
TTO .		MONAGE CAMPTER

EXPENSES

Net Revenue

Publication expenses, QST	11,545.82	
Publication expenses, Handbook	3.858.31	
Salaries	18 614 15	
Newspaper syndicate expenses		
Forwarding expenses		
Telegraph, telephone and postage	927.36	
Office supplies and general ex-		
penses	1,587.90	
	1,001.00	
Legal expenses—amateur radio		
defense	712.70	
Rent, light and heat	933.25	
Traveling expenses	1.524.62	
Depreciation of furniture and	.,	
	225.06	
equipment		
Bad debts written off	191.91	
Communications Dept. field ex-		
penses	57.67	
grand and a second a second and		
Total Expenses		25 226
Total Dapenses		90,000

6.82 211.97

36,048.79

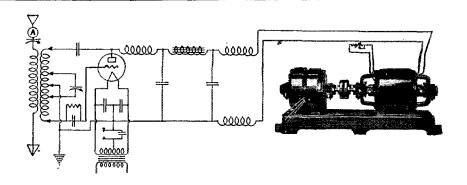
Net Gain from Operations

Strays V

In case you have overlooked the Experimenter's Section report, it will pay you to take careful look at the information given on the proper design of radio frequency choke coils that appears therein.

Those of you who have stripped the threads of the lock nut on the Cardwell condenser rotor assembly, can obtain new ones from the factory for a dime each.

How many of you have tried cutting towel bars with a hack saw and plenty of turpentine? Feels like work, doesn't it? Here's a suggestion from 1AQI. File a small nick in the bar and grasping it firmly in both hands, give it a sudden snap. Do it as though you didn't care whether the darn thing likes it or not and nine times out of ten, it will break right at the nick. Then pray that yours isn't the tenth time.



This is Item #26 used as a Plate Power Supply for a 204-A Tube.

Bulletin 237 lists over 300 other Generators, Motor-Generators and Dynamotors for Radio purpose. If you haven't your copy, write for it today!

ELECTRIC SPECIALTY COMPANY Mark "ESCO" Trade

522 South Street

Stamford, Conn., U. S. A.


Manufacturers of Motors, Generators, Motor-Generators

Dynamotors and Rotary Converters, for Radio and Other Purposes

You can now have Weston performance in matched instruments

If you are using three or more instruments on your transmitter for filament voltage, plate current and plate voltage indications, it is always desirable that these panel meters should match in size, appearance and performance.

Weston now has a complete line of radio panel instruments for all transmission and reception uses. Whether you are operating D. C. or A. C., high voltage or low voltage, you can secure a matched set of Weston instruments that will exactly meet your requirements. Moreover, these small panel instruments are moderately priced and there is no reason why you should not have the complete Weston equipment you have always wanted. No other meters can compare with them in electrical design and performance, and their use to the amateur increases in value with the rapid developments towards fow wave length reception.

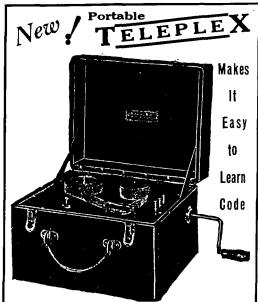


WESTON ELECTRICAL INSTRUMENT CORPORATION 158 Weston Avenue Newark, N. J.



STANDARD THE WORLD OVER

Pioneers since 1888



Morse or Continental. Eliminates months of tiresome practice. Sends messages. radiograms, etc.—5 to 80 words per minute. Sends five times as many words with one tape as any other instrument, and six are furnished. The only instrument that REPRODUCES actual sending of expert operators. Portable, Handy. Efficient. Satisfied users everywhere. Used by U. S. Navy. Fully guaranteed. Write for FREE Literature. A postcard will do.

Dealers Wanted

Dealers Wanted

TELEPLEX CO. 76 Cortlandt St.,

New York

Precise No. 800-801 PUSH - PULL **AUDIO TRANSFORMERS**

List \$11.00 Per Pair SPECIAL 3.75 Per Pair

NEW IN ORIGINAL FACTORY CARTONS American Sales Co., 21 Warren St., N. Y. C.

A REVOLUTION

In amateur rectifier practice. The new high impedance, high voltage transmitting tubes work beyond the limits of present rectifiers, render them obsolete. We offer a rectifier that will meet your highest expectations and any transmitting load—from a 199 or a 210 to a bank of 2014As—the Mercury Arc. Your rectifier problems solved.

RECTIFIER ENGINEERING SERVICE ., 4837 Rockwood Road, Cleve Radio 8MI. Cleveland, Ohio



Genuine Bakelite Panels

3-16" Thick, Color Black

38x43" reg. price \$29.00, Special at \$9.85 per panel 30x38" reg. price \$21.00, Special at \$7.25 per panel

American Sales Co., 21 Warren St., N. Y. C.

CALLS HEARD

(Continued from Page 45)

9cv 9cya 9dah 9day 9dcg 9dga 9dit 9dmi 9dng 9dpj 9dpw 9dqe 9dr 9dul 9eag 9eas 9eav 9efo 9egh 9ei 9ek 9eld 9ell 9ep 9hp 9kg 9ln 9lv 9mz 9pd 9vz 9wr 9za naa nao wiz wuby wyz xc6l nc-lak nc-lar nc-lbi nc-lbr naa haa wiz wuby wz ken ne-ste oa-3lg oa-3xo oa-5bg oa-5hg oa-7cw oa-7gh oa-7pf oz-2ae oz-3ai oz-3aj oz-3ar oz-4aa oz-4ae oz-4ar.

H. & W. Hazeldene, 31 King St., Canterbury, Kent, England

(Heard during April) (20 meters)

laba laep lahi laga lauk lawe lbeb lbdi lcdp lcfo lcra lia lio lnf lzl 2aer 2akl 2alm 2anm 2apa 2atk 2awx 2ays 2bsc 2bur 2bwr 2cjd 2cla 2ctq 2nm 20x 2wc 3ade 3akw 3bgg 3di 4dv 4jm 4tv 5acl 5mi 5uk 6bzm 6ckv 8aks 8aul 8bde 8bes 8cdf 8cli 8dan 8drj 8kc 9anz 9bqq 9cbt 9cn 9cxx 9ef 9emb nc-lac nc-3gg nc-3mp nc-9al sb-lac sb-lad sb-lak sb-law sc-2ar sc-2as sc-3ag fo-a4e fo-a5x af-1b ai-2kt np-4je.

(40 meters) laao labt labz ladm laff lafn lagn lahr lajf lajx lair lapv lasa lasy latx laur lavf laxx layi lbbc lbcg lbcr lbdb lbcz lbhm lbir lbke lblf lbqm lbxx lcjc lcmx lda lhe lic lid lik llc llu llx lmv Inl Inz 1qi 1rf 1rr Isz 1ud 1vw 1xaw 2abp 2aes 2ags ahf 2ahm 2aiz 2akj 2amp 2aqw 2atk 2awq 2awx 2bag 2bbx 2bem 2bir 2bxu 2cep 2cs 2cst 2cuq 2cuz 2md 2pv 2rs 2tf 2ty 2uf 2uk 2vd 2vh 2wj 2wr 3acm 3afw 3bwt 3ce 3dw 3hg 3pf 3mv 3wj 4bl 4db 4fv 4gl 4jp 4lk 4mi 4ok 4oy 4rn 4si 4wo 5jd 5kc 5mx 5oa 5uk 8aef 8ahd 8aj 8baj 8bau 8bfp 8bjb 8box 8ccs 8civ 8cln 8cpf 8dai 8dbe 8dcm 8jq 8vx 8vz 9adk 9ahq 9be 9bhx 9crj 9ctg 9cyw 9dah 9dpj 9ox nc-1ad nc-1br nc-1dm nc-2bg nc-2bh nc-8azs wuby.

F. Pemberton, 115 Cambridge Road, Wimbledon, London, S.W. 20, England

(Heard on 20 meters during May and June) 6agq 5wz 6agr 6azs 6dfe 6tx 6vz 6zat 7ek 9acl 9bqq 9cei 9cfn 9cn 9ein nc-1ap nc-1br nc-2be nc-3bt nc-5au nd-hik np-4je np-4sa nr-lur nr-cto oa-3bq oa-3xa oa-4bd oa-4rb oa-5bw af-1b ai-2kt fo-a4f fo-a5x su-2ak glky x-cr10.

(Heard on 33 and 45 meters during May and June) 5abk 5ame 5di 5kc 5zai 5mi 6am 6bhz 6ctx 7ek 9bqy 9cvy 9dod 9efo 9ell 9vo nc-1bh nc-2br nm-1j nn-m3y np-4bm np-ck4 nq-2cf nr-2fg nr-2gph sa-cbs sv-ayre sv-1xc oa-2yi oa-7cw oa-7hl oa-7pf oz-2ae oz-3ar oz-4aa oz-4ac oz-4ae oz-4ar age ardi oik x-cbz

R. A. Rowden, 12 Pennsylvania Road, Exeter, England

(Heard during May and June)

Heard during May and June)

1 adm laee laep lajm lakm lanz Iaoh lapr laqa

1 asu laur lavj law lawm laxx lazd lbat lben lbeb

1 bed lbez lbgq lbhm lbhs lbvr lbyv lbyx lchb lefr

1 lemf lepe ldf lfn lge lgh lie lmr lnq lnx lqc lry

1 lsz lvc lxm lxv lzd 2aap 2abf 2abp 2adl 2afb 2agn

2 ags 2 agu 2 ahb 2 aib 2 alp 2 alw 2 amf 2 amj 2 ang

2 anm 2 aoj 2 aqw 2 arb 2 ard 2 ase 2 ase 2 akt 2 avb 2 avk

2 avr 2 avw 2 azk 2 bad 2 ber 2 bow 2 bxu 2 ch 2 cmg

2 cwm 2 czr 2 ali 2 em 2 fa 2 fs 2 gx 2 hv 2 ie 2 iz 2 je 2 jn

2 cm 2 or 2 cx 2 nv 2 nv 2 nv 2 sg 2 nv 2 asil 3 avd 3 gx 3 gra 2nm 2or 2ox 2pv 2qp 2qs 2sg 2uo 3adi 3aed 3ag 3agc 2nm 2or 2ox 2pv 2qp 2qs 2sg 2uo 3au 3aeu 3ag 3agc 3agr 3ahl 3aic 3akw 3bco 3bgg 3bqj 3bqz 3bbyj 3bwt 3cbt 3cjn 3ckj 3cp 3cc 3ep 3gp 3iu 3nc 3ow 3ph 3rd 3sg 3sh 3su 3sz 8tf 3tu 3wc 3wf 4aah 4aar 4af 4bj 4ce 4cj 4db 4fa 4fu 4fv 4fx 4fy 4gl 4bz 4if 4io 4iz 4km 4lk 4ll 4nf 4ok 4oy 4pf 4px 4qb 4qq 4rn 4rr 4tc 4to 4tu 4vh 4we 4xe 5ae 5agq 5ahm 5ame 5aqf 5aqu 5ax 5bf 5by 5di 5df 5dx 5he 5mx 5qi 5ql 5uk 5wz 5zai 6azs 6bux 6bxi 6bzf 6dfe 6hm 6tx 6vz 6zat 7ek 7xf 8acz 8adg 8agg 8aj 8alu 8aly 8aro 8arx 8asf Rauq 8avd 8avk 8avl 8ayo 8bay 8bet 8bep 8bno 8bnz 8bok 8bou 8box 8bqp 8brc 8brd 8bsu 8bt 8bun 8bxa 8ccq 8ccs 8cck 8cfl 8cis 8ckc 8clp 8cnh 8cwb 8cxh 8dcm 8dhx 8diq 8djp 8dkx 8dld 8dsy 8cw 8iq 8kc 8kf 8li 8qb 8sf 8vj 8vx 8wt 9aat 9abs 9abz 9acl 9ad 9adg 9afx 9ahk 9aic 9anz 9ara 9auu 9axb 9bdt 9beq 9bht 9bmw 9bpb 9bxi 9cei 9cet 9cfn 9cmj 9cn 9cnc 9crj 9ctu 9cvn 9db 9dck 9ddz 9des 9dkc 9dng 9dud 9dws 9cag 9cas 9ebp 9cf 9cfh 9eld 9ell 9hp 9ow 9sj 9wr nc-lad nc-lar nc-lbr nc-2be nc-2cg nc-3bt nc-3ct nc-3fc nc-3jm nc-3nv nc-9al nc-9bz nm-lj nm-ln nm-9a nr-2fg nr-cto ns-1fmh nj-2pz np-4jg nq-2fg nn-lnic nz-ez5 oa-2ds oa-4bd oa-5bw oa-5sh oa-7cs



"Braidite"

To make a soldered connection, it is not necessary with Braidite, to strip back the insulation. braid is simply pushed back while the soldering is done and then replaced, thus making the neatest possible connection. Made in red. green, yellow, brown and black. Send for sample carton, 25 ft, 30c,

Radio's Best Wire "From the Ground Up"

No chain is stronger than its weak-est link. That's why the wire you use in your radio set or the wire that is used in the set you buy, is an important factor. Why take a chance, when for the same price and in many cases less, you can have the best by specifying "Corwiro" radio wires. Their superior merits and all-around efficiency have been proven by amateurs, experts and radio receiving set manufacturers everywhere.

The next time you need wire for any radio purpose, ask your dealer for "Corwice." If he can't supply you, write us direct.

Write for Free Copy of Booklet on Radio Wires and their uses

"Corwico" Products Antenna Wire (Solid, Stranded and Braided) Complete Aerial Kits Magnet Wire Battery Cable Battery Caule
Bus Bar Wire
Hook-Up Wire
Lead-in Wire Annunciator Wire Loop Aerial Wire Litz Wire Flexible Wire

CORNISH WIRE CO., 30 Church Street, New York

rost-radio frost-radio

FROST-RADIO

FROST-RADIO FROST-RADIO

FROST-RADIO FROST-RADIO FROST-RADIO FROST-RADIO FROST-FROST-RADIO

DE LUXE APPARATUS



FROST-RADIO

FROST DE LUXE VARIABLE HIGH RESISTANCES

Have continuously variable resistance adjustment liquid-like smoothness. The unique Frost roller contact arm eliminates friction and reveals wear no

tests of more than a million revolutions. Highly polished Bakelite sheli, transparent Bakelite cover, hand-buffed nickel plated metal parts. Two or three terminal type, less switch, \$1.75. With switch, \$2.10. Your dealer has them—see him today.

HERBERT H. FROST, Inc. MAIN OFFICE and FACTORY ELKHART, IND.

<u>rost-radio</u> frost-radio frost-hadio frost-radio frost-radio frost-radio frost-

Philadelphia St. Paul Fittsburgh New Orleans Washington, D. C. Los Angeles

Buenos Aires

MATHEMATICS orResults-Which?

You can't get away from "variables" in the radio power unit. Line voltage fluctuations, changes in receiver tubes, differences in rectifier changes in receiver tubes, differences in rectiner tubes, lowered rectifier output with age, unequal drain for different yet inter-related circuits—well, there are many "variables" present for which you must compensate with suitable resistance values. Of course, if you prefer to work the slide rule, by all means get the fun out of figuring resistance values. And don't forget to change the resistors

from time to time to compensate for changing conditions.

But if you are seeking the best results with the least trouble, then use variable resistors to take care of all "variables." And when you say variable resistor that means

CLAR

CAUTION! Strenuous efforts are being made to imitate CLARO-STAT. Look for the name stamped on every genuine unit.

AMERICAN MECHANICAL LABS.,

INC. Members R. M. A. 285 North 6th St. Brooklyn, N. Y.



FROST-RADIO FROST-RADIO FROST-RADIO FROST-RADIO FROST-



GRIDLEAKS

15,000 ohm, tapped at 5,000 and 10,000 ohms with 85 watt capacity Price, \$1.50 20,000 ohms, 85 watts for UX852......1.50 Postpaid

UX210 TRANSFORMERS

200 Watt Size-Plate winding for full wave rectification, supplying 1100 volts with center tap at 550 volts. Has two 7.5 volt center tapped filament windings for UX210 and UX216 B tubes. Wgt. 14 lbs. Price \$12.50

100 Watt Size—Plate winding supplying 750 volts for bridge rectification. No center tap. Has two center tapped 7.5 volt filament windings for UX210 and UX216 B tubes, Wgt, 11 lbs. Price \$9.50

Filter Chokes

50 henry 100 milliampere filter choke, 4lbs. \$5.50 100 henry 50 milliampere filter choke, 4lbs. \$5.00

10,000 Volt Condensers

RCA-UC1846 Double Tank Cond., 3 lbs., \$1.00 RCA-UCI803 Single Tank Cond., 2 lbs., .50 Add for Postage

UTILITY RADIO CO.

80 LESLIE STREET EAST ORANGE, N. J.

Model "N" Vario Denser WhyExperiment with Fixed Condensers?

Accurate Grid Condenser values for short wave work is vital, X-L Vario Densers adjust perfectly to balance out oscillation. Install a 6-5 Vario Denser in your detector grid cruit, reduce capacity and increase resistance for 100°, results.

MODEL "N"—Micrometer adjustment easily made, assures exact oscillation control in all tuned radio frequency circuits. Neutradyne, Roberts 2-tube. Browning-brake. Silver's Knockott. Capacity range 1.8 to 20 Mtd. Price \$1.00.

MODEL "G"-Obtains the proper grid capacity on Cockaday circuits,

whiter and intermediate frequency tuning in super-heterodyne and postfive grid bias in all sets. Capacity range, Model G-1.00002 to 0001 Mfd. Model G-5.0001 to .0005 Mfd. Model G-10.0003 to 001 Mfd. Price each with grid clips \$1.50.

X.L PUSH POST-Push it down with your thumb, insert wire, remove pressure, wire is firmly held. Vibrations will not loosen, releases instantly. Price each 15c.

Also in strips of 7 on black panel marked in white. Price \$1.50.

FREE New, up-to-date book of wiring diagrams showing use of N-L units in the new LOFTIN-WHITE constant coupled radio requency circuit, and in other popular hook-ups, Write today.

X-L RADIO LABORATORIES, 2428 No. Lincoln Ave., Chicago, III.



0a-7cw 0a-7dx 0z-2ae oz-2bg 0z-3ar 0z-3ap 0z-4aa 0z-4ac 0z-4av 0z-viw sa-cb8 sa-hd4 sb-1ad sb-1ck sb-1ib sb-2ab sb-2ar sb-2as sc-3ag ss-2bn sv-ayre lo-a6n lq-pm op-lau ai-2kw ntt arex.

ef-RO91, C. Conte, 24 Allee du Rocher, Clichy s/Bois, France

laba lacm lafa lagg laiq laqi larc lasi latr lanz lavi lawe lawm laxx lazd lbat lbbc lbbl lbdq lbed lbge lbgq lbhs lbms lboq lbql lbvl lbyx lbzq lcbh leje lejh lck lcmf lenz lez ldm lfl lie lkh lkk lkl liv lmr lql lpa lpm lrp lry ltd ltt lxl lxv lzq lmv lvw lbzd 2aal 2aby 2abz 2adl 2ael 2agn 2agp 2aih Shva Scab Scbl Scjn Sex Sec Smb 3no Spf Spl Spr 3cq 3sh 3sz 3wf 3wj 3ld 3sw 4aar 4aay 4ab 4af 4br 4ck 4cl 4do 4ei 4fa 4fv 4gf 4gi 4hx 4ig 4ll 4mu 4ns 4oc 4oe 4ok 4on 4pi 4qb 4mm 4m 4sa 4si 4ux 4wj 4wo 4we 5ala 5ajk 5avc 5di 5dl 5ek 5jd 5kr 5mx 5nl 5uk Sux 5wo 5zav 8adh 8aju 8ako 8akv 8alr 8alu 8anz 8aqh 8asf 8aul 8bce 8bhz 8bjb 8bkc 8bki 8bkm 8dlp 8hm 8bnh 8bni 8bog 8bno 8box 8brc 8brf 8bsr 8bth Sbuj 8bwa 5bwz 3bx 8bxr 8byn 8ccq 8ccs 8ced 8cfw 8chf 8chk 8chp 8ckc 8cpc 8cpk 8cpw 8cqs 8cro 8cxd 8dbm 8dcm 8dch 8dep 8dgl 8dhx 8dpa 8drf 8ig 8li Sit Nog Spl Svj Swk Szze Sdrj Sazg Sdsk Sabr Samo Saeb Sbaz Sbfy Sbhi Sbld Semj Semv Semg Serj Sdba Sdds Sdeb Sdel Seds Sek Seky Seld Sez Sefo Sfo Skd Smh Sra Svq Swj Szk Ssa Sddy nc-lbi nc-lar nq-Zef nq-2eu nn-1nic nf-bat nr-eto.

su-IBR-2AK-J. C. & L. A. Primavesi, Casilla de Correo, 37, Montevideo, Uruguay

(20 meters)

iabz lakz lajm lbeb lbdi ldl luw lzz 2ahm 2amj 2aol 2apa 2bg 2tp 5wz 6zat 8adg 8ahc 8bag 8ben 8box 8dkl 8dme 8zz 8zg 9ara 9bjp 9cvy 9db 9ek eb-4au em-smuk of-8cl ef-8ct ef-8ft eg-6mu nc-lar ne-2al ne-3es se-3ag sb-1ad.

(40 meters)

1aur 1vc 2ahm 2amj 2apd 2bir 2crb 2qf 2xai 3hg 4iz 5aka 6am 6wt 7df 8dei 8dpa 8gz 9cxc ac-8hb aj-1sm cb-4ac eb-4au eb-4ax eb-4ck eb-4ww eb-n38 cd-7zm ai-2bg ee-ear6 ee-ear2k ef-8ca ef-8cl ef-8ce ef-8fk cf-8ft ef-8jf ef-8jj ef-8fj ef-8fiz ef-8gr ef-8ku ef-8lgm ef-8nn ef-8pc cf-8sm ef-8yor eg-5ls eg-5uw eg-5xy eg-6mu eh-9xd ei-lau ei-lay ci-lce ei-lcr ei-lcu ei-lgw cg-bmt en-sya et-lau et-lau gri-luc el-luc el-luc el-luc el-luc el-luc el-luc ek-duc ek-duh el-luc es-luc el-luc e nq-8kp nj-2pz nr-cto nr-2fg nf-bat.

su-1FB, C. E. Juele, La Paz. Colonia, R.O. del Uruguay

(March to June) (20 meters)

tabu 1bhs 1ahv 1aba 1bux 1ajm 1cmc 1byv 1fd 2ctq Zahm Zanm 2amj 2ch 2ic 3bms 4wh 4wc 4xc 4io 5ajs 6bjl 8abc 8kc 8abc 8aly 8bau 6bxl 8box 8aj 9cin 9ek 9es 9aqo 6bpg nc-3gg eb-4au eb-4uu ef-8jj ef-8ix eg-2it eg-5ls

(40 meters)

lyb imv ledp lke lzk lawm llu laur iii 2amj lsz llw lekp lhj 2agn 2md 2tp 2ajv 2qu 2ags 2gk 2akz 2bir 2mf 2atx 3ahl 4jd 5aop 4km 5akh 6ge 6vc 6bbc 6cdw 6am 6bil 6zat 6aod 6bbv 6big 6wt 6chl 7df 8bao 8adk 8rd 8cai 8cln 8box 8gz 8dei 8afq 9vz 9bhz 9bat 9xi nc-4fv nc-2be nc-2fo nr-2fg ng-2aav na-9bq nn-inic nm-1j oz-ifb oz-4ao oz-2bg oz-ifq oz-4aa oz-laf oa-7hl oa-2yi oa-7cw oa-3bd op-iau ea-gp ek-4uah ek-4dha ek-4uu ek-4abg ek-4abf em-smuk



Western Electric V.T. 2 Tubes, Rated at 5 Watts

Fine for C. W. and Phone transmitting also Power Amplifying tube. Filament 712 Volts. Normal Plate voltage, 350 volts.

Oxide coated filament of pure platinum. New and standard base. SPECIAL at \$4.50 Ea.

AMERICAN SALES CO.

21 WARREN ST., NEW YORK CITY





New York's Headquarters For Transmitting Apparatus

Full line of Acme -- Thordarson--Jewell Flechtheim -- General Radio -- Signal -- Bradley CDECIAI C

SPECIALS	
Faradon U.C. 1803 Condenser cap. .00002510,000 volts Dubilier Mica Condenser .002 cap.	45c
	1.95
General Electric 5000 ohm Grid Leak-center tapped	1.50
Cardwell Condensers double spaced	
for transmitting Genuine Bakelite Panel 10x14x4	2.95
Teco-50 Watt Socket	1.50 1.45
R.C.AU.V. 712 A-F transformer	2.45
R.C.A,U.V. 1716 Super Het. ,.	1.45
R.C.A.— U.V. 1714 R-F ,, Como 30 K.C	1.4 5 1.85
Como Push pull Trans. (set)	2.45
Erla ,, ,,	2.45
Bristol 50 Henry Choke Dubilier 4 mfd, filter Cond. 1500v test	2.45 2.75
H neycomb Coils, unmounted, all sizes in stock a	t 1/2 price

MAIL ORDERS FILLED SAME DAY 10% Must Accompany All Orders

KNICKERBOCKER 4

THE WONDER SET 2-DIAL KARAS EQUAMATIC 5 Tube Receiver

These two famous receivers as well as scores of other well known sets owe no small part of their marvelous performance to the use Karas Conof Karas Parts. Transformers, densers. Filters. Coils and Dials are the perfected products of a factory which has been building precision electrical apparatus for more than a third of a century. Write today for complete catalog of all Karas Parts, and details of the Knicker-bocker 4 and the 2-dial Karas Equamatic.

KARAS ELECTRIC COMPANY 4030-J North Rockwell St., Chicago





Practical, Economical AC Operation ---With the New A C Tubes

-and Dongan Low



Voltage Transformer

Low Voltage Transformer for

UX 226 and UY 227 Tubes. \$8 List.

complete electrical operation get Power Trans-(list former and Double Choke (list \$15) for use with A B C 250-400 m.a. rectiner tube.

You can replace the A battery and charger with the ideal current supply by using the new UX 226 amplifier tunes and the UY 227 detector tune—and the Dongan A C Powet Transformer.

No. 4586 A.C. Power Transformer is designed to function also with UX 171 power amplifier tube; No. 4587 with UX 210 power amplifier ruhe

few slight changes are outred to operate your set with this ideal A C current supply.

Order from your dealer—or send check or noney order to factory

Dongan Electric Manufacturing Co. 2999-3001 Franklin St., Detroit, Mich. TRANSFORMERS OF MERIT FOR FIFTEEN YEARS

Set Builders!

Re first to build the new Magnaformer 9-8 Circuit Commander-in-Chief of



RADIART LABORATORIES COMPANY
19 S. La Salle Street Dept.97 Chicago (0-6/6/6/5/5/6/6/6/6/6/6/

SHORT WAVE EOUIPMENT

Transmitting and Receiving

SEND FOR LIST

KLAUS RADIO & ELECTRIC CO. EUREKA, ILLINOIS

em-smuy cl-1se el-latw el-nif el-lata es-2nm es-2co es loo es-2nd eg-5uw eg-2to eh-9xd fm-8jo er-5aa ee-ear6 ee-ear28 en-oga ei-lgw ei-luu ei-ler ei-imt ei-ino ei-lay ei-1rm ardi eb-n38 eb-4ww eb-4ax eb-4ac eb-4ar eb-4xx eb-4ck eb-4au ef-8sm ef-8yor ef-8nn ef-8jj ef-8gi ef-8nox ef-8jf ef-8tis ef-8eo ef-8ix ef-8ec ef-8ft ef-8ax ef-8xo ef-8xuv ocye ep-lae ep-3fz fo-a6r fo-a3x fo-a6n fo-a3m fo-4az fo-a4l ac-lers ac-8dro ac-8em ac-8flo ac-2ff ac-8hb ac-xny ac-x2nr aj-1sm aj-jkob aj-1sk aj-ifm aj-jkzb aj-jrre ss-2bn oc-8xz.

ei-1ER. Mario Santangeli, S. Eufemia No. 19, Milano, Italy

(June and July)

lang lanz latv lazd lazn lbat lbgc lpo lql 2amh 2aol 2avw 2az 2hdj 2crb 2cw 2tp 3mz 3ql 3sh 4dx 4hx 4rn 5aqf 8adg 8adh saj 8bav 8crp 8css 8cxd 8dia 8uk 8gj 9uu af-lb nc-ldq nc-3bt oa-7cw oz-2al oz-2ga sb-lax sh-lbr 8b-2ar sh-2ax sc-3ar wnp Oic.

oa-3HL, A. T. Hutchings. Callawadda, Victoria. Australia

(Heard from May 1 to June 30)

laao ladm laga lamu lfs lagh lvc 2ahm 2apd 2cjx 2crb 2crr 2fg 3fz 4fu 5adz 5aut 5aqf 5cb 5jd 5ok 5ql 6aak 6adn 6ajm 6ala 6akw 6xam 6abg 6azs 6acb 6bch 6bia 6bgb 6bhz 6bux 6bxd 6bzn 6byh 6bq 6aeb 6beh 6bia 6bgb 6bhz 6bux 6bxd 6bzn 6byh 6bq 6bbl 6cua 6cug 6tx 6clk 6ckv 6cyx 6ctx 6cww 6cxy 6dek 6dcq 6dfe 6dht 6ew 6gp 6gu 5js 6rr 6nl 7abb 7aiy 7acf 7bd 7gp 7sf 7tj 7mo 8ain 8air 8aq 8axn 8bau 8cv 8cim 8dhs 8dhd 8don 8dkx 8fp 8kc 9adg 9atx 9ara 9djn 9auu 9che 9crj 9csb 9ck 9cvn 9cir 9cv 9ckf 9dr 9drd 9dud 9ln 9vo 9ow 9dpp nc-8go nc-4di nc-4du ep-laf op-1hr op-1bd.

oa-6KX, Henry T. Simmons, 34-1st Ave., Inglewood, West Australia

(Heard on 40 meters during May)

1blf lair thoe laof 1gh 1bgm 2xai 2tp 2gf 2apd 2sh 2es 2ub 3ebt 3au 3nv 3pf 3agp 3bqp 4rn 4fa 4iz 4fu 8bni 8djp 8bpq 8bn 8dea 8sx 8sm 8smn 8ckc 8cau 8awt 8dba 8amu 9cxe 9dpj 9cyb 9brc 9dkk 9dod Sawt Sdba Samu

ec-2UN, Radio Club Czechoslovak, Prague, Czechoslavakia

laff lan lbur lcmx lrd 2agn 2aol 2cyx 2in 7al 8adg 8am 8esv 9uv aq-1dh fe-2f fi-lcw fm-ocrb fm-8ap fm-8ip fm-8jo fm-8ma fm-8rit fm-8vx nd-hik ni-3ps sb-lar sb-law sb-lbr sb-lfa sb-la sb-las sc-2ah sc-2ar agb and gbh gbm glq rkv 2xad 2xr.

sa-HGF, H. G. Fure, Nueva York 4575, Villa Devoto. Buenos Aires, Argentina.

(Heard between June 15 and June 30))

lazd lxv 2fs 2bi 5aci 5aud 5rg 5aky 6dhr 6big 6bco 6cxi 6bck 6bol 6atp 6ago 6cnm 6bro 6cbc 6bwk 6cdl 6bif 6bcf 6biu 6cua 6boo 6cyu 6die 6cur 6bxv 6bye 6cih 6dhw 6anc 6fp 6xap 6dgx 6dgr 6cuu 6att 6brm 6bwv 6ail 6car 6cag 6csx 6drx 6czf 6bvu 6dfo 6auc 6pr 6sb 6rn 6aej 6nam 6dfs 6ucz 6dic 6adk 6uou 6aak 6cmv 6coa 6baf 6bx 7adj 7wu 7abd 7vq 7ad 8cc 8bww 8cvs 8bet 9bcf 9ajw 9dod 9dud 9bwj 9bff 9cnn 9dqy 9bcq 9cet.

en-0VN, QSL via I.A.R.U., Noordnijk, Holland.

laab laep laim lakz lbbo lbux lbyv iccz lcmf lcmx ldm lff lii lnf lro lry lvw lxl 2agn 2ah 2amo 2aol 2ab 2in 3bwj 3io 4uy 4xe 8adg 8aly 9mm sb-law sb-2aa sb-2ar sa-feb sa-dab sa-dab nc-2ar nc-ler se-2ah se-2ar np-4wg wnp.

nc-3VS, Val Sharp, 280 Sydenham Street, Kingston, Ontario, Canada.


hat 1bdq 1pa 1aa 1bux 1kw 2ff 2fs 2avr 2avw 2alm 2dr 2bec 3ag 3mv 3aai 3bme 4af 4ko 4ok 5avv 6ea 6aon 6bam 7xt 8dem 8chk 9dh mnd-hik nm-1n nm-5n nq-2ac nq-2cf nq-2cu nr-2fg nz-4eh eb-4ww eb-4zz eb-4ax ef-8jf el-8gf el-8gf el-8g fo-a3b en-0ja fq-pm ek-4uah ep-3fz fx-3fx oa-3hi oa-2hm oa-2uk oa-3aa fm-8st oa-5wh oa-5bw oa-5hs ox-3aj oa-4rb oa-7wf oa-7pf sb-1aw sb-2ak sc-2al sc-2ar sc-2ah sc-7fa sg-2ar sj-bsj sq-ket sh-bzl su-loa sgl zbm ardi wnp vog ric nm-xc4l. gom ardi wnp vog rje nm-xc4l.

1BUX, Touisset. Mass.

(20 meters)

eb-4aa eb-4au eb-4ax eb-4ck eb-4dj eb-4uu eb-4ww eb-4zz ec-2un ed-7cz ef-8cl ef-8ct ef-8fd ef-fiz ef-8ft ef-8gi ef-8ix ef-8jm ef-8nn ef-8px ef-8udi ef-8yor eg-2bm eg-2lz eg-2nh eg-2cs eg-5by eg-5dh eg-5gq

GROSS QUALITY APPARATUS



GROSS TRANSMITTER KITS


Gross short wate receiver fits the composed of high grade parts such as Gross plug-in coils. Cardwell variable condensers, vernier dists and other high grade parts necessario numbers the receiver.

Supplied with plug in roll for any band you specify, 20-44-80 or 200 meters. Extra coils \$3.00 each.

2 Tube Kit (Wired to order \$1.50 extra) ... \$17.75 3 Tube Kits (Wired to order \$2.00 Extra) ... \$21.75

Transmitter kits as illustrated composed of highest grade parts available, thoroughly metered, Not revamped receivers.

Tuned Grid, Tuned Plate
Type
719 W\$47.50
75 W \$65.00
Coupled Hartley Type
746 W\$43.50
75 W\$65.00



GROSS WAVEMETERS

A high grade precision instrument at 1/3 the usual market price. Built into compact carrying case of genuine solid oak, leather handle on top with removable cover. Coils extremely low loss making a very low resistance wavenneter either the flash lamp or galvanometer type will easily respond to an oscillator using 50 volts or less on the plate of the tube. Coils fit into holder in the cover. Calibration better than 1% guaranteed.

	1-L-with flash lamp indicator for	
40,	80 meter bands	\$15.0
Type	2 -L-with flash lamp indicator for	20.
40,	80 and 200 meter bands	\$18.7
Туре	1-G-with galvanometer indicator	for
20	40 80 mater bande	620 0

No C.O.D. Shipments, Q.S.T. Listen for our Amateur station 2 A U D operation on 39.5 meters, Code lessons for beginners transmitted on the Teleplex Send stamp for schedules. Tests theired.

Plate Transformers for the T5-watt UX-852 tube in stock.

J. GROSS & COMPANY, 30 Park Place, N. Y. City

Oh-Boy! Here It Is— The ACCUSTI-CONE



Original

3 ft. Double Cone

Speaker Kit

and you can build it in 30 minutes. We furnish everything, with free instructions, and is building one. You

blue prints. Everybody is building one. You can do it too! And at such a fow price. Price, \$12.50

Truly the greatest development in Radio today. The speaker of unequalled tone quality and noted for the reproducing of low notes with fidelity. When completed it's worth \$75. Be convinced, build one, send today for it.

Send check or Money order. Direct from factory to you at a big saving. Mail orders carefully filled.

ACCUSTI-CONE LABORATORIES

The Cone Speaker Specialists

11 N.7th St. Dept. R. PHILADELPHIA, PA.



PARVOLT

WOUND CONDENSERS

It is not "horse sense" to jeopardize the success of a circuit or the investment made in the parts by the use of inefficient by-pass or filter condensers.



Parvolt Wound Condensers are made in 3 service voltage ratings and in a wide variety of capacities and styles. Use them wherever the circuit calls for capacity. Their use is assurance of—

Continued accuracy within 10 percent of rating.

Continuous duty at full rated voltage.

THE ACME WIRE CO.

New Haven, Connecticut

Are You Properly Keeping Your 1927 Copies of QST As Issued?

Onefifty each, postpaid



A binder will keep your Q S Ts always together and protect them for future use. And it's a good-looking binder, too.

QST 1711 Park St., Hartford, Conn.

Tubes.

Kenotron Rectifying Tubes

These rectifying tubes operate on a filament voltage from 8 to 10 Volts and draw 1½ amps. They will safely stand an A.C. input voltage up to 750 Volts and pass plenty of current and voltage for the plate of the Transmitting

MFD, BY GENERAL ELEC. CO.

They are also very efficient rectifiers for use in "B" Battery Eliminators.

NEW IN ORIGINAL CARTONS
PRICE ONLY \$1.25 Ea.

AMERICAN SALES COMPANY, 21 Warren St., N.Y.C.





eg-5hs eg-5jw eg-5ku eg-5hs eg-5ms eg-5qv eg-5xy eg-6yv eg-6yv gc-6iz gc-6ko eg-2it eg-6ms ei-lay ei-ler ei-lgw ek-4uah em-smuk en-0ga en-0ja en-0vn ec-17c sa-dab sa-fcb sb-1aa sb-1ac sb-1ad sb-1aw sb-1br sb-1ib sb-1id sb-2ar sc-5ag su-2ak fm-tun2 ne-8af nj-2pz np-4jq np-4sa.

(40 meters)

oa-2ay oa-2gw oa-2hm oa-2ii oa-2mh oa-2rt oa-2rw oa-2rx oa-2sh oa-2ss oa-2tm oa-2yh oa-2yi oa-2yj oa-3bd oa-3cp oa-3fs oa-2rh oa-2uk oa-3jk oa-3lf oa-Shi oa-3lg oa-3rp oa-3vp ea-4bd oa-4cg oa-4go oa-4nw oa-5ax oa-5bg oa-5bw oa-5cm oa-5da oa-6dx oa-5hg oa-5lf oa-5ww oa-5by oa-5hg oa-5lf oa-5ww oa-6mu oa-7dx oa-7hl oz-1an oz-1ao oz-2ga oz-2xd oz-3aj oz-8al oa-6sa 0a-7cs 0a-7cw oz-lfe oz-2ac oz-2al oz-3ar oz-4ay oh-6acg oh-6amu oh-6buc oh-6dba ea-gp eb-4aa eb-4ac eb-4ar eb-4au eb-4ck eb-all eb-4kk ed-7cz ce-ar6 ef-8cp ef-8ec ef-8ez ef-8gi ef-8kg ef-8ku ef-8ng ef-8nn ef-80e ef-800 ef-8udi eg-5mq eg-5uw ei-1cr ei-1dm ei-1er ei-1fg ef-8ko ef-8vvd ei-lew ci-luu ek-4dka ek-4xaa ek-4yo ep-lae ep-3fz er-5aa es-2nn sa-cb8 sb-1ah sb-1ap sb-1ax sb-1be sb-1br sb-1cg sb-1ck sb-2af sb-2ag sb-2ak sb-2ar sb-2ax sh-lar en-3gb sb-law sh-lid sb-2ab sb-2af sb-2ag sb-2ak sb-2ar sb-snni sc-2ar sc-3ag su-1am su-1ed ន២-6០ន su-lam su-led su-loa su-2ak nf-bat nj-2pz nm-laa nm-5c nu-lnic np-4sa nq-8kp nr-2fg nz-ez5 gly voq vyg fq-pm xg-2gw xnu-7cbz.

H. J. Conti. 15 Habor Terrace Drive. Rye, N. Y.

5acl 5ala 5axn 5df 5ek 5px 5qj 5rg 5ux 5wo 6akt 6atp 6bbn 6cgm 6chl 6cua 6rb 7mf 7mo nc-lap nc-lar nc-2bb nc-3dt nc-3dz nc-3el nc-3nc nc-4gi nn-lnic nq-8kp sb-law sb-2ay sc-2as ea-gp eg-6yq fq-pm wuby wuo kfzq yr.

2AGN, E. L. Sielke, 350 Grand Ave., Englewood, N. J. (20 meters)

(Heard during June and July)

bapi blu bet bdx 5aao 5dq 5acl 5fu bhs bax 5aqu 5pt 5aq 5wo 5wz 5akp 5sh 5ek 5aiq 5avs 5akx 6rr 6bzf 6dam 6deq 6azp 6dan 6edw 6bux 6dzq 6byz 6arv 6bxi 6apa 6bgv 6rn 6bam 6caq 6km 6agr 6aig 6bbn 6bjf csj 7de 7bm 7da 7rl np-4pq ef-8fd sb-lax sa-fc6 sh-2aa eg-2lz cb-4ww cb-all ne-8af nj-2pz cf-8hip nc-4fs nc-lbr nf-bat np-4sa ef-8ft eg-5hy eg-5lx sc-5x sc-2ch sey-5bm eg-6ta cg-5yk ef-8bf nc-ldm ef-yor eg-5ms egc-6ko ef-8fz eg-5z cm-smuk sc-2ah sb-2ag eg-5ku sb-lad cb-4zz wnp voq wobd.

(40 meters)

sb-lar sb-2af ef-8jf sb-lib oz-4am oz-4ar oa-7hl fo-a4x fm-8mb sb-2am sb-lak ei-lgw oa-2yi nj-2pz ni-4x sb-law nm-lj ny-ny oa-2ri oa-2uk oa-2rb ne-1kx sa-bai ef-8ux eb-4zz eg-2xv sb-2ig nm-8f ef-8ix nq-2ro sc-2ah ek-4dka ek-4uah ek-4ud eh-4ac ef-8oe eb-4ax ep-lae nr-2fg ei-lre ef-8est en-0ga su-2ak ef-8fmb eg-5mq ei-luu ef-8ez ef-8cp ei-lno oa-2ho oa-2s oa-2xx ef-oedj x-ahk nf-bat er-5aa eb-4ck ek-4yo eb-4yz ef-8fr nc-12x nm-9b GX nc-4fv oa-2hm oz-3aj oa-4go.

3AG, Bill Hunton, Falls Church, Va. (Heard during the last four months)

Taab Taae Tabb Tacf Tadm Talk Tay Tdd Tde Tdf Tdk Tek Tfb Tfh Tfq Tgb Tgj Thx Tiz Tkq Tkz Tlz Tob Tor Trl Trx Ttj Ttz Tvh Tvq Tvs Twu Tww Txf Tva Tye Tzo af-Slha ea-gp ea-hl ea-jz eb-k6 eb-m3 eb-m3 eb-m3s eb-m4a eb-m4w eb-m2z ec-ear6 ee-car56 ef-sbf ef-sep ef-seo ef-ser ef-sij ef-smax ef-sem ef-8vx ef-8zo eg-2it eg-2nh eg-2nh eg-2sw eg-2to eg-2yc eg-2xv eg-5ad eg-5by eg-5kv eg-5kv eg-5mq eg-5oc eg-5sz eg-5xv eg-6bd eg-6fa eg-6mu eg-oh eg-6uz eg-6vp eg-6yq eg-6yv eg-fib eh-9xd ei-1bw ei-1er ex-over ex-over ex-over ex-over en-size en-off en-o ep-lao fq-pm nb-ank nc-4bn nc-4ck nc-4dw nc4ek nc4fo nc-4fz nc-4gt nc-4gt nc-5ac nc-5bn nc-5go nc-5hp nc-8aw nc-8azz nc-8rg nc-9aq nc-9cd nc-9co nd-hik ne-8rg nf-8bat nc-4eh nc-5ar nc-yai nj-2pz nl-1p nl-2t nl-4x nm-1n nm-1o nm-1p nm-o2 nj-žpz ni-lp ni-žt ni-4x nm-ln nm-lo nm-lp nm-oz nn-mšy nn-lnic np-4ia np-4rx np-4sa nq-2cf nq-2cc nq-2jt nq-2le nq-2mk nq-5az nq-5by nq-7cx nq-8kp nr-2fg nz-98x nz-ez5 oa-5es oa-5yn oa-5by oa-5bw oa-5bw oa-5b oa-5hb oa-5hg oa-5wh oa-5ws oa-6gm oa-6mu oa-7cw oa-7pf oh-6amu oz-lac oz-2cg oz-2sh oz-3aj oz-3ap oz-4am sa-bi4 sa-bg4 sa-cd8 sa-de8 s sa-en8 sa-fr8 sb-laf sb-lap sb-2aj sb-2al sa-ga2 sa-ha2 sb-1bk sb-1br sb-2ar sb-2as ab-1bu ab-2ax sb-2ad sb-lic sb-7ab sb-2ia sb-3ab sb-3aig sb-6ga sb-snf sb-qix

FILTER CONDENSERS

Manufactured by Dubiller Condenser & Radio Corp.



1 34 mfd. 1000 volts rated D.C. Working Voltage 7 mfd, 600 voits, rated D.C. Working Voltage

Extra Special at \$1,35 each Extra Special at \$3.50 each

Manufactured by Stromberg-Carlson Tel. Mfg. Co.

31/2 mfd. 600 volts rated D.C. Working Voltage

Extra Special at \$1.75 each

All of these High Quality Filter Condensers, are brand new, and guaranteed as rated. They are excellent for use in your Transmitter, Eliminator or Experimental Work.

AMERICAN CO. SALES

21 Warren Street, N. Y. C.

.000125 mfd. 1000 Volt Dubilier Mica Condensers for short wave work.

Special \$1.10 each



As Transmitting Grid Leaks, they are made in special sizes and are not afraid of power. Dissipate 10 watts. Four standard sizes \$1.50 ca. Special resistances \$2.50 ca. Jamaica, N. 166-32 Jamaica Ave., Crestadie Corp.,

RADIO SCHOOL

Send for Catalogue

MASSACHUSETTS RADIO and TELEGRAPH SCHOOL

NEW TERM SEPT. 12

18 Boylston St. Boston, Mass.

To Our Readers Who Are Not A. R. R. L. Members

Wouldn't you like to become a member of the American Radio Relay We need you in this big organization of radio amateurs, the only amateur association that does things. From your reading of QST you have gained a knowledge of the nature of the League and what it does, and you have read its purposes as set forth on page 6 of every issue. We would like to have you become a full-fledged member and add your strength to ours in the things we are undertaking for Amateur Radio, and incidentally you will have the membership edition of QST delivered at your door each month. A convenient application form is printed below—clip it out and mail it today.

American Radio Relay League, Hartford, Conn., U. S. A.
Being genuinely interested in Amateur Radio, I hereby apply for membership in
the American Radio Relay League, and enclose \$2.50 (\$3 in foreign countries) in pay-
ment of one year's dues. This entitles me to receive QST for the same period. Please
begin my subscription with the issue. Mail
my Certificate of Membership and send QST to the following name and address.
•••••••••••••••••••••••••••••••••••••••
••••••
Station call, if any
Grade Operator's license, if any
Radio Clubs of which a member
Do you know a friend who is also interested in Amateur Radio, whose name you
might give us so we may send him a sample copy of QST?
Thanks!

Say You Saw It In QST-It Identifies You and Helps QST

OST HAMS!

2MA Co. is now largest concern run by hams for hams in the U.S. No delays prompt service. Money back guarantee. All standard new apparatus. Low-

CARDWELL New type Condensers T 199 .00037 mfd cond. T183 B .00015 ... \$8.90 CRID LEAKS Large General Electric 5000 ohm \$1,45 5000 ohm

Small Ward-Leonard Cent, tap 5000 ohm \$1.80 Crescent Lavite 5000 ohm special \$2.20

COMPLETE TRANSMITTER KITS for beginners -From \$20 up-Complete information on request.

WESTON - NATIONAL- FLECHTHEIM- PARVOLT-HAMMAR-LUND - ACME-PYREX - GENERAL RADIO-ALLEN-BRADLEY Products at Lowest Prices Ever Sold

RADIO 2MA COMPANY

168 Washington St.

New York City



RADIO THEORY AND OPERATING

RADIO THEORY AND UPERATING
STd Edition. Revise)-x86 Pages-706 Hustrations-Price \$3.50
By Mary Texanna Loomis
President Loomis Radio Coliege; Member Institute of
Radio Engineers.
America's standard radio book. Used by Dept. of Commerce,
C. S. Radio Schools, practically all Radio Schools throughout
H. S. and Canada. Liniversities. Colleges and High Schools.
Buy of your booksfore or order direct. Postage Paid.
LOOMIS PUBLISHING CO.,
Dept. T-405 9th St., Washington, D. C.

QUARTZ CRYSTALS

Plezo-electric Quartz sections, free from twinning or naws, processed for maximum effect, and ground to your approximate required frequency: \$17.50 \$<u>2</u>6 00 75-100 meters 10,00 17,50 19 50

200-400
Satisfaction guaranteed, Immediate delivery,
JOHN T. ROONEY "Ten years of
3I Calamet Bldg., Buffalo, N.Y. crystallographic experience"

se-2au se-2bl su-1fb su-2nh xnc-cri0 xnc-voq xnc-vde xnu-xry xnu-hm xnu-iw kdgl kfsx kjoe kfzq nitc unis novq nrrg nrrl nixb ndr wnp.
4CK, 323 N. E. 34th St., Miami, Fla.
nd-5ez ng-2gx nj-2pz nm-9a nm-1n nn-lnic nr-2fg nr-2de nrcto ns-5zbb ns-xa7 nr-cht uy-erg cf-8cp cf-8jf ef-8fr cl-1aht sa-8cb sb-2ay sc-2ar se-1th oa-öwh aps u4x.

6CSJ, W. R. Shuler, RFD 1, Box 745, El Monte, Calif. (20 meters)

laal laiq lajm layg lawe leez leaw lemf lbux ldm lil 2awx 2dr 2ev 2ab 2tp 3aee 3bgg 4rn 4qy 4tu 5arf 5df 5uk 5ql 7rl 7vh 8axa 8aev 2aom 8adh 8byt 8bqr 8bev 8cau 8bau 8ded 8jq 8wu oa-2uk oa-3bd oa-2yj oa-4bd oz-2xa na-7kn np-4sa nc-lar nc-2be nc-3dh nc-3bt nc-4bt nc-4fs 9a-fe6 eb-4ww eb-4rs oh-6bdl oh-6bzv oh-6dba oh-6amu wnp voq nerg cu7 vis.

8CFL, C. C. Justice, 433 S. 17th St., Columbus, Ohio. (Heard between July 7 and July 24)

laep laff lajm laur lbeb leez Iry 2agp 2alw 2amd 2aol 2avb 2cla 2cvj 2cv 2tp 3abl 5avd 5dq 5pt 6abn 6agr 6ary 6bq 6bxi 6cxj 6cxx 6dxn 6dfe 6dhs 7df 7nc 7sw 9acl 9bhr 9bmx 9boy 9brm 9bsb 9cci 9cfn 9cwq 9dgr 9dka 9ccz 9egh 9jm eg-5hs

oh-6bdl nc-2al nc-2cg.

(40 meters)

oa-2ss oa-4bd ng-2gx nj-2pz nq-2cf sa-cb8 en-oja kdgn wobd,

8DGX, John F. Drake, 859 Oakwood Ave., Toledo, Ohio,

(20 meters)

Gabn 6adp 6agr 6ahs 6aks 6am 6apa 6are 6avb 6azs 6bam 6bau 6baz 6bgh 6bgu 6bhq 6bhz 6bh 6bil 6bgl 6bmw 6bpm 6bg 6bv 6bzn 6cdw 6cha 6cha 6cil 6cka 6ckv 6cip 6cls 6col 6cyz 6daj 6dan 6dan 6011 bors borv bold bors bool boyx boal boal bode fideh 66ck fidek 6dcq 6dfe 6dfy 6dgq 6ea 6ec 6eh 6fr 6im 6hm 6sm 6tx 6vr 6vz 6yb 7da 7hx 7jf 7mp 7mg 7yf 7tm 7tx 7zn eb-4an eb-4ax eb-4we eb-4ww cb-4ax ef-8jn ef-8jn ef-8qt of-8qt ef-8pr ef-8ct 6f-8qt ef-8nn ef-sqt ex-5hs eg-5by cg-2it el-1xal em-smtd em-smuk ed-7cz sb-lak sb-lad sb-lar sb-law sb-lac sb-lbr sc-3ag sc-2ah sc-2as sc-2ar sa-lpu sa-fc6 sc-hcs su-2ak su-lcd su-lbu ei-lay ei-icr ei-icr se-nes Su-zak su-ted su-ted cristy enact crists nr-cto nj-zpx np-4je np-4je an-eyy nm-9a oh-6bdl oh-6axw fm-tunz nc-4dw nc-4fa nc-4du nc-5tk nc-5tk nc-4io nc-lad nc-lad nc-lad nc-lad nc-lar wiy xlq xiq peg xbz wnp erhe pq pz glq mon spw

Gordon Aldrich, 685 Harbor St., Conneaut, Ohio.

(Heard from July 17 to August 8, 1927)

labs icop ikh 1md 1ph 1xv 2adb 2aiu 2aqo 2ase
2atr 2az 2bdh 2chi 2cw 2fg 2gp 2mb 2mu 2rs 2sg 2wd
3ajd 3bvp 3crl 4bu 5kc 5ql 5wg Samb Saug Saze
8bct Sbep 8bik 8bkm 8cem 8ckm 8cpq Scrl 8cro
8cxd 8dem 8ded 8dia 8djb 8dmz 8jb 8li 8oq 9ac 9akt
9bht 9bmm 9bpb 9bpd 9cai 9cmj 9cyb 9dck 9wj.

B. Knuff, 1522 E. 32 St., Cleveland, Ohio.

B. Knull, 1522 E. 32 St., Cleveland, Ohio.

labe lae lair law lawr lbe lbm len ldmi lea
lek ife lhv lll lnv lrr 2aai 2aod 2as 2au 2av
2avk 2avy 2be 2cfj 2crb 2mx 2ow 2to 2vi 2xe
2xam 3aai 3ma 3ss 3xm 4ad 4av 4ik 4kb 4nog
4oa 4ok 4or 4rl 4ta 4tu 4vt 5ac 5aq 5lk 5mz 6xi
7df 7ng 7pa 7pi 7ra Sabe 8ace Same 8hdq 8cf 8cic
8dax 8hc 8jb 8oeo 8tic 8vmk 9abe 9atv 9aeb 9ak
9ano 9amo 9as 9au 9auu 9ave 9ax 9ayi 9bli
9bnd 9cab 9cds 9cia 9cix 9cub 9cwe 9cya 9dck 9ddv
9dk 9dvt 9eag 9ees 9eir 9gte 9sa 9si 9vj 9xl as-5i
fq-pm 6a-soi rkx wwo.

9BOM-9DXI, 2708 E. 8th St., Superior, Wise, (Heard during July on 40 meters)

laoh lavq lawe ibhs icmt irp 2afx 2ahm 2akh 2aqw 2azw 2bbx 2bi 2nf 3ag 3cd 3da 3ld 3lp 3mp 3qe 3tn 4ek 4fw 4go 4nf 4ok 4tn 5al 5ack 5ato 5avx 5gg 5mx 5oi 5za 6aak 6agm 6atp 6bbz 6bbz 6buc 6buh 6bvm 6esj 6ctb 6ctd 6ewj 6ezy 6deg 6dn 6pu 6rn 6sb 7aat 7kx 7la 7ti 7vl nc-4bt oz-40q.

9HM, Robert J. Tyrrell, 1807 Selby Ave., St. Paul, Minn.

(Heard on 40 meters during July) ch-cja nm-ila nm-5c nm-9a nm-xc61 nj-2pz nn-inic nq-2cf nr-2fg oa-2jw oa-2mh oa-2rh oa-2rh oa-2rk oa-2rk oa-2k oa-2k oa-2k oa-3k oa-3k oa-3k oa-4pd oa-4pd oa-5hg oa-3dc oa-5dx oa-5hg oa-7dx ob-6dba oh-6cxy ob-6dki oz-1ac oz-1fb oz-3ar oz-3aj oz-4ae cat fnb gdyz gx kdeg kdhm kflf vde vou vyg.

HAM-ADS

NOTICE

Effective with the July issue of QST the policy of the "Ham Ad" Department was altered to conform more nearly to wint it was originally intended that this department should be. It will be conducted strictly as a service to the members of the American Radio Relay League, and advertisements will be accepted under the following conditions.

(1) "Ham Ad" advertising will be accepted only from members of the American Radio Relay League.

(2) The signature of the advertisement must be the name of the individual member or his officially assigned

(3) Only one advertisement from an individual can be accepted for any Issue of QST, and the advertise-ment must not exceed 100 words.

(4) Advertising shall be of a nature of interest to radio amateurs or experimenters in their pursuance of

(5) No display of any character will be accepted, nor can any typographical arrangement, such as all or part capital let ers, be used which would tend to make one advertisement stand out from the others.

(6) The "Ham Ad" rate is 7c per word. Remittance for full amount must accompany copy.

(7) Closing date: the 25th of second month preceding publication date.

THE life blood of your set—plate power. Powerful permanent, infinitely superior to dry cells, lead-acid, Bs. B eliminators. Trouble-free, rugged, abuse proof, that's an eliminators. Trouble-free, rugged, abuse proof, that's an Edison Steel-Alkaline Storage, B-battery. Upset electrically welded pure nickel connectors insure absolute quiet. Lithium-Potassium solution (that's no lye). Complete, knock-down kits, parts. chargers. Glass tubes shock-proof jars. peppy elements, pure nickel, anything you need. No. 12 solid copper enameled permanently perfect aerial wire \$1.00, 100 ft. Silicon steel laminations for that transformer 15c lb. Details, full price list. Frank Murphy, Radio sML, 4837 Rockwood Rd., Cleveland, Ohio,

TO licensed hams only-\$12.50 Aero Kit \$8.13. Ferranti hernseq nams onty—\$12.50 Aero Ref. \$0.13, Fefrantist 2 audios \$7.80, \$25 Browning-Drake kits \$16.25, \$5.10 Loftin White kits \$51.06. \$10.00 Ensco Cone 36" kits \$7.00, \$32.50 modern compact B eliminators with Raytheon \$19.50. Latest original packages. Discounts on Cardwell type E. Karas. Hammarlund. AmerTran. Aero. Jewell, Thordarson. Benjamin, Samson. Perryman. Ward Leonard Indicuarson, Benjamin, Samson, Perryman, Ward Leonard 35%. On Sangamo, Lynch, Daven, Marco, Bodine, Yaxley, Pacent. Ceco 40%. All prepaid. Our weekly data sheets give more dope than all radio magazines together. 20 weeks trial \$1.00. 52 weeks \$2.50. Over two pounds data, circuits, catalog, prepaid 25c. Fred Luther Kline, Kent. Obio.

PURE aluminum and lead rectifier clements holes drilled brass screws and nuts, pair 1/16", 1"x4" 13c, 1"x6" 15c, 1'46", 16", 14"x6" 17c, 1'4"x6" 19c. Sheet aluminum 1/16" \$1.00, 144"x6" 11c. 1½ x6" 19c. Sneet aluminan 1/16" \$1.00, lead \$1.00 square foot all prepaid. Silicon transformer steel cut to order 014" 10 lbs. 25c. 5 lb. 30c, less than 5 lb. 35c per lb., 022" thick 5c less per lb. Postage extra. Edgewise wound copper ribbon, 7 sizes, see Jan. QST. 1/2" square copper wire better than copper tubing 50c lb. postage extra. Air pocket insulators blue glazed porce-lain 8" leakage path fine for transmitting, 4 for \$1.00 prepaid. Geo. Schulz, Calumet, Michigan.

PARTS and supplies for Edison element storage "B" batteries in stock for immediate shipment. Type "A" elements with welded connecter, 5c per pair. Type 3-G. 6c. Type 5-G, 3000 Milli-amp capacity, 9c. Separators free with all elements, 34", 26" tubes, 3c. 1x6", 4c. No. 20 pure nickel wire, 1e per ft. No. 18, 11/9c. Potash-Lithium for making 5 bs. Edison solution, 85c. Specials. 100 volt Type 3-G unit, complete, \$3,50. (40 volt, \$11,00, 140 volt Type 5-G, 3000 MA, steel case, complete, \$16,00. All prices are F. O. B. Philadelphia. J. Zied, 904 N, 5th St., Philadelphia. Pa. 904 N. 5th St., Philadelphia, Pa.

lkw plate transformers 2000-2500 each side, \$30.00, 700 watt 550-700v \$10.25, 150 watt filament transformer watt 1000-1500v \$14.25, 700 watt 2000-2500v \$17.25, 250 8-12v, \$8.50, 700 watt 25 cycle 1000-1500v \$18.00, 200 watt 25 cycle filament transformer 8-11v \$11.00. Or can give any size transformer you want. 30 Henry 150 mil choke \$12.00. 9CES F. Greben, 1927 S. Peoria Street, Chicago,

1100 V. Transformers with 7 V. filament winding \$8.75— U. V. 712 Transformers 90c—Edison BB4 Batteries \$3.50—100 Henry Chokes \$2.75—Get my big new special bargain list—Chas. O. Snyder, Richmond, Indiana.

DODGE Radio Shortkut fixes signals in mind to stick. Users report rapid advance to 25 per. Also state Intensive Speed Practice (as follow up) most efficient speed booster known and Morse Shortkut eliminates code mixup, 8HW ex 8BHM Phillips "Shortkut produced speed 25—1SP ex 8BHM Phillips "Shortkut produced speed 25—18P boosted to 35—more if could type faster, ORS-ORS-Navy Reserve—Army Net", 2BXY Gundrum "Morse method fine. Working both codes now". Reports on request. Radio with Appendix and Better Key Work \$3.50. Speed Practice \$2.50. Morse \$2.50. Money Order. Foreign add fifty cents, No C. O. D. C. K. Dodge, Mamaroneck, N. Y.

HAMS—Why pay big prices for QSL cards? Before ordering gct my prices es samples. Can save you money. As you want 'em. No stock forms. Every crd different. SCUX, Fred E. Church, Millington, Michigan.

SAVE your hands! Pure aluminum and lead elements complete, holes drilled, screws, nuts, pair 1/16" 1"x4" 12c, 114"x6" 17c. Square foot \$1.00. Ammonium phosphate, "beats borax" 50c lb, prepaid. J. J. Jacobson, 535 West 135th St., New York City, 2AHE.

WANT to buy for cash—250 watter; Supersync or Chamberlain, 1118 West 7th, Grand Island. Nebraska.

TRADE-Bb tenor, Eb alto, Bb or C Soprano Saxophones ; 2 Sonora 6 tube broadcast receivers for transmitting apparatus Bb es Eb saxs, Receivers new. 8BBS.

TWO and four cylinder gasoline engine power units generating 50 volts 750 watts DC also 500 watts 500 cycles AC. Motor generators any capacity to 5KW. Navy portable transmitters complete with power units. Navy Wavemeters \$45.00 Sangamo Ampere meters designed for battery use \$10.00 CN 240 1,000-10,000 meters \$45. Westinghouse 27.5-850 volts .08 amperes \$18.00 ½ KW 500 cycle transformers \$12.50 Henry Kienzle 501 East 84th Street New York.

BUCK tubes with six months guarantee. UX201As 75c, UX209s 75c, UX200As \$1.50, UX171s \$1.50. No. 12 cnameled aerial wire 90c 100 ft. Choke coils 25c. Ameteur Call Books. Frank A. DelaMater, 311 East Adams, McAlester, Okia.

SELL Grebe CR18 never used. Full set coils \$75.00. E. F. Koehler, 4417 Clayton St., St. Louis, Missouri, 9BEU.

A. R. R. L. sweater emblems should be worn by all league members. They are made of the highest grade black and yellow felt, 5"x8" diamond. \$1.00 postpaid. No COD's. Eric Robinson, 135 Jefferson Road, Webster Groves, Mo.

FOR sale—Acme 250 watt plate transformer, 550-1100 volts either side center, \$20.00; UV203A used five months at nine volts filament, normal plate, \$20.00. Both for \$35.00 cash. 9COS, Rochester, Minn.

THE new Jeffries plate transformer. 1000 watts, 4400, 3300, 2200, 1650, 1100 volts, all voltages have center taps. Price \$19.00. Write for descriptive folder. Carl Schwenden, 7427 Alameda Blvd., Los Angeles, Calif.

RADIOMEN-Here's the book you need, if you want to RADIOMEN—Here's the book you need, if you want to pass commercial 1st class radio examination. "Radio Theory and Operating", by M. T. Loomis, President Loomis Radio College, Washington, D. C. Has all the latest dope on tube transmitters, radio compass, amateur short wave transmitting and practical radio, \$3.25 prepaid in U. S. unless sent C. O. D. Regular price \$3.50. Bargain radio eircular free. Amateur station 8ADP. I. C. Patchin, 525 Vark Avenue, Kent, Ohio.

WANTED—Back numbers QST, 1923, Apr.; 1922, Apr., Aug., 1921, Feb., Mar., Apr., Aug., Oct.; 1920, all but Dec.; 1919, all but June & Oct.; 1917, all but June, July; Aug., 1916, all. State condition, price, first letter, Fred Elser, 454 Huntington Ave., Boston, Mass.

8AAH has for sale, tubes, sets, cabinets, parts. Write for prices. W. W. Happy, Traverse City, Mich.

RADIO sets and supplies. Write for "Ham discount sheet". L. W. Robson, Heron Lake, Minn.

FOR sale 300v 25w M.G. \$12. Write for li Anderson, 8120 Escanaba Ave., Chicago, Illinois. Write for list Edw.

BARGAIN 71/2 watt transmitter complete. Mounted, Two transformers, two Mershon filter condensers, three meters. Fifty bucks takes it. D. E. Haist, Seaton, Ill.

VIBRATING key with big husky silver contacts—does the work of a high priced bug. Send five bucks today try it-if not as represented, return in five days and get your money back. 8AKX, 795 East 88th St., Cleveland, Ohio.

EDISON "B" battery parts 110 volt knocked down unit \$8.75, 140 volt \$11.00. Large size elements connected 5 cents per pair. All parts carried in stock. Send for booklet, M. Rhine, 146 West 68th St., New York City.

booklet, M. Rhine, 146 West 68th St., New York City. HAWLEY Edison element battery and parts standard for over five years. Look at our patent pending connector—no thin wire to drop off—contains 20 times more metal than regularly used. Heavy shock proof cells, fibre holders, etc. Everything for a rapid-fire "B" supply. Complete assembled 100 volt "B" \$10,00, Knocknown kits at still lower prices. Chargers that will charge in series up to 160 volts \$2.75 to \$4.00. Trickle B Charger for 90 to 150 volt "B" \$3.75. Special transmitter "B" batteries up to 6,000 milli-amp capacity, any voltage. Write for interesting literature, testimonials, etc. B. Hawley Smith, 360 Washington Ave., Danbury, Conn.

FOR sale—Crystal controlled transmitter complete with filament and plate transformer and filter in shielded cabinet. Also 2-203A tubes, sockets, Jewell 0-1500 voltmeter, O-250 MA, O-7½-150 volts, 4 S tubes, Jewell tube checker, Weston O-7½-150 volts, 2 pr W. E. fones, 4 pr Baldwin fones new, 40 to 75% off for cash. Want 2000 volt motor generator. E. A. Lawton. Plymouth, Ill.

WANTED—Omnigraph! Edmund Bialik, 3455 Diversey Ave., Chicago, III.

PARTS for UX213 eliminator \$12.50. Parts for Raytheon "BH" eliminator \$16.75. Chokes; 50H, 125 MA, \$5.75.
30H, 125 MA, \$5.75; 50H, 85 MA, \$2.50; 30H, 85 MA, \$2.50; 30H, 60 MA, \$2.25. 110 volt 550 transformer, 3.50. 110 volt 420-6 transformer, \$4.00. Best offer takes General Radio 174-B wavemeter. Four microfarad No. 304 condensers, \$2.10. 3"x4"x2" Silicon steel core, \$1.50. Write for new lists of transformers, meters, chokes and miscellaneous material. M. Leitch, Park Drive, West Orange, N. J.

QSL cards, two color \$1.00, per hundred. Free samples on request. F. L. Young, 9CKA, Corwith, Iowa.

WANT steady DC note? Bargain, mounted 100 watt 500 volt MG with filter f.o.b. Hibbing Minn. at \$15.00 complete or will trade for late model vibroplex. Also have two guaranteed UX210's at \$5.00 each or both for \$9.00 these tubes have the new heavy plates, guaranteed first class. Bill Ryder 9CIY-CSU.

SAVE time, money. Let us drill your glass panels. "QRQ" drilling fluid \$1.00. (We use it.) None better. 9BNR, Sorento, Ill.

CURTIS-Griffith 250-watt power-filament transformers 350-550 each side \$10.50. Thordarson power-filament transformers for 7.5-watters \$6.90. Thordarson power transformers 350-550 each side \$11.00; 1000-1500 each side \$16.00. Edgewound Inductance 6-inch turn 12c; 4-inch 10c; 2.5-inch 7c. Aluminum suuare foot 85c; Lead square foot 35c. UX-852 75-watters \$32.50. "Ham-list" 4c. James Radio Curtis, 5-A-Q-C, 1109 Eighth Avenue, Forth Worth, Texas.

HEADQUARTERS for hams:—Immediate deliveries on Mueller 150-watt input tubes \$15.00, RCA 5-watters \$2.15, 15-dial Omnigraphs \$25.00, UV204A 250-watters used \$45.00, Western Electric D212 250-watters \$50.00, "Ham-list" 4c, Aerovox 1000-volt tested 1-mfd Condensers \$1.75, Romanyel Curtis, 1109 Eighth Avenue, Forth Worth, Texas.

OMNIGRAPHS, teleplexes, natrometers, vibroplexes, super heterodynes, transmitters, receivers, 50 watters, meters, transformers, chokes, "S" tubes, motor generators, 210s, portable sets, bought sold and exchanged. L. J. Ryan, 2CNS, Hannibal, Mo.

400 V. 100 W. Esco coupled to 220 V. 3ph. A C motor \$25.00. 1000 V. 300 Watt Esco motor 110 V. single phase \$95.00. 2000 V. 1000 Watt Westinghouse double commutator \$275.00. 2500 V. 2 kilowatt Generator double commutator, coupled to three phase 220 V. 1750 Speed motor. 2500 Volt 600 W. double commutator generator coupled to 110-220 V. 60 cycle single phase motor 1750 speed. Also many others. Imfd Western Electric condensers 50c. New ½ H. P. 110 Volt 3500 speed Robbins & Myers alternating current motors \$8.50. Prices f.o.b. Chicago, James J. Smat, 1734 Grand Av., Chicago, Ill.

WANTED—i UP1016 Radio Corporation transformer, State price and condition. Also want Thordarson %4 or l-kw. Spark Transformer. C. C. Rodimon, A.R.R.L. Headquarters.

CITIZEN'S super 8 kits as described in 1927 radio call book, \$75.00. Write for list of parts used. Lowell Mast, Box 284, South Bend, Indiana, RCA UX210s—\$6.90, Senatron UX210s—\$6.00, power transformers-Silver Marshal, for UX210s, 7.5 and 600V. center-tapped—\$6.25. For fitties, 12 and 1100V. center-tapped—\$9.00. RF Chokes—\$0c. milliameters, O-100,—\$2.00; O-300,—\$3.00. Hoyt, AC Voltmeters, O-15.—\$4.95. REL Inductances—\$3.50. Completely assembled all band receiver—\$18.00; Transmitter—\$26.00. Brandes Phones—\$2.76. All bakelite, UV203A sockets—\$1.00. Rectifier Elements, aluminum, lead, pair: 1"x4"—7c; 1"x6"—10c. Calibrated Wavemeters, 17-160 meters,—\$5.00. QSL's, two colors, \$1.00 per 100. Free samples, Free catalogue, Terms: Cash or 25% deposit. William Green, 207 Cathedral Parkway, N. Y. C.

WANTED-Western Electric 7A amplifier. Also any experimental or laboratory equipment you have in your shack. W. Nangle, 949 Lake St., Oak Park, Illinois.

NEON tubes. The most sensitive wavemeter resonance indicator autside of an expensive thermo-galvanometer. These tubes make it possible for any ham to have a wavemeter which gives extremely sharp readings. We are selling two types of tubes for wavemeter use, type "A" small tube for \$.85, and type "B" Ultra sensitive, with sealed in wire electrodes, \$1.25. Information on the tube of the thousand uses, sent with each tube, or on request. Also excellent for detecting stray RF, Operates on all frequencies. Every tube new and guaranteed. Let us know your needs in special neon tubes. G. L. Lang, 2AWH, 20 Hillside Ave., Newark, N. J.

WE never knew that 1000 Westinghouse milliameters could be sold so quickly with just one small ham ad, but, here they are again. We got another lucky buy, and are passing them on to the hams for only \$1.25 each. O-300 D.C. flush mount, with nickel finish, and black face. Only requires one 2½ inch hole for mounting. Complete dope with each one. Here's your chance for a real bargain. C. O. D., M. O., or certified check acceptable. All meters in original boxes. E. P. Hufnagel. 879 So. 18th St., Newark, N. J.

ALL Postpaid and guaranteed brand new. R.E.L. 50 watt sockets, \$2.00, R.E.L. mountings for "H" Tubes, \$2.00, R.E.L. Transmitting Inductances, double unit with glass coupling rods and clips, \$8.90, R.E.L. Radio Frequency chokes, \$1.00. Vitrohm 5000 ohm center tapped gridleaks for 50 watt tubes and less \$2.10. Stopping condensers, 2000 volts, .002 mfd., \$2.25. R.E.L. Short Wave Coil Kits, 10 to 110 meters, \$4.50. Prices effective October 1, 1927. 3BMS, G. F. Hall, 535 West Hortter St., Philadelphia. Pa.

POSTPAID and guaranteed to licensed hams and set builders only. General Radio 358 wavemeters, extra special, \$18.25. Aero 20-40 or 40-80 transmitting kits \$9.20. Aero shortwave receiving kit \$9.50. Write for special discounts on Thordarson, Jewell, Acme, Cardwell, Pyrex ctc. M. L. Potter, 9DMI, 4410½ Drexel Blvd., Chicago, Illinois.

Illinois.

JEWELL Meters, new, 25% discount. We stock Acme, Thordarson, National, Cardwell, General Radio, Nathaniel Baldwin, Crescent Lavite, Lynch, Tobe Deutschmann, R. E. L., Allen Bradley, Yaxley, Phileo, Signal, Bakelite, Samson, Raytheon, CeCo, Pyrex, R. C. A., Grimes RGS, Browning-Drake, Fleron, Branston, All-American, Ferranti, Aero Products, Acme Wire Products, Ward Leonard, Westinghouse, Eby, Victoreen, Lincoln, Precise, Hammarlund, and many others. We allow discounts to Hams, custom set builders and dealers only. Tell us what you want. A complete line of Ham and BCL apparatus. Specializing in the best parts only. No junk, Roy C. Stage, Montgomery & Burt Sis., Syracuse, N. Y. DYNAMOTOR wanted 24/1500 or what high voltage machine have you? 8DOA.

FOR Sale: Short wave receiver. Built from QST'S Hand Book. All standard parts such as Aero Coils, Samson, Karas, General Radio, Benjamin etc. Used only two months. No cabinet. One Detector and two audio. First \$25.00 takes it. C. E. Woodling, 1123 Hamilton St., Allentown, Pa.

QST-Beginners, Hams: Quality and workmanship of the best characterize short wave receiver, transmitter, wavemeter, etc., low-powered station equipment priced reasonably by Roger Curran, Dundee, N. Y.

TELEFUNKEN 200 watt (output) tubes \$35.—Filament 14 volts, plate 3000 volts: R. C. A. Magnetic Modulators UT1367, UT1357 \$1.: Experimenters Information Service model C7 8-tube superheterodyne \$25. Everything guaranteed; Inquire. Herman Beyer, 56 Pine Street, New York.

START experimenting on 34 and 5 meters with a UV202 five watter. Genuine RCA in original boxes. They are good dx getters and are fb for low power transmitters. The price is the lowest ever, only \$2.25 postpaid. Bernard Mitchell, 3520 Sheridan Rd., Chicago, III.

GENERATORS, new 275 volt d.c. will give up to 500 volts at 120 watts, \$8. 6 volt input dynamotors output 400 at 200 watts, \$15. ½ kw and 1 kw 500 cycle motor generators 120 volts d.e. drive. Slightly used 500 cycle generators 200 watt \$10. ½ kw \$15. 200 watt 900 cycle \$10. 500 cycle large meters volt, watt, frequency and ammeters. 5000 ohm gridleaks 75c. Receivers CN118. 300 to 2500 meters \$12. Western Electric VT ones \$1.25. Postage extra. R. Wood, 46-20 102 St. Corona, N. Y.

FINEST thing you ever saw-our silver plated short wave inductances. See the ad elsewhere this issue. Fall amateur call books, 75c; Our No. 20 standoff insulators sell fast at 20c; DeForest type R 300 watt input transformer, 2000-1500-1000 volts each side of midtan, \$30.00; New high voltage. The elseware also in wave-ration, 19.000; New high voltage. The elseware also in wave-ration, 19.000; New high voltage. The elseware also in wave-ration, 19.000; New high voltage Thordarsons also in preparation; Ready soon, a complete line of transmitting filter condensers including high voltage types necessary for the new tubes. Be sure to get the "Hamalog", the original Ham Catalog. It's free. E. F. Johnson, 9ALD, Waseca, Minnesota.

PANEL mounted fone. Meters, tubes, motor generator. Complete for \$75. Also 3 horse power G. E. motor, ½ horse power Howell motor, W. W. Brackenridge, Harrison, Ohio.

SELL 400 volt 100 watt motor generator 60 cycle single bhase drive with field rheostat, \$25.00, 400 volt 100 watt generator \$15.00, 500 volt 100 watt aeroplane generator \$20.00. All in first class shape. Kelwin Kearney, SCWK, 5658 South Martindale Ave. Detroit. Michigan.

FILAMENT transformers-forty watt. Mounted and accurately center-tapped; for 210s or smaller, \$3,50. 9ACA, 1322 E. 27th Street, Kansas City, Mo.

BARGAIN-750 volt Westinghouse double commutator MG. 110 AC motor, \$30. Clarence Burnett, Atkins, Arkansas.

types. Inductive. For couple 204s or fiver. Balanced center-tap with BWJ primary and secondary rheostats. Rheostats \$5.00 postpaid. E. E. Hare, Paintsville, Kentucky, \$BWJ. Balanced

Kentucky, 98WJ.

MO' bargains, Western Electric 284W microphone and stand, \$5.00: WE chest mik 322W, \$2.00: Signal antenna switch, \$1: RCA UM530 2½ ampere hot wire ammeter, \$1.50: RCA UL1655 RF choke, \$1: UL1008 oscillation transformer, used, \$3: Clips for same 25c each; UV 202 slightly used, \$2: RCA UP1016 plate-filament transformer \$12.50: RCA UM 578 500 voltmeter; \$6.50: RCA UM 579 1500 voltmeter; UP1656 filament transformer, 7½ volts, \$5: 2AHO, Wm. M. Derrick, 80 Leslie St., East Orange, N. J.

8LO selling out QRM business-Esco, Cardwell, Weston, RCA, all best equipment. Send for list to 8LO, Box 162, Sta. B, Toledo, Ohio.

HAMS: Discount 25% to 40% on parts, sets, and tubes. Myron Martien, Galion, Ohio,

QSI, cards—two colors, 150 \$1.20; Government cards, 150 \$2.50. Your advertising on 1/8 of address side, 75c extra. H. M. Selden, Cranesville Penn.

WAVEMETERS, ten fifty prepaid. Amateur bands, William Ford, Eldorado, Okla.

Q R A SECTION

50c straight with copy in following address form only:

IWV-Miles W. Weeks, 40 Norfolk Road, Brookline, Mass. 2FW-Otto J. Nilson, 188 Morningside Road, Yonkers, N. Y.

3AFJ-James L. Rubincam, 544 Harmony St., Coatesville, Pa.

3KP-4828 N. W. 16th St., Washington, D. C.

3PG-J. L. Trindle, Jr., Box 119, Oreland, Pa. 3VA-B. C. Algeo, Jr., Box 119, Oreland, Pa.

4DP-49 West 4th St., Atlanta, Georgia.

4ES-455 N. E. 28th St., Miami, Fla.

5AET-J. W. Hudgins, 104 Oakwood Ave., Huntsville, Ala.

5APO-E W. Blankenstein, Jr., Union & Madison Streets, Natchez, Miss.

5PT-Bruce A. Storey, General Delivery, Mart. Texas.

6AP-H. H. Crow, 118 Occidental Ave., Burlingame, Calif. 6CJW-H. H. Crow, 118 Occidental Ave., Burlingame,

Calif. 6DIG-Joe A. Bowers, Box 37, El Centro, Calif.

6JL-Harry M. Lindgren, General Delivery, Fort Bragg. Calif.

6SM-A. E. Ekdale, 159 S. El Molino Ave., Pasadena, Calif.

8AAH-W. W. Happy, 849 State Street, Traverse City, Mich.

8CFB--E. E. Hertel, Ameagle, Raleigh Co., West Virginia. SKR-W. D. Wakeman, 22 South St., Walton, N. Y. 8RD-C. H. Vincent, Packard Motor Speedway, Utica.

Mich. 9BZI-Robert W. Thielke, Box 342, Ackley, Iowa

SCFS-Henry W. Thielke, 612 Grant Ave., Waterloo, Iowa. 9CIY-CSU-William Ryder, Jr., 1115 Third Avenue,

North, Hibbing, Minn. 9CNB-E. I., Fletcher, 1837 Eddy St., Chicago, Illinois.

oa3WH—A. W. H. Chandler, "Cliffs House", Beach Rd., Beaumaris, Victoria, Australia.

KFLF-Yacht "Ripple", L. Elden Smith, 340 N. Painter Ave., Whittier, Calif.

RADIO OPERATORS WANTED

THE EASTERN RADIO INSTITUTE can train you quickly and thoroughly because:

MODERN AND EFFICIENT METHODS
THOROUGH INSTRUCTION under staff of
LICENSED COMMERCIAL OPERATORS
MODERN APPARATUS including SHORT WAVE
TRANSMITTER
EFFICIENT AND AUTO SCHOOL

THANSMILLER
FIFTEEN years a RADIO SCHOOL
THE OLDEST, LARGEST and MOST SUCCESSFUL
school in New England. RECOMMENDED BY THE
A. R. R. L.

Day or Evening Classes Start Every Monday. SPECIAL CODE CLASSES

Write for Illustrated Prospectus

EASTERN RADIO INSTITUTE 899 BOYLSTON STREET BOSTON, MASS.

RELIABLE **Transmitting Condensers**

OB-124	2	MFD-4000	volts	D.C.	working	 \$ 9.50
OB-144	4	MFD-4000	volts	D.C.	working	 16.90
OB-212	1	MFD-2000	volta	D.C.	working	 2.20
OB-224	2	MFD-2000	volts	D.C.	working	 4.00
OB-475	4	MFD-2000	volts	D.C.	working	 7.50
OB-1420	2	MFD-1000	volts	D.C.	working	 2.10
OB-1440	4	MFD-1000	volts	D.C.	working	 4.20

We make good on defective condensers

BRIMBERG & ORTH

277 Broadway

New York City

holesale Radio Cata

Our new 1928 catalog is jammed full of the newest offerings of nationally known radio parts, kits, sets, accessories, table and console cabnets, etc. Whatever your radio need may be it's in our 1928 catalog. Also contains Short Wave Section showing the finest receiving and transmitting apparatus. Write for this big catalog—and for our confidential discount sheet—but write immediately. 1928 WHOLESALA

SHURE RADIO CO., 337-H Madison St., Chicago, Ill.

Send for Samples of our Q S L and RADIOGRAM Cards - printed in three brillinat colors on Government (Stambed) Postad Cards, with your Name, Address and Call Number, 100 for \$3.00 or order direct from this Ad. Send no money, fust pay postman, plus postage. We also make Calling Cards, Personal Stationery, Wedding Invitations, etc. by our Raised Letter Process—no costly plates necessary, yet bears a unmistakable mark of distinction. Send for what interestsyou

THE METRO CRAFTSMEN, 100 West 40th St., New York

RADIO CATALO

Marine Radio Operating PAYS WELL!



I want you to take advantage of the big opportunities in marine radio operating.

Advancement in salary and rank is rapid in this fascinating work. And now the demand for trained men is growing more acute.

Study at home

Radio Institute of America offers the finest radio instruction obtainable — code, theory and practise. Qualifies you to pass the U. S. Government Commercial or Amateur License Examination. The low cost of the course makes it a real investment that pays dividends in higher wages. Study at home! Mail the coupon immediately for detailed description of the course.

Radio Institute of America 326-A Broadway, New York City

Send this in



RADIO INSTITUTE OF AMERICA 326-A Broadway, New York City

☐ Please send me full information about your Home Study Course of code and technical radio instruction which qualifies for the U. S. Government Commercial or Amateur Radio License.

☐ Please send me full information on your technical course for radio dealers, jobbers and salesmen.

Address

FOR YOUR CONVENIENCE QST'S INDEX OF ADVER-TISERS IN THIS ISSUE

Accusti-Cone Taboratories		87
Accusti-Cone Laboratories	54,	87 69
Aero Froducts, Inc.		85
Allen Bradley Company		$\frac{50}{70}$
Aerorox Wireless Corporation Alien Bradley Company Amateur Radio Specialty Co. American Auto & Radio Mfg. Company American Mechanical Laboratories American Sales Company	82,	
American Sales Company82, 84,	88,	89
American Transformer Company		$\frac{61}{77}$
Arcturus Radio Company		77 53
Aurlema, Inc., Ad. A.R.R.L. Apparatus A.R.R.L. Handbook	73,	80 89
4 D.D. I. Handbook		88 74
Brimberg & Orth		93
Browning-Drake Corporation	Co	63 rer
Buigess Battery Company		68
Central Radio Laboratories		$^{78}_{70}$
Burton-Hogers Company Central Radio Laboratories Chicago Radio Apparatus Co. Cornish Wire Company Crestadio Corporatiom Crosley Radio Corporation		83
Crosley Radio Corporation	_	89 75
Crosley Radio Corporation Cunningham, Inc., E. T. 2nd	Co	er 64
Deutschmann Company, Tobe Dongan Electric Mfg. Company Dubilier Condenser Company		86
Dubilier Condenser Company Dudlo Mfg. Corporation		$\frac{51}{71}$
Eastern Radio Institute		93
Eastern Radio Institute Electrad, Inc. Electric Specialty Co.		$\frac{62}{81}$
		67
Ensall Radio Laboratory		78 64
Fansteel Products Company Fast Co., John E. Formica Insulation Company		78
Frost Inc. Herbert H		59 83
General Radio Company		55
Grigsby-Grunow-Hinds Co.		4 1
General Radio Company Grebe & Company, A. H. Grigsby-Grunow-Hinds Co. Gross & Company, J. Gulf Radio School		87 78
Hamilton-Carr Corporation		72
Hamilton-Carr Corporation Hardwick Field, Inc. High Frequency Laboratories		68 58
Hull & Company, S. W.		88
Hull & Company, S. W. Jewell Electrical Instrument Co. Johnson Company, E. F.		$\frac{49}{62}$
Karas Electric Company		85
Karas Electric Company Klaus Radio & Electric Company		86
Leeds Radio Company Loomis Publishing Company		85 90
Marlo Electric Company Massachusetts Radio & Telegraph School		75
Metro Ciantamen		99 93
Miller-Weiles Company		74
National Carbon Company National Company, Inc.		95 48
Nicholson Electric Company		70
Omnigraph Mfg. Company		74
Pacent Electric Company		80
Parmater Products Company		76 74
Q.R.S. Music Company		88
Radiart Laboratories Company		86
Radio 2MA Company Radio Engineering Laboratories		90 79
Radio Institute of America		94 96
Raytheon Mfg. Company		2 82
Raytheon Mfg. Company Rectifier Engineering Service Rooney, John T.		90
Sangamo Electric Company		66 70
Scientific Radio Service		93
Shure Radio Company Southern Toy Company Sprague Specialties Company		$\frac{76}{75}$
Stering Mtg. Company		52 47
Stromberg Carison Telephone Milg Company		82
Teleplex Company		57
U. S. Naval Institute		66
Utility Radio Company		81
Van Doorn CompanyVibroplex Company		56 72
Weil's Curiosity Shop Western Radio Mfg. Company		80 66
		81 80
Weston Electrical Instrument Corp. Wingra Tool Company Wireless Specialty Apparatus Company		65
X-L Radio Laboratories		84
Yaxley Mfg. Company		60
		_

"Batteries can't be beat for plate power"

When you put on the cans and hear the buzzes, rattles and jazz of raw or partly rectified AC; and when in the midst of the racket you suddenly come on a smooth pure DC note, strong, steady, sharp, and easily readable — that's the station you start to copy.

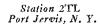
How about yourself, OM? Are you giving the other fellow the sort of sigs you prefer to read? Eveready Layerbilt "B"

Batteries are putting on the air every night the prettiest DC notes you can hear. And as for DX—well, just read this, from Jos. W. Gibbons, 2TL, Port Jervis, N. Y.: "Short waves travel far on low power . . . 7PH of Everett, Washington, heard my signals when using 90 volts of Eveready 'B' Battery for plate power."

2TL adds: "Having followed up radio since the old spark days, I find that Eveready



Mr. Jos. W. GIBBONS



Batteries have stood the test of time on both transmitter and receiver. The old timers know that 'B' batteries can't be beat for plate power for a good report,"

As far as we have been able to discover, the Eveready Layerbilt "B" Battery No. 486 is the longest-lasting, most economical "B" battery ever built, for both transmitters and receivers.


NATIONAL CARBON COMPANY, Inc. New York San Francisco

Unit of Union Carbide and Carbon Corporation Tuesday night is Eweready Hour Night—9 P. M., Eastern Standard Time, through the WEAF network.



-they last longer

Single Control



7-Tube

RETAIL PRICE Completely Assembled

Powerful 7-tube radio at factory price. Test it without spending a cent. We claim the Randolph Seven will out-perform any radio and we want you to satisfy yourself that it will. To do this, we will send you this powerful radio to try for 30 days. Test it for distance, clearness, ease of operation one and every other way you can. Unless it more than satisfies you, return it to us. Every Randolph set must make good before it is sold.

Battery All-Electric Operation

The Randolph Single Seven is sold for use with batteries or connected for operation direct to electric light socket—absolutely batteryless—no chargers or batteries—just plug in socket and tune in. 100% efficient either way. Its construction and performance have been tested and approved by leading radio engineers and authorities and leading radio and seignific publications. and leading radio and scientific publications.

Single Control—Illuminated Drum

One drum dial operated by one simple vernier control tunes in all stations with easy selectivity to tremendous volume. No overlapping of stations. Illuminated drum germits operation in the disrk. Volume control for finer volume modulation. This is a 7-tube tuned radio frequency receiver with power transformers and power amplification. Space wound solenoid coils. Full and completely shielded. A real receiver of the highest quality. Tremendous distance, wonderful tone quality, simple to operate.

The Randolph cabinets are in themselves beautiful pieces of furniture made of carefully selected solid buri walnut. Bas-relief bronze escutcheon plates are mounted on the dial panel. In design and appearance it is a cabinet worthy of the high-quality radio it contains. Solid walnut beautifully shaped surrounds the soft verdi-green panel.

Nothing has been spared to make the Randolph Seven the leading radio receiver. We are so sure that it will surpass even your best hopes that we know how safe we are in making the 30 day free trial ofter.

Read What Owners Say

I have logged more than 50 stations from coast te coast, —Lloyd Davenport, Littlefield, Texas. coast.

I have longed 52 stations from Cuba to Scattle-the act is a world beater. — J. Tampkinson, Detroit, Mich. Tour set is a revelation-has all others tied to the post for distance and selectivity.

— Waldo Fowers, Vergennes, Vermont.

On strength of its performance sold two more sets this week. T. Scanlow, Orlando, Florida.

Beautiful Ampliphonic Console Set

Made of the finest carefully selected solid walnut, Two-tone shaded finish. Has built-in cone loud-speaker that compares with any on the market and accurately reproduces high and low notes. Send for the folder today that shows this beautiful consists in full colors that shows this beautiful consists in full colors that were supported. For battery or all-electric operation ready to plug in and tune in. Write for complete descriptions.

RANDOLPH RADIO CORPORATION

711 W. Lake St. Dept. 119 Chicago, Ill.

Biggest Discounts to Agents and Dealers

WORK either full or part time and make big money. Tremendous ad-vertising campaign helps you sell. Regardless of whether you have ever sold before, be sure to get our proposition. The Randolph sells on first demonstration. Men and women both can make money this easy way. Get your demonstration set for 30 days FREE TRIAL.



Retail Price Single

Control

"Randolph New, modern, single control, 6-tube radie. Do not compare this set with old style 2 dial 6-tibe sets selling for same price. The Randolph 1928 Senjer Six pas been tested and approved by leading radio-dimensional control of the set selling for same price. The Randolph 1928 Senjer of hand-rubbed finish, Single control. Illuminated Drum with space for logging, Abacutety dependable and very selective. Sent it before you buy.

MAIL COUPON NOW

The Randolph Radio Corporation are pioneers in the manufacture of radios. All of its vast and minimited and perfecting of the Randolph Receivers. We know what it will do, Mail us the coupon now.

Use This Coupon Today!

Randolph Radio Corporation, 711 West Lake Street, Dept. 119 711 West Lake ! Chicago, Illinois

Send me full particulars about the RANDOLPH Six and Seven-Tube Table and Console Sets with details of your 30 Day FREE Trial Offer.

Name	
& Adress	

_State__ Mark here () if interested in Agent's proposition.

VITROHM RESISTORS and RHEOSTATS

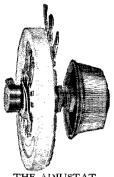
Vitrohm Radio Resistors

ARDLEONARD Resistors and Rheostats are now available to the experimenter and home constructor in 93 types and styles covering the resistance demands of every current supply circuit.

A few of these products are listed on this page. A full description is contained in Radio Bulletin 507 which will be sent you without charge.

"Vitrohm News", a monthly Bulletin covering circuits and items of interest to the radio fan. was first published in September. This copy and subsequent issues will be sent you upon request.





THE ADJUSTAT

The Adjustat

The Vitrohm Adjustat is a 15-step potentiometer connected rheostat adapted for use in all current supply circuits. Like all Vitrohm Products, the resistive element, wire, is embedded in and protected by fused-on vitreous

The Adjustat is priced at \$3.00.

TYDES

11110							
507-79	1 ohm	4000 m. a.	507-81	600 ohms	180 m. a		
507-71	2 ohms	3000 m. a.	507-75	1000 ohms	125 m. a		
		1500 m. a.	507-76	2250 ohms			
			507-84				
		800 m. a.		10,000 ohms			
507-80	50 ohms	650 m. a.	507-78	25,000 ohms	20 m, g		

Resistor 507-66

Vitrohm Resistor 507-66 is a transmitting grid leak for circuits up to and including 1000-watts inputs. It is particularly recommended for circuits employing the R. C. 4 A. UX852 Tube.

Total resistance 15,000 ohms, tapped at 5000 and 10,000 ohms, \$6.00,





Resistor 507-9

This resistor is for use in B & C Supply Circuits having an output under load of 180 volts. At this voltage, intermediate voltages of 22, 45. 67, 90 and 135 are available. Priced at \$6.75.

Vitrohm HEAVY DUTY Rheostat

The Vitrohm heavy duty Rheostat has 11 steps of adjustable resistance. It is particularly adaptable for use in series with transformer primaries to compensate for line voltage changes. These Rheostats are 4 inches in diameter and are arranged for either base or panel mounting, \$5.50.

TYPES


	X A L 1	
07-83	12.5 ohms	2200 m. a
17-59	20 ohms	2000 m. a
177-63	50 ohme	Tokiki) im la



VITROHM HEAVY DUTY RHEOSTAT

Ward Leonard tectric Company

resistor specialists for more than 35 years





Football and Amateur Radio By David H. Sloan*

OST universities operate a "gridgraph" to enable M OST universities operate a grouscape of students to enjoy the football games played by their teams away from home. This device, is a miniature football field, with the ball represented by a small movable lamp. Other lights are used to indicate the players, plays, score, time, etc. The indicate the players, plays, score, time, etc. The operation of this gridgraph depends upon information received by telegraph from the distant football field.

The members of the Rho Epsilon Radio Fraternity

at Washington State College have assumed the responsibility of getting this dope through by means of a portable radio outfit at the football field, and a receiver near the home auditorium. The dope is also broadcast play by play over the college BCL station

The first game reported by ham radio was with the University of Washington at Scattle, a distance of about 250 miles. 7RL took some junk to Howard Mason's shack in Scattle, and built a fifty-watt set which was installed in a hot dog stand at the stadium, and was soon QSO TUL at W. S. C. With 35 watts and was soon QSO 70L at W. S. C. With 35 watts input 7RL received an R4 signal during the first half of the game, and R7 toward the end. Since it was necessary to send single at 15 per, it was desirable to have a stronger signal for consistent results. Even with the low power we did get the dope through with sufficient detail for rebroadcasting as well as for the gridgraph.

The receiver used at the stadium was that in the portable set used by Mason at Point Barrow, Alaska, with the Wilkins expedition. The W. S. C. gang greatly appreciate the cooperation of the Seattle hams during this experiment. After the game about forty messages were received from W. S. C. congratulating

At the U. of Idaho game, a gridgraph was not desired, leaving KWSC only, to use our dope, so we tried phoning it over on 45 meters and rebroadcasting. it, but fading became severe in the second quarter, necessitating the use of the key, and reading the dope in the studio. This proved to be the better

After these two experiences we decided that a powerful radio telegraph set was the only way to get the dope through with any degree of certainty. Although not pleasant to copy, our present set is a 250 watter using about 500 watts of pure unadulterated ac in the plate circuit, and shoves out a steady within its present set of the plate circuit, and shoves out a steady within its present seed within the plate circuit, and shoves out a steady within its present seed within the plate circuit.

signal which is very easy to copy solid.

The school will usually send only one man to report the game, so he should get in touch with hams in the town where the game is to be played, and they can help arrange for power supply, antenna, etc., and can relieve the man at the key. The best ham to send on a trip like this is one who knows quite a little football, and who knows the players of his own

team.

This is a rather unusual use of ham radio, and is After half a day to set up the outfit and a big job. complete the testing, the operator must be complete the resting, the operator must be prepared to send steadily for three hours to cover the game satisfactorily. If he flops, there will be several thousand football fans to be pacified, but sa, oms, it sure is a fine feeling to have the fellows back home come back at you at the end with "Dit Dah Dit," and know that through your efforts a good many hundreds of fellows have almost seen the actual game, when, under normal conditions, the cost of travel would have prevented them from hearing anything but the

* 7RL, 1006 E. 2nd St., Ellensburg, Wash.

Radio on the Red River By Bradford Hearn*

N August 26th the River Steamboat Hustler was chartered by the Lions' Club of Shreveport for a trip down the Red River to Alexandria, a distance of 200 miles, to demonstrate the navigability of the river between these points. 5WY, Hugh Claycomb, installed his 50-watt short-wave transmitter and receiver on the boat, and 5APA, Jim Henry, went along as assistant operator. They were duly set up along as assistant operator. They were duly set up in the Captain's cabin, and were ready for business. They strung up an 30-meter antenna-counterpoise radiating system, and used the antenna as a Hertz

Iney string of all solutions and the antenna as a Hertz for 40-meter daylight operation.

The performance in the day time was no good at all. This worried the two operators considerably, and brought us into bad repute with the evening newspaper, the Journal, which expected to receive hourly press reports. The trouble was found to be caused by the coal smoke from the stack swinging back over the antenna generating an electrical charge of static (?) electricity. 5WY says that when the smoke came in contact with the antenna, the lead-in would cause the hair on a person's body to stand straight up, and that a spark would jump from the wire to the person's hand. This caused QRM in the receiver that sounded like a motor running. As the smoke came out whenever the boat was running, it was impossible for them to receive our Shreveport signals, and we at Shreveport were unable to hear my signals emitted by xm5WY. xnu5WY.

However, at night, 5WY QSY'd to 80 meters, and my station, 5ANC, was QSO constantly. We handled about 9000 words of press for the morning paper, Shreveport Times, in the three nights the boat was on its way, and there were 78 messages originated on board, all of which were received by 5ANC.

It was unfortunate that the 40-meter operation was

It was unfortunate that the 40-meter operation was not successful, as there were two 40-meter stations in Shreveport standing by for QSO: 5KH and 5AGJ. They stood watch from 9:00 a.m. to 7:00 p.m. daily on 40, and handled not a single message. They certainly deserve a lot of credit for the loyal manner in which they kept watch, as it was quite a strain. Anyway, amateur radio got itself before the public in a mighty big way, and lots of newspaper publicity was received. As a result of the advertisement amateur radio received, 5APA received a good job with a seismograph party surveying in Mississippi. They are using seismographs to map geological structure for oil companies, and are using low-power shortwaye radio stations at each seismograph to keep everything synchronized.

* 5ANC, 173 Albany Ave., Shreveport, La.

Radio in a Mining Camp

FROM a little place known as Leadpoint, Wash., comes a tale of good work on the part of one
Wesley Bell, 7AEP. He is working at the Gladstone Mine, in connection with radio ore finding

It seems that the camp employed a white cook who It seems that the camp employed a water data apparently delighted in seasoning the grub with files. Since the average man is not prone to consider a fly as a delicacy, this soon proved the cook's underdoing, and he was replaced by a Chinese cook. Now there exists among certain mining camps of the west. especially in the Coeur d'Alene section,—an un-written law that no Chinese are to be permitted.

This is the law of the worker, and is usually carried out. Consequently the placing of this Chinese cook angered the men, and they proceeded to quit their jobs and leave the camp without food or water.

That night 7AEP was on the job, and sent for transportation and relief through 7ABX. The message want through without a bitch make Adjusted to

went through without a hitch, and was delivered to

the Superintendent at a distant point, and he immediately dispatched supplies to the mine.

All went well until the following Sunday night. All went well until the following Sunday night. The men who had quit banded themselves together and appeared at the mine in a body, demanding that the cook be produced immediately. In an ugly mood, they mobbed and bound the unforunate cook and tossed him in a freight car for points unknown. 7AEP immediately shot the story to 7JC, who telegraphed it to Spokane, and the following morning the newspapers carried a front page story of the affair.

-Key Klicks.

The 6BJX Baguio Award

OTK, Mr. Fred Catel, among others accepted the friendly challenge of 6BJX which appeared in July QST, and, as a result, he (or his wife) will become the proud possessor of a genuine Baguio linen set, made by Philippine Island natives. The traffic figures that Catel produced were more than excellent, and we wish that there was room enough to give them all. It is certainly an outstanding bit of work, and 6BJX says, "I'm surely glad to know about 9DTK's work. My object in making the challenge was to bring to light at least one of the dark horses' (of course 9DTK is well-known, but not as well as he should be) that has been plugging sway all this time without getting a great deal of credit for it."

Time Savers

By George P. Taylor*

AM, by no means, an OT, and don't claim to be up to perfection at all in ordinary operating, but some hams are pretty slow. For instance, I was working a Texan and, having a message going his way said, "QTC", whereupon he answers politely, "QRU cul". I came back with, "QTC QRV 7", which brought forth the retort, "I sed QRU om cul", and signed off. After this I'll say, "I have a message here will you relay same?"

And why do they guess at your wavelength when they haven't the slightest idea what it is? One OM told me i was on 39 meters when I happened to know that I was on 42.6 meters. If they can't guess closer than that, they shouldn't guess at all.

Then we hear the familiar comeback "R R OK OM

Then we hear the familiar comeback "R R OK OM TNX", and find out that they understood not a word you had said. And too, "Ur sigs r6 wid ruc—". Just two words absolutely unnecessary, when "Ur rac

" suffices. When an "nu" station CQ's DX I never answer him When an "nu" station CQ's DX I never answer nm but frequently have to wade through forty consecutive CQ's before hearing, right at the end, "—DX DX 'nu'—". More time wasted! Also, how does the OB DX himself know whom this ham wants? And these lengthy CQ callers—why not boycott them by making it a point never to answer one when not broken by the call after the fifth consecutive CQ? I believe according like that would work like magic.

And say, when a fellow gives you a report of "R8 steady", and you come back at him about 10 per

And say, when a fellow gives you a report of "RR steady", and you come back at him about 10 per sending double, you're either due for a bawling out or else the other OM is too polite.

Two other of those unnecessary words are "QRA hr is". I am partially guilty of that, but I almost have to, as the first three letters of my city can be confused to sound like "hr", so if I omit "hr", they invariably ask for a QTA.

If some of the fellows (using rac) would only turn the detector tube off when sending and listen to their keying, they could improve their fists 100% easily. With just the audio tube on, your note drops to about rb, and is easy on both the phones and the ears.

The "Hamlettes", or new hams, might be excused for some of their mistakes, but if everyone would read and digest the "R and R" of the Communications Department, things would run more smoothly and have more snap,—whether DX, traffic, or ragchery and the property of the communications are snap,—whether DX, traffic, or ragchery and the property of the communications are snap,—whether DX, traffic, or ragchery and the property of the communications are snap,—whether DX, traffic, or ragchery and the property of the communications are snap,—whether DX, traffic, or ragchery and the property of the communications are snap,—whether DX and the property of the communications are snap,—whether DX and the property of the communications are snap,—whether DX and the property of the communi chewing.

* 9BAN, 728 Second St., Henderson, Ky.

NOTICE

During the past month a new Section Manager in the Michigan Section of the Ceutral Division has taken office. He is Dallas Wise, SCEP, 9187 Falcon Ave. Detroit, Mich. Please give your officials your cooperation in all they are attempting for your Section

cooperation in all they are attempting to a second the of A. R. L.

This month we are sorry to be obliged to record the resignation of the S. C. M. of the Eastern Massachusetts Section of the New England Division. S. C. M. Briggs' resignation is effective immediately, and E. L. Battey, 1UE, 155 Billings Rd. Norfolk Downs, Mass. will carry on the work until the election of a new S. C. M. To OM Briggs go all good withing from the yang.

wishes from the gang.

Due to this resignation and to vacancies in our line-up previously existing, nominating petitions for Section Communications Managers are hereby solicited from the following Sections:

Eastern New York Montana

East. Mass. Hawaii Del.-Md.-D. of C.

Washington

Section

Petitions to be valid must be filed on or before

Noon, November 5 Noon, November 5 Noon, November 5 Noon, November 5 Noon, November 5

Noon, November 5 Alaska The closing dates for receipt of nominating petitions in the Sections listed is given above either as previously announced or extended when necessary due to the failure of members in filing petitions in certain Sections. Petitions must be filed at A.R.R.L. Head-quarters on or before the time announced to be valid. quarters on or before the time announced to be valid. The proper form for momination was shown on page 45 of April 1926 QST. The candidate and five signera of a nominating petition for Section Communications Manager must be members of the A.R.R.L. in good standing and the signatures on the petition must be authentic or the petition will be thrown out as invalid. Members are urged to take initiative immediately, filling petitions for the officials of cond. Sec.

diately, filing petitions for the officials of each Section now operating under temporary officials, so that the work of organization can go forward every-where without further delay. -F. E. HANDY, Communications Manager.

OFFICIAL BROADCASTING STATIONS

Changes and Additions (Local Standard Time)
5ADA (38) Sun.; 9MN 10:30 pm Mon. Wed. Fri.

TRAFFIC BRIEFS

9CYQ (SCM Angus of Indiana) and 9CUD with five others mounted a five-watt set, both dynamotor and battery operated, on a 45-foot stern wheel house-boat, battery operated, on a 45-foot stern wheel house-boat, and set out from Cincinnati, going down the Ohio River to the mouth of the Kentucky, and up the Kentucky 180 miles. The set operated on 82 meters under the temporary call of 94P. Perfect contact was maintained by schedule with 9CLO at Indianapolis, as well as with 9DPJ and 9BKJ, with the exception of two nights. The failure one time was due to the antenna being carried away by a heavy sea. Considerable traffic was handled for the members of the expedition, including keeping the SCM in contact with his business at Indianapolis.

FOA4M says on a card to HQ, "I have a grouch. Please tell the gang to "sign off". After hearing several lately complaining to each other about no DX, or failure of their sigs to reach out, etc., etc., I patiently await their call signs, only to get. 'Hw? K'. Guess some of the gang would like a sight of my log." A word to the wise - !

6HU left for Washington Sept. 6, and, of course, the usual portable went with him. A portable loop transceiver with spark coil plate supply will be on 40 meters signing either 6AAF or 78L, depending on the location, until the latter part of October. Watch for him, fellows. A schedule will be kept with 6APP.

Station 5BH is owned by Mr. H. L. Sherwood, of Albuquerque, N. M., who is confined to his bed by a battle with tuberculosis. He is an oid pre-war op, and served 14 months in our Navy during the last war. Give him a call when you hear him!

Contact With Expeditions

TWENTY meters is rapidly becoming the fashionable band for expedition work, with WNP, WOBD, VOQ, and others continuing to push a large percentage of their traffic through on that band.

Hr msg fm Bowdoin Harbor, Labrador WNP nr 484 En msg im Bowdoin Harbor, Labrador WNP nr 424 Sept. I (via 3AKW) to A.R.R.L. Hartford, Conn. "Greetings om. Traffic totals for August at WNP are as follows: Forty meter band, sent 21, rec'd 23; Twenty meter band sent 202, rec'd 113, Total 359. Had several dead periods of two to three days in which no several dead periods of two to three days in which no signals heard at all on twenty, forty, or eighty meter bands. Nights of bright aurora seem hest for twenty meter work from experience to date. Have tried forty meters very little as signals generally poor on this band at all times. Schooner Radio, WOBD, starts home in day or so and Bowdoin all set for winter in Bowdoin Harbor, Labrador, twenty miles west of Nain. Using Armstrong transmitter on twenty meters of a smally with reports of new crystal tradii. meters dc supply with reports of near crystal steadiness on twenty. 9AFA of Calumet City, Ill., doing great work and is mainstay for Chicago traffic and contact with Field Museum. tKL deserves great credit also for work on eastern traffic. 1FL did much high speed work until their star operator "DH" went high speed work until their star operator "DH" went to sea on yacht. Schedules working smoothly with ICCZ, IFL, IKL, ISZ, SJQ and 9AFA, Nearly impossible QSO west coast regularly. Schooners Radio and Boudoin had smooth contact between Labrador and Baffinland on Boudoin's recent trip north until we hit dead spot. Work of amateur stations in keeping us in good contact with U. S. A. greatly appreciated by Commander MācMillan and entire party. Reglewing specific the state of the state

Following are the stations worked by WNP during August (obtained in message from Himoe which came via iCLM):

Forty Meter Band: iadw 1agg lekp 1zk 2bbc 2jc 2uo 4to 5aio 8akv 8bbg 8brf 8brp 8jq 8pl 9apv 9bwn nc-2al nx-1xl fm-8mb ebv8 kgbb wobd vde.

Twenty Meter Band:

lach laff layg layl lbbm lbvl lccz ickk lcue iff
lii lki lnf lry isz iue lvc lvw 2ahm 2amf 2awx
2bcg 2ckl 2dl 2jx 2va 2wc 3akw 3bqz 3ni 4fa 4km 4tu 2002 22RI 23X 2VR 2WC 3AKW 3DQZ 5M1 418 4KM1 414 58cl 5aft 5aft 5aft 5ag 5im 5q1 6bl 6col 6cov 6cyx 8adg Sakc 8akk 8ail 8aks 8alu 8aly 8ayo 8azo 8ben 8ccq 8cev 8clp 8cmb 8cpx 8dds 8ded 8dgx 8dkl 8dme 8jq 8kf 8vy 9adg 9adn 9aex 9ara 9avy 9afa 9btw 9bqy 9amy 0dgw 9dwn 9egg 9nm nc-lar nc-lir nc-8bt nc-3fc nc-4dp nc-4fv eb-4ww ek-4aap gi-2it wobd.

As usual, cards from all over have been pouring in for WNP all month, there being a card from most of the above stations, and from many more who report hearing the Bowdoin, among them being cards from: eg-2ayn, eg-2to, np-4sa, ss-2bn, and g-dx. a British receiving station.

Hr msg fm Nain, Labrador, WOBD nr 268 Aug. 16 (via 1SZ) to A. R. R. L. Hartford, Conn.
"We have been at our station site three weeks, and

"We have been at our station site three weeks, and may be here two weeks more. Forty meter conditions seem to be ok as far as reception is concerned, and can hear many first district stations r6: on forty at noon. We also get the NAA time fick at noon on 37, but we cannot get strong sigs south. QSO with WNP is handled at noon on 36 meters. Input here is to two type UV211 fifty watt radiotrons. The antenna and counterpoise are each only 12 feet long with an average height of 4 feet above deck. 73. Gold, WOBD."

There are cards for WOBD from lecz, Iry, Sdiv, emv. cb-4ck. cf-8hp, eg-5uw, and Mr. W. P. Jones of Newport, England.

VOQ

8DME has been keeping daily schedules with the Morrisey, and has handled a huge pile of good traffic In telling us about the month's work with VOQ, SIME says that trouble began on the 18th and no signals were heard until the 24th. Manley reporting that signals were neard until the 21th, Mainey reporting that probably the Northern Lights but the quiet hours on him, as he lost all sigs during this time. When SDME asked if Manley had had any trouble with the ship, he said no, and that if they had had any and been able to QSO, It wouldn't have done much good anyway, as no help could reach them, since they were in territory heretofore unreached by white men. Another time when they were QSO, Manley asked to QRT, as walrus were sighted and he wanted to go

hunting. It developed that he caught two by harpooning, after two misses. A nice relay was accomplished which ran something like this: 2UO-8DME-

bilished which ran something that this, 2000-man-WNP-8DME-VOQ-2UO.

In his letter 8DME says about the expedition: "They had fog most of the time, with a few nice clear days while in their farthest north position finally reaching Fury and Hecla straits, at the northeast corner of the continent. The fog froze in layers on the deck and rigging, and about one quarter of an inch of ice and rigging, and about one quarter of an inch of ice formed on the water during the short nights. Once they filled the tank with fresh water from the pools on the ice pans. The hunting was good, seals keeping them in fresh meat, tasting fine, although hard on their jaws. They now are on their way back south, and will probably arrive back in New York about the middle of October."

5BQ, 9CFN, 9DRD, and nc-4BT were QSO VOQ along with a good many others. 4PF, 1CCZ, 1BEY, 4RR, 7FE, 9CCH, 9HM and 9DUV report hearing signals from the Morrisey.

signals from the Morrisey.

KFLF

card from operator Smith of the yacht Ripple dated Aug. 5 says, "Have been having a great time in dated Aug. 5 says, "Have been having a great time in Hawaii. Sailing in a day or so for Papiti, Fijis, and Samoa so will get to see what radio is like in that part of the world." 9EFK reports working KFLF on Aug. 28, and taking a message from him which tells us that the yacht had reached Suva Harbour in the Fiji Islands and had had perfect communication every night since they left California. 9HM reports have increased from this work. hearing signals from this yacht.

A letter from Starr, the operator of the C. G. S. Stanley dated August 9, tells us, "Our main receiver got hit by lightning just about the time we left Halifax, and we have an absolutely rotten short wave aerial, so have been having a little difficulty in getting through. Land-locked harbors, have also been causing some trouble. We have been simply swamped with traffic of all kinds, most of which has been going via amateur stations, notably nc.1AR and nc.4FV ing via amateur stations, notably nc-1AR and nc-4FV. We have tried the short wave transmitter on several waves, but are back again on 37 meters as it seems to be very satisfactory."

1VE reports working VDE, and nc-9AQ and nc-9AI

have been working the expedition very consistently,

handling quite a bit of traffic.

KGBB, the Ungava, was heard calling CQ on twenty meters by 9CEI.

Ss-2BN informs us by radio gram that all QSL cards should be addressed care of ne-2BN. 4GP reports working ss-2BN.

Some Thoughts for the Traffic Handler

By A. W. McAuly*

T a meeting of the "PRR gang" held during the A T a meeting of the FINE game non-Atlantic Division Convention in Pittsburg last June, some points on general operating were discussed. Although proposed primarily for use in row work, these points should be useful to Official Relay Although proposed primarily for use in PRR

Since the time limit for message delivery is so short in PRR work, the fellows engaged in this work are much interested in any method of procedure work are much interested in any method of procedure that might lessen the chances of failure to deliver. However, there seems to be no "short cut" by which the trick is done. It was agreed that certain rules and practices are valuable aids, but that, after all, common sense methods and teamwork are the factors which will invariably produce the best results. Let us take a peek and see just what the "PRR gang"

as take a peek and see just what the "PRR gang" considers necessary in their work.

First—Be on the job. It is surprising how easily a schedule may fail if one or the other operator is only a few minutes off schedule. Clocks and watches must be checked frequently by a reliable standard, and the start made promptly on schedule time at both ends. Many ORS operators deliberately break a great number of their schedules. In the case of PRR, the operator who does this is uncermoniously dismissed from the ways. missed from the gang.

Second-Keep a fixed wavelength. Another thing that will easily knock a schedule flying, is this business of continually tinkering with the transmitter ad-

^{* 8}CEO, 309 Third St., Oakmont, Penna,

justments, thereby changing not only the wave, but oftenimes the note. Our fellow-operators naturally look for us where they last heard us, and they are listening for the kind of note we last had. If the adjustments have to changed, a careful recording of all the settings as well as the wavemeter reading should be kept so that we can get back exactly where we were working on the last schedule. This applies to the receiver us well. were working on the last schedule. This applies to the receiver as well. A changed detector tube will often shift the wave 5 or 6 degrees on the dial, and of course, this changes all of our dogged settings. Third—Choice of wave. When choosing our regular wave for traffic work, it is well to explore the band well for several days before making our choice, so

that we do not choose a wave which is being used regularly by one or more good stations in the region. Of course, it is not always possible to locate a spot entirely free from QRM, but we can generally locate so as to miss the few "landmark"

Fourth—Kind of note. Whether the note is ac, dc, or rac, does not matter nearly so much as whether or not it is steady in character. Often fairly strong or not it is steady in character. Often fairly strong signals are absolutely unreadable on account of a sputtering and gurgling note. The ideal signal for copying is one having every part of the characters of exactly the same pitch.

The above four considerations have been put

forth in the hopes that they will benefit some opera-tors who have been having difficulty in working schedules. A few little notes on general operating may not be amiss at this time.

When traffic has been cleared do not do a lot of promise outs calling, but rather do a lot of listening. We may be able to help someone with a QSQ or by relaying for stations having difficulty with a direct QSO. Learn to copy weak signals, and have patience with the slow operator. New men are often very conscientious, and will take great pains to help out, once they get the drift of what is wanted. The slogan of the PRR is the well-known, "Accuracy Counts."

With the Route Managers

By Lawrence A. Jones*

BY the time you have this in front of you, the month of October will be at month of October will be about ready to come into the picture, bringing with it increased activity everywhere. The rebuilding which has been going on all summer will be completed, and fellows will be settling down to another season's operating. Let's make it a real one—one we can all be proud to

Let's make it a real one—one we can an have go down on the records.

A few of the new RM report blanks were filled out this month, but we hardly have enough of them to work out any generally useful dope. Some of the schedules look suspiciously as though they were merely messed at. Don't do that, fellows. It would be guessed at. Don't do that, fellows. It would be much better not to list any at all than to guess at a bunch of 'em. In another month or so we're going to find some way to put all the information here in the magazine where everyone can make use of it, and you can readily understand that nothing but the magazine where everyone can make use of it, and you can readily understand that nothing but the magazine where everyone can make ing but the most reliable and certain of schedules should be included. Also, if you happen to have an idea that certain schedules may be cancelled within a short time from when you are making out your re-

snort time from when you are making out your report, it would be better not to list those.

"Rus" Sakkers, SDED, agrees with what we have been telling you in the following manner, "Not much doing in the line of skeds this month. I have found that 40 meters is a great deal too unreliable for sked work. Twenty meters is a bit better than forty, but best of all is 80. It is very reliable, and that is what we want."

We are mighty sorry to learn from Johnio Webb.

is what we want."

We are mikhty sorry to learn from Johnnie Webb, 4NE, that he will have to resign his RM position owing to a change in doctors. Webb has been among our most active fellows, and has done a lot toward stirring up the Florida gang. Our best wishes for a speedy recovery, OM, and let's hear from you.

ICTL the Asst. RM of Conn., tells us that after a sieve of 40-meter work, he has come up to eighty meters, where he says all RMs should be! He keeps a schedule with the Chief RM (LBHM) and with the SCM, and recommends that other RMs do the same thing in order to keep in closer touch with the doings of the section. He offers another suggestion, "A non-ORS is very likely to be a better

operator and QSR point than an ORS. Then it is up to the RM to get this station interested in being an ORS." Fred practices what he preaches, too!

an ONS." Fred practices what he preaches, too!

1AAL says that he has received a lot of requests for schedules already, and that by the looks of things it ought to be a very good season.

9DLD, RM of Wisconsin, says in part, "I certainly believe in 'Sunrise Parties' for QSO and QSR, as recommended by RMs 4NE and 9CZC. — 9BWZ and 9EMD hold high honors for giving the RM the most data on their traffic activities this month. It is and SEMD hold high nonors for giving the Am the most data on their traffic activities this month. It is hoped that a larger percentage of the stations who are operating will report, and that a larger per-centage of the license-holders will get on the air in our section. — I recommend very much that all RMs make special effort to get skeds with RMs in adjoining sections." Kemmeter is another one who practices what he preaches, and therefore knows that it is all good dope.

10C-BFT is resigning his position as RM of New Hampshire to take up the role of a "college boy".

Hampshire to take up the role of a "college boy". We are sorry to lose him, too, and wish him success in school. 11P, the Asst. RM will probably carry on. 1UE, RM of East Mass., says, "We need a station or stations in the vicinity of Brockton, New Bedford and Fall River for traffic work, as it is now practically impossible to QSR those points. Would also like to suggest that each ORS send, toward the end of each reporting month, either by card or radiogram a list of their active schedules to their RM."

2PF, the Brocklyn RM, says, "By this winter I think that most of the hams will be tired of working DX, and will settle down to handling traffic and improving their operating ability."

XEU, 3ZI, and those already mentioned sent in very nice lists of schedules and it is to be noped that a much greater number of you will do likewise this coming month.

this coming month.

this coming month.

The hook is just about clear. There are a number of good suggestions included in the above—not only for RMs, but for every station interested in real honest-to-goodness operating. Working DX is fine, and we all like it to a greater or a less extent, but why not wake up to the fact that there is nothing like short schedule traffic handling together with break-in operation to improve your fist, your copying speed and accuracy, and your tempers. It's a mighty fine feeling to work four or five stations every hour, and to have something to say to each one of hour, and to have something to say to each one of 'em. Give it a fair trial, and we'll guarantee that you'll like it!

20-Meter Reports

BYV (Framingham, Mass.), "Gosh, 20 meters

BYV (Framingham, Mass.), "Gosh. 20 meters sounds like a grave-yard after 11:00 p.m. Cau't we have some Aussies and Zedders on this band? Whenever they are on, we hear them. Tell the gang to get ready for this winter. 20 was great last winter—much louder and less QSS."

oa3WM (Vict., Aust.), "There are now several Australian stations on 20 meters, including 3LS, 3WM, 3KB, 3HR, 6SA, 2TM, 2NO, 4RB, 3ES, 2SH, 4CG, 2RC, 4BD, 7DX and 7CW. A fair amount of work has been done with the 'nu' hams.

SCLP (Toledo, O.), "I can only say that 20 is surely great in every way. It hasn't been quite as good as usual this last month due to so many fellows deserting it in favor of the 40-meter stockyards."

eg5YK (Cambridge, Eng.), "5YX is our star twenty-meter station, and he only uses around 10 waits actual input. He works the U. S. A. whenever he wants to, and has been heard in the 5th and 6th districts, 5YK, my own station uses around 35-40 watts, and QSO's most anywhere. 20 meters is the berries for everything. There is miles less static, less QRM from other stations, and everybody seems very willing to help with tests or chew the rag."

SAYA (Syracuse, N. Y.), "On 20 meters, more noticeable than on forty, there are days that are wonderful—days that are a real reward for staying on twenty and trying to work a lot of weak stations. The DX rolls in with fine volume and the foreigners are easy to work. This is what makes the column on twenty-meter reports, for the stations report only the results of the best days and not for the many ordinary and even poor days. But these good days are the exception, and the amateur who v-ntures down to twenty meters for the first time learns that this are the exception, and the amateur who ventures down to twenty meters for the first time learns that this band is just an ordinary good band, with its good and bad nights, and a band identical to 40 meters except that its contacts are usually 3 to 5 hours earlier."

^{*} Assistant to the Communications Manager.

9BZI (Ackley, Ia.), "For me, twenty meters proves to be the best wave for DX of any now used. Have been down there since the first of June, eb-4WW is by far the most consistent station on twenty here, with WNP second. Eg-5BY wants to have the gang listen for him on about 22.2 meters."

Np-4KD (Ensenada, P. R.), "20 meters continues to be vy FB. Best DX on 40 was 'eg' just once, while best DX on twenty is 'eb' almost at will in daylight. Personally, I have found a much better bunch of operators, better QSB's, and more steady QRH's on the twenty-meter band that I ever hope to find on the 40 or 80 bende". the 40 or 80 bands."

9AEX (St. Louis, Mo.), "I surely cannot understand why one day 20 meters should be so very good and the next day so very bad. Yesterday I worked a whole snag of stations, and conditions were glorious—today the band is dead. Then I look at the twenty-meter reports in QST and see all the praise it is getting. Where do those fellows live that they find such wonderful conditions?"

9CRD (Danville, Ky.), "This morning at 1:00 a.m.

2AMD (Catskill, N. Y.), "It have been working on all waves, but mostly on twenty, and with FB success. Several 'eg', 'el', 'eb', 'sb', stations, and loads of 'nu' and 'nc' have been worked."

6BQ (LaJolla, Calif.), "Been trying for a month to scare up some traffic on twenty but had poor success so far. Freak weather has made twenty erratic lately, although QSO with 'oa' and 'oz' seems reliable as forty before sunset there."

2BAC (White Plains, N. Y.), "Twenty meters sure is I'B. In three days I worked 'eg', 'eb', 'ei', WNP and others with a UX-210."

9BSK (Hammond, Ind.), tells us that he worked X2K on twenty-meter schedule, and that X2K gives the following dope: "The following U. S. stations deserve commendable mention for signal strength and consistency of reception during the entire voyage from Madagascar to McDonald Island: 9BSK, 7EK, 6ZAT, iCMX, 1RD, 2BRB, 4RY, 9DIJ, and 9DVS."

6CDK (Woodland, Calif.), "I am using one 50-watt tube on twenty, and find that it is a very good wave for DX except at time when 20-meter reception seems to be entirely dead here, although FB at Sacramento, 25 miles away." 6CDK sends us the following list of stations heard on twenty by oa2RX between 3 and 4 p.m. Aug. 7th: 8ALY, 8CCS, 8AHC, 8AJ, 1ASU, 6AGR. 6KG, 3BQZ, oh-6BDL, and eb-4WW.

3ZI reports QSO with ed7CZ on 20 meters, using one UX-210.

TRAFFIC BRIEFS

An expedition headed by Mr. E. C. La Rue, formerly of the National Geologic Survey, will attempt to navigate the Colorado River from Southern Utah navigate the Colorado Ever from Southern Utan straight through Grand Canyon. This bids fair to be a mighty interesting expedition, as only a small handful of men in the world's history have accomplished this, and it is a decidedly dangerous trip. Besides a 700-meter radio outfit, several cameramen, and a couple of Army officers, there will be a short-wave transmitter on which reports will be sent daily to amateurs. The call and exact wavelength of this transmitter is as yet unknown to us, so hams are urged to send a report to HQ if they hook up with this party.

6CHK claims the honor of playing the first checker game with Australia. One morning at 4:30 a.m. he hooked up with oa5WH and a game lasting until 5:55 am. was played, at which 6CHK says he was badly benten. FB1

6BJX recently arranged that a certain young lady in his city should be present at his station at the same time that her fiance located in the l'hilippines would be at op1BD. As soon as all four had agreed on the best time, the two stations got QSO, and the couple were thereby able to "talk" back and forth for an hour and a half. 6BJX says: "Had good QSO—r8 on both ends,—and got big kick out of it."
There seems to be no limit to the number of ineresting uses to which amateur radio can be put. What next?

BRASS POUNDERS' LEAGUE						
Call	Orig.	Del	. Rel.	Total		
SCRT	211	194	106	511		
9CV	221	199	8	428		
opiHR		91	194	424		
9AEK	201	217		418		
7BB	18	307	68	393		
6BJX	96	198	35	329		
1FL	29	27	213	269		
IAKS	20	32	208	260		
IIP	35	20	202	257		
GAMM	39	104	108	251		
3CFG	71	6	160	240		
6ALZ	35	9	186	230		
1BFT	93	35	90	218		
8AVK	43	20	154	217		
IUE	46	21	145	212		
8CGZ	2	2	200	204		
1BIG	28	75	100	203		
9BWZ	94	100	8	202		
5AIE	78	86	25	189		
8CMO	26	19	142	187		
6BHI	25	100	50	175		
8EU	39	34	92	165		
8CEO	5	20	132	157		
5DL	10	60	80	150		
9PU	25	8	116	149		
SDME	27	38	77	142		
IACH	16	97	22	135		
9CMV	60	20	52	132		
6BZC	2	9	118	129		
op1DR		6	60	126		
9 A.W.X		24	39	122		
9DLD	12	17	82	111		
6DKX	83	11	14	109		
9APY	46	36	26	108		
IAPL	10	11.	87	108		
9CNH	93	,	14	107		
oh6BU		20	4	107		
8BNW		12 21	81	106		
1MK	19		64	104		
9CLO	20	76	8	104		
1MR	25	74 41	4 44	103		
9DXG	17	41	82	102 102		
5JY	16	7	82 70	102		
3ADE 4NE	24 22	22	70 56	100		
SDOQ	22 29	9	62	100		
apuq	.m	_	62	100		

3CBT goes to the head of the class this month, with 9CV right on his heels, and say,—just take a look at the numbers in the "Del." column. 9AEK, 6BJX, 6AMM, 9BWZ, and 6BHI, all boast of 100 or more delivered during the thirty days. the thirty days. Once more we can safely say that it is schedules—good old reliable schedules— that are doing the work. It doesn't make any difference whether they are with Alaska. China, P. I., and expeditions, or the fellow in the next town, just as long as they are regular and reliable. Now let's see a whopping big BPL list in next month's QST. It's up to you!

TRAFFIC BRIEFS

E. H. Fritschel, nu2DC ex nu9UQ, is now located at Montevideo, Uruguay, engaged in some short-wave installation work for the General Electric Co. He may be reached by radio through su2AK, about the only Montevideo station using as much as 100 watts power. Each Monday night su2AK keeps a schedule for a couple of hours with nu2AHM at Schenectady. Weekly reports to the different G. E, departments are handled by amateur radio, and a perfect informal contact thus maintained. All the QSO's are on the 20 meter band!

2BO of Brooklyn, N. Y., recently originated a message for Los Angeles, giving it to 6BSL in San Francisco. It was relayed to Los Angeles, and an answer returned to Brooklyn in just twenty-one minutes from the filing time. FB QSR!

2AGU says. "While showing Hancock of NEZB one 2AGU says, "While showing Hancock of NEZB one of my new QSL cards, a fellow walked up to us and asked who 2AGU was. The fellow turned out to be 6APK of the west coast! A few days later, while walking with 2ABP, he noticed an ARRL emblem on a Ford car. Upon locating the owner, we learned that he was KKL5 of Germany. What next?"

Modern Relay Stations Porter H. Quinby*

HE present day relay station as owned and operated by the highly developed type of amateur we now find in the membership of our dear old A.R.R.L. is representative of the composite growth of the radio art and its affiliated fields of endeavor. It is the melting pot where the gold of real advancement is tested and separated from the dross of unproven theory. In a modern relay station, of the type we wish to describe, we find evidence of all the attributes and qualities that make for success

the attributes and qualities that make for success in any venture.

We find simplicity. No superfluous machinery or equipment. None of the "doodads" designed to complicate the working parts and confuse the layman visitor. There are none of those hair-brained mechanisms so easy to get out of adjustment, and so difficult to recondition. Then we find accuracy. This is apparent not only in the way the apparatus is built, but in the way it is maintained and operated. Next we see efficiency and system, coupled together with thrift and progress. The apparatus is rugged and sturdy. It is adjusted to maximum efficiency, expressed not in antenna current but as a ratio of watts output to watts input. Its operation is simple watts output to watts input. Its operation is simple and systematic, requiring a minimum of maintenance. Its construction shows continuous improvement and development with a minimum of expenditure that is in keeping with the amateur's slender purse.

These things sound idealistic and a little overdone.

These things sound idealistic and a little overdone. If they are kept in mind when we overhaul our station they should result in an improvement well worth the effort required. Let us now describe a receiver that will meet at least a few of these requirements. It is not supposed to be the best receiver, nor the best circuit, but it is good enough to fulfill our requirements and has been given a gruelling test in actual service, handling heavy traffic schedules in a highly satisfactory manner.

gruelling test in actual service, handling heavy traffic schedules in a highly satisfactory manner. The circuit is the ordinary tuned grid, fixed tickler arrangement with a throttle condenser to control oscillation. Here is inovation number one. We felt the usual system of using a few turns wound on a three-inch diameter form was wrong. The form factor of these coils is poor. The magnetic field is too large. What we need is coils of smaller diameter in proportion to their length. This is especially true on our lower wave bands. Then our present plug-in system is too cumbersome and expensive. To avoid these difficulties, we now use a device that gives us a smaller coil and an admirable plug-in system at very little cost. We take an old burnt out tube with a bakelite base and remove the glass and wires by the application of heat. We then wind out the wires by the application of heat. We then wind our grid and tickler coils on this base and run the four leads down to the four prongs on the base and solder securely. For plug-in purposes we simply wire a UX-type socket into the tuner in place of the usual plug-in mounting. The antenna coil continue. sists of one or two turns wound around the bottom of the sucket, and requires no further attention. To those who would protest the losses introduced by the bakelite tube base and socket, we might say that with these coils the average signal strength went up two points on the R scale over the regular type of coil. In addition to this, the magnetic field was sufficiently reduced to permit break-in operation with sufficiently reduced to permit break-in operation with a transmitter that blocked the same receiver using larger coils. We therefore suggest that the form factor of a coil is at least as important as its dielectric iosses. Let us now turn our attention to capacity. The usual tuning condenser on the 80-meter band takes us from about 60 to 100 meters. Our 80-meter band covers but one fourth the dial. This is bad since it gives poor separation between stations, increases QRM and makes our dial only twenty-five per cent useful. Also, these condensers have large plates and heavy end plates that pick up considerable energy from our own transmitter, and have large places and neavy cut places that place up considerable energy from our own transmitter, and hamper break-in. So, in choosing condensers for this receiver we decided, after much shopping, upon a very small five-plate, midget type of condenser often used for neutralizing broadcast receivers, and selling for about twenty-five cents. These condensers have no heavy end plates, and use a minimum of metal in their construction. The main consideration is to choose one with good bearings so it will maintain calibration. They are admirably suited to our use since they comfortably cover one amateur wave

band with very little margin at either end, give a good separation of stations and make our dial about 95% useful. An additional advantage is that we do not hear off-wave stations and thus discourage their operation. By choosing proper values for our tickler operation. By choosing proper values for our tosaic coil we can use the same size condenser to control regeneration. In this set, the tickler has so little effect on the wavelength, that the tuning dial may be calibrated directly in meters with white ink, and will maintain its calibration with a high degree of accuracy. In place of the conventional r.f. we use an ordinary grid leak mounting. The take any value of resistance wanted, and, if a choke is desired, can be made by removing the works from a tubular grid leak, winding the space full of fine insulated wire, jumble fushion, and soldering the insulated wire, jumble fashion, and soldering the ends to the metal terminals. It can then be plugged in as desired. This about covers the unusual features of the receiver. Goils for work with foreign countries may be built for the 80- to 45-meter band. One stage of amplification is used, and to simplify wiring, jacks are omitted and 45 volts of B are used wiring, jacks are omitted and 45 volts of B are used on both tubes, giving ample signal strength for phones. Bell wire is used for wiring, the leads made very short, and the whole receiver is surprisingly small and compact. A vernier dial may be used for tuning, but an ordinary knob is sufficient for regeneration control. One stunt may be of interest. When QRN or a power leak gets bothersome, it is usually possible to read the signais thru it, by removing the ground wire and grid leak. This reduces the signal strength some, but the noise is reduced much more. It is not possible, however, to use break-in with this arrangement, as the detector is unstable has a "free grid" and will block. But it

will make a signal readable when other means fail We believe it is both unnecessary and undesirable to We believe it is both unnecessary and undesirable to go into as much detail with the transmitter as we have the receiver. Just a few suggestions may be useful. Simplicity is of first importance. The Hartley circuit is as simple as any we have, and uses a minimum of apparatus. A one tube circuit is the easiest to handle, and a UX-210 with only a few hundred volts on the plate is all a good traffic station requires. The set should be mechanically rigid and free from vibration. The parts should be mounted so an accidental jar will not dislodge them or change their adjustment. The set should be or change their adjustment. The set should be calibrated and adjustments marked for several wavecalibrated and adjustments marked for several wavelengths within the band in use, so rapid QSY is possible to definite wavelengths, with a minimum of readjustment. This saves time and temper when further QSO is impossible on your regular wave due to QRM. However, a QSY is very trying when the operator must make a complete readjustment of the transmitter, and does not know just where he is going to land or how soon he will get there. Otherwise good stations are often weak on this noint going to land or how soon he will get there. Other-wise good stations are often weak on this point when there is really no excuse for it. One regular vacave is essential as it shortly becomes a part of our identity on the air. The operator with a couple of additional ones up his sleeve and ready for immediate use has a big advantage over the "hit and miss artist." Remote control is not difficult to install and has its advantages in making break-in work account odde. And heath-in we believe, is slowed. against odds. And break-in, we believe, is almost necessary in the modern relay station. Remote control also has the advantage of removing a.c. from the operating table. This cuts down induction hum and line noises in the receiver. Good this are shown in past issues of QST. Good methods for enter into a discussion of antenna systems here, as the subject is too broad to cover in this paper. Suffice it to say that most any system will work if built and adjusted with ordinary care.

One very essential part of the station is a good wavemeter. "All Gaul is divided into three parts", but a wavemeter needs four. The first three are a coil, condenser and indicating device. The fourth is calibration. A coil and condenser are usually on hand. A 10c flash light bulb will serve as an indicator, and good calibration is easily obtained from the cator, and good calibration is easily obtained from the O.W.L.S. and standard frequency stations operating regularly. There really is no excuse for not having a good wavemeter. Volumes could be said on the operation and conduct of a station while on the air. These points are discussed at length in our A.R.R.L. Handbook together with a full measure of constructional dope. There are a few things a good operator always does on the air that distinguishes him from the rest. We all want to be good ops, so we will do these things as a matter of course. We will always be brief and omit the unnecessary and meaningless signals that make the other fellow

^{*9}DXY, 1034 Planters' Building, St. Louis, Mo.

lose his patience. We will always be courteous and co-operative no matter how badly we think the other fellow needs a bawling out. We will not send faster than our normal receiving speed, nor go back at the other fellow any faster than he came to us. He is probably indicating, by his own speed, the speed he wants us to use with him. We will make our letters smooth and uniform, giving no one a chance to say our spacing is bad. We will not QSZ until requested. We will ask for QRS in preference to QSZ. It often does the trick, and haven't you to QSZ. It often does the trick, and haven't you noticed that only good ops will ask for QRS? Of course, a good relay station must handle traffic. But how does he get all this traffic? Let us turn to the BPL in the last three or four issues of QST. There we see many stations handling hundreds of messages each month, regularly. Pick out one you know and ask him how he does it. He will always say schrdules. That does the trick. If you want traffic, ask your Route Manager to fix you up with some good schedules. He probably has inquiries from other stations and other Route Managers for some good schedules and can fix you up pronto. Then you are all set. Keep schedules and the traffic will pile up before you realize it. Moreover, handling traffic on schedules will make you a real op.

Now just one more suggestion. Something to think over at your leisure. If, after CQ-ing, we invariably started at the bottom of the band and tuned upward, the fellow answering us would know about how long he would need to call before we either heard him or had passed him by. If he were in the lower end he would have to start quickly, to the BPL in the last three or four issues of QST.

in the lower end he would have to start quickly, in the lower end he would have to start quickly, but could soon stop and listen, knowing we either heard him or missed him. If in the upper end, he could wait a few seconds before starting, knowing it would take us some time to tune up to his wave. This might appear advantageous to those on the lower end, but this is not necessarily true. For, as more stations took up advantageous positions on the lower end, the QRM would be worse there, and many would be passed by on account of it, so the fellows on the upper end would reap the benefit, after all. The thing would probably adjust itself very nicely and the overall QRM in the band would be somewhat less.

be somewhat less.

A few fundamental points made use of in revamping our stations will yield big returns and simplify our efforts.

TRAFFIC BRIEFS

4CK uses "QWX" to mean our old friend, "Hws ur wx om?" He says that every one seems to understand what he means by QWX and that it saves lots of time in operating.

A year ago 6BJX delivered a birth announcement message from the Philippine Islands to a party in Brooklyn, N. Y. Now he has the pleasant task of sending a birthday greeting message to the young Mr. He says his schedule with P. I. is still going strong, and he hopes to be able to handle another message like this next year. Good work!

Mickey Doran, operator of KDDS, enroute San Pedro micrey horan, operator of KDDS, enroute San Fedro from Yokohama, tells us that the seagoing ops sometimes have a heck of a job getting long wave press on account of QRN. At such times the short wave schedules of nu2U0 and NAA-NSS are their only hope. Every now and then some amateur gets himself planted squarely on top of one of these stations self planted squarely on top of one of these stations and proceeds to gum up the works, thus destroying the last and only hope for getting press. There isn't any need for this, fellows, so let's watch our step. nu2UO sends its press on 40.5 meters at 1 AM, EST, and NAA-NSS does its stuff at 2 AM EST. AM, ED1, and MAA-MS does its stuff at 2 AM EST, on 37.4 meters (which is forbidden fruit to us, but some of us eat it anyway). So now you know where and when these stations send their press, and it will be much appreciated if you will leave the air clear for them at the proper time. Doran also says that the 6th, 7th, and 9th district hams cause the most QRM.

1AJK, together with 1BIG, 1KL, and 1BMS, was out as Radioman 1st class in the May war manoeuvers with the USNR. He worked out of Newport, as a member of the Blue fleet, on a U. S. tug.

When WGY of Schenectady recently broadcast a program for the benefit of Australia, news came to the gram for the benefit of Australia, news came to the studio just three minutes after the program began, that the program was being picked up in Australia with unusual strength. How come? An amateur near Schenectady (unfortunately the report we have does not give his call) copied a bulletin from an Australian ham giving the information, and immediately phoned it to WGY. FB work!

Here's an idea, gang. 8DCM and 8VZ-AYP live just a block apart, and both work on the same band. Most of you know from experience what this would result in. But these two stations put their heads together, and figured a way out of the difficulty of QRMing each other. Both listen for a CQ at the same time, both call the same station, and both sign off at the same time. Then if either one of them raises the station, he works him for a while, and then has him QRX for the other one. In this way both have worked a Hawaiian and 6 or 7 sixes, not to mention a three way break-in with 6AD. This is surely an FB idea for any of you fellows who have difficulty working through each other.

Mr. Kari Zint, operator of KNT, Zane Gray's yacht Fisherman, notifies us that he will have to change his operating hours to Tuesday and Friday nights, U.S. Time. Look for KNT each Tuesday and Friday on 36 meters.

1ALW has been living in a veritable "ham's Paradise" for the last few months. Having worked many South Americans on the air, he decided there was nothing left to do but to go down and see them. Result: A hurried renewal of his commercial ticket followed by an excellent berth on a South America bound steamer. ALW says no one could be more hospitable than the hams down there, and he has spent many a delightful week with them. It is certainly a wonderful experience, art. We wouldn't mind it ourselves.

8BQ says that a message file rack consisting of five spaces, each wide and deep enough for a standard message blank, and about three inches high, tells him at once if he has traffic for a fellow. The five compartments are labeled North, South, East. West, and Cleared. Try it gang, and maybe we'll have less of the well known digging through files accompanied by eseries of dit-dah-dit-dit's on the law

We're hearing a lot these days about saving time and energy in operating A whole flock of you have suggestions to make, but some are missing something that will not only save time, but make QSOs nine times as anappy and enjoyable. Yes, you've guessed it, it's Break-In. Bk-in will make more QSO's possible in your available operating time. When talking to your friend on the treet corner you don't mention his your friend on the treet corner you don't mention his name and your own five times before saying some-thing to him, do you? Then why insist on doing it on the air. Dig up the dope on it, and fixe up a nice little bk-in system for yourself. Your money back if not satisfied after two weeks' trial.

The Los Angeles Chamber of Commerce has had twenty thousand handsome QSL-cards printed up, free on request to any amateur in Los Angeles county California (apply to 6BKJ). These cards are photographic prints, and each one has six different views of interesting places about Los Angeles. By working a number of L. A. stations Eastern and foreign amateurs may be able to collect the whole series of cards. This is a great idea, and we hope more progressive cities will follow suit.

Some of you realize the value of schedules, but are unable to keep any due to irregular operating hours. SCM Angus, 9CYQ, was in this boat, but gives us his method of getting around the difficulty while still retaining all the advantages of schedule work. All the stations with whom he works regularly, as All the stations with whom he works regularly, as well as his own, always stay on the same wavelength. The stations in the group know that each will he on between certain hours if possible to be on at all. So when any station CQ's or SK's, he proceeds to listen for a moment on the stations with whom he has the agreement. 'S good dope, gang. Try it, OM.

delivery Sometimes message delivery can be made through a third party not able to acknowledge the radiogram overheard but who is in direct contact with the person addressed in the message and thus able to hand him a confirmation copy much sooner than it would be possible to secure a delivery otherwise. It it not good radio etiquette to deliver such messages without explaining the circumstances under which they were copied, as a direct delivery discredits the operator who acknowledge the message but who through no fault of his own could not deliver so promptly. With a suitable note of explanation, such deliveries can often improve A.R.R.L. service and win public commendation, however. An message can be made planation, such deliveries can often improve A.K.L. service and win public commendation, however. An operator's oath of secrecy prevents him from giving out information of any sort to any person except the addressee of a message. It is in no manner unethical to deliver an unofficial copy of a radiogram, if you do it to improve the speed of handling a message or to insure certain and prompt delivery. To make the meaning clear let us cite an excellent example of the advantages of such a delivery that

To make the meaning clear let us cite an excellent example of the advantages of such a delivery that actually took place during the last month.

San Francisco and Los Angeles are about 450 miles apart. On the evening of August 18, 620 at San Francisco copied two messages addressed to people in San Francisco and one whose destination was Los Angeles heing sent by 6BUC at Honolulu and copied by 6BVG at Los Angeles. Knowing that the only possibility of quick delivery of the messages was by long distance telephone from Los

Angeles (a very expensive sort of delivery, too, it must be remembered) or by radio relay up the coast (a procedure that might take valuable time), 6ZD preserved the unofficial copies of the three messages. The next morning it was found possible to deliver one message in person, taking a reply to send to Honolulu which reached its destination many days in advance of the roply to a message not so promptly delivered. This delivery was to the gentle-

uays in advance of the roply to a message hot so promptly delivered. This delivery was to the gentleman addressed at Los Angeles, who spent the night on the train between Los Angeles and San Francisco in order to get the first boat back to Honolulu. If it had not been for a lucky chain of circumstances this message would never have gotten through and there would never have been a reply. The other messages were both delivered unofficially by telephone to the addressees in San Francisco who naturally were impressed with the good service. FB, 6ZD1 This incident can also be used as one more example to illustrate the value of working on schedule with stations whose position in the wave band is accurately known and not changed. Working stations direct and on schedule is the surest as well as the quickest way to handle traffic. Although it is believed that a direct San Francisco-Honolulu traffic circuit is now in operation for just such emergencies as this, it appears that here is a golden opportunity for some work by the newly appointed Route Managers in establishing some inter-state and point-to-point routes to take better care of messages for local and semi-local delivery.

DIVISIONAL REPORTS

WESTERN NEW YORK—SCM, C. S. Taylor, SPJ
—Reports are very scant owing. W—Reports are very scant owing to summer vacations, etc. 8ADG worked WNP, VOQ and eb4WW. 8AHC worked VOQ, WNP, New Zealand and Europe on 20. 8ANX has discovered all the power leaks around his station and remedied the same. 8ARG rope on 20. SAINA has discovered all the power leaks around his station and remedied the same. SARG won the power transformer at Rochester Convention and will have it in operation soon. SAYU has had several visiting hams at his station during the summer, SBCM worked the west coast and kept schedules with 3NF. SBIW has schedules with 1AGH and SAYU. SBLP worked ef2PM, Hawaii and New Zealand on a UX210 with indoor antenna. SBMJ worked every U. S. Dist, and a few foreigners. SBUJ worked every U. S. Dist, and a few foreigners. SBUJ worked the west coast but no schedules or traffic. SBYE handled one message. SCNT and SCPC handled traffic. SCVJ handled VQQ messages. SCYK handled quite a bit of traffic. SDHX has schedules with SEW and 2CEP. SDME handled Hudson Bay Canadian Govt. reports from CKA. SKS reports sigs from WNP. SPJ has two new ons, SAAW and 1YB. STH has also been busy with traffic and convincing BCLs that the A.R.R.L means business when it comes to relaying messages, SBLI will have an assistant op soon—whom he taught the code.

that the A.R.R.L means business when it comes to relaying messages, SBLI will have an assistant op soon—whom he taught the code.

Traffic: SDME 142, SPHX 55, SCVJ 54, SCYK 67, SBLP 17, SCNT 17, SADG 14, SAIL 14, SBCM 12, SBMJ 10, SAYU 9, SANT 9, SKS 7, STH 6, SAHC 5, SCPC 5, SRYE 1, SPJ 28, SBLI 30.

EASTERN PENNSYLVANIA—SCM, H. M. Walleze, SBQ—The usual gang reported this month but many of the reports were late. I see no excuse for this, fellows, RM, SEU set a darned good example by completely rebuilding his xmitter without missing a sked. 20 meters is being rapidly deserted by traffic men. Quite a few new ORS have been appointed and a lot more duds QSK'd. Things look fine for a big winter. Let's go!

SEU still complains of the lack of cooperation from the boys on skeds. 3AIY is pepping up the Phila. gang a lot. SCGZ wrecked that pet bug! 3HH is active on 80 and has installed a new 20 meter rig. And SWH came to life again. 22M broke his 80 meter xtal. 3AFJ, 3MQ, 3AFA and 3LC are new ORS. 3ADE swears he is going to keep in the BPL all winter. So. Phila. is kept red hot by 3HD, A new antenna and new stick had 3HD busy this month. A 210 went west for 3NF. 3CDS at last decided to get up on 80. 3AWT was not on as much as usual. 3BIR is tearing out well from the new location. Gates and Heiser make a good team there. SCMO has an awful wallop now. SAVK keeps his old pace and SBQ is a faithful worker. 3BFL promises better totals. Let's have 'em, OM. 20 meters fell iocation. Gates and Heiser make a good team there. 8CMO has an awful wallop now. 8AVK keeps his old pace and 8BQ is a faithful worker. 3BFL promises better totals. Let's have 'em, OM. 20 meters fell through for 3BMS. 8ADQ is about sick of trying to work on 40. Hi. 3QY says things are active in Phila. 8WJ is going to QRO soon. 8BQ is on again when the mail basket is clear. Four routing of traffic has 8CW's goat.

Traffic: 3CBT 511, SAVK 217, SCGZ 204, SCMO 187, SEU 165, SADE 101, SLC 60, SAIY 36, SCW 35, 8BIR 32, SRQ 26, SAFJ 24, SAWT 24, SBMS 23, 8WH

21. 3AFA 20, 3NP 19, 3HD 13, 3CDS 13, 3QY 8, 3NF 6, 3MQ 5, 3BFL 4, 3ZM 4.
WESTERN PENNSYLVANIA—SCM, G. L. Cross-WESTERN PENNSYLVANIA—SCM, G. L. Crossley, SXE—Message reports are very low this month. Can't biame you any gang, because we all like to go on vacation. This, however, is no excuse for not at least sending in that report card. There are several cancellations this month due to failure to report for the successive three months. Our new RM, 8GI is on the job as he sent in quite a nice report this month and will likely be enclosed in the RM reports. SAWR, SBM, SDFY and SBJW are off for repairs. SBRR and SBJW will be on soon. SCRR reports SBRR and SBJW will be on soon. SCRR reports QRM from the YL. SBBL reports bad weather for DX. SBHN is the only active station in Eric this last month, the rest of the gang being on vacation. SBGB and SBDJ were over to the Ohio State Convention from Eric. SGI was also over and reports a very good convention. SGI has been working all of his schedules and has been working WNP. ing all of his schedules and has been working WNP. SXE also handled a few messages for WNP to Chicago. SCEO has some fine schedules. SDOQ is using a 202 on 20 meters. SCES is using a ½ wave Hertz on 5 meters. SDNO is having trouble with the BCLs. SDIP is doing some traffic. SAPC is moving. SGK worked 22 stations in the last month and says that traffic is very low. SAJU is having trouble with the power supply. SDKS also reports little action on the air. SAXM has a new transformer working on 40 meters. SAKI reports that 33 out of 83 messages sent to places in U. S. and foreign have been delivered. SARC visited HQ and 1MK and reports the QRM at 1MK is no joke and is all that it's cracked up to be. Look in the route manager's report for the reports of 8GL. Very soon the ORS will receive a letter from your SCM and RM. SAYH handled no messages but built a new transmitter and receiver.

Traffic: SCEO 157, 8DOQ 100, SAKI 83, SGI 63, SAMU 56, SCFR 40, SXE 36, 8BGW 16, 8DKS 16, SAJU 12, SDIP 12, SCRK 11, 8DNO 10, SBRM 6, SARC 6, SBBL 6, SCES 4,

SARC 6, SBBL 6, SCES 4,

SOUTHERN NEW JERSEY—SCM, H. W. Densham, 3EH—Awfully sorry, gang, that I fell down on the reports last month. Was tied up many miles away from home until it was too late to get the dope to Headquarters. A number of the ORS did not report this month, Are you all on vacations? Take a minute, fellows, and drop me a card at reporting time so the SCM files will show who is active and who is not. 3CFG ground out 200 messages in five days, sixty in one night. That boy must be another of the sleepless wonders, 3ZI advises that two new stations have opened up in Trenton, 3BSD and 3VE. The SCM would like to have their traffic reports each month. 3UT, our old dependable at the shore, tells us the sad news that his station will close down for the school term as he is going to R.P.I. this year. 3VM, a new man in this Section, reports that he will be on the air in early Sept. on 20 and 40. ond 40.
Traffic: 3CFG 240. 3KJ 1, 3ZI 19. 3VM 2.
MARYLAND-DELAWARE-DIST, OF COLUMBIA

QST FOR OCTOBER, 1927

SCM. A. B. Goodall, 3AB-3 CAB takes the lead this month with 60 msgs, handled. 3BWT is going to get married, but says positively that 3BWT will stay on the air even though he may have to give up his RM appointment. Congratulations from the gang. Ep. 2CGC has been too busy for radio work, 3CFX, 3ALF and 3CE have been away on vacations.

Traffic: 3CFX 2, 3CAB 60, 3BWT 21.

CENTRAL DIVISION

NDIANA—SCM, D. J. Angus, 9CYG—9CMQ blew his 50-watter and now is considering putting in an x52. 9AGR is on with 100 watts on 80 meters, 9BKR is the most active Muncie station, having worked nearly 100 hams in a week. 9EJU is rebuilding his short wave set. 9CYQ is experimenting with crystal control. 9EKW is going good again on 80. 9RS is putting in crystal, 9CMJ is back on 40 meters from 20. 9DXH is going to change from 40 to 80 meters, 9AIN worked regularly and handled some important police traffic. He is the RM for Indiana No. 5 and is doing fine work building up his district. Has 22 stations. 9ABW has a new 80 meter transmitter and wants schedules. 9AEB will be on consistently now and wants traffic. 9RKJ has a new xtal set going on 80 and sure is FB. 9AYO going again on 40 and wants schedules. 9BCM is on for the winter grind now. 9CNC has his new set going on 39 new but reports a little trouble with NDIANA-SCM, D. J. Angus, 9CYG-9CMQ blew on for the winter grind now. SCINC has his new set going on 39 now but reports a little trouble with his antenna. 9AFA is working WNP regularly, 9CP expects to leave on a round the world cruise soon. 9DPJ on both 80 and 40 at his new home and getting out as usual. 9CLO handles plenty of traffic on 80 and grinding crystals on the side. 9CMV still has considerated by the little wind consideration. on 80 and grinding crystals on the side. 9CMV still has operators on duty all the time and operating on 20. 40 and 80 meters. 9AGW is a new station at Clinton and wants skeds. 9BSC is back from operating on the Lakes and is getting going again on 80. 9EEY is getting out fine on 40 now, 9CSP has his application in for ORS. 9EEAA wants skeds—a new station in Clinton, 9GX, the Nat'l Guard Station at Camp Knox, kept an irregular sked with 9CLO and 9CYG handling requests for funds and love letters for the homesick Indianapolis boys. Traffic 9AGW 1, 9CMV 132, 9CLO 104, 9DPJ 74.

Traffic: 9AGW 1, 9CMW 182, 9CLO 104, 9DPJ 74, 9AFA 87, 9CP 1, 9CNC 17, 9BCM 19, 9AYO 19, 9CRV 50, 9UJQ 25, 9DSC 18, 9BKJ 22, 9AEB 2, 9CMQ 14, 9EGE 9, 9EJU 2, 9AIN 15, 9DXH 3, 9CMJ 8, 9EKW 7, 9JP 15, 9CYQ 56.

KENTUCKY SCM, D. A. Downard, 9ARU—(Report Written by 9OX) The SCM is in the Rockies somewheres and judging from meager reports received from stations, seems some of the gang must have gone with him. The social side of radio seems to be more popular in this kind of weather than brassto be more popular in this kind of weather than brasspounding and quite a few ham parties are being given. 9ATV has been out of town most of the month. Wonder where 9EI is? 9BWJ is back on the air after a period of inactivity. 9KZ's work is seriously interrupted by vacation and other business and he cannot be on steady until Oct. 9BAZ is on about as much as anybody and has about a half dozen sets going. 9BAN is having a great deal of trouble with fluctuating voltage from power house but handles traffic just the same. 9HP is troubled with an excess of Kentucky dew in his primary inductance. After sending messages to Chiefs of Police in all principal cities of the U. S. A., 9WR has located the brother of a local man who has been has located the brother of a local man who has been missing for 40 years. The mast of 90X-9WR was wrecked by a mowing machine and they were unable to get it all up again. 9DK and 9ELL, both just married, will not be on the air for about four weeks, Hi! SAVX and SAVD visited Louiville Aug. 27th. Traffic: 9ATV 2. 9BAZ 14, 9BAN 23, 9WR 21.

90X 5.
MICHIGAN—SCM, Dallas Wise, SCEP—8BOK and SATG are going to New Orleans to school this fall but will be on regularly until then. 9EAY is on most every day and says the DX is getting better. SDED handled some important messages with 5BH and also worked WNP three times. 8AMS is trying to get a new rope on his 60 ft. pole so as to try out a Hertz. 9CM is on every day and has the set perkipped of the pole with the set perkipped of the pole was to try out a Hertz. a Hertz. 9CM is on every day and has the set perking on 40.3 meters crystal controlled and has a daily sked with 9EAY. 8ZF has a new 75 watter working. A 7½ watter is used at 8KN. 8BRS is a new 0RS at Pontiac. 8DIV has a crystal controlled outfit going on 41.5 and steps out good. 8ZZ attended the Ohio Central Div. Convention at Youngstown. 8CEP is still fussing with his crystal but uses the old Hartley most of the time. 8AUB reported direct to Hg. this month. See page 3.0M. Traffic: 8BOK 56, 9EAY 20, 8DED 63, 8AMS 2, 9CM 7, 8ZF 5, 8BRS 11, 8CEP 17, 8AUB 3. OHIO—SCM, H. C. Storck, 8BYN—In the first

place, the SCM wants to apologize for any displace, the SCM wants to spologize for any discrepancies and omissions from this report because it was made up at Camp Knox, Ky., while the SCM was there with the Obio Nat'l Guard. Reports were forwarded from home and those who came late with their reports were left out, which is as it should be, anyway. However, things will be better with the next report. SBAU cannot be counted this month as he did not report so 8BNW takes high honors. Most of the Columbus gang and many of the Ohio ORS are at Camp with the SCM so hence the slim report, SCQU comes second in message handling. ORS are at Camp with the SCM so hence the slim report. SCQU comes second in message handling. SBPL will be lost to us until next June. Sorry, OM. SAKO is keeping a lot of schedules. SCMB reports traffic and DX on the up and up. SALU says receiving conditions on 40 are particularly rotten in his neck of the woods. SALU is the new RM and the SCM wants all the Ohio ORS to lend their hearty cooperation as he is going to make things hum this coming season. SAU has been too busy to take care of the RM work SCET rays OPN tent his total lend. coming season. SAU has been too busy to take care of the RM work. 8CFL says QRN kept his total low. 8EFL is on 20 exclusively. 8CPQ is now using Hertz and getting around fine. SAOE says he has his transmitter working FB now and on for good. 8BFA is busy helping others get perking. 8OQ says he will be on every day now. SARW is worrying around with his filter. 8DIA has nothing to say for himself. 8DSY blew his 210 but is on again with another. 8BSC is using MO rig with two 201A's and says FB. 8BNA is experimenting with antennas, 8CTD reported but has no news. 8BKM has tennas, 8CTD reported but has no news. 8BKM has YLitis. Hil 8PL is experimenting with a tuned RF receiver for short waves. 8DIH was on only 8 days, SDJG handled a 100-word message, SADH is on more regularly, SCCO is still lazy from his vacation but promises better. SGL is having trouble with his receiver howling. The SCM was glad to with his receiver howling. The SCM was glad to meet so many of his ORS at the Ohio Convention and is sure a good time was had by all.

SPECIAL EXTRA! A UXSE2 tube is going to be offered as a prize for the best traffic man in Ohio. Nothing definite worked out yet but the prize is sure. See next report and meanwhile, step out after

Sure. See next report and meanwine, step out after this prize fire bottle, gang. Best o' luck!

Traffic: BBNW 196, 8CQU 48, 8BPL 46, 8AKO 35, 8CMB 18, 8ALU 16, 8BYN 16, 8CFL 15, 8BEV 14, 8CPQ 14, 8AOE 14, 8BFA 18, 8OQ 9, 8ARW 8, 8DIA 5, 8DSY 5, 8BSC 5, 8BNA 5, 8CTD 8, 8BKM 3, 8PL 2, 8DYY 5, 8BSC 5, 8BNA 5, 8CTD 8, 8BKM 3, 8PL 2, 8DYY 5, 8BSC 5, 8BNA 5, 8CTD 8, 8BKM 3, 8PL 2, 8DYY 5, 8BSC 5, 8BNA 5, 8CTD 8, 8BKM 3, 8PL 2, 8DYY 5, 8BSC 5, 8BNA 5, 8CTD 8, 8BKM 3, 8PL 2, 8DYY 5, 8BSC 5, 8BNA 5, 8CTD 8, 8BKM 3, 8PL 2, 8DYY 5, 8BSC 5, 8BNA 5, 8CTD 8, 8BKM 3, 8PL 2, 8DYY 5, 8BSC 5, 8BNA 5, 8CTD 8, 8BKM 3, 8PL 2, 8DYY 5, 8BSC 5, 8BNA 5, 8CTD 8, 8BKM 3, 8PL 2, 8DYY 5, 8BSC 5, 8BNA 5, 8CTD 8, 8BKM 3, 8PL 2, 8DYY 5, 8BSC 5, 8BNA 5, 8CTD 8, 8BKM 3, 8PL 2, 8DYY 5, 8BSC 5, 8BNA 5, 8CTD 8, 8BKM 3, 8PL 2, 8DYY 5, 8BSC 5, 8BNA 5, 8CTD 8, 8BKM 3, 8PL 2, 8DYY 5, 8BSC 5, 8BNA 5, 8CTD 8, 8BKM 3, 8PL 2, 8DYY 5, 8BSC 5, 8BNA 5, 8CTD 8, 8BKM 3, 8PL 2, 8DYY 5, 8BSC 5, 8BNA 5, 8CTD 8, 8BKM 3, 8PL 2, 8DYY 5, 8 8DIH 2, 8DJG 2, 8ADH 2, 8CCO 2, 8GL 2,

5, 8DSY 5, 8BSC 5, 8BNA 5, 8CTD 3, 8BKM 3, 8PL 2, 8DH 2, 8DJG 2, 8ADH 2, 8CCO 2, 8GL 2.

ILLINOIS—SCM, W. E. Schweitzer, 9AAW—The gang want to be complimented for the way they have been reporting. Illinois has been at the top or near the top every month in both the number of stations reporting and traffic totals. What we are striving for now is to have the biggest percentage of all the stations reporting. Send in your report if you handle one msg. or a thousand. 9AAE is operating WSBC and is operating 9AAE on 42.34 and handling real traffic. 9ADG is working WNP regularly on 20 meters. 9AAW is on the air again after Bill Conklin pulled the bugs out of the Hertz antenna. 9AEG reports 20 meters FB. 9AHJ reports ND. 9ALK will be on the air regularly now QRV for traffic. 9ALW is operating on 40. 9AMO is operating on both the 40 and 80 meter bands, 9ANQ is keeping schedules with 8CFP. 9UY is touring the east. 9APY, the RM, wants the gang to report their schedules to him. He reports 9LY and 9DDE are looking for some. 9AQA is a new ham in the game. 9ASE is on regularly. 9AVP bought a new 852 and promises to have some traffic soon. 9AWX is located about 40 miles from Chicago but is having great difficulty getting into town. 9AXZ has schedules with 7AAT, 6DJW, 6DN, 9RRR, 3OA. The station is using a Hertz. 9BBA was on the air only a few days and expects to be off the air until Xmas. 9BFY reports no job so some traffic. 9BIZ reports condenser keying best yet and no BCL QRM. 9BHM has been QRW. He reports 9BQA on with a 852. 9BHM will be the chief op at 9NV, Armour Tech. this year. 9RP has schedules with 9EGX, 9BQH, 9EAI and 9BMZ. 9BR is on the air with a MO-PA outfit. 9BUX corolled in the U. of Fla, 9BVP is operating on 38 and 76 meters. 9CIA worked an SA. EF and WNP. 9CN also worked WNP. 9CNB will soon have a power amplifier transmitter operating on 38 and 76 meters. 9CIA worked and SA. EF and WNP. 9CN also worked WNP. 9CNB will soon have a power amplifier transmitter operating. 9CNH is temporarily located at Camp Grant an ILLINOIS-SCM, W. E. Schweitzer, 9AAWand 9BAW. 9DKK promises a report for next month. 9DOX is still QRX. 9DSU moved in from

Colo. 9DXG is doing some excellent traffic work and keeping several schedules. 9DYD has his new sky stick up which he says is a peach. 9DZT sent in a report from Quincy giving the dope on the gang down their. Several of the boys went down with him to New London, Mo, and called on 90JH. 9ELM and 9AZE are new stations in Quincy. (Let's have your reports, OMS). 9EAI worked BO off the coast of New Foundland. 9EDS is going to take a crack at the 20 meter band. 9EGX is handling traffic again after a short vacation. 9EHK is back on 80. 9EJO's fiver took a well earned vacation so he put in a Del'orest 20 watter. 9NE says he is getting excellent results on 80. 9PU is high traffic man for the second month despite the trip west. 9QD has installed a higher mast. We are glad to get a report from 9QI in Springfield which has always been a hard place to QSR. 9RK is going at it strong now with a 204A 9UX works as a life guard during the summer. (Here's a chance for 8UX to draw a snappy cartoon). We take pleasure in welcoming 9WJ on the air. Get busy, fellows, grease up your elbows, push on the key a little harder, step on the juice, let every other card in the other fellow's shack be from Illiniois, make our state look bigger than Texas on the map from the number of pins showing traffic rouces and reliable stations, let's all push together. ILET'S ADVERTISE, let our watchword be WATCH ILLINOIS!!!! The CRTA is planning another annual banquet better than ever before. Watch for the date and be THERE!

Traffic: 9PU 149, 9AWX 122, 9APY 108, 9CNH 197, 9DXG 102, 9AXZ 85, 9AMO 81, 9DDE 51, 9BPX 197, 9DXG 192, 9AXZ 85, 9AMO 81, 9DDE 51, 9BPX

date and be THERE!

Traffic: 9PU 149, 9AWX 122, 9APY 108, 9CNH
107, 9DXG 102, 9AXZ 85, 9AMO 81, 9DDE 51, 9BPX
51, 9EAI 50, 9CIA 45, 9BVP 37, 9WJ 35, 9AAE 25,
9EDS 21, 9CNY 20, 9AQA 19, 9ASE 18, 9CNB 12,
9QD 12, 9AEG 12, 9UX 11, 9BIZ 10, 9ALK 10, 9ANQ
8, 9EJO 9, 9EHK 7, 9NE 7, 9BFY 5, 9EGX 4, 9BR
4, 9QD 5, 9CZX 3, 9DSU 3, 9AAW 2, 9BHM 4,
9RRA 1

9BBA 1, 9DSU 5, 9AAW 2, 9BHM 4, WISCONSIN—SCM, C. N. Crapo, 9VD—9BWZ comes through with 202 msgs. this month proving that super-power is not always the reason for large msg totals. 9DLD promised us last month that he would be in the BPL column this month and sure enough, he is, 9EMD has schedules with 9BAW, 9DLD and 9EHD Mon. Wed. & Fri. 9EK keeps schedules three days a week with 9DLD, sc5AG and nn-1NIC. 9EHD is a new station at Lawrence College, using an H tube and promises to be a good station this fall. 9SA blew his fifty, sold his Eaco MG and is now using UX210 with 450 v. on the plate. 9AZN says he is rebuilding and will have remote control. 9CDT is unable to keep schedules at present. 9EEF says not much doing in his town this summer. 9BIB also off the air but will be with us again soon. 9BPW is now at new location and expects to do better work.

Traffic 9BWZ 202, 9DLD 111, 9EMD 52, 9EK-XH 24, 9EHD 13, 9SA 13, 9AZN 5, 9CDT 4, 9EEF 3, 9BPW 2.

DAKOTA DIVISION

SOUTHERN MINNESOTA—SCM, D. F. Cottam, 9BYA—There are other things that are holding 9BYA—There are other things that are holding the high hand so naturally traffic is left in the lurch. This report is being made up from the least number of ORS in almost a year. It is true that a great many are on vacations or working hard so they can bust the ether with that 50 or 75 watter this fall, rebuilding, etc. but that is no excuse for not sending in the Form 1 card just the same. 9DGE is home again effect on 8500 mile this think. is home again after an 8500 mile trip thru the west. He is sporting a 500 watter now. 9IG has come to life again. He has been finishing aschool and took a trip to Chicago. 9DBW has moved to another part of town and is pleased with the radio results. 9DBC says conditions are now for traffic and was part of town and is pleased with the radio results. 9DBC says conditions are poor for traffic and was forced to drop his skeds. 9AIX was his guest for a few days. 9DMA worked nq-2RO in daylight on 7.5 watts. 9DHP is on 20 meters and has been QSO oh6BDL and WNP. 9EFK has been QSO OA, OZ. NR. and FS. 9BHZ has been rebuilding for a Deforest 300 watter. 9AIR is on 20, 40 and 80 and holds one sked. 9COS had a blow-up and now has ordered mercury are conjument, new transformer, at holds one sked. 9COS had a blow-up and now has ordered mercury arc equipment, new transformer, etc. He will be on by the time this appears in QST. 9DEG is very QRW and is seldom on. 9BYA has been too QRW for much work at the set. He has a Meissner circuit working nicely now, thanks to 9EFK.

Traffic: 9DGE 71, 9IG 28, 9DBW 27, 9DBC 15, 9DMA 9, 9DHP 5, 9BYA 5, 9EFK 4, 9BHZ 2.

NORTHERN MINNESOTA—SCM, C. L. Barker, 9EGU—9CIY is on the air consistently but forgot to include the traffic for this month. 9KV is now holding the night trick at the RCA station in Duluth,

WRL. 9BTW moved to Minneapolis, leaving the northern Section. 9CKI works WNP regularly with traffic. 9EKIN is entering the U. of Minn. this fall, taking EE. 9DUV has suffered from terrible URN this summer but says FB now and is going after real traffic. 9BVH is making new hams besides working regularly. 9CWA is building a 180 meter phone set. 9CTW was on vacation this month so nothing to speak of. 9EHO is using voltage feed Hertz now with excellent results. He works WNP on 20 meters. 9ABV is getting out again after a rather slack summer season. 9EGF says he can't xet out 20 meters. 9ABV is getting out again after a rather slack summer season. 9EGF says he can't get out at all now. 9EGU is doing some construction work, replacing some apparatus sold during the summer months and is about ready to go on the air again. Traffic: 9KV 62, 9BTW 27, 9CKI 13, 9EGN 12, 9DUV 8, 9BVH 7, 9CWA 7, 9CTW 5.

SOUTH DAKOTA—SCM, F. J. Beck, 9DB—9ALN sold his set to a new ham and is going to college next month. 9DB moved to the middle of town and next month. 9DB moved to the middle of town and is experimenting with key-thump filters. 9NM reports working WNP and other DX as farm work lightens. 9BOW had trouble with a wet transmitter. 9DIY has rebuilt the xmitter again. 9BKB is having a fine time in Winnepeg. 9BBF made the Convention at Denver while enroute for Frisco. 9DWN has been doing good work at Huron. 9AZE can't get out. 9CJS is building another powerhouse.

can't get out. 9CJS is building another powerbouse. Hi. Now that cooler weather is here, let's all line up a few skeds and improve our operation.

Traffic: 9ALN 28, 9DB 23, 9NM 17, 9BOW 6.

NORTH DAKOTA—SCM. G. R. Moir, 9EFN—9BJV is using a cage antenna again and can QSY three different bands in one minute. 9DM is getting out well with a 7½ watter. 9DKQ is doing good work on 40. 9EFN expects to have a new TG-TP rig going shortly. 9BVF is helping a new station get started. 9DYA has been too QRW with harvest to do much with radio.

Traffic: 9DM 20, 9DKQ 2, 9BVF 24, 9BJV 27.

DELTA DIVISION

RKANSAS-SCM, W. L. Clippard, 5AIP-We fell down a bit this month, fellows, but let's hope all the rebuilding is completed for the winter. Will all the amateurs in this Section with whom Hi. Will all the amateurs in this Section with whom we have not come into contact please drop the RM (5SI) and myself a card so we may help cooperate with the rest of "Our Gang" in placing Arkansas on the map? What say, OMS? It is up to you to help out. 5AND is a new addition and a very promising amateur. 5SI is still doing FB. 5ABI was kidded about his big receiver coils so he put 'em in a tube socket. 5LV is moving to La.—sure hate to see you go, OB. We wonder what has become of 5CJ, 5JB and several others, YLs? We hope 5AKF has not had any more bad luck. 5SS increased power. 5BU joined the Navy. 5ER is planning to go to sea. The MG at 5AIP went west when the power was increased. Sit tight, fellows, because we want to go over strong next month and don't forget those cards! cards !

go over strong next month and don't lorget those cards!

Trathe: 5ABI 22, 5SI 21, 5AVA 6, 5CK 5, 5LV 8.

LOUISIANA—SCM, C. A. Freitag, 5UK—5KH has just returned from a trip to Canada and has consolidated with 5APA. To date, he says he has been QSO five continents. 5NS has been off the air for about three weeks. He will be back soon with a UX852. 5AOZ is all set and ready for heavy traffic handling. He rebuilt his transmitter and it is working FB. 5UK has not been working very much due to bad weather conditions, 5JW is back with us again using a 7½ watter for the time being. Activities as a whole in this Section have been reduced to practically nil during the summer. However, from personal conversation with some of the gang, indications, are that we can look for quite an interesting winter season. 5ANC craves DX. Was heard in London July 31st— his first DX. 5AGJ took the Naval Reserve trip to the SS Mawry. 5KH has just returned from an extensive vacation trip throughout U. S., visiting ham stations.

Traffic: 5UK 1, 5KH 6, 5IE 9, 5NS 14, 5ANC 10.

Trattic: 5UK 1, 5KH 6, 51E 9, 5NS 14, 5ANC 10.

MISSISPPI—SCM, J. W. Gullett, 5AKP—It seems that most of the gang will attend school at A. & M. College of Miss. this fall and winter as 5AQU, 5AGV, 5QQ, 5AIQ and 5TC are going and will pound brass at 5YD. 5AGS is going to sea as a commercial operator. 5PJ is leaving for Houston, Tex. where he will make his home. We hate to lose the box re he is a real good brass pounder \$4.000 cad the boy as he is a real good brass pounder. 5AQU and 5AGS have just come back from the boy scout camp where they spent most of the summer. 5QZ is tak-

ing a 7½ watt transmitter with him to California. 5ANP is moving to a new location and will work on 20, 40 and 80 meters. 5WO will attend school at Auburn this winter. 5TC and 5AUC have just re-Auburn this winter. 5TC and 5AUC have just returned from a trip to the gulf coast. 5AIQ reports that his UX210 blew up on him. 5API says QRM from Cotton and BCL radio business is bad. 5AUB has just returned from a trip through Texas, Missouri and Oklahoma and says he met a crowd of hams while on the trip. 5QQ reports working OZ on 38 5AKP has been doing considerable experimenting on 20 meters, but is going back to 40 where he can handle lots of traffic. 5AJJ has moved to Bay St. Louis, Miss. from Dallas Tex. Welcome, OM.

Traffic: 5AKP 24, 5FQ 12, 5TC 9, 5ANP 7, 5AIQ 6, 5API 5, 5QQ 8, 5WO 25.

YEW YORK CITY & LONG ISLAND—SCM, F. H. Mardon, 20WR—The SCH Mardon, 2CWR—The SCM has nothing to say other than that he is thoroughly disheartened by the showing of his Section this month.

Manhattan: 2EV has been on vacation. He soon move to a better location in Manhattan. has regular schedules with 6CUA, 9BL and 9BEG. They phone all his messages and give him immediate answers. That's the real spirit! 2BNL says nothing new. 2BCB is in Buffalo with a vaudeville act but he trots the SW receiver along.

Bronx: 2BBX keeps up his DX on low nower

Bronx: 2BBX keeps up his DX on low power. 2CYX says the TP-TG circuit is working FB. 2AET has been ill but is OK now. 2TY and 2AET are conducting QSS tests between L. I. and Bronx.

Brooklyn: 2PF says most of the gang are rebuilding the beau with the WY. Dadis Show. 2EO is

brooklyn: 2rr says most of the gaing are reordicing. He is busy with the N. V. Radio Show. 2BO is having trouble with a power leak on the L. I. R. R. 22,000 volt line a half block away. 2CRR recently worked Russian 1XI. 2BAZ is getting his transmitter together by degrees. 2ADZ is building a new transmitter but continues to work the old one.

Long Island: 2ALS is enjoying a vacation. wants to know what call book puts him in Richmond Hill instead of Elmhurst. We are mighty sorry to hear from 2AGU that 2ADK, Joseph Phelan, was drowned at Bayville, L. I. He has been in ham radio since the spark days and our sincere sympathy goes since the spark days and our sincere sympathy goes to his family. 2AIV says traffic is picking up. 2AWQ picks most of his traffic on 20 and gets it off on 40. 2AVB says 20 is FB when the fellows are on! 2AUE is not on much, 2AYS is trying out 20 meters with indoor antenna and counterpoise. 2AWX had to cancel his sked with WNP because of QSS. He may have to close up

for a while as he is going to college.

Richmond: 2AFV's mast came down so he will be Richmond: ZAFV's mast came down so he will be off for a while. 2ABO got his commercial ticket, 2CPG, Staten Island Radio Club, has a new shack and will soon be on the 40 meter band. 2ABN is busy with the Lizzie. 2AYH reports 2AKR is op. on the S. S. Yerba Linda, KDNS. 2CEP reports that it is impossible to get traffic into N. Y. or Brooklyn and that he has to mail all his traffic to those points. The SCM has been after the gang since he took office to

SCM has been after the gang since he took office to try to get that interborough route going but I guess its the same cry—DX is all that interests most of the hams. I have about given up the idea and will leave it to a better man than I am to get it going. Traffic: Manhattan: 2EV 16, 2KR 71, 2BNL 4, 2BCB 18. Bronx: 2BBX 38, 2CYX 37, 2AET 10. Brooklyn: 2CRB 34, 2BO 40, 2PF 3, 2ADZ 11. Long Island: 2AWX 29, 2AYS 4, 2AUE 2, 2AVB 1, 2AWQ 42, 2AIZ 53, 2AGU 19. Richmond: 2AFV 55, 2CEP 44, 2AYH 7, 2ABO 18.

NORTHERN NEW JERSEY—SCM, A. G. Wester, 2WR—Now that the summer months have passed with vacations, hot weather, QRN, etc. in the background, let's start the season off with a bang and find each ORS making a monthly report whether or not the station is in operation. Traffic is being pushed thru on 20 on which band plenty of stations are. 2AT is just putting things together after a summer lay off. 2CW has been QSO with South American stations. 2FG is another clicking with that continent. Old 2BHG is back in Verona and on the air with a 171. 2EY is on 40 and finds it hard giving local stations traffic. 2JC, Bloomfield Radio Club station, is working due to the hard efforts of 2CRC and 8DEM. Traffic has been on the increase at 2KA 2AIM has ground, let's start the season off with a bang and find Traffic has been on the increase at 2KA. 2ALM has been QSO with N.Z. and Australia on 40. 2ARC is leaving for college so wants his ORS cancelled. 2CTQ is still on 20 although he never reports any traffic. 2BIR is back from Green Pond and expects to do some real DX this winter. 2IS is back from

vacation and using 2 171's. 2AVK has an 852 which 2QI has at last reis living up to instructions. ceived permission from his landlord to erect an outceived permission from his landiord to erect an outdoor antenna. 2BAL was at Belmar on his vacation
so handled no traffic. 2JX says with the new Hertz
everybody called came back. 2AOP has been visiting
the 8th district hams. 2GX has been helping install
NRRC at the Navy Yard in Brooklyn. 2CJX is
troubled with QRN. 2AAT is a newcomer with a
9014 on 20 mater hand and will be in line for an ORS. 201A on 80 meter band and will be in line for an ORS. 2AGN is having a fine QSO on 20 meters with Africa and Europe. 2CJD had an interesting trip thru Maine

and Nova Scotia visiting all amateurs enroute. Traffic: 2AT 12, 2CW 11, 2EY 4, 2JC 9, 2KA 18. 2ALM 15, 2AVK 2, 2JX 47, 2AOP 11, 2GX 22, 2CJD 3, 2AGN 14, 2AAT 3, 2CJX 22, EASTERN NEW YORK—2CNS is the only one re-

orting from this Section and he reported direct to iq. What's the matter, gang?

Traffic: 2CNS 4.

MIDWEST DIVISION

OWA-SCM, A. W. Kruse, 9BKV-Well, fellows, vacation time is about over and its now time for us to get busy and pull Iowa out of the rut. We can do this by cooperating with the RM and arranging reliable schedules. The RM is anxious to get the state lined up as soon as possible so please give him your hearty cooperation and he will appreciate it very much. The 40 meter stations lead the Section in traffic this month, handling about 75% of the traffic. The rest being equally divided between the 80 and 20 The rest being equally divided between the 89 and 29 meter bands. Its time for you 80 meter boys to get busy and do your stuff. What say gang, let's make lowa a 100% traffic state this winter. 9BAT is pushing traffic galore on 40 meters and has applied for ORS. 9BWN came thru with a fine report and is hollering for schedules. Get QSO 9CZC, OM. 9CVU is doing excellent work for a newcomer and reports a gardedule with 90TP at 6 on. 6FFM is OPW belying schedule with 9DTR at 9 am. 9EHN is QRW belping schedule with 9DTR at 9 am. 9EHN is QRW helping ex9COJ get on the air with his new call 9PB. Everything has been rebuilt at 9DOA and he will get his crystal perking soon. 9CZC is plugging away on 77 meters but says business is rather light. 9DPL has lots of QRM from the YL and work.

Traffic: 9BAT 98, 9RWN 81, 9EHN 17, 9DOA 9, 9CZC 5 9CYLL 96 9DDI 1.

9CZC 5, 9CVU 26, 9DPL 1.
KANSAS—SCM, F. S. McKeever, 9DNG—Three cheers for 9AEK and 9CV! Over 800 messages were handled between these two stations while the former was at Nat'l. Guard Camp. This is very FB and was at Nat'l. Guard Camp. This is very FB and makes our traffic total the highest it has been for a long time. 9CET reports the big 250 gone west so is QRT. He won't be off long though, 9UWW, a new ORS, is certainly starting out right. He is pushing a pile of QTC and working DX to hoot. 9JU and 9BUY are very busy getting the Kansas Convention ready. Plans are under way and they promise us a real ham convention, 9DNG was in California for a spell so wasn't on much. He visited 6AM while in Long Beach. 9DRD and 9CFN are having no trouble working VOQ and other DX but let's have more traffic, boys, 9DFK has returned from a trip all around the U. S. on which he saw many hams and traffic, boys. 9DFK has returned from a trip all around the U. S. on which he saw many hams and stations. He is back now and ready to hit the line hard. Neither 9CKV nor 9BYQ have been on much lately. The latter lost his aerial three times and is building a 100 ft. steel stick. 9CNT and 9CVL are both off the air. Come on, fellows, get into it. 9CFW has a new 50 ft. stick and wants skeds. So does 9HL. 9AVM is on again at last. He is build-9BII was away ing xmitter with changeable coils.

most of the month so traffic was nil.

Traffic: 9CV 428, 9AEK 418, 9HL 2, 9LN 15, 9DNG 16, 9BUY 6, 9CFW 5, 9CFN 81, 9CKV 18, 9DRD 5,

Traffic: 9CV 428, 9AEK 418, 9HL 2, 9LN 15, 9DNG 16, 9BUY 6, 9CFW 5, 9CFN 81, 9CKV 18, 9DRD 5, 9JU 18, 9CWW 58.

NEBRASKA—SCM. C. B. Diehl, 9BYG—9AL is refixing for the winter's work. 9CJT says the same old yard. 9CNN is wishing for winter again. 9QY is starting to act again. 9EEW is back in the collar again. 9DFR is tinkering again. 9BYG works some. 9EHW is busy with BCL work. 9DI is heginning again. 9BOQ is polishing up again for the coming season. 9DUH craves action. 9BBS is railroading. 9BQR says OM Static has him by the neck. 9EBL says "nil here".

Traffic: 9CJT 2, 9QY 2, 9EEW 4, 9BYG 2, 9DI 30.

ys and nerea. Traffic: 9CJT 2, 9QY 2, 9EEW 4, 9BYG 2, 9DI 80,

9DUH 18, 9CJI 16.

MISSOURI-SCM, I., B. Luizure, 9RR-Reports from the ORS this month are pretty slim indicating that most of the old timers are away on vacations or have closed up until cooler weather. 9BEQ takes the lead in traffic this month. 9DQN has been holding the fort in Kansas City and had about five schedules lined up but they have not been very successful due to inability of the distant stations to break through. 9CRM, the old time spark hound of West Plains, is threatening to come back on the air. 9LI had the misfortune not to receive the ORS questions will be the order to the constitution of the constitution o tions mailed him, delaying his appointment. 9ZK is busy with the new shack and sets, getting ready for a big winter, 9ZD has been out of town so much the past two months that he has done little DX. 9DQN, is a prospective addition to the OBS ranks. 9DAE, the RM, has just returned home from a motor tour thru the eastern states. 9DOE is operating on WNX, a Great Lakes freighter during the summer. 9ARA is working considerable DX and lists 11 foreign QCO's during the month. 9DKG is on for the winter season already with 5 watts but will change to 50 soon. 9BQS built a new transmitter and receiver for the coming season. 9CKS is home for a month between terms of school. 9WV is still active but mostly rag-chewing as he cannot keep schedules for traffic 9ACA, 9ADR and 9ACA are three stations missing in K.C. this seaand sACA are three stations missing in K.G. this season due to moving or job QRM. 9RR is still QRW with rebuilding and also is pretty well tied up by job QRM. A number of hams in K.C. were victimized by a confidence artist the past month, due notice of which has been circulated where it would do the most good. It is feared this will not protect the BCL from further fleecing.

Traffic: 9BEQ 82, 9I.I 6, 9DKG 5, 9ARA 6, 9DQN 19 9RR 3

12, 9RR 3.

NEW ENGLAND DIVISION

MAINE—SCM, Fred Best, 1BIG—1BFZ continues the good work and reports that the QUEEN City Radio Club is planning a trip through Maine about Sept. 17 or 18 when all hams will be visited. 1AIT reports traffic on the increase. IKL is still about the best contact in the country with WNP and WOBD. He is using the 20 meter band almost and WOBD. He is using the 20 meter band almost exclusively and all his total was handled with one or the other of the ships of the MacMillan Expedition. IATV reports some fine DX, getting a bunch of swell reports from Australia and New Zealand. ICOM handled his usual fine total and reports using a horizontal Hertzian outlit that is getting out well. IAUR is very busy with his duties as RM. He visited IKL, IATV, ICOM, IBEE during the past month and says there is lots of enthusiasm for traffic work the coming season. IBTQ turned in his usual consistent total, and in addition, reports the arrival of twin second operators, which puts Maine in a class by herself in this line. Congrats, Maurice! IAQL reports that it is exceedingly hard to clear Maine traffic. IACV is now using IC on the plate and is getting out with a fine kick. IBIG has been experimenting a bit. He is now using a full wave outfit, xtal conout with a fine kick. 1BIG has been experimenting a bit. He is now using a full wave outfit, xtal controlled which is stepping out very FB. 1BC handled a fine total also but did not report. This is the summer station of 4XE of Orlando, Florida. Traffic: 1BIG 203, 1BFZ 56, 1AIT 52, 1KL 52, 1ATV 37, 1COM 23, 1AUR 14, 1BTQ 3, 1AQL 2, 1ACV 1.

NEW HAMPSHIE—SCM, V. W. Hodge, 1ATJ—Traffic increased considerably this month and five times as much traffic was handled as during the same period last year. FB. 1IP sent in a fine total and says that good skeds are responsible. 1BFT, 1OU pounded out a bunch. He sent in his resignation as RM as he plans to attend College. We are sorry to lose you. OM, and I wish to extend the thanks of this section for the fine way in which you served us as RM. We all wish you luck at N. H. U. 1AEF blew his 30 watter but is on with a 201A. 1JN and 1AOQ have been very QRW but will be on more soon. Most of the N. H. stations that are on 80 can be found in the lower edge of the band. This Most of the N. H. Stations that are on 80 can be found in the lower edge of the band. This may help some of the stations with NH traffic. Please send dope on skeds, etc., to Assist, RM IIP. Traffic: IIP 257, IBFT 218, IAEF 87, IAOQ 11, IJN 10, IATJ 5.

RHODE ISLAND—SCM, D. B. Fancher, 1BVB—It is with deep sorrow that we write of the death of Mildred Lorenston (1AID). We can hardly believe that she is gone and that we will never hear her familiar call again. She passed away at 10 p.m. Aug. 13th, which sure was an unlucky day for the R. I. gang, 1AID was one of the best ORS in the country and her call was heard in nearly every country in the world. We understand that the Prov. boys are getting up a petition to send the Radio Inspector requesting that the call be withheld and not reissued. We sincerely hope that the R. I. will

be good to us. Providence—1AMU is back again. He didn't tarry long on ship-board. Reports too many "bugs." Hi. 1MO is rapidly coming up now that he has got things going good. LAWE says there is no traffic on 20. Better come up to 40, OM. there is no traffic on 20. Better come up to 40, OM, or else originate some on 20. IEI is still on top. Westerly: IAAP is getting things whipped into shape for the winter. Says he is going after some records this season. IBVB came back up from 20 to 40 where there is some traffic. It's too doggone lonesome on 20 for an old timer. Hi. Newport: IBQD says that traffic is going to pieces. Was on daily all the month and couldn't get any. How about originating some, OTT.

Traffic: 1BVB 31, 1EI 12, 1AMU 11, 1MO 10,

CONNECTICUT—SCM. H. E. Nichols, 1BM—The air report for our Section this month may appear small in totals as compared with our recent figures but to those who have spent any great amount of time with the cans on, it is nothing to be worried ahout as we like to turn in larger ones. The activity for the month has far exceeded the SCM's experience and the fellows who have stood by are certainly to be commended for their loyalty and support. 1ANV, an old timer from the 8th Dist. has recently moved to our state and with a fiver has been doing a rushing business on the 40 meter band. 1BHM has been enjoying a vacation from all labor but says he will be back with a bang and hopes to get a lot of stations lined up for the fall season. 1BMG reports getting a new 852 bottle and is going to send in some more of his usuai high totals. We have missed them lately, OM. 1ADW writes that he was out for DX this month and according to all the different calls listed, he must have reached the height of his ambition. 10S, our YL operator, reports that everything is well with her and that she was QSO Elorida recently. ICML 1BWM wal 18CG all at of his ambition. 10S, our YL operator, reports that everything is well with her and that she was QSO Florida recently. iCTI, 1BWM and 1BCG all at Norwalk have been keeping the air in good action the past month. 1BJK reports working Brazil on 20 meters and that accounts for our not hearing him on 80. 1MK has joined the BPL this time and we are glad to have the station on our records. Jones reports handling several messages to and from Hawaii via 9CEI. 1ZL is getting out in the usual fashion and is hoping to have an H tube going soon. 1IV has been working overtime at his job at WICC. 1IV has been working overtime at his job at WICC due to their removal from the present location to their new home in Easton.

Traffic: 1MK 104, 1CTI 47, 1BJK 26, 1BM 21, 1AOX 29, 1ZL 14, 1ADW 12, 1BLF 11, 1BGC 8, 1TD 5, 10S 5, 1BQH 3, 1AFB 9, 1BCG 12, 1ASD 12, 1AMC 19, 1ANV 58.

5, 10S 5, 18QH 3, 1AFB 9, 1BCG 12, 1ASD 12, 1AMC 19, 1ANV 58.

EASTERN MASSACHUSETTS — SCM, R. S. Briggs, 1BVL—Your SCM has resigned so that he can go to sea for a while. All reports should be sent to the RM, 1UE, who will act as temporary SCM. It has been very pleasant to be in contact with you fellows and I surely appreciate your cooperation. 1UE, the RM, would like to hear from any of the fellows concerning traffic schedules. Please get in touch with him as often as possible so that he may have complete information of your schedules. Any criticism regarding the way traffic is handled over the various routes would be very much appreciated. As a suggestion why not send reports to 1UE yla radio and incidentally, originate a few messages by doing so. 1AKS, 1UE, 1ACH and 1MR make the BPL this month. 1AKS who is in Chatham is trying for an ORS. 1NK is on with a temporary set while he rebuilds his shack. 1BMS came to life again and is on 80 and 40, 1BDV worked xemsJB, a Swedish ship on 86,5 meters. 1RY handled some traffic with WOBD and also fooled with fone. 1KY had a tough time with QRZ signals at her summer place, 1UE and 1RL are joining the Naval Reserve. 1BZ is QRW pounding strings on a guitar. 1GA moved but expects to be on again soon. 1ASI went on a vacation. 1MR got his first class commercial ticket and joins the mob looking for a ship. 1JL is at sea now, and likes it. 1CUK is a new ham in West Quincy. 1BYV was obliged to play croquet, etc., because radio wx on 20 meters has been so poor. 1ABA worked considerable DX with a UX210. 1LM expects to start schedules soon. 1ALP rebuilt his transmitter and will be QRV for action. 1GP will be on the air again with a new outfit by Oct. 1. 1ACA had trouble with his xmitter but is going strong again on 77 meters, 10G moved again to Winthrop where he has a fine location. 1APK was a consistent station on 33.5 meters, 1NV reports plenty of traffic on 80 meters and DX normal on 20. 1ACH is quite

active and has a number of schedules. Another ham active and has a number of schedules. Another ham gone wrong since ION is engaged to a YL. IAYX hopes to visit the SCM. FB. He was very busy this summer at Nantucket and did not get much time to push a key. IBLB sent a letter from Italy where he has been touring. He visited a number of Italian hams, all of whom were fine fellows. IBYV has a YL now. He visited 22 stations in the 9th Dist during a recent trip. A lot of ORS did not report this month. In practically every case, cancellation of appointments is due to failure to report so watch out, everyone! report so watch out, everyone!

Traffic: 1AKS 260, 1UE 212, 1ACH 135, 1MR 103, 1RY 64, 1BMS 39, 1APK 36, 1NV 31, 1LM 21, 1BYV 13, 1ASI 12, 1ACA 9, 1BDV 7, 1YC 5, 1BVL 4, 1ABA 3, 1OG 3, 1NK 2, 1ON 2, 1FL 269.

WESTERN MASSACHUSETTS—SCM, A. H. Carr, 1DB—1AAL has his crystal set going on 77.2 meters, 1AJM handled traffic with WNP and eb4WW with whom he has been QSO 17 times in succession. 1AMZ says he has visited quite a few of the other hams and we wish that more would find time to do the same. 1AOF has been visited by quite a few of the gang on week-ends. 1APL, Asst, RM, has made the BPL again. He was visited by 1ACH and says they had a fine rag chew. 1ASU worked WNP, using a Hertz antenna, 1AWW has been a little quiet on account of fishing, etc., but will be going strong soon. 1EO will be on consistently from now on. 1DB has just returned from a short visit to Newport and will be on shortly with his regular schedules on 40 and 80 meters. 1AZD has handled his traffic on a gutterpipe antenna and says it is sure FR. Benorits and the very later that his traffic on a gutterpipe antenna and says it is sure FB. Reports came in very slow this time ow-ing to the holidays and strangely enough, good weather.

Traffic: IAAL 6, 1AJM 58, 1AMZ 27, 1AOF 10, 1APL 108, 1ASU 2, 1AWW 13, 1DB 10, 1EO 7,

1AZD 19.

NORTHWESTERN DIVISION

REGON—SCM, R. H. Wright, 7PP—Although 7AEK has been reconstructing his set, he still manages to lead the state for the third consecutive month, 7ABH, a new ORS, has QSO'd four continents in one week. Fishing has occupied most of 7EO's time but he has been on some on 20. 7LT is at present at the coast but is moving traffic through portable 7AFL. 7MO is piling up the traffic total besides doing a little antenna experimenting on the side, 7WB has spent the summer salmon fishing but is now back on the air. 7AIX's tube breathed its last but he is getting out on low power. 7MV has a MG but is having trouble getting DC out of it even with an enormous filter system. 7AEC is on regularly and says his new zep is FB. 7NP is heard occasionally. 7OI was working out with 201A's in fine shape until they expired recently. REGON-SCM, R. H. Wright, 7PP-Although

Traffic: 7AEK 54, 7MO 50, 7ABH 23, 7AEC 20, 7AIX 9, 7AFL 4.

TAIX 9, 7AFL 4.

WASHINGTON—SCM, Otto Johnson, 7FD—7DQ up in Taku Harbor, Alaska, sends his report through via TTX and takes the traffic honors this month. Alaskan hams should find this a good way to get reports through to QST, 7TX and 7BB are doing good relay work with Alaska. 7LQ is on a vacation trip to California. 7AGO, 7AGN, 7AFV and 7AFY in Spokane and 7AFZ, 7AFO, 7AHD, 7MX, 7VJ and 7VU in Tacoma are some new hams. 7ACA says a new ham will be on in Sunnyside soon. 7AG took a trip to L. A. 7AIY has moved again. Still looking for a power-leakless location? Hil The Tacoma Club is building a new club house and station soon. The Spokane bunch have one built for the convention. The acting SCM is planning a fall housecleaning, weeding out the dead ORS and appointing new and Live ones. A RM is being lined up for Eastern Washington, ORS are requested to anap out of it and kick through with reports on the snap out of it and kick through with reports on the each month. Reports must reach the SCM before the end of the month in order to make QST.

Traffic: 7DQ 54, 7TX 18, 7EH 14, 7AFU 11, 7ACB 9, 7ACA 8, 7FD 8, 7ACS 6, 7VL 3.

MONTANA—SCM. O. W. Viers, 7AAT—Must I remind each of the ORS each month by letters to be sure and report on the 26th? It is queer why some of the fellows let it slip and never drop a line to say that they are inactive and to be excused from reporting during that period. When the Form 1 cards are furnished and even stamped, it seems like it is a

small matter of time and energy to take a pen or small matter of time and energy to take a pen or pencil and jot down whether you are active or not—it will save a lot of ORS tickets from being cancelled if this is done! This is the last notification to be given and if every report isn't in the 26th of Sept. from those who haven't reported for the last two months, their appointments will be cancelled and it won't be easy to get them again!

7EL has revamped his large receiving cage into a TEL has revamped his large receiving cage into a Zeppelin and is ready for the traffic rush this winter. 7DD uses 4th harmonic on 20 meters and works some real DX. 7AHG is a new Red Lodge station but will not be going for a few months. 7AAT worked Alaska three times using a 50 with 450 volts on the plate. 7AFM's home barned down and destroyed all his radio apparatus.

Traffic: 7AAT 33, 7DD 22.

PACIFIC DIVISION

OS ANGELES-SCM, D. C. Wallace, 6AM-Five stations made the BPL this month, with 6BJX in the lead again after losing it last month to 6BUX. Other stations making the BPL are 6BHI, 6ALZ, 6BZC and 6DKX. 6DKX submitted his first report this month and has made a good start. 6BJX says that on account of typhoon in P. I., QRN was fierce but he got his traffic through. 6BHI finds that he can handle much more traffic. 6ALZ worked OA seven times and is keeping some fine schedules. 6BZC, one of our new stations, makes the BPL, has some good schedules, tried 20 but N. D. 6DKX is cx-1BOX and has been on the air out here about 30 days. 6BZR has been rebuilding and started the month right by going down to 20 with much success. 6QL just passed his commercial first. 6CMQ blinked the lights in most of Altadens, so now he is on a stations made the BPL this month, with 6BJX the lights in most of Altadena, so now he is on a separate 3 kw. 6CQP has changed his QRA. 6RFP finds the UX852 a very consistent DX getter. 6ZBJ finds the UX862 a very consistent DX getter. 62BJ has been on his vacation and expects to be back in the BPL again from now on as his MG will be here soon. 6BXD is busy with the Los Angeles Radio Show work but nevertheless sends in a good total. 6AGR would like a sked with a good 9th district ORS. 6BTS has a new transmitter. 6AM has been out of the city most of the month. 6CMY says his total is larger than his bank balance this month. 6AWQ still keeps sked with 6FP at San Diego. 6CLK has eliminated BCL QRM so can come on the air now. 6CAG's fifty watter went west. 6CDY says "notten baw of still keeps skeil with off at San Dego. on Likhas eliminated BCL QRM so can come on the air now.
6CAG's fifty watter went west. 6CDY says "rotten
DX pius FB YX equals bum msg total". 6AHS just
put in a new fifty, perks fine. 6BGC's partner is on
his vacation and he is handling both shifts at
EFSG. 6BUM put in a motor generator. 6HH would
like a sked with a Peoria, III. station. 6AKW is
putting in a new radio tower. 6RF intends to take
transmitter up to Stanford in October. 6CZT's total
takes a fall from last month. 6DEG is building
portable transmitter on his car and will keep skeds
that way. 6CQM reports a terrible lot of QRM from
Violet Ray and power leaks. 6PY is getting ready
to move. 6CHT is coming on with a whole new set
aoon. 6BUX will be moving North next month.
6BRO intends to go to the ARRL Convention at
San Diego. 6BAV and 6BHR report as usual. RM,
H. G. Pearce, 6DDO left to go to sea this month. We
shall sure miss him. 6BJX was elected RM and is
doing some fine work already as he is in charge of
the ARRL booth at the Los Angeles Radio Show with

doing some fine work already as he is in charge of the ARRL booth at the Los Angeles Radio Show with 6AVJ. 6AM, SCM, will be at the Los Angeles Radio Show and the AR.R.L. Convention in San Diego. Traffic: 6BJX 329, 6BHI 175, 6ALZ 239, 6BZC 129, 6DKX 199, 6BZR 56, 6QL 52, 6CMQ 51, 6CQP 50, 6BFP 49, 6CBJ 47, 6BXD 44, 6AGR 34, 6BTS 31, 6AM 26, 6CMY 23, 6AWQ 20, 6CLK 20, 6CAG 19, 6CDY 18, 6AHS 18, 6BGC 13, 6BUM 12, 6IH 4, 6AKW 6, 6RF 3, 6CZT 3, 6DEG 3, 6CQM 3, 6PY 2, 6CHT 1, 6BUX 1, 6BRO 1. 6CHT 1, 6BUX 1, 6BRO 1.

EAST BAY—SCM, P. W. Dann, 6ZX—Asst. SCM, J. H. MacLafferty, 6RJ—It looks like the gang in this Section are spending their vacations at home this year. Many of you fellows were on the job to participate in the assistance given the Dole-Hawaiian participate in the assistance given the Dole-Hawaiian flyers by amateur radio stations and your good work is going down in amateur history. Once more, it was the amateur who demonstrated the possibilities of short wave transmission and receiving. Sive from the "Dallas Spirit" KGGA were copied R7-8 on 33.1 meters and all details of her disaster were copied and QSB'd by amateurs and relief was on the way only a few seconds after her SOS. A letter from the Idalia states that she is QRD Panama and her a 60°C ways group given by the the Fary Ray. Listen op 60C wants more skeds with the Easy Bay. Listen

for KFVM on 37 meters, fellows. 6BER, 6CZR and 6RJ are getting excursion and accommodation rates for the big excursion to the A.R.R.L. Convention at San Diego. Let's make a big showing down there and help Southern Calif. put it over big. RM 6APA has requests from other RMs for schedules. All East Bay stations who can handle rough stations the can be a concerned to the control of the control of

more schedules are requested to advise SAPA at once. a FB letter of appreciation from the Nat'l. Guard Camp at Del Monte for handling 66 messages for them this month. 6CZR handled 55 msgs and kept three skeds with Hawaii during Trans-Pacific flights. 6APA was op at the Oakland airport amateur station during the Dole-Hawaiian flight and did his stuff. 6BZU sent a good report from Concord this month and says he is going to try a zep. 6ALV was re-ported RY by KFVM and says a Hartley is the berries. and says he is going to try a zep. Cally was reported by by KFYM and says a Hartley is the berries. GRJ hopes to receive a report from every ORS in our Section next month. 6BHM reported his traffic total over the air this month. 6EY works the Easy Coast and handles traffic thru QRN and says DX is improving. 6BER reports QRW his month making enough for carfare to the San Diego Convention. 6AMI is QRV traffic anywhere using a 7½ watter. W. Easley has been doing some good work on 20 meters at 6COL. 6CTX hasn't been heard due to rebuilding a real ham station at El Cerrito. 6CLZ is QRW at college now but doesn't forget to send in his ORS report. Eddie Smith is moving his station but says 6AFT will be on te air again soon. The filament failed to illuminate 6CCT's new 250 watter the other nite and Walt is waiting for replacement. 6AYC donated the use of his transmitter at the Oakland Airport this month and stood several all night watches during the Dole-Hawaiian flight.

Traffic: 6ALX 66, 6CZR 64, 6RJ 55, 6APA 39, 6BZU 30, 6ALV 22, 6BHM 19, 6EY 9, 6BER 6, 6AMI 8, 6COL 11.

6, 6COL 11.

6, 6COL 11.

SANTA CLARA VALLEY—SCM, F. J. Quement, 6NX—6AMM got back from his vacation and hit 251, most of them from Philippines and lots of government msgs. 6BVY, the other Philippine contact station was off the air again this month but hopes to get going again next month. 6BMW was appointed UWLS this month and to make his RM work more efficient he installed a pair of water couled kenetrons which are the herries 6CLP put cooled kenetrons which are the berries. 6CLP put up a new aerial and using 9DNG type circuit in amitter. 6CJD is graduating from Tech. and will be smitter. 6UJD is graduating from Tech. and will be on the air more consistently in the future. 6BYH moved and picked lots of QRM which he says is so loud as to drown out WIZ. Hi. 6MP will be at 6BB for the winter. 6BNH will be back on the air in two weeks as is anxious for skeds. 6NX is still working on his new xmitter.
Traffic: 6AMM 251, 6BMW 16, 6CLP 9, 6CJD 1.

Traffic: 6AMM 251, 6BMW 16, 6CLP 9, 6CJD 1. SAN FRANCISCO—SCM, J. W. Patterson, 6VR—6PW has only been in his new QRA 13 days and leads the Section this month. FB. 6BTA has a new 852 and is installing a new transformer to QRO. 6CCR is now working with 6EX so he doesn't have to worry about tubes now. Hi. 6ASI was in town for the radio show—the YLs all flocked around him causing a small riot. 6BVC was operated at the radio show by the S. F. R. C. members and attracted a great deal of attention. 6GW just acquired a new Buick which he claims is an oscillating fool. Hi. 6CXI is handling his share of traffic and is out after more. 6PN has a new Buick Sport Roadster which he says is hard to keep on the road on account of its balloon tires. Hi. 6WS is still burning the ether with his bug. 6HJ is now in Vallejo and is using a portable set. 6CIS is still at sea and sends 73 to the gang in a recent letter to the SCM. 6VR had a disastrous month, a 50 watter and several other articles went west.

watter and several other articles went west.
Traffic: 6PW 78, 6HJ 50, 6BVC 48, 6CXI 23, 6BIA
32, 6CCR 37, 6VR 17, 6ASI 10, 6WS 7, 6GW 6, 6PN

SAN DIEGO-SCM, G. A. Sears, 6BQ-6AJM leads in traffic in spite of heavy work on conventions, feads in trainic in spite of heavy work on conventions. 6BAM is using a fiver now since his fifty departed. 6FP cancelled his skeds on account of vacations. 6BXN and 6HU are on vacation. 6BQ is on 20 mostiv. 6QY now has a regular sked with Philippines. FR. 6LA is getting things ready for a hamfest in Santa Ana. 6BFE is on again. 6OX has moved to 618 Rushville St., LaJolla. Wants to hear from stations interestical in phone work.

stations interested in phone work.

Traffic: 6AJM 42, 6BAM 34, 6ANC 21, 6FP 20, 6BXN 11, 6BQ 9, 6QY 8,

NEVADA—SCM, C. B. Newcombe, 6UO—Only one station reported this month. What is the matter with the rest of you? Let's see some action next month. 7BTJ will be on in about 2 months as he is waiting tor more equipment. Traffic: 6BTJ.

ARIZONA-SCM, D. B. Lamb, 6ANO-6BJF is on 20 mostly so no traffic now to brag about. 6AZM is working for a company during his vacation. Expeets to be on the air regularly now, 6CBJ is just about dropped out of ham ranks—sold outfit but hopes to be on the air again in the future. 6BWS's 50 water went soft—YLs bother. 6CDU has returned from a business trip to the West Coast. 6ANO is still going strong getting lined up for winter traffic. 6CUW is going on a ham tour to the Pacific coast for two weeks. GYB will be on again now that school will open soon. 6AAM is back on the air after an absence of two years. 6DIB returned from his vacation in Northern Arizons. 6DIE is a new ham on the air working FB. 6BBH is QRW business. 6BJI is still off due to new location. 6CUW reports 3 new hams coming on the air in Bisbee soon. 6BGA is QRW baseball so can't find time for radio. Ex6ACG is back from the east.

Traffic: 6ANO 36, 6BWS 88, 6AZM 2, 6BJF 34,

6CDU 41.

HAWAII—SCM, J. A. Lucas, oh6BDL—6BUC is back in the BPL. 6CXY says his new 250 is burning the air. 6BWV is preparing to move somewhere in the third NU district, meanwhile is working from 6SH. 6DCU gave a pile of press to 7KX up in Alaska; helped a fellow with application for a iob; had oz-3AI drop in and work his second op back in N. Z. 6DJU is going to try 20. 6CLJ is trying it. 6DCU tried 20 but can't make it perk. 6CLJ istened to KGGA, the Dallas Spirit, till they went into the last spin, then OSC''d the done and notified the officials. KGGA, the Dallas Spirit, till they went into the last spin then QST'd the dope and notified the officials. Rigged up a 34 meter transmitter, signing X16 aboard a sampan going to search the small islands and reefs in the northwest part of this group. 6BDL is now eligible for the WAC club. Made first OH-EB contact, and on 20. QSO'd FO a few days later on 40. Both QSO's were apparently, the long way around.

Traffic: 6BUC 107, 6BDL 62, 6DCU 55, 6CXY 54, 6DJU 21.

PHILIPPINES—Acting SCM, J. E. Jimenez, oplAT
This report received by radio via oplAT and
nu6BJX—SCM oplAU has left for Cornell University and oplAT is temporarily acting as SCM. oplHR leads traffic, keeping a sked with 6BJX and Shanghai SEM, SZW and locals daily, oplDR gets second seams, traine, Leeping a sker with objA and Shanghai SEM, SZW and locals daily. opIDR gets second place. opIDL and opIAT will keep up sked with 6BVY. 1GZ is a newcomer who reports working Malay and China. QRN is bad these days and reception generally poor.

Traffic: opiHR 424, opiDR 126, opiDL 84, opiAT 20, opiGZ 3.

ORTH CAROLINA—SCM, R. S. Morris, 4JR—Five ORS out of ten Five ORS out of ten reported this month. Smatter, fellows? The position of RM is still open, anyone want it? 4AB will be leaving for school Sept. 15. 4EC has QRM from his dental practice at present. 4TS will be off the air for two months. 4JR found that the absence of a certain tree under his counterpoise helped his signals considerably. 4OH is off the air due to orders from higher up. 4SJ is taking a trip to Nebraska. 4BT says YLs R9, DX R½ so no traffic. 4OC worked a German steamer 1000 miles away. 4ARW is off due to his honeymoon. 4QK also took unto himself a permanent YL. 4CS is waiting for Santa Claus to bring him a pair of pole climbers so he can get his antenna up. 4WY can't decide which makes the most noise, his MG or the phonograph. 4ACD saw 9MR and 9AAW while on a trip to Chicago, 4RI is moving his set from the basement to the first floor. Traffic: 4OC 19, 4AB 13, 4OH 8, 4EC 7, 4JR 3.

Traffic: 4OC 19, 4AB 13, 4OH 8, 4EC 7, 3JR 3, VIRGINIA—SCM, J. F. Wohlford, 3CA—3KU b -3KU had to QSK all skeds on account of heavy QRN, working 20 meters mostly. 3CEB has been experimenting. 20 meters mostly, 3UEB has been experimentally 3UX tried out 20 meters for a while, 3NM rebuilt the transmitter into plate-tuned grid. 3BMN has come to life again. Reports ex-3MO and 3NO at Richmond busting into the game again, to rattle off a few every month. Wo 3AG seems Worked np4OI. to rattle off a few every month. Worked np4OI, on-2SH, ek-4AAP, making four continents for a three month old station. Says some of the neighbors fell in the cellar looking at his Heriz. 3RGS has been QRW with his chickens, farm and the new haby, hence no traffic. 3KG has YLitis, 3CKL spent several weeks at Army camp. Replaced his gyp secondary condenser with a good make and improved the set about 500%. 3BZ reports working on 20 meters, working underground antenna but nothing startling as yet. 3BDZ is on a trip around Great Starting as yet. SBD2 is on a trip and different lakes—expects to come back loaded down with xtal control dope. 4QA is visiting around the district, all broke out with xtal control.

Traffic: 3UX 40, 3KU 21, 3AG 15, 3CEB 12, 3NM 1.

WEST VIRGINIA-SCM, C. S. Hoffman, 8BSU-Not much activity on account of vacations, marriages, not much activity on account of vacations, marriages, etc. SDCM leads the month in traffic. Has schedules with nq-2RO, also worked sb-2AX. 3CDV worked several Europeans, Brazil and Jamaica. 8BNF worked several Mexicans. 8BBM is back from school and camp. 8CNZ is very active. 8BSU is making a trip to Detroit.

Traffic: 8DCM 40, 8BJB 6, 8BNF 4, 8BBM 3.

ROCKY MOUNTAIN DIVISION

OLORADO-SCM, C. R. Stedman, 9CAA-Things Collorado SCM, C. R. Stedman, 9CAA—Things took quite a slump this month, probably due to vacations and everyone working to make the convention a success. Practically all reports in this Section were made in person to the SCM during the convention. 9CHV is still rebuilding. 9EJW is a new station to turn in a report. 9DWZ has a schedule that has managed to stick for a week, the longest so far and he loopes it won't fall thru. 6CNK is at the other end. 9CAA cancelled his schedule with 9PU in favor of 9BLU who in turn works 9PU, making daylight traffic handling much easier. 9CDE says he daylight traffic handling much easier. 9CDE says he has great difficulty in finding stations to forward his stuff. 9CAW is still doing business on 20 and 40 and works days now. 9CAT didn't do so much this month but he is moving his station to the county fair and promises a lot of traffic from there. 9EEA has been too busy to do much. 9DGJ has been on regularly but no traffic to speak of. 9DVL is out of the state for a few weeks but says he will be back. 9QL is still QRW KOA and so no traffic.

Traffic: 9CAA 45, 9DWZ 21, 9EJW 16, 9CDE 10, 9CAW 10, 9CAT 10, 9EEA 2, 9DGJ 2.

TAH-WYOMING—SCM, D. C. McRae, 6RM—Things are coming along fine this month although not a great amount of traffic was handled by the stations. Cooler weather is coming on and with it, a greater interest in radio. Handy, CM, was thru here and the gang was very glad to have the pleasure of meeting him. 7GR has made application for an ORS which will be granted shortly. 6AIK has just results for the statement of the which will be granted shortly. 6AIK has just re-turned from his vacation in Yellowstone Nat'l Park and up thru Idaho where he visited a number of hams. 6RUH is with us again this month and says he is strong for choke amplifiers but doesn't think so much of "peaked" schemes. 6CLQ still continues to handle the big part of the traffic going thru this Section. keeping skeds etc. 6RM was on a little but reast of the time was sent arregimenting on 21 section, keeping skeep etc. or M was on a little but most of the time was spent experimenting on 21 meters. Married life does not seem to affect 6BTX as far as pounding brass goes. He is on nearly every night and is getting fine results in his new location. Traffic: 6CLQ 36, 6BTX 15, 6BUH 12, 6RM 2.

FLORIDA—SCM, Cecil Ffoulkes, 4LK—The Fla. gang is showing up FB now and with the cool weather coming along, we will make things lown here. The doctor says 4NE must give up weather coming along, we will make things hum down here. The doctor says 4NE must give up the RM work. 4VS visited the Jax gang on his way to Mich. 4CK was QSO France on very low power, FB. 4HX will be an ORS very soon. 4OB was QSO Brazil. Hq will be dusting off a WAC certificate soon. 4RK shoots traffic to Roumania. 4BN is a new ORS in Tampa. 4AAO is QRW with the local power company. 4MS is looking for Hurricanes with his emergency set. 4TK has been QRW. YL? 4UL made a trip to Germany. 4DU pulls teeth when not QRW radio. 4IE worked se-1FG and will be a WAC soon. 4LK shipped an xmitter to Brunswick for the Redfern flight. 4HY is overhauling his shack. 4BL will be back again with plenty of pep. Very glad to see you new fellows reporting. Hope you keep it up.

Traffic: 4NE 100, 4CK 69, 4VS 61, 4HX 55, 4OB 30, 4RK 28, 4BN 26, 4AAO 16, 4MS 16, 4TK 15, 4UL 14, 4DU 13, 4IE 12, 4LK 4.

GEORGIA - SOUTH CAROLINA - CUBA - PORTO RICO-ISLE OF PINES—SCM, H. L. Reid, 4KU—South Carolina: 4AAM-4PG reports his transmitter will not perk. He has tried three serials and four transmitting circuits but ND. 4KZ has been QRW work hence the small report. Porto Rico: 4ACF, Virgin Islands, has been issued a license, 4PQ reports four new ampteurs in Mayagnaz, 4PQ reports four new amateurs in Mayaguez. 4PQ is on

20, and has worked EF, EK, EB, EG, NC and NU. 4ABT is installing a 5'er on 40. 4ACH is another new one in Mayaguez who will be on with 7½ watts soon. 4JG is experimenting and is observing in Montoso for better conditions. 4LZ is rebuilding the "noise box" for better results. 4SA has been heard by several so guess he is still going strong on 20. 44LD is criff printer w. 20. available. . 4KD is still going on 20 and 40. Traffic: 4PQ 12, 4KD 2.

ALABAMA-SCM, A. D. Trum, 5AJP-Montgomery hams cut loose this month and besides the YLs didn't lack attention. Hi. 5ATP went on a 20 mile trip to say goodnite to his YL and got so enthused that he built a transceiver to keep in touch with the gang in town while on the way out. 5JY rebuilt his gang in town while on the way out. 5JY rebuilt his trustworthy into a 2-210 set and when you run up on his wave, the phones come off. 5ANJ worked his set daily until the little 210 went up in smoke. 5ADA's chemical just wouldn't stand up under the load and he has to use AC until he can save enough nickels for that MG. 5AJP has been ND for the month. 5NL with Bayne and Marks as ops has been trying to set a page for the wang and helieve they deserve project for for that MG. 5AJP has been ND for the month. 5NL with Bayne and Marks as ops has been trying to set a pace for the gang and believe they deserve praise for the good work that has been done. ex6AFS has been grumbling about returning to the air with a larger set. Montgomery expresses sincere regret in losing 5ATP-5ANJ to college this fall and hope it won't be long before they are back again. Both are taking sets with them. 5DF has moved to Florida and will be heard as a "4". He made some mighty good records while in Alabam' and we hope to hear more of him on the air. 5ABS has been on quite a bit this month on 30 meters. Walter Merkle came home this summer and started with 2 210's but he pushed them too hard and they said goodnight. L. J. Lee, Jr. was pushing sigs out most everywhere this month. He is at Auburn. 5AV must have something up his sleeve. He bought a fifty socket lately. 6VX can't be outdone so he's ordered an 852. 5JP will meet the Auburn gang over 5VB this fall, 5DL was promoted to Master Sergeant of the Radio Section of the 31st Signal Company. 5DL was operated by 5DL and several ops. 5AWL is a new-comer and we are looking forward to a report from him soon. When 5AX is not saying "Papa spank", he's at the key and you can hear that thundering DC most all over the place.

Traffic: 5ADA 10, 5ATP 58, 5ANE 12, 5ABS 4, 5AIE 189, 5DL 180, 5AWL 10, 5AC 18, 5NL 21, 5LU 17, 5JP 34, 5JY 102, 5AV 12, 5VX 7, 5AX 47.

WEST GULF DIVISION

SOUTHERN TEXAS—SCM, E. A. Sahm, 5YK—The summer slump seems to account to the summer slump seems to the slump seems summer slump seems to anect activity in sum.

Section still. But cooler weather is due soon and doubtless there will be great renewed activity. The SCM had his set just about ready to go and a little cloud blew out of the southeast and took the online satenna and counterpoise system down. But little cloud blew out of the southeast and took the centire antenna and counterpoise system down. But it will be lots of fun to put it back so what is the difference. SPK is on a ship on the Father of Waters. He may be back in Texas in a month but not yet ready to SK as a ham. 5AHP says it is difficult to get schedules but he has some traffic to his credit. 5HE reports increasing activity in that city. 5WP has moved to Amarillo. We are sorry to lose him. 5RR is in New Orleans attending radio school. He hopes to be on a ship soon. Joe Wright of Mirando reports that he has been heard in London. school. He hopes to be on a ship soon. Joe Wright of Mirando reports that he has been heard in London. 5ARQ is back on the air and QRV for traffic. He is helping organize a new traffic route for the South. Corpus Christi is again represented by 5MS. He reports a YL station, 5ACO, in Arkansas Pass. We would like her in our ORS list.

Traffic: 5MS 22, 5ALA 1, 5HE 7, 5AHP 7.

NORTHERN TEXAS—SCM, W. B. Forrest, 5AJT—Activity is somewhat better now but still reports are coming in few and far between. 5AHU will be off this winter due to college work. 5AQ has been fishing with 5ACL, 5JD, 5RG and 5AKN. He caught the 5 lb. bass while RG and AKN were sitting on the bank reading QST. 5AQ also reports having wasted three good months on the Dallas County Grand Jury freeing bootleggers who made good stuff. 5HV just returned from a visit to 9RR County Grand Jury Freeing bootleggers who made good stuff. 5HY just returned from a visit to 9RR of Kansas City where he spent his vacation. 5SH was QSO WNP. 5OD is a new station for our Section as well as 50E and 5APJ. Welcome, OMs. Traffic: 5RG 42, 5NW 1. 50E-5APJ 6, 50D 19, 5SH 9, 5HY 10, 5AQ 2, 50K 3, 5SP 14, 5AKN 4, 5AVS 4, 5AHU 18.

OKLAHOMA—SCM, K. M. Ehret, 5APG—Reports hit the bottom this month. Gotta do better than that, fellows, 5ANT is doing his turn consistently and has the making of a real traffic man. 5VH is on the air about every day now but doesn't seem to be able to get out of the 5th and 9th districts. 5FJ is operating aboard SS Taylor on the Great Lakes but expects to be back with the gang soon. 5SW nailed an Aussie at last. Hurrah. 5QL just announces the arrival of 10 lb. junior op and is getting some code practice. Kumor has it that 5AAV is getting homesick out in Denver. The OM says get busy and let's have a full report next month. Whachasay?

Trainc: 5VH 19, 5ANT 21, 5APG 6.

CANADA MARITIME DIVISION

PRINCE EDWARD ISLAND—SCM, F. W. Hyndman, 1BZ—1AP reports that nu2CJD has been visiting him and that he thinks P. E. I. a fine place. 1CO had a visit from nc3BR and nu2CuD, siso. He uses a Zeppelin antenna on both bands. (20 and

Trattic: 1CO 3, 1AP 34.

NEW BRUNSWICK—SCM, T. B. Lacey, 1EI—Radio has been pretty much at a standsaill this month owing to adverse weather conditions which have prevailed practically all month. Apparently the gang are saving their tubes for a long cold winter

have prevailed practically all month. Apparently the gang are saving their tubes for a long cold winter when they will be compelled to stay indoors and forget their cars. VDE has been heard here about k2 or 3. How about a NB hamfest at Fredericton? Flease write the SCM if interested. IAX, IAM, IAK, IEI and ICB have been heard on the air but no traffic. NOVA SCOTIA—SCM, W. C. Borrett, IDD—Activity in N. S. is mostly in and around the Cape Breton district where several new stations are on the air. IED is now crystal controlled on 41.7 meters. IBT is spending most of his time on 20 meters and likes it better than 40. IBR and IBI are also on 20. ICL, IDA, 1DM, IBK and IBT report that they all visited WNP when he was in Sydney on his way North. 3BR of Ontario has been touring N. S. and has called on all the ham stations possible. IDD has handled several messages for WOBD, several of the crew being Nova Scotians. IAR has been doing splendid service with VDE, handling traffic for him every night except Thurs, during the whole trip. VDE has Starr, IAE, on board. ICC and IDQ of Dartmouth are other N. S. stations on the air.

on board. 1CC and 1DQ of Dartmouth are other N. S. stations on the air.
Will all Nova Scotian stations please report on the 20th day of each month to 1DD? Cape Breton stations can report to 1BT on the 19th if they desire and he will forward reports to 1DD. There has been no Nova Scotia Section report in QST for two months because the gang have not sent in reports of their activities. Please make an effort to give the news to 1DD. Try and get on the air Thurs, evenings at 10:00 Atlantic Standard Time when 1DD and 1AR are always standing by for VDE. We could then work one another and if anyone of us can work VDE, it one another and if anyone of us can work VDE, it will go to the credit of the Section. IAR is on at this time every night. Will all Maritime stations please send any suggestions regarding time and place to hold a Maritime Convention to the SCM?

ONTARIO DIVISION

NTARIO—SCM, W. Y. Sloan, 9BJ—3BT has worked various European stations and WNP on 20 meters. His work has not all been on 20 but he

will be found there most of the time.

Central Dist: 3EL took a portable set on a sailing yacht down to a Reyatta at Kingston and worked quite a few of the fellows. 3BL is trying to find out what the new TP-TG set will do plus a Zeppelin antenna. 3DY and 3CJ have been operating the latter's station at his summer home at Bohcaygeon. 3DY is home now and working a successful schedule with 3CJ. 3BD has been away most of the month but managed to work up a little traffic. 3BK has been pounding brass at every opportunity. 9AL had to send his generator armature away for repairs owing to a breakdown but he continued his schedules. ing to a breakdown but he continued his schedules. 9BJ is still taking life easy at his summer home far away from radio. 3FC visited N. Y. C. while on his vacation and then came home expecting to break a few more records but so far has been out of luck. 9AI is working VDE on schedule with 9AQ copperating. 3CC is oscillating backward and forward between Hanover and Toronto. 3CR has not been heard from lately. 3DC had kenetron failures and is turning to chemical rectifier in disgust. 3DV has been keeping schedules and trying out his set in various positions in his home. SCT is back on the air again. 3HR sold all his junk but couldn't keep away from radio so he is getting another set ready again for work on 20,

Eastern Dist: We hear that only a few of the fellows are awake in this Section. Let's hear from

you, gang !

Southern Dist: 3UW is changing his QRA again. 3FU is on the air but we have no particulars, 3WW is going strong on 80 in spite of QRN etc. 3BG is working on 80 and worrying because he can't seem to get her perking on 40. 3ACO is now out of the picture. 3CS is blazing away on 20 and is doing splendidly on low power.

Northern Dist: 3GG has not been heard this month but company a 400 per a 4

but suppose he is still pounding brass. 3HP is doing

Traffic: 3HP 45, 9AL 1, 3FC 24, 3BK 24, 3DB 19, 3BL 1, 3BT 4, 3CJ 30, 3DY 27, 3CB 3, 31A 1, 3CS 5.

VANALTA DIVISION

PRITISH COLUMBIA—SCM, E. S. Brooks, 5BJ—
A very enjoyable ARRL Convention was held at Vancouver Aug. 6th and 7th. The Halliday Cup for the best operating at the BCARA station nc9AJ was won by nc-5AL. Prizes were won by 7MX and 7MH (nu stations). nc5GO has been travelling for the "Governor" and the 3rd operator keeps the key from getting stiff. nc5GF is removing some of the haywire from his transmitter and shortening up all leads, nc5AJ is relief operator at the Forest Service station DN during the regular operator's holiday.

holiday.

nc5AD keeps busy testing aerials. nc5HB tries 20 during slack hours at the garage.

nc5CT reports getting out a bit better despite the QRN. nc5CO says not much DX this month. nc5CO is too bus" to be on much. YLs? nc5AR is at Military Camp and will be off for about two months. nc5CO-CC are going to try 20 soon. nc5CO expects his new rectifier to perk out a DC note. nc5EK is QRW the YL, nc5HK is a close second to 5EK. Please, all of you, report next month. nest month.

Traffic: 5CO 10, 5CT 2.

ALBERTA—SCM, A. H. Asmussen, 4GT—Things are beginning to look better here. 4CC is now home and turns in the best msg. total. 4CL is the DX station of this district this summer due to considerable experimenting with aerials and when he returns from his holidays, we expect to hear more from him. 410 his holidays, we expect to hear more from him. 410 is QRW painting his house and reports a number of new stations on in Calgary and trust they will apply for an ORS certificate soon. 4AH expects to be going again soon. 4DG has a lot of YL QRM. 4HM has returned from the East and now has a couple of quart bottles for the 40 band. 4FF has a real ham station and is doing nice work. 4AX has a new Lizzle and its going to tour North for a trip. 4GT is nearly all ready.

nearly all ready. Traffic: 4CC 17, 4HM 4, 4FF 3, 4CL 2.

PRAIRIE DIVISION

SASKATCHEWAN—SCM, W. J. Pickering, 4FC—4CM is back on the air such affective. 4CM is back on the air again after three months with a rebuilt set, using a UX210. 4CP is down on 20 now and reports results FB. 4AV is back on the air with a new transmitter using storage B's. 4HS writes about the lack of Sask, amateurs on the air and that all his traffic for the Province has to be mailed. 4HS blew 2 five watters and a 210 but will be on soon with a UX852 and 200 volts RAC. 4GA has a low powered set going now since his sweetle went away. 4AO has found a location in Regina and is on with a 5 watter. 4GB has a German tube and is having a hard time to make it perk. How about those Wednesday night prayer meetings on our Canadian band? Let's start them again—SCM.

meetings on our Canadian band? Let's start them again—SCM.

Traffic: 4CM 2, 4CP 3.

MANITOBA—SCM, F. E. Rutland, 4DE—Only one report from this Section. What's the matter, gang? Haven't you any Form I's or what? 4BT worked seBN on his 7½ watter and is now a DX fan.

Tratfic: 4BT 26.

QUEBEC DIVISION

QUEBEC—SCM. Alex Reid, 2BE—Things are rather quiet, vacations are in order. We received a visit from nu2CID. He seems to like Canada. 2BE is visiting Hartford and other points. 2AC is a new station on the air. 2RB is still experimenting with Zeopelin antennas. 2AL has a junior OW. Congratulations. Well, wany, the fall is coming, the old hamfests will be welcome and how about a little more cooperation this year?

Traffic: 2RB 25, 2BE 9.

QST FOR OCTOBER, 1927