

New record of a subaerial green alga *Trentepohlia rigidula* (J. Müller) Hariot from West Bengal, India

Gour Gopal Satpati and Ruma Pal*

Phycology laboratory, Department of Botany, University of Calcutta; 35, Ballygunge Circular Road, Kolkata-700019, West Bengal, India. *Corresponding author:rpalcu@rediffmail.com

Abstract

Subaerial green alga *Trentepohlia rigidula* (J. Müller) Hariot was recorded from two distinct habitats of West Bengal, India for the first time during a survey conducted in 2015-2016. The alga was grown both in epiphytic and epilithic form on tree bark and on a concrete cement tank wall respectively. The species is unique due to its variation in cell shape and size. The cell morphology has shown remarkable variation in relation to habitat and environmental conditions. The habitat, morphology and distribution of the species are discussed in the present communication.

Key words: Epiphytic, Epilithic, Green alga, New record, Subaerial, Trentepohlia rigidula

Introduction

Trentepohlia belongs to the group of subaerial green algae and is widespread in tropical, subtropical and temperate climates. They diversely grow on tree bark, wood, rock, concrete wall, leaves and several other types of substrata. The genus is most abundant to the tropical climatic region; however, it is also present in temperate regions (Liu et al., 2012). The main plant body is thalloid, composed of branched uniseriate filaments. Filaments are arranged in erect tufts or laterally adhered to form a prostate disc with single or many layers of cells. In mature condition cells become multinucleate. The colour of the thallus varied from yellow, yellowish-green, orange or red due to the presence of haematochrome and carotenoid pigments. Sporangia arising from the vegetative cells are distinguishable due to its large swollen structure and are stalked (Krishnamurthy, 2000).

The morphotaxonomic study of Trentepohlia has been intensively investigated from different parts of the World, Fresh water Chaetophorales from New Zealand was studied by Sarma (1986), Some species of Trentepohlia including a new variety was reported from Glacier Valley of China (Liu et al., 2012). Presence of Trentepohlia lagenifera in the sori of the leaves of the indigenous fern Polypodium vulgare from the Southern Finland was reported by Harmaja (2011). Salleh and Milow gave a taxonomic note on T. monilia from Malaysia (1993). Allali et al. (2013) reported fourteen species of Trentepohlia and Printzina from Gabon, Central Africa. Some new and interesting records of Trentepohlia were reported from French Guiana including two new species (Rindi and Lôpez-Bautista, 2007, 2008). Rindi and Guiry investigated diversity, life history and ecological survey of some species of Printzina and Trentepohlia from Urban Habitats of Western Ireland (2002). Rindi et al. (2006b) reported some new records of Trentepohliales from Africa and their distributional records were checked in detail in several regions of Europe and Asia. Another investigation of Trentepohliales from Panama was done by Rindi and his research group (2008). Rindi (2011) reported some freshwater algae from British Isles including Trentepohlia. An extensive survey of Trentepohlia species was also done from India (Bruhl and Biswas, 1923; Saxena, 1961; Randhawa and Venkataraman, 1962; Jose and Chowdary, 1980; Panikkar and Sindhu, 1993; Krishnamurthy, 2000). In a recent survey, four species of Trentepohlia viz., T. thevalliensis, T. abietina, T. torulosa and T. sundarbanensis sp. nov. were reported from Indian Sundarbans Biosphere Reserve (Satpati et al., 2013; Satpati and Pal, 2015). In the present investigation we described a new record of Trentepohlia rigidula from diverse habitats of West Bengal, India.

Materials and methods

The specimen was collected from two fresh water zones of West Bengal, India. The first one was collected from the surface of the cement tank placed in the Institute of Genetic Engineering campus of Badu (Madhyamgram,

J. Algal Biomass Utln. 2016, 7 (4): 18-23 eISSN: 2229 – 6905

North-24-Parganas) (22°693.683´ N and 88°487.071´ E). Whereas, the second specimen was collected from *Aegle marmelos* (Rutaceae; commonly known as Indian Bael) tree bark in the village Kushtora (or Kushtore) of Bankura district (23°247.180´ N and 87°110.422´ E). Specimens were scrapped out from the cement tank surface and tree bark with the help of scalpel and collected in zipper pouches. A set of sample was also preserved in 4% formalin (v/v) for detail taxonomic investigation. The slides were prepared with 20 % glycerin (v/v) and digital photographs were taken in Carl Zeiss Axioster plus Microscope by Cannon Power Shot 500D Camera. The identification of taxa was done by well-known published research articles (Hariot, 1890; Printz, 1920; Bruhl and Biswas, 1923; Cribb, 1958; Randhawa and Venkataraman, 1962; Samad and Adhikary, 2008; Allali *et al.*, 2013) and confirmed from AlgaeBase (http://www.algaebase.org). The voucher specimens were prepared and deposited in Calcutta University Herbarium with accession numbers (CUH/Al/FWB/IND-1 and CUH/Al/FWB/IND-2).




Fig. 1. Habitat of *Trentepohlia rigidula*; A-C. On cement tank surface (epilithic); D-F. On tree bark of *Aegle marmelos* (Indian Bael).

Results and Discussion Taxonomic note

Trentepohlia rigidula (J. Müller) Hariot is a subaerial green alga belonging to the class Ulvophyceae and division Chlorophyta. Thallus forms compact crusts of filaments on tree bark and concrete cement walls and varied from orange to yellowish-red in colour. Uniseriate filaments showed prostrate and an erect portion. Vegetative cells are arranged in uniseriate chain and sporangia borne on the stalk or superimposed on the vegetative cells. Vegetative cells are elliptical, barrel shaped, 10-20 μm wide and 12-25 μm in lengths. Two cells are divided by a strong constriction or septum. Cell wall thick and sometimes rough. Sporangium varied from globular, orbicular or dome shaped, with 15-30 μm diameter. Sporangia generally formed on the filament in apical, intercalary or in lateral position. Sporangia of *T. rigidula* are globose, sometimes oval and larger than the vegetative cells.

Taxonomic status

Heterotypic Synonym: *Trentepohlia torulosa* De Wildeman; *T. monilia* De Wildeman; *T. monoliformis* Karsten; *Physolinum monila* (De Wildeman) Printz; *P. Monila* var. *subsphaerica* Islam

Homotypic synonym: Coenogonium rigidulum J. Müller

Basionym: Coenogonium rigidulum J. Müller

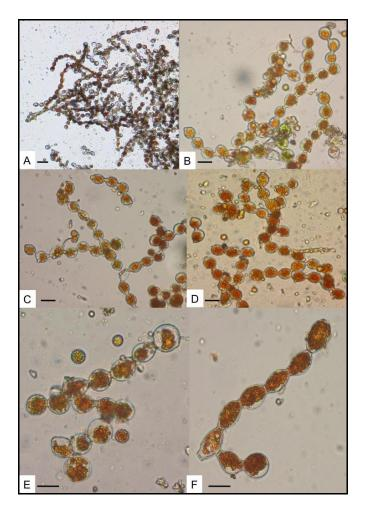


Fig. 2. Microphotographs of epilithic *Trentepohlia rigidula*; A-D. Cells on uniseriate filaments; E-F. Cells enlarged to form sporangium of different shapes. Scale bar: A-100 μm, B-D-20μm, E-F-30μm.

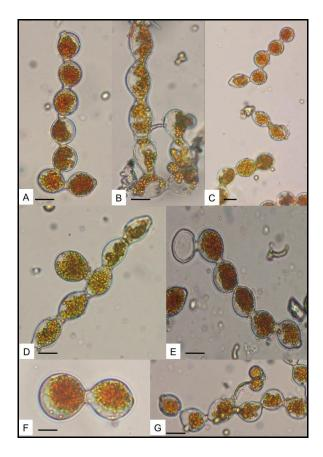


Fig. 3. Microphotographs of epilithic *Trentepohlia rigidula*; A-B. Prostrate and erect system; C. Chains of vegetative cells; D. Uniseriate filament with stalked sporangium; E. Filament with empty sporangium; F. Dumble shaped sporangia; G. Filament with long stalked sporangia. Scale bar: A-B- 20µm, C-10µm, D-E-20µm, F-10µm,G-20µm.

Species distribution

This species is widely distributed in Central Africa, South Eastern Queensland of Australia, South Africa, Ukraine, Netherlands and few parts of India. Printz (1920) reported it from South Africa whereas; Cribb (1958, 1970) investigated this species from Southeastern part of Queensland. Allali *et al.* (2013) performed most recent study from Gabon, Central Africa. In India, this species was mainly reported from Bhubaneswar, Orissa (Samad and Adhikary, 2008). Krishnamurthy (2000) reported this species as *Trentepohlia monilia* from Indian subcontinent. However, in the present study it is reported from West Bengal (India) for the first time. In a very preliminary survey, Bruhl and Biswas (1923) reported a *Trentepohlia* species of Indian origin, which was placed intermediate between *T. rigidula* and *T. monile* (later *T. monilia* De Wildeman) with distinct characters. The cell wall of *T. rigidula* is much thicker with rougher surface than *T. monile*. Species of *T. rigidula* found was mixed with *Printzina* cf. *lagenifera* on metal post in the rain forest of Barro Colorado (Rindi *et al.*, 2008). Burova and his co-workers (2011) were studied the detail diversity, ecology and taxonomy of this species from Ukraine. But there was no earlier report from West Bengal, India.

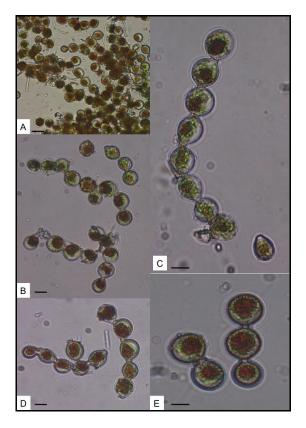


Fig. 4. Microphotographs of epiphytic *Trentepohlia rigidula*; A-D. Different forms of uniseriate filaments; E. Cells forming sporangia. Scale bar: A-50μm, B-20μm, C-15μm, D-20μm, E-10μm.

Acknowledgement

The authors are thankfully acknowledged to CSIR-NMITLI (Grant no. 5/258/64/2009-NMITLI dt. 23.03.2010) and Department of Science and Technology (Grant no. DST/IS-STAC/CO₂-SR-166/13(G)), New Delhi (Government of India) for their financial support to conduct this research.

References

- Allali, H. A., F. Rindi and J. M. Lopez-Bautista, 2013. Biodiversity of Trentepohliales (Ulvophyceae, Chlorophyta) in Gabon, Central Africa. *Nova Hedwigia* **96(3-4)**: 309-324.
- Bruhl, P. and K. Biswas, 1923. Indian bark algae. J. Dept. Sci. Cal. Univ. 5: 1-22.
- Burova, O.V., P.M., Tsarenko, O.V., Kovalenko, T.I., Mikhailyuk, O.A., Petlovany, G.G. Lilitska and O.P. Bilous, 2011. Ulvophyceae. In: *Algae of Ukraine: diversity, nomenclature, taxonomy, ecology and geography. Volume 3: Chlorophyta.* (Tsarenko, P.M., Wasser, S.P. & Nevo, E. Eds), Ruggell: A.R.A. GantnerVerlag K.-G, pp. 20-61.
- Cribb, A. B. 1958. The genus *Trentepohlia* in South-Eastern Queensland. The University of Queensland Press, Brisbane, Department of Botany **3**: 193-201.
- Cribb, A.B. 1970. A revision of some species of *Trentepohlia* especially from Queensland. *Proc. Royal Soc. Queensland* **82(2)**: 17-34.
- Guiry, M.D. in Guiry, M.D. and G.M. 2016. *AlgaeBase*. World-wide electronic publication, National University of Ireland, Galway. http://www.algaebase.org; searched on 14 April 2016.

- Hariot P. 1890. Notes sur le genre Trentepohlia Martius (Suite). J. Botanique, Paris 4: 50-53.
- Harmaja, H. 2011. *Printzina lagenifera coll.* (Trentepohliales, Chlorophyta) epiphyllous in a boreal forest. *Ann. Bot. Fennici* **48**: 129-132.
- Jose, G. and Y.B.K. Chowdary, 1980. New records of Trentepohlia from India. Nova Hedwigia 32: 725-731.
- Krishnamurthy, V. 2000. Algae of India and neighbouring countries. I. Chlorophycota. Science Publishers, Enfield, New Hampshire, pp. 210.
- Liu, G., Q., Zhang, H., Zhu and Z. Hu, 2012. Massive *Trentepohlia*-Bloom in a Glacier Valley of Mt. Gongga, China, and a New Variety of *Trentepohlia* (Chlorophyta). *PLoS ONE* **7(7)**: e37725.
- Panikkar, M.V. N. and P. Sindhu, 1993. Species of Trentepohlia from Kerala. J. Econ. Taxon. Bot. 17: 199–204.
- Printz, H. 1920. Subaerial algae from South Africa. Kongelige Norske Videnskabers Selskabs Skrifter 1: 3-41.
- Randhawa, M. S. and G.S. Venkataraman, 1962. Notes on some Chaetophorales from India. *Phykos* 1: 44–52.
- Rindi, F. and M.D. Guiry, 2002. Diversity, life history and ecology of *Trentepohlia* and *Printzina* (Trentepohliales, Chlorophyta) in urban habitats in Western Ireland. *J. Phycol.* **38**: 39–54.
- Rindi, F., M. D., Guiry, and J.M. Lôpez-Bautista, 2006b. New records of Trentepohliales (Ulvophyceae, Chlorophyta) from Africa. *Nova Hedwigia* **83**: 431–449.
- Rindi, F. and J. M. Lôpez-Bautista, 2007. New and interesting records of *Trentepohlia* (Trentepohliales, Chlorophyta) from French Guiana, including the description of two new species. *Phycologia* **46(6)**: 698-708.
- Rindi, F. and J.M. Lôpez-Bautista, 2008. Diversity and ecology of Trentepohliales (Ulvophyceae, Chlorophyta) in French Guiana. *Cryptogamie Algologie* **29(1)**: 13-43.
- Rindi, F., D. W., Lam and J. M. Lôpez-Bautista, 2008. Trentepohliales (Ulvophyceae, Chlorophyta) from Panama. *Nova Hedwigia* **87(3-4)**: 421-444.
- Rindi, F. 2011. Phylum Chlorophyta. Order Trentepohliales. In: *The freshwater algal flora of the British Isles*. An identification guide to freshwater and terrestrial algae. Second edition. (John, D.M., Whitton, B.A. & Brook, A.J. Eds), Cambridge: Cambridge University Press, pp. 570-574.
- Salleh, A. and P. Milow, 1993. Notes on *Trentepohlia monilia* de Wildeman (Chlorophyta, Ulothricales) from the campus of the University of Malaya, Kuala Lumpur, Malaysia. *Nat. Hist. Bull. Siam. Soc.* 41: 63.
- Samad, L. K. and S. P. Adhikary, 2008. Diversity of Micro-algae and Cyanobacteria on Building Facades and Monuments in India. *Algae* 23(2): 91-114.
- Sarma, P. 1986. The freshwater Chaetophorales of New Zealand. Beihefte Nova Hedwigia 58: 1-169.
- Satpati, G. G., N. Barman and R. Pal, 2013. A study on green algal flora of Indian Sundarbans mangrove forest with special reference to morphotaxonomy. *J. Algal Biomass Utln.* **4(1)**: 26–41.
- Satpati, G. G. and R. Pal, 2015. *Trentepohlia sundarbanensis* sp. nov. (Trentepohliaceae, Ulvophyceae, Chlorophyta), a new chlorophyte species from Indian Sundarbans. *Phykos.* **45(1)**: 1- 4.
- Saxena, P.N. 1961. Algae of India. 1. Chaetophorales. Bulletin of the National Botanical Garden no. 57, Luncknow, India, pp. 60.