

Revista de Ciencias Agrícolas e-ISSN 2256-2273 https://doi.org/10.22267/rcia.20234002.204

Competitive ability of common bean cultivars in the presence of *Urochloa plantaginea*

Habilidad competitiva de cultivares de frijol común en presencia de Urochloa *plantaginea*

Otilo Daniel Henz Neto¹; Janaíne Oliveira Toso²; Leandro Galon³; Caroline Müller⁴; César Tiago Forte⁵; Leonardo Brunetto⁶; João Paulo Giacomini⁷; Gismael Francisco Perin⁸

Authors Data

- Researcher, Agricultural engineer, Universidade Federal da Fronteira Sul, Erechim, RS, Brazil, otilohenz@gmail.com, https://orcid.org/0000-0002-6437-690X
- Researcher, Agricultural engineer, Universidade Federal da Fronteira Sul, Erechim, RS, Brazil, janainetoso@gmail.com, https://orcid.org/0000-0003-4862-443X
- Professor, Ph.D., Universidade Federal da Fronteira Sul, Erechim, RS, Brazil, leandro.galon@uffs.edu.br,
- https://orcid.org/0000-0002-6437-690X 4. Researcher, Ph.D., Universidade Federal da Fronteira Sul, Erechim, RS, Brazil, carolinemulleram@gmail.com, https://orcid.org/0000-0003-0507-9355
- Professor, Ph.D., Centro Universitário IDEAU, Getúlio Vargas, RS, Brazil, cesartiagoforte@hotmail.com,
- https://orcid.org/0000-0001-7211-3096
 6. Researcher, M.Sc., Universidade Federal da Fronteira Sul, Erechim, RS, Brazil, leonardobrunetto@outlook.com,
- https://orcid.org/0000-0002-8252-6908 7. Researcher, M.Sc., Universidade Federal da Fronteira Sul, Erechim, RS, Brazil, jpgiacomini@yahoo.com.br,
- https://orcid.org/0000-0001-7579-7905 8. Professor, Ph.D., Universidade Federal da Fronteira Sul, Erechim, RS, Brazil, gismaelperin@gmail.com, http://orcid.org/0000-0002-9036-0426



Cite: Henz Neto, O.D.; Toso, J.O.; Galon, L.; Müller, C.; Forte, C.T.; Brunetto, L.; Giacomini, J.P.; Perin, G.F. (2023). Competitive ability of common bean cultivars in the presence of *Urochloa plantaginea*. *Revista de Ciencias Agrícolas*. 40(2): e2204. https://doi.org/10.22267/rcia.20234002.204

Received: October 18 2022. Accepted: May 02 2023.

ABSTRACT

Weeds are the main constraints to high bean productivity. Here, we aimed to investigate the competitive ability of black type bean cultivars BRS Campeiro and SCS Predileto in coexistence with alexandergrass, *Urochloa plataginea*. The experimental design employed a replacement series arrangement, and the experiments were conducted in a greenhouse using a randomized block design with four replicates. Once the appropriate plant density was determined, the experiments proceeded with the following ratios of bean to *U. plataginea* plants per pot: 20:00, 15:5, 10:10, 5:15, and 0:20. Fifty-five days after the emergence of the plants, physiological and morphological traits were analyzed. Diagrams were made to analyze the relative productivity (RP), total relative productivity (TRP), and the competitiveness indices. Based on RP and TRP, a similar competitive mechanism for environmental resources was observed for both bean cultivars in the presence of *U. plataginea*. Variables such as leaf area, dry matter, stem diameter, and plant height of the bean cultivars were negatively affected by *U. plataginea*, indicating a superior competitive ability for environmental resources. However, considering only the 10:10 plants per plot ratio, beans showed higher relative growth than *U. plataginea*, represented by relative competition indices, relative clustering coefficients, and aggressiveness. Intraspecific competition was found to be more harmful than interspecific competition for both crop and weed species.

Key words: Competitiveness indices; photosynthesis; *Phaseolus vulgaris*; plant competition.

RESUMEN

Las malezas son las principales limitaciones para las alta produtividades de frijol. Nuestro objetivo fue investigar la capacidad competitiva de los cultivos de frijol tipo negro BRS Campeiro y SCS Predileto en coexistencia con Urochloa plantaginea. El diseño experimental empleó um arreglo de serie de reemplazo y los experimentos se realizaron en un invernadero en bloques al azar con cuatro repeticiones. Despúes de determinar la densidad adecuada de la planta, los experimentos procedieron con las siguientes relaciones de plantas de frijol y U. plantaginea plantas per maceta: 20:00, 15:5, 10:10, 5:15 y 0:20. Cincuenta y cinco días después de la emergencia de las plantas, se analizaron los caracteres fisiológicos y morfológicos de las plantas. Se crearon diagramas para analizar la productividad relativa (RP), la productividad total (TRP), y los índices de competitividad. Con base en RP y TRP, se observó un mecanismo competitivo similar por los recursos ambientales para ambos cultivos de frijolen presencia de U. plantaginea. Variables como el área foliar, masa seca, diámetro del tallo y altura de los cultivos de frijol se vieron afectados negativamente por U. plantaginea, lo que indica una capacidad competitiva superior por los recursos ambientales. Sin embargo, al considerar solo la relación 10:10 plantas maceta-¹, el frijol mostró un mayor crecimiento relativo que U. plantaginea, representado por índices de competitividad relativa, coeficientes de agrupamiento relativo y agresividad. Se observó que la competencia intraespecífica era más dañina que la competencia interespecífica tanto para espécies de cultivos como para la maleza.

Palabras clave: Índices de competitividade; fotosíntesis; *Phaseolus vulgaris*; competencia entre plantas.

INTRODUCTION

Black bean (*Phaseolus vulgaris* L.) is a species produced and widely consumed worldwide. In Brazil, it is economically important and largely cultivated, being the basic food for the population, especially together with rice. Black beans are described for their high antioxidant capacity (Reverri *et al.*, 2015), mainly due to the presence of phenolic compounds (Barreto *et al.*, 2021; Fonseca-Hernández *et al.*, 2021), in addition to being an excellent source of protein (Evangelho *et al.*, 2017), and essential amino acids (Meenu *et al.*, 2023).

The bean plant has a short-cycle C3 metabolism and is very sensitive to weed interference, especially in the early stages of development (Franceschetti *et al.*, 2019; Viecelli *et al.*, 2021). Among the weeds that infest the bean plant, alexandergrass (*Urochloa plantaginea*) stands out. Alexandergrass belongs to the *Poaceae* family, has C4 metabolism, rapid growth and development, high seed production with dormancy, and the ability to infest large areas, leading to local dominance and crop shading (Franceschetti *et al.*, 2019; Frandoloso *et al.*, 2019).

In addition, the faster germination of alexandergrass compared to bean results in a highly competitive ability, which can cause serious damage to productivity and crop quality in rice (Galon *et al.*, 2014), maize (Frandoloso *et al.*, 2019; Galon *et al.*, 2019), and beans (Franceschetti *et al.*, 2019; Galon *et al.*, 2022). Weeds are known to compete with the crop for water, nutrients, and light, in addition to releasing allelopathic substances or even harboring insects and diseases that can significantly affect the



growth and development of the bean plant, leading to a drastic reduction in productivity and grain quality (Galon *et al.*, 2018; Franceschetti *et al.*, 2019; Viecelli *et al.*, 2021; Galon *et al.*, 2022).

The ability of a plant to compete with another plant depends on factors such as row spacing, plant density, seed rate, crop management, soil fertility, water availability, and others in addition to plant species (Mhlanga *et al.*, 2016; Little *et al.*, 2021; Singh *et al.*, 2022). Because weeds occur spontaneously, they exhibit genetic variability, meaning they have greater environmental adaptability than human-selected species, resulting in these species being more competitive than crops (Mahaut *et al.*, 2019; Clements & Jones, 2021). The competitive interactions between two species can be studied by experiments in a replacement series (Rizzardi *et al.*, 2016). This method examines the effect of density and ratio between plants in a weed community, which allows for a better understanding of the competitive ability of the crop or weed is due to the infestation level and overall density or due to greater individual competitive ability (Agostinetto *et al.*, 2013; Rizzardi *et al.*, 2016; Frandoloso *et al.*, 2019).

Species living in community may depend on the same resources available in the environment. Therefore, understanding the mechanisms involved in competition in replacement series allows the development of more efficient and sustainable weed management practices. Therefore, avoiding competition is a strategy that allows stronger growth of one species without harming the neighboring species, or even allows stronger growth of both species. Nevertheless, selecting a cultivar with higher competitive ability may have the greatest crop suppression potential against weeds (Frandoloso *et al.*, 2019).

Therefore, developing strategies that minimize the impacts of weed competitiveness against crops is extremely important. Moreover, identifying more competitive cultivars and knowing the weed densities that have greater impact on bean growth and development will allow for better decision making in weed management. In this context, the objective of this study was to evaluate the intra- and interspecific competition between black bean cultivars (BRS Campeiro and SCS Predileto) in the presence of alexandergrass (*U. plantaginea*) based on morphological and physiological traits, through the replacement series arrangement.

MATERIAL AND METHODS

Growth conditions, plant material, and experimental design. Five experiments were conducted in a greenhouse at the Federal University of Fronteira Sul (UFFS), Erechim campus, RS, Brazil (27°43'47"S latitude and 52°17'37"W longitude, altitude of



670m), during the 2018/19 crop year. The climate of the region is classified as Cfa (humid temperate with hot summer) according to the Köppen-Geiger classification, with rainfall well distributed throughout the year (Peel *et al.*, 2007). Treatments were selected according to the methodology proposed by Radosevich *et al.* (2007), in which densities are arranged in 100, 75, 50, 25% and 0% of the crop after determining the constant final density in the preliminary experiment.

Beans of the BRS Campeiro (Embrapa Arroz e Feijão, Santo Antônio de Goiás, GO, Brazil) and SCS 204 Predileto (Epagri, Chapecó, SC, Brazil) cultivars and the alexandergrass biotype (*Urochloa plantaginea* (Link) R.D. Webster) were used. Alexandergrass seeds were obtained from the UFFS experimental area in the 2017/18 crop year and stored in a cold chamber until use. Bean cultivars were selected because they are most commonly used in the region, and alexandergrass because it is one of the most competitive weeds and is commonly found in bean crops.

For both studies, plants were grown in plastic pots (8 dm³) filled with soil collected from an agricultural field and characterized by humic Aluminiferic Red Latosol (Santos *et al.,* 2018). The correction of the pH of the soil and the fertilization of the soil were carried out according to the physicochemical analysis (Table 1) and according to the technical recommendations for bean crop (CQFS – RS/SC 2016). The experimental design used was a randomized block experiment with four replicates.

PH	ОМ	Р	K	Al+3	Ca+2	Mg ⁺²	
(H ₂ O)	%	mg dm-3			cmol _c dm ⁻³		
4.8	35	4.0	117.0	0.6	4.7	1.8	
CEC (t)	CEC (pH = 7.0)	H+Al	BS	V	clay	-	
cmol _c dm ⁻³			%	%	-		
7.4	16.5	9.7	6.8	41	60	-	

Table 1. Chemical and physical characteristics of the soil.

MO = organic matter; CEC = cation exchange capacity; BS = base saturation; V = current base saturation.

Study 1- Preliminary experiment to determine the plant density at which the final production remains constant. Three preliminary experiments were conducted in monoculture for both bean cultivars and alexandergrass at plant densities of 1, 2, 4, 8, 16, 24, 32, 40, 48, 56 and 64 plants per pot (equivalent to 25, 49, 98, 196, 392, 587, 784, 980, 1176, 1372 and 1568 plants m⁻²). At 55 days after emergence, the aerial part of the bean and alexandergrass plants were collected. The plant material was dried in a forced-air oven at 65±5°C until it reached a constant matter, to determine shoot dry matter (DM). From the average DM of the species, a constant DM production at a density of 20 plants pot⁻¹ was determined for the bean cultivars and/or the weed, which corresponded to 463 plants m⁻² (data not shown).



Study 2 - Evaluation of intra- and interspecific competitive interaction between bean cultivars and alexandergrass weed in replacement series experiments. Two experiments were conducted in replacement series with different ratios of bean cultivars BRS Campeiro and SCS 204 Predileto and the competitor alexandergrass weed, using 20:0, 15:5, 10:10, 5:15 and 0:20 plants per pot (crop versus weed), corresponding to a ratio of 100:0, 75:25, 50:50, 25:75, or 0:100%, maintaining the total density of 20 plants per pot, as determines in the preliminary study.

Seeds were initially germinated in trays, and size-uniformized seedlings were transplanted into 8-dm³ pots as described in the growth conditions topic. Physiological and morphological traits of the bean cultivars and alexandergrass were assessed 55 days after emergence (DAE). Photosynthetic rate (A, µmol m⁻² s⁻¹), stomatal conductance (gs, mol m⁻¹ s⁻¹), transpiration (E, mol m⁻² s⁻¹), and internal CO₂ concentration (Ci, µmol mol⁻¹) were measured between 8 and 11 am on a fully expanded leaf using an infrared gas analyzer (IRGA, LCA PRO, Analytical Development Co. Ltd, Hoddesdon, UK). Carboxylation efficiency (EC, mol CO₂ m⁻² s⁻¹) and water use efficiency (WUE, mol CO₂ mol H₂O⁻¹) were calculated from the ratio of A/Ci and A/E, respectively. After physiological analysis, plant height (PH), stem diameter (SD), leaf area (LA), and shoot dry matter (DM) of bean cultivars and alexandergrass plants were evaluated. Leaf area was determined using a portable AF meter (CI-203, CID Bio-Science, Inc., Camas, WA, USA). For DM determination, the aerial parts of the plants were placed in paper bags and dried in a forced-air oven at 65±5°C until they reached a constant matter.

Physiological and morphological data were analyzed using the graphical method of variation or relative productivity. This procedure, also known as the conventional method for replacement series experiments, consists in the construction of diagrams based on relative productivity (RP) or total relative productivity (TRP), as proposed by Bianchi et al., (2006) and Cousens (1991). the RP is a straight line, it means that the ability of the species is equivalent. If the RP results in a concave line, it means that the growth of one or both species is impaired. On the other hand, if the RP shows a convex line, the growth of one or both species is positive. When TRP is equal to 1 (straight line), competition for the same resources occurs; when it is greater than 1 (convex line), competition is avoided; and when TRP is less than 1 (concave line), mutual damage to species growth occurs (Cousens, 1991; Cousens & O'Neill 1993). The relative competitiveness indices (RC), relative clustering coefficient (K), and aggressiveness (AG) of the species were also determined. RC represents the comparative growth of thebean cultivars (x) relative to the alexandergrass competitor (y). K indicates the relative dominance of one species over the other, and AG indicates the most aggressive species. Thus, the indices RC, K, and AG indicate which species is more competitive, and their joint interpretation provides information about species' competitiveness with greater confidence (Cousens, 1991). Bean cultivar (x) is more competitive than alexandergrass (y)



when RC > 1, $K_x > K_y$ and AG > 0. On the other hand, alexandergrass (y) is more competitive than bean cultivar (x) when RC < 1, Kx < Ky and AG < 0 (Hoffman and Buhler, 2002). To calculate these indices, the 10:10 plants pot⁻¹ (50:50 ratio) of the species involved in the experiment were used, using the equations RC= RPx/RPy; Kx= RPx/(1-RPx); Ky= RPy/(1-RPy); AG = RPx – RPy, according to Cousens and O'Neill (1993).

Statistical analyzes. Analysis of productivity data or relative variation was performed by calculating the differences for the RP values (DRP) obtained in the 25, 50 and 75% ratios (0.25, 0.50, and 0.75 for RP) relative to the values belonging to the hypothesized line in each ratio (Cousens, 1991; Bianchi *et al.*, 2006). The *t*-test was used to test the differences in relation to the indices DRP, TRP, RC, K, and AG (Bianchi et al., 2006; Hoffman & Buhler, 2002). To test the differences of DRP and AG, the null hypothesis was made when the means were equal to zero (Ho = 0). For TRP and RC, the null hypothesis was when the means were equal to 1 (Ho = 1); and for K, the null hypothesis was when the means of the differences between Kx and Ky were equal to zero [Ho= (Kx - Ky) = 0]. The criterion used to consider the RP and TRP curves as different from the hypothesized lines was that significant differences appeared in at least in two ratios by the t test (2). Similarly, for RC, K, and AG differences in competitiveness were considered if a significant difference was found by the t test in at least two of them (Bianchi et al., 2006). Physiological and morphological data were also subjected to analysis of variance by F-test, and when significant, means were compared with control at 5% probability level by Dunnett's test. Monocultures were used as control treatments. All graphs and coefficients were generated using R statistical software.

RESULTS AND DISCUSSION

Relative Productivities

Photosynthesis-related traits. The relative productivities (RP) for photosynthetic rate (*A*) showed greater photosynthesis of the alexandergrass with the increase of its ratio in the mixtures with bean cultivars BRS Campeiro and SCS Predileto, with convex concavities, i.e., above the estimated line (Figure 1A, B), contributing to the total relative productivities (TRP) with values greater than 1, in higher ratios than the competitors. Among the tested competitors, the bean cultivar BRS Campeiro showed an increase in photosynthetic rate, convex line, while the cultivar SCS Predileta showed a decrease in *A*, concave line, from a ratio of 50% (10 plants pot⁻¹). This fact is due to genetic differentiation between bean cultivars (Delfini *et al.*, 2017). However, when TRP is less than 1, it indicates mutual antagonism between species and competing species (Rubin *et al.*, 2014), i.e., both species have a loss of growth and development as they compete for the same environmental resources.



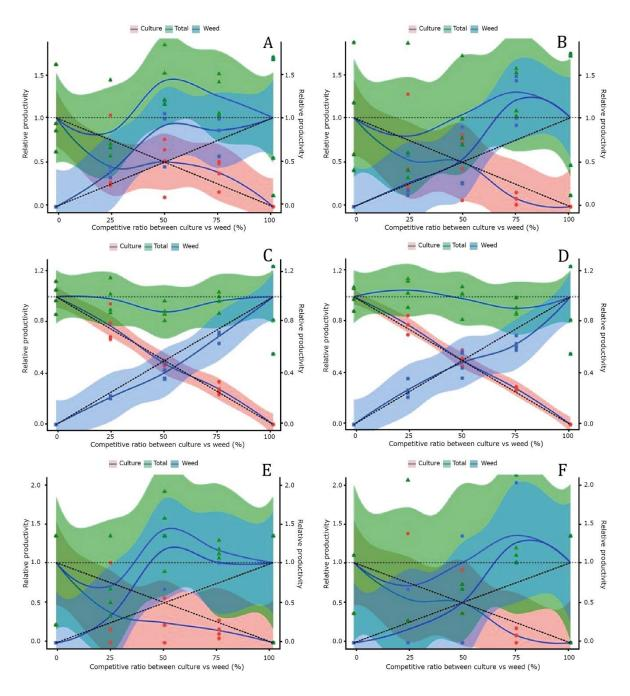


Figure 1. Relative productivity (RP) for photosynthetic rate (a, b), internal CO₂ concentration (c, d), and carboxilative efficiency (e, f) of bean (*Phaseolus vulgaris*) cultivars BRS Campeiro (a, c, e), and SCS Predileto (b, d, f) (\bigcirc), alexandergrass weed (\square), and total community relative productivity (TRP) (\blacktriangle) as a function of the ratio of associated plants (black bean:alexandergrass).

Considering the TRPs, which represent the mixed density behavior of the crop and weed in their different associations, it was found that there were negative effects for the two bean cultivars at densities lower than 50:50, mainly due to the reduction of A caused by the presence of the alexandergrass (Figure 1A, B). In addition, higher



carboxylative efficiency (CE) was observed in the alexandergrass weeds (Figure 1E, F). It has been described that competition between crops and weeds favors the growth of one of the species over the other, which can lead to water and nutrient deficiencies that can affect their metabolism (Manabe *et al.*, 2014).

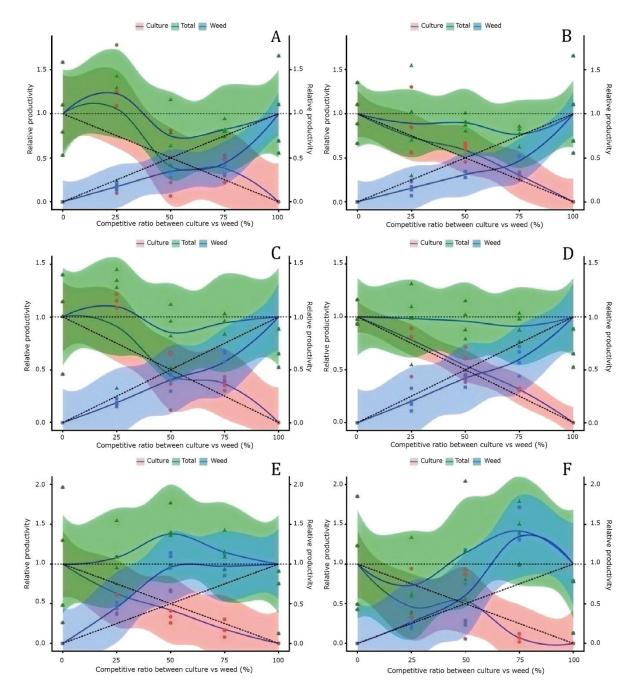


Figure 2. Relative productivity (RP) for stomatal conductance (a, b), transpiration (c, d), and water use efficiency (e, f) of bean (*Phaseolus vulgaris*) cultivars BRS Campeiro (a, c, e) and SCS Predileto (b, d, f) (\bigcirc), alexandergrass (\Box), and total community relative productivity (TRP) (\blacktriangle) as a function of the ratio of associated plants (black bean: alexandergrass).



The reduction in photosynthetic rates observed in bean cultivars BRS Campeiro up to a density of 10:10 plants pot⁻¹ or 50:50%, and SCS Predileto in all ratios were accompanied by an increase in internal CO₂ concentration (Ci) (Figure 1C, D), even when stomatal conductance (g_s) was maintained (Figure 2A, B), indicating that there was a biochemical limitation to photosynthesis. Similar results were observed by Ferreira *et al.* (2015) when studying the effects of competition between soybean plants and *Bidens pilosa* and *Urochloa brizantha*.

The *A* values were proportional to CE (Figure 1E, F). Both bean cultivars, BRS Campeiro and SCS Predileto, showed concave lines for CE values, regardless of their ratio of competitor plant. On the other hand, the weed CE was reduced when grown with the bean cultivar SCS Predileto up to a ratio of 10:10 plants pot⁻¹, indicating resource competition with alexandergrass (Figure 1F). Therefore, adequate weed management is important to ensure crop growth and productivity (Franceschetti *et al.*, 2019).

Plant dry matter (DM) was reduced by competition in both bean cultivars BRS Campeiro and SCS Predileto and in the competitor alexandergrass, with large losses observed even in TRP (Figure 3C, D). Regardless of bean cultivar, alexandergrass tended to be more affected than the competitor plant. This was evident from the larger differences between observed RP values (solid lines with confidence intervals) and expected values (dotted lines). The high competitive ability of bean cultivars was also observed when the crop was grown with species of the genus *Amaranthus*, where it is expected that the reduction of the weed DM will allow higher productivity of the crop (Carvalho & Christoffoleti, 2008).

The DM showed reductions of 55% and 70% in TRPs for the BRS Campeiro and SCS Predileto cultivars, respectively (Figure 3C, D). Manabe *et al.* (2014) observed that growing field beans together with *Amaranthus hybridus* resulted in a reduction in crop DM, especially under water restriction at the end of the cycle. However, the bean cultivar IPR Eldorado proved to be more competitive than *U. plantaginea* due to higher crop DM compared to the weed DM (Cury *et al.*, 2011).

Water use-related traits. Plots with convex lines were generated for leaf area (LA). They indicate higher deviations from the observed values than the estimated ones (Figure 3A, B), in this case there was an advantage for the growth of the crop. The greater relative growth of the bean cultivars compared to the alexandergrass could be related to the density of weed plants, since the competitive ability of weeds is reduced at lower population densities (Agostinetto *et al.*, 2013; Galon *et al.*, 2018).



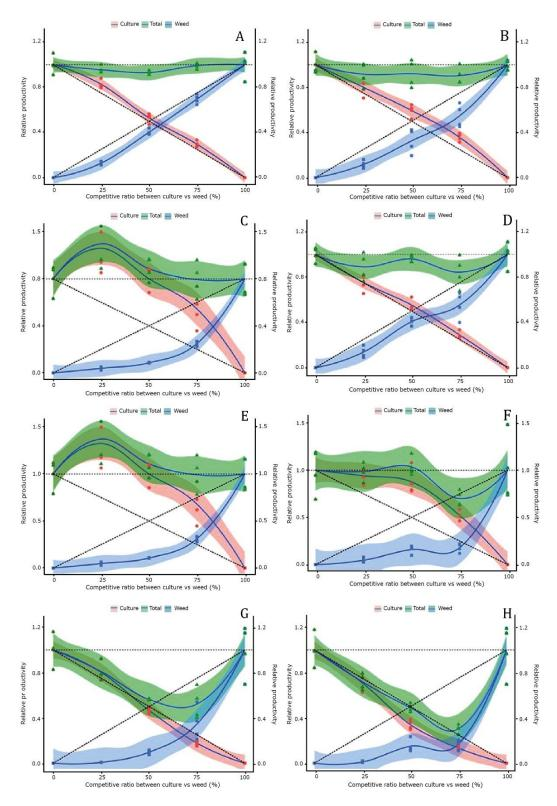


Figure 3. Relative productivity (RP) for plant height (a, b), stem diameter (c, d), leaf area (e, f), and shoot dry matter (g, h) of bean (*Phaseolus vulgaris*) cultivars, BRS Campeiro (a, c, e) and SCS Predileto (b, d, f) (\bigcirc), alexandergrass (\blacksquare), and total community relative productivity (TRP) (\blacktriangle), as a function of the ratio of associated plants (black bean: alexandergrass).

(CC) BY-NC

Production of LA may favor light energy capture and also promote weed shading, as a competitive defense mechanism. The highest relative growth for LA was also observed in bean plants competing with *B. pilosa* and *U. plantaginea* (Lage *et al.*, 2017), and in soybean plants when infested with *B. pilosa* and/or *E. heterophylla* (Forte *et al.*, 2017).

Domesticated species that compete with different ratios of individuals tend to have higher relative productivity than weeds (Woldeamlak *et al.*, 2001). The crop is more competitive than the competitor because the effect of weeds is not only related to their greater individual competitiveness, but also to the high plant density on the area (Vilà *et al.*, 2004). Agostinetto *et al.* (2013) reported that weeds generally occur in crops at higher densities, and can therefore be considered more competitive for environmental resources, although this effect is actually a consequence of higher plant density.

Using the PRs and PRTs of *E*, g_s , and WUE, it was demonstrated that the higher stomatal conductance of bean crops (Figure 2A, B) allows for higher *E* (Figure 2C, D) and consequently lower WUE (Figure 2E, F). Water is an important limiting resource for crops. Thus, reduced water availability can negatively affect crop biomass when crops are in competition (Wanic *et al.*, 2013). However, variables associated with water use indicate that water competition was not a predominant factor in bean cultivar growth and productivity.

Growth traits. The RP in relation to plant height (PH) show that the bean cultivars have convex lines in all ratios of plants, with BRS Campeiro having the most distant values and contributing to TRP values close to 1 (Figure 3A, B). The increase in PH indicates that plants were etiolated due to competition for light. The RP and TRP (\sim 1) for stem diameter (SD) of all participating species (bean cultivars and alexandergrass) were slightly affected by competition, especially for bean cultivars (Figure 3C, D).

Although discrete, it was observed that both bean cultivars (BRS Campeiro and SCS Predileto) had convex lines with values above the expected value and the alexandergrass weed had concave lines below the expected value, showing that the bean cultivars excelled compared to the weed. The faster development of plant growth compared to the weed was also confirmed by Lage *et al.* (2017) when they analyzed the disturbance of the arrangement of bean plants (cultivar IPR Eldorado) in competition with *B. pilosa* and *U. plantaginea*.

Light competition can stimulate greater shoot development than the root system, as a strategy mechanism to increase and maximize light energy uptake. Light restriction is one of the most important limiting factors for initial plant growth in a community and can directly affect plant production (Page *et al.*, 2010). In the present work, alexandergrass showed greater competitiveness than bean cultivars for photosynthetic



activity, with lines of convex lines and concave culture, showing that the weed was more efficient in utilizing solar radiation.

It is important to highlight that the plants that establish first have a competitive advantage that can be facilitated by intrinsic characteristics of each cultivar or hybrid in terms of competitiveness, such as germination speed, rapid development, which reduce the available resources and cause damage to other species that can be the weed or crop (Agostinetto *et al.*, 2013; Forte *et al.*, 2017).

Competitiveness indices

Photosynthesis-related traits. Photosynthetic activity (*A*), carboxylation efficiency (EC), and internal CO₂ concentration (Ci) did not differ between bean cultivars and alexandergrass with control treatments without competition in at least two ratios of plants in the crop versus competitor associations (Table 2).

Table 2. Physiological traits of *Phaseolus vulgaris*, cultivars BRS Campeiro and SCS Predileto, grown together with the weed alexandergrass in a replacement series arrangement, 55 days after plant emergence. UFFS, Erechim/RS.

	Gas exchange traits						
Plant ratio (%)	Α	gs	Ci	Ε	CE	WUE	
Bean:weed	(µmol m- ² s ⁻¹)	(mol m ⁻¹ s ⁻¹)	(µmol mol-1)	(mol m ⁻² s ⁻¹)			
	BRS Campeiro						
100:0 (C)	4.69	0.23	324.25	3.59	0.04	2.24	
75:25	2.81	0.32	333.75	4.34	0.02	1.88	
50:50	4.72	0.18	309.25	3.21	0.02	1.88	
25:75	7.16	0.35	358.00	5.27	0.03	1.59	
C.V (%)	58.20	64.50	14.60	46.50	109.50	68.30	
	Alexandergrass						
0:100 (C)	2.21	0.07	328.50	0.94	0.01	2.70	
25:75	2.52	0.04	302.25	0.72	0.01	3.49	
50:50	4.03	0.05	266.00	0.76	0.02*	5.17*	
75:25	3.43	0.05	278.00	0.71	0.01	4.89	
C.V (%)	43.50	40.50	25.60	46.9	53.70	37.90	
			SCS Predilet	0			
100:0 (C)	8.94	0.36	333.00	4.72	0.03	1.93	
75:25	6.29	0.36	346.25	4.92	0.02	1.19	
50:50	9.02	0.42	334.50	5.09	0.03	2.06	
25:75	3.19	0.44	373.33	5.92	0.01	0.53	
C.V (%)	84.90	36.60	9.50	23.20	102.40	89.80	
	Alexandergrass						
0:100 (C)	2.16	0.07	328.50	0.94	0.01	2.59	
25:75	3.44	0.04	275.50	0.75	0.01	4.66	
50:50	2.28	0.04	317.50	0.79	0.01	3.14	
75:25	2.28	0.05	356.25	0.76	0.00	2.79	
C.V (%)	65.60	46.5	29.10	50.10	120.80	61.10	

Asterisk (*) indicates significant difference compared to control (C) by Dunnett's test (p < 0.05).



When the competitiveness indices (RC, K and AG) were evaluated, a significant effect was found only for CE of the BRS Campeiro cultivar in competition with alexandergrass (Table 4), where the weed was more competitive than the crop. The results show that although the species did not benefit from the competition, they were not affected either, proving that no species had an advantage over another. The LA of the two bean cultivars were higher than expected (Figure 3A, B) and lower for alexandergrass weed. However, the higher LA did not contribute to an increase in *A* in the present study.

The DM of the bean cultivars BRS Campeiro and SCS Predileto and also of the alexandergrass weed competitor differed significantly from the respective control (competition-free) treatment for all different associations between species (Table 3). The greater the ratio of competitors in the interaction with bean cultivars, the higher the observed damage to the crop. The effect of interspecific competition was more harmful to the accumulation of DM than intraspecific competition, i.e., the higher the plant density at association, the higher the damage. This fact was also confirmed by Galon *et al.* (2017), who studied the response of bean cultivars in competition with *B. pilosa*.

	Morphological traits					
Plant ratio (%)	Plant height	Stem diameter	Leaf area	Dry matter		
Bean:weed	(cm)	(mm)	(cm ⁻² pot ⁻¹)	(g pot-1)		
	BRS Campeiro					
100:0 (C)	50.17	3.04	599.00	80.11		
75:25	55.33	3.41	1057.41*	85.69		
50:50	53.09	4.06*	1197.92*	74.67*		
25:75	59.34*	4.54*	1626.94*	56.67*		
C.V (%)	8.60	11.00	26.90	12.00		
		Alexandergrass				
0:100 (C)	67.58	3.47	575.90	57.45		
25:75	62.75	2.48*	239.38*	26.47*		
50:50	54.41*	2.15*	122.57*	11.08*		
75:25	34.75*	1.84*	110.08*	1.58*		
C.V (%)	10.10	13.70	23.80	40.10		
		SCS Predileto				
100:0 (C)	53.42	3.17	793.04	89.31		
75:25	53.58	3.38	994.48	84.31		
50:50	59.09	3.77*	1391.26*	60.69*		
25:75	61.83	4.52*	1654.66*	47.55*		
C.V (%)	10.30	10.50	15.70	14.40		
		Alexandergrass				
0:100 (C)	67.58	3.47	651.12	57.42		
25:75	49.91*	2.53*	155.22*	13.02*		
50:50	55.00	2.26*	207.30*	17.25*		
75:25	37.25*	1.62*	118.56*	2.40*		
C.V (%)	19.90	23.10	48.20	37.10		

Table 3. Morphological traits of *Phaseolus vulgaris*, cultivars BRS Campeiro and SCS Predileto, grown with the weed alexandergrass in a replacement series arrangement, 55 days after plant emergence. UFFS, Erechim/RS.

Asterisk (*) indicates significant difference compared to control (C) by Dunnett's test (*p* < 0.05).



The relative competitiveness, the clustering coefficient (K_{bean} and $K_{alexandergrass}$) and the aggressiveness coefficient had significant effects for the bean cultivars in grown with alexandergrass for the DM, with the crop RC > 1, $K_{bean} > K_{alexandergrass}$ and AG > 0 in all situations (Table 4). Thus, it was found that the bean cultivars have greater competitiveness than the alexandergrass at DM. It is likely that the higher LA observed in the bean cultivars (Figure 3A, B) favored a competitive advantage for the variable DM (Table 3). Other work also reported differences in competitive ability among bean cultivars infested with *B. pilosa* and *U. plantaginea* (Araújo *et al.,* 2018) and/or with *E. heterophylla* (Galon *et al.,* 2018).

Table 4. Competitive indices of *Phaseolus vulgaris*, cultivars BRS Campeiro and SCS Predileto, grown with the weed alexandergrass in an equal plant ratio (10:10 plants⁻¹ pot⁻¹, bean:weed) in a replacement series arrangement, 55 days after plant emergence. UFFS, Erechim/RS.

Variable	Relative competitiveness ¹	Kx² (bean)	Ky (alexandergrass)	Aggressiveness ³				
variable	Photosynthetic rate (A)							
BRS Campeiro x weed	0.714 ± 0.342	1.513 ± 0.630	10.919 ± 21.124	-0.411 ± 0.262				
SCS Predileto x weed	1.342 ± 0.568	1.862 ± 0.900	2.850 ± 1.897	-0.025 ± 0.231				
Stomatal conductance (g_s)								
BRS Campeiro x weed	1.228 ± 0.517	1.432 ± 0.995	0.535 ± 0.067	0.056 ± 0.177				
SCS Predileto x weed	1.922 ± 0.215*	1.497 ± 0.243*	0.454 ± 0.042	0.276 ± 0.056*				
Internal CO ₂ concentration (Ci)								
BRS Campeiro x weed	1.195 ± 0,084	0.914 ± 0.039	0.693 ± 0.085	0.072 ± 0.029				
SCS Predileto x weed	1.075 ± 0.130	1.034 ± 0.134	0.988 ± 0.184	0.019 ± 0.061				
		Transpiration (E)						
BRS Campeiro x weed	1.176 ± 0.411	1.121 ± 0.452	0.698 ± 0.102	0.043 ± 0.142				
SCS Predileto x weed	1.305 ± 0.187	1.369 ± 00.424	0.741 ± 0.098	0.118 ± 0.084				
Carboxilative efficiency (CE)								
BRS Campeiro x weed	0.229 ± 0.092*	0.445 ± 0.273	-2.500 ± 1.500	-0.917 ± 0.194*				
SCS Predileto x weed	0.180±0.083	3.310 ± 2.303	-0.500 ± 1.258	0.000 ± 0.327				
Water use efficiency (WUE)								
BRS Campeiro x weed	0.446 ± 0.082*	0.901 ± 0.391	0.347 ± 6.815	-0.541 ± 0.123*				
SCS Predileto x weed	1.475 ± 0.871	4.993 ± 3.055	-0.755 ± 2.043	-0.070 ± 0.294				
Plant height (PH)								
BRS Campeiro x weed	1.322 ± 0.086*	1.135 ± 0.086*	0.676 ± 0.036	0.126 ± 0.032*				
SCS Predileto x weed	1.371 ± 0.111*	1.259 ± 0.134*	0.689 ± 0.043	$0.146 \pm 0.037^*$				
Stem diameter (SD)								
BRS Campeiro x weed	2.184 ± 0.227*	2.190 ± 0.450*	0.451 ± 0.026	0.359 ± 0.054*				
SCS Predileto x weed	2.030 ± 0.443	1.502 ± 0.158*	0.512 ± 0.119	0.269 ± 0.062*				
Leaf area (LA)								
BRS Campeiro x weed	9.385 ± 0.460*	1.259 ± 8.252	0.119 ± 0.002	0.894 ± 0.057*				
SCS Predileto x weed	6.159 ± 1.641*	0.043 ± 4.554	0.192 ± 0.029	$0.718 \pm 0.091^*$				
Shoot dry matter (DM)								
BRS Campeiro x weed	5.031 ± 0.641*	0.875 ± 0.037*	0.107 ± 0.120	$0.370 \pm 0.020^{*}$				
SCS Predileto x weed	2.527 ± 0.485*	0.519 ± 0.047*	0.181 ± 0.043	$0.190 \pm 0.047^*$				

Asterisk (*) indicates significant difference compared to control treatment (monoculture) by Dunnett's test (p < 0.05). ¹significant when RC differed from 1 by *t* test; ²difference between Kx and Ky at the same level of competition by Welch's criterion *t* test; ³significant when AG differed from 0 by the *t* test.



The difference in competitive ability of common bean cultivars is related to sowing density and cultivar choice (Lage *et al.*, 2017; Galon *et al.*, 2018). However, competitive ability decreases when adequate weed management occurs, i.e., the crop is better under this condition (Andrew & Storkey, 2017). Therefore, it is important for organic farming systems to find out which cultivar is more competitive when infested with a particular weed species (Andrew & Storkey, 2017). This allows for the use of a lower amount of herbicides for weed control and thus greater economic and environmental benefits or even the production of safer food.

Water use-related traits. The LA differed for the BRS Campeiro and SCS Predileto cultivars in competition with the alexandergrass from the respective monoculture controls (Table 3). The greater the ratio of the competitor, the greater was the LA of the bean cultivars, and the opposite was observed for the weed. In this case, intraspecific competition was more harmful to the crop and interspecific competition was more harmful to the weed.

The LA-based RC was consistent, demonstrating the superiority of the crop to alexandergrass infestation regardless of bean cultivar. A similar result was observed for Kx and AG based on LA. Manabe *et al.* (2014) reported that weeds have a greater capacity for root development and consequently uptake more water from the soil, which is important in situations of water scarcity but may affect shoot growth under non-stressful conditions.

Growth traits. The PH and SD of bean cultivars BRS Campeiro and SCS Predileto in competition with alexandergrass differed from the isolated controls (without competition) (Table 3). The BRS Campeiro cultivar had the highest PH with the lowest bean plant density and the highest competitor plant density (Table 3), with significant effects in at least two situations. The weed competing with the cultivar BRS Campeiro showed an increase of PH when the association was higher weed density and lower bean crop density.

The cultivar SCS Predileto showed no significant effect on PH in at least two situations when the crop and weed competed (Table 3). Alexandergrass showed lower PH at lower density and the SCS Predileto cultivar at higher density. Passini *et al.* (2003) observed that bean plants emerged first and grew faster than *Brachiaria plantaginea*, which also had taller plants and higher LA, contributing to the better competitive performance of bean plants.

The SD of bean cultivars increased with decreasing bean plant density and increasing alexandergrass density. Bean cultivar plant density decreased with decreasing crop plant density and increasing alexandergrass density in the association. A similar



response was observed for weed, where increasing bean plant density and decreasing weed density resulted in lower SD for alexandergrass plants. For both PH and SD, the interspecific competition was more harmful to bean cultivars than intraspecific competition. Similar results were previously observed for bean cultivars in competition with *B. pilosa* (Galon *et al.*, 2018). Regarding the competitiveness indices between species, RC > 1, $K_{bean} > K_{alexandergrass}$, and AG > 0 of bean cultivars BRS Campeiro and SCS Predileto were detected in competition with alexandergrass (Table 4). Thus, considering the three competitiveness indices (RC, Kx and AG), the bean plant showed greater relative growth than the alexandergrass.

Studies report that the crop may have higher competitive potential compared to weeds when intraspecific competition (between individuals of the same species) is greater than interspecific competition (between individuals of different species) (Vilà *et al.*, 2004). It is also noteworthy that usually the same ecological niche is used by plants of the same species, so that plants compete for the same resources in space and time (Bianchi *et al.*, 2006; Forte *et al.*, 2017; Baldessarini *et al.*, 2020). Carvalho & Christoffoleti (2008) also found that the bean crop was more competitive with *Amaranthus* species, with benefits to the crop and losses to the weed.

CONCLUSIONS

Bean crops and alexandergrass compete with each other, resulting in mutual damage to the species involved in the community. Alexandergrass negatively affects the morphophysiological traits of bean cultivars BRS Campeiro and SCS Predileto, as it has a higher competitive ability than the crop plants. On the other hand, bean plants showed higher relative growth than alexandergrass, with both species responding similarly. Intraspecific competition was generally more harmful to both species than interspecific competition.

ACKNOWLEDGMENTS

The authors are thankful to the Foundation for Research of the State of Rio Grande do Sul (FAPERGS), and Federal University of Fronteira Sul (UFFS) for financial support. L. Galon thanks the National Council for Scientific and Technological (CNPq/PQ-1D, n. 306927/2019-5), and C. Müller to the Coordination for the Improvement of Higher Education Personnel (CAPES/PNPD, n. 88887.352933/2019-00) for fellowships.

Conflict of interest: The authors declare that there is no conflict of interest.



BIBLIOGRAPHIC REFERENCES

- Agostinetto, D.; Fontana, L.C.; Vargas, L.; Markus, C.; de Oliveira, E. (2013). Habilidade competitiva relativa de milhã em convivência com arroz irrigado e soja. *Pesquisa Agropecuaria Brasileira*. 48(10): 1315-1322. 10.1590/S0100-204X2013001000002
- Andrew, I.K.; Storkey, J. (2017). Using simulation models to investigate the cumulative effects of sowing rate, sowing date and cultivar choice on weed competition. *Crop Protection*. 95: 109-115. 10.1016/j.cropro.2016.05.002
- Araújo, K.C.; da Silveira Júnior, M.A.; Ferreira, E. A.; Silva, E.de B.; Pereira, G.A.M.; Silva, D.V.; Lima, R.C. (2018). Crescimento do feijoeiro sob efeito de adubação e competição com plantas daninhas. *Nativa*. 6(1): 20-26. https://doi.org/10.31413/nativa.v6i1.4686
- Baldessarini, R.; Galon, L.; Vargas, L.; Müller, C.; Brandler, D.; da Silva, J.D.G.; Forte, C.T.; Franceschetti, M.B.; Tironi, S.P.; Perin, G.F. (2020). Morphophysiological responses of wheat cultivars in competition with diploid and tetraploid ryegrass. *Journal of Agricultural Studies*. 8(3): 546. 10.5296/jas.v8i3.16779
- Barreto, N.M.B.; Pimenta, N.G.; Braz, B.F.; Freire, A.S.; Santelli, R.E.; Oliveira, A.C.; Bastos, L.H.
 P.; Cardoso, M.H.; Monteiro, M.; Diogenes, M.E.L.; Perrone, D. (2021). Organic black beans (*Phaseolus vulgaris* L.) from Rio de Janeiro state, Brazil, present more phenolic compounds and better nutritional profile than nonorganic. *Foods.* 10:900. https://doi.org/10.3390/foods10040900
- Bianchi, M.A.; Fleck, N.G.; Lamego, F.P. (2006). Proporção entre plantas de soja e plantas competidoras e as relações de interferência mútua. *Ciência Rural*. 36(5): 1380-1387. https://doi.org/10.1590/s0103-84782006000500006
- Carvalho, S.J.P.; Christoffoleti, P.J. (2008). Competition of *Amaranthus* species with dry bean plants. *Scientia Agricola*. 65(3): 239-245. 10.1590/S0103-90162008000300003

- Clements, D.R.; Jones, V.L. (2021). Ten ways that weed evolution defies human management efforts amidst a changing climate. *Agronomy*. 11:284. 10.3390/agronomy11020284
- Cousens, R. (1991). Aspects of the design and interpretation of competition (interference) experiments. *Weed Technology*. 5(3): 664-673. 10.1017/s0890037x00027524
- Cousens, R.; O'Neill, M. (1993). Density dependence of replacement series experiments. *Nordic Society Oikos.* 66(2): 347-352. https://doi.org/10.2307/3544824
- Cury, J.P.; Santos, J.B.; Valadão Silva, D.; Carvalho, F.P.; Braga, R.R.; Byrro, E.C.M.; Ferreira, E.A. (2011). Dry matter production and distribution of bean cultivars under weed competition. *Planta Daninha*. 29(1): 149-158. https://n9.cl/gtj6oo
- Delfini, J.; Moda-Cirino, V.; Ruas, C.D.F.; Dos Santos Neto, J.; Ruas, P.M.; Buratto, J.S.; Ruas, E.A.; Gonçalves, L.S.A. (2017). Distinctness of Brazilian common bean cultivars with carioca and black grain by means of morphoagronomic and molecular descriptors. *PLoS ONE*. 12(11): e0188798. 10.1371/journal.pone.0188798
- Evangelho, J.A.D.; Vanier, N.L.; Pinto, V.Z.; Berrios, J.J.D.; Dias, A.R.G.; da Zavareze, E.R. (2017). Black bean (*Phaseolus vulgaris* L.) protein hydrolysates: Physicochemical and functional properties. *Food Chemistry*. 214: 460-467. https://n9.cl/0dh91
- Ferreira, E.A.; de Matos, C.; de Barbosa, E.A.; Melo, C.A.; Silva, D.V.; dos Santos, J.B. (2015). Aspectos fisiológicos de soja transgênica submetida à competição com plantas daninhas. *Revista de Ciências Agrárias*. 58(2): 115-121. https://doi.org/10.4322/rca.1745
- Fonseca-Hernández, D.; Lugo-Cervantes, E.D.C.; Escobedo-Reyes, A.; Mojica, L. (2021). Black bean (*Phaseolus vulgaris* L.) polyphenolic extract exerts antioxidant and antiaging potential. *Molecules*. 26: 6716. 10.3390/molecules26216716



Forte, C.T.; Basso, F.J.M.; Galon, L.; Agazzi, L.R.; Nonemacher, F.; Concenço, G. (2017). Habilidade competitiva de cultivares de soja transgênica convivendo com plantas daninhas. *Revista Brasileirade Ciencias Agrarias*. 12(2): 185-193. 10.5039/agraria.v12i2a5444

- Franceschetti, M.B.; Galon, L.; Bagnara, M.A.M.; Pawelkiewicz, R.; Brunetto, L.; Rezende, A. L.; Portes, J.C.; Soligo, V.;... Forte, C.T. (2019). Interference of *Urochloa plantaginea* on morphophysiology and yield components of black beans. *Journal of Agricultural Science*. 11(9): 272. 10.5539/jas.v11n9p272
- Frandoloso, F.; Galon, L.; Gabiatti, R.; Bianchessi, F.; Holz, C.M.; Menegat, A.D.; Santin, C.O.; Reichert Júnior, F.W.; Franceschetti, M.; Bagnara, M.; Agazzi, L.R.; Forte, C.T. (2019). Competition of maize hybrids with alexandergrass (*Urochloa plantaginea*). Australian Journal of Crop Science. 13(9): 1447-1455. 10.21475/ajcs.1 9.13.09.p1540
- Galon, L.; Amarante, L.; Favretto, E.L.; Cavaletti, D.C.; Henz Neto, O.D.; Brandler, D.; Signori, V. M.; Concenço, G.; Aspiazú, I.; Trezzi, M.; Melo, T.S. (2022). Competitive ability of bean cultivars with *Urochloa plantaginea*. *Revista De La Facultad De Ciencias Agrarias UNCuyo*. 54(1):117-131. 10.48162/rev.39.071
- Galon, L.; Forte, C.T.; Reichert, F.W.; Trevisol, R.; Perin, G.F.; Wilson, F. (2018). Competitive interaction between commom black bean cultivars and *Euphorbia heterophylla*. *Pesquisa Agropecuária Tropical*. 48(3): 254-260. 10.1590/1983-40632018v4851669
- Galon, L.; Guimarães, S.; Lima, A.; Radunz, A.L.; Beutler, A.N.; Burg, G.M.; Zandoná, R.R.; Perin, G.F.; Bastiani, M.O.; Belarmino, J.G.; Radunz, L.L. (2014). Competitive interaction of rice genotypes against alexandergrass. *Planta daninha*. 32(3): 533-542. https://doi.org/1 0.1590/S0100-83582014000300009
- Galon, L.; Holz, C.M.; Forte, C.T.; Nonemacher, F.; Basso, F.J.M.; Agazzi, L.R.; Santin, C.O.; Winter, F.L.; Toni, J.R.; Perin, G.F. (2019). Competitive interaction and economic injury level of

Urochloa plantaginea in corn hybrids. *Arquivos do Instituto Biológico*. 86: 1-9. 10.1590/1808-1657000182019

- Galon, L.; Trevisol, R.; Forte, C.T.; Tironi, S.P.; Reichert Júnior, F.W.; Radunz, A.L. (2017). Competitive ability of bean cultivars with hairy beggarticks. *Revista Caatinga*. 30(4): 855-865.
- Hoffman, M.L.; Buhler, D.D. (2002). Utilizing Sorghum as a functional model of crop-weed competition. I. Establishing a competitive hierarchy. *Weed Science*. 50(4): 466-472. https://doi.org/10.1614/0043-1745(2002)050[0466:USAAFM]2.0.C0;2
- Lage, P.; Antônio Da Silveira Júnior, M.; Ferreira,
 A.; Antônio, G.; Pereira, M.; De Barros Silva,
 E. (2017). Interferência do arranjo de plantas daninhas no crescimento do feijoeiro Interference of weed arrangement in bean growth. *Rev de Agricultura Neotropical*. 4(3): 61-68.
- Little, N.G.; DiTommaso, A.; Westbrook, A.S.; Ketterings, Q.M.; Mohler C.L. (2021). Effects of fertility amendments on weed growth and weed-crop competition: a review. *Weed Science*. 69(2): 132-146. 10.1017/wsc.2021.1
- Mahaut, L.; Gaba, S.; Fried, G. (2019). A functional diversity approach of crop sequences reveals that weed diversity and abundance show different responses to environmental variability. *Journal of Applied Ecology*. 56(6): 1400-1409.
- Manabe, P.M.S.; Matos, C.D.C.; Ferreira, E.A.; da Silva, A.A.; Sediyama, T.; Manabe, A.; Silva, A. F.; Rocha, P.; Galon, L. (2014). Características fisiológicas de feijoeiro em competição com plantas daninhas. *Bioscience Journal*. 30(6): 1721-1728.
- Mhlanga, B.; Chauhan, B.S.; Thierfelder, C. (2016).
 Weed management in maize using crop competition: A review. *Crop Protection*. 88: 28-36. 10.1016/j.cropro.2016.05.008
- Meenu, M.; Chen, P.; Mradula, M.; Chang, S.K.C.; Xu, B. (2023). New insights into chemical compositions and health-promoting effects



of black beans (*Phaseolus vulgaris* L.). *Food Frontiers.* 1-20. 10.1002/fft2.246

- Page, E.R.; Tollenaar, M.; Lee, E.A.; Lukens, L.; Swanton, C.J. (2010). Shade avoidance: An integral component of crop-weed competition. *Weed Research*. 50(4): 281-288. 10.1111/j.1365-3180.2010.00781.x
- Passini, T.; Christoffoleti, P.J.; Yada, I.F. (2003). Competitivity of the common-bean plant relative to the weed alexandergrass [*Brachiaria plantaginea* (link) hitch.]. *Scientia Agricola*. 60(2): 259-268. 10.1590/s0103-90162003000200009
- Peel, M.C.; Finlayson, B.L.; McMahon, T.A. (2007). Updated world map of the Köppen-Geiger climate classification. *Hydrology and Earth System Sciences*. 11: 1633-1644. 10.5194/ hess-11-1633-2007
- Radosevich, S.R.; Holt, J.S.; Ghersa, C.M. (2007). *Ecology of weeds and invasive plants: relationship to agriculture and natural resource management.* 3rd ed. New Jersey: John Wiley & Sons, Inc. 454p.
- Reverri, E.J.; Randolph, J.M.; Steinberg, F.M.; Kappagoda, C.T.; Edirisinghe, I.; Burton-Freeman, B. (2015). Black beans, fiber, and antioxidant capacity pilot study: Examination of whole foods vs. functional components on postprandial metabolic, oxidative stress, and inflammation in adults with metabolic syndrome. *Nutrients.* 7: 6139-6154. https://doi.org/10.3390/nu7085273
- Rizzardi, M.A.; Wandscheer, A.C.; Hoffmann, A. (2016). Competitive analysis of soybean and sudangrass using replacement series design. *Revista Ceres.* 63(5): 668-675. https://doi.org/10.1590/0034-737X201663050011
- Rubin, R.S.; Langaro, A.; Mariani, F.; Agostinetto,
 D.; Berto, R. (2014). Habilidade competitiva relativa de arroz irrigado com arroz-vermelho suscetível ou resistente ao herbicida imazapyr + imazapic. *Arquivos Do Instituto Biológico*. 81(2): 173-179. https://doi.org/10.1590/18 08-1657001242012

- Santos, H.G.; Jacomine, P.; Anjos, L.H.; Oliveira, V.A.; Lumbreras, J.G.; Coelho, M.R.; Almeida, J.A.; Araújo Filho, J.C.; Oliveira, J.B.; Cunha, T.J. (2018). Sistema brasileiro de lassificação de solos. 5. edition. Brasília, DF: Embrapa. 356p.
- Singh, M.; Kukal, M.S.; Irmak, S.; Jhala, A.J. (2022). Water use characteristics of weeds: A global review, best practices, and future directions. *Frontiers in Plant Science*. 12: 794090. 10.3389/fpls.2021.794090
- Viecelli, M.; Trezzi, M.M.; Galon, L.; Brandler, D.; Hatmann, K.C.D.; Pereira, P.B.; Bohn, V.M.L.; Pagnoncelli, F.; Patel, M.; Salomão, H. (2021). Morphophysiological characteristics of Brazilian bean genotypes related with *sulfentrazone tolerance. Journal of Environ-mental Science and Health-Part B*. 56(8): 706-721. 10.1080/ 03601234.2021.1940659
- Vilà, M.; Williamson, M.; Lonsdale, M. (2004). Competition experiments on alien weeds with crops: Lessons for measuring plant invasion impact? *Biological Invasions*. 6(1): 59-69. https://doi.org/10.1023/B:BINV.00000101 22.77024.8a
- Wanic, M.; Jastrzębska, M.; Kostrzewska, M.K.; Treder, K. (2013). Competition between spring barley (*Hordeum vulgare* L.) and italian ryegrass (*Lolium multiflorum* Lam.) under different water supply conditions. *Acta Agrobotanica*. 66(3): 73-80. https://doi.org/10.5586/aa.2013.040
- Woldeamlak, A.; Bastiaans, L.; Struik, P.C. (2001). Competition and niche differentiation in barley (*Hordeum vulgare*) and wheat (*Triticum aestivum*) mixtures under rainfed conditions in the Central Highlands of Eritrea. *Netherlands Journal of gricultural Science*. 49(1): 95-112. 10.1016/S1573-5214(01)80018-X

