
# Llyn Cerrig Bach



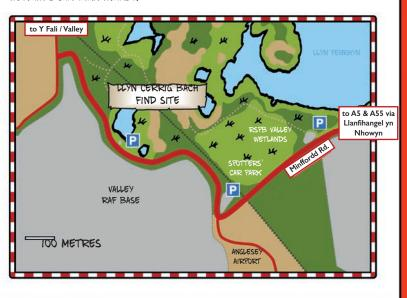
to the ICE AGE

Llyn Cerrig Bach

TODAY



Llyn Cerris Bach is an iron age find site discovered in the 1940's. It's located right next to valley RAF BASE. There's Parking by the find-site, and additional Parking at the spotters' car park and RSPB valley wetlands car park nearby.



WRITTEN & ILLUSTRATED BY JOHN 6.SWOGGER
RESEARCH, STORYLINES, EDITING MARION BLOCKLEY
PRODUCED BY BLOCKLEY DESIGN
PUBLISHED BY CADW © 2015
WELSH LANGUAGE VERSION ALUN GRUFFYDD BLA-TRANSLATION

CADW: PLAS CAREW, UNIT 5/7 CEFN COED, PARC NANTGARW, CARDIFF CF15 7QQ





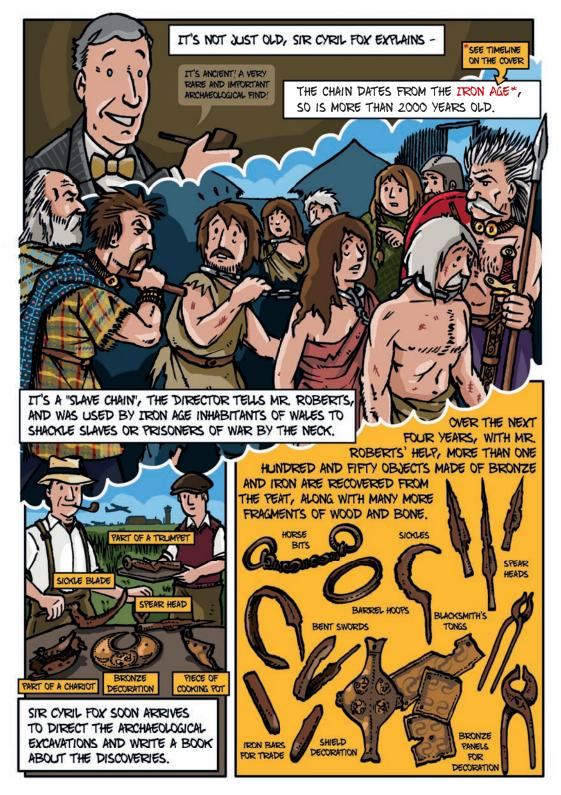



Ewrop & Chymru: Buddsoddi yn eich dyfodol Cronfa Datblygu Rhanbarthol Ewrop


Europe & Wales: Investing in your future
European Regional Development Fund









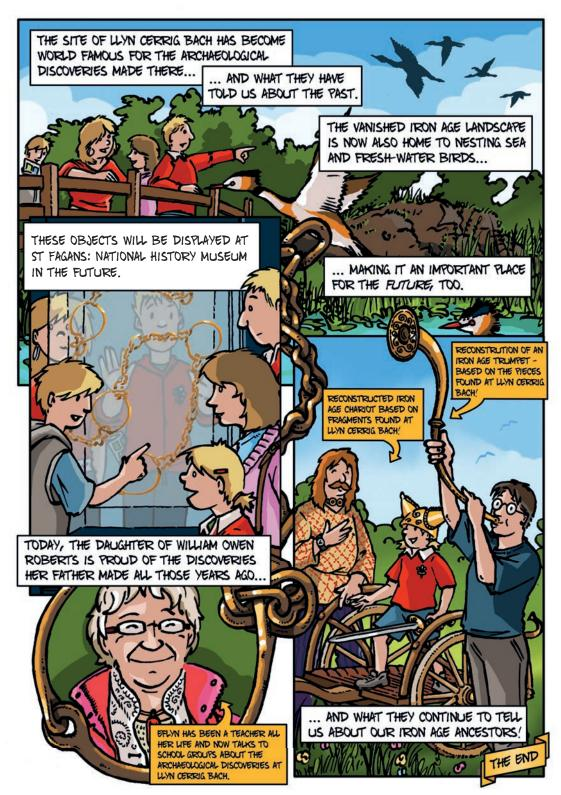








....COULD CHANGE OUR IDEAS ABOUT WHAT LLYN CERRIG BACH WAS LIKE MORE THAN TWO THOUSAND YEARS AGO.



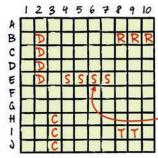
### Find It!

a game for two players

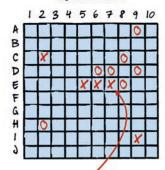
DISCOVER YOUR OWN IRON AGE FINDS IN THIS GAME! EXCAVATE SQUARE BY SQUARE TO REVEAL SWORDS, SICKLES, SPEAR-POINTS — EVEN SLAVE CHAINS!

## WHE! RDS,

#### MY SITE



#### RIVAL SITE



- 4 EACH PLAYER SHOULD KEEP TRACK OF THEIR GUESSES BY MARKING THEIR "RIVAL SITE" GRID: PUT AN X IF YOU'VE FOUND SOMETHING, OR O IF YOU HAVEN'T.
- IF A PLAYER GUESSES CORRECTLY FOR ALL THE SQUARES WITH A CERTAIN FIND, THAT FIND HAS BEEN COMPLETELY EXCAVATED, AND THE OTHER PLAYER MUST SAY WHAT THE FIND WAS.

GOOD LUCK WITH YOUR EXCAVATION!

- EACH PLAYER DRAWS TWO GRIDS OF SQUARES ON A PIECE OF PAPER. MAKE EACH GRID TEN SQUARES ON EACH SIDE. LABEL EACH ROW WITH THE LETTERS A THROUGH J AND EACH COLUMN WITH THE NUMBERS 1 THROUGH 10. MARK THE TOP GRID "MY SITE", AND THE BOTTOM GRID "RIVAL SITE".
- 2 NOW, KEEP YOUR GRID HIDDEN FROM THE OTHER PLAYER WHILE YOU MARK OUT THE LOCATION OF FIVE IRON AGE FINDS ON THEIR "MY SITE" GRID. EACH PLAYER SHOULD PLACE THE FINDS EITHER HORIZONTALLY OR VERTICALLY. USE THE LETTERS BELOW TO REPRESENT EACH FIND:

SSSS SWORD
DDDD DAGGER
CCC SICKLE
RRR SPEAR HEAD
TT TORC



3 PLAYERS TAKE TURNS EXCAVATING BY CALLING OUT A SQUARE'S LETTER AND NUMBER: A5, OR 69, FOR EXAMPLE. THE OTHER PLAYER LOOKS AT THAT SQUARE ON THEIR "MY SITE" GRID. IF THERE IS A FIND ON THAT SQUARE, THEY SHOULD SAY:

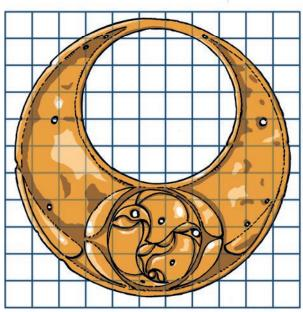


YOU CAN MAKE THIS A MUCH BIGGER GAME BY DRAWING A BIGGER GRID, OR BY USING SQUARED PAPER. YOU CAN USE DIFFERENT DISCOVERIES FROM LLYN CERRIG BACH: FRAGMENTS OF TRUMPETS OR CHARIOTS, FOR EXAMPLE.

## Draw It! make an archaeological drawing

WHEN ARCHAEOLOGISTS MAKE DISCOVERIES LIKE THE OBJECTS FROM LLYN CERRIG BACH, THEY NEED TO MAKE ACCURATE DRAWINGS OF EACH FIND. USE THE LINES OF THE BLUE GRID TO DRAW AN EXACT COPY OF THE CRESCENT-SHAPED DECORATION FROM LLYN CERRIG BACH IN THE RED GRID.





THIS IS EXACTLY HOW ARCHAEOLOGISTS DRAW REAL OBJECTS FROM THEIR EXCAVATIONS.

HINT! START BY
MARKING WHERE THE
LINES YOU WANT TO
COPY CROSS THE LINES
OF THE GRID. YOU
CAN THEN BEGIN YOUR
DRAWING BY CONNECTING
THOSE DOTS.

WE'VE GIVEN YOU A BIT OF A HEAD START: SEE THE BLUE DOTS?

GOOD WOK!



#### But what is it?



BECAUSE OF ITS SHAPE,
ARCHAEOLOGISTS CALL
THIS KIND OF OBJECT A
"LUNCLA", WHICH MEANS
"LITTLE MOON" IN LATIN.
THESE OBJECTS HAVE
BEEN FOUND AT BRONZE
BEEN FOUND AT BRONZE
EUROPE - BUT MOST OF
THEM HAVE BEEN FOUND
AT SITES IN IRELAND.

DID THIS LUNULA COME ORIGINALLY FROM THERE?

### FOLLOW the STORY!

THERE ARE MORE PREHISTORIC SITES TO DISCOVER ON ANGLESEY!

VISIT THE PASSAGE GRAVE AT BARCLODIAD Y GAWRES WITH ITS AMAZING CARVED STONES!

AND EXPLORE THE BURIAL CHAMBER AT BRYN CELLI DDU, WHERE THE STONES ARE ALIGNED WITH THE SUMMER SOLSTICE!



ORIEL YNYS MÔN ON THE BEILL RHOSMEIRCH, LLANGEFNI, LL77 FTQ 01248 724444 10.30AM - 5PM.



BRONZE AGE WEAPONS AND EVEN REPLICA SLAVE CHAINS FROM LLYN CERRIG BACH!

AND WHY NOT CHECK OUT SOME OF THE OTHER FANTASTIC PLACES ON THE BACK COVER MAP? FIND OUT EVEN MORE ABOUT ANGLESEY'S RICH PREHISTORIC PAST: EXPLORE THE HOLYHEAD MOUNTAIN HUT GROUP, CAER LÊB AND DIN LLIGWY HUT GROUP TO SEE WHERE IRON AGE FAMILIES LIVED, OR DROP IN ON LLYNNON MILL TO LOOK AROUND A LIFE-SIZE IRON AGE ROUNDHOUSE!

