# What do graduates do?







Career planning for higher education and beyond









**Science** 

Mathematics, IT and Computing

**Engineering and Building Management** 

**Social sciences** 

Arts, Creative Arts and Humanities

Business and Administrative Studies

**Foundation Degrees** 







### **Contents**

- 1 Introduction
- 2 What do employers want?
- 4 Graduate employment review
- 6 Working for yourself
- 8 First degree all subjects

#### 10 Science

- 12 First Degree Biology
- 14 First Degree Chemistry
- 16 First Degree Environmental, Physical Geographical & Terrestrial Sciences
- 18 First Degree Physics
- 20 First Degree Sports Science

### 22 Mathematics, IT and Computing

- 24 First Degree Mathematics
- 26 First Degree Computer Science and Information Technology

### 28 Engineering and Building Management

- 30 First Degree Architecture and Building
- 32 First Degree Civil Engineering
- 34 First Degree Electrical and Electronic Engineering
- 36 First Degree Mechanical Engineering

### 38 Social Sciences

- 40 First Degree Economics
- 42 First Degree Geography
- 44 First Degree Law
- 46 First Degree Politics
- 48 First Degree Psychology
- 50 First Degree Sociology

### 52 Arts, Creative Arts and Humanities

- 54 First Degree Art and Design
- 56 First Degree English
- 58 First Degree History
- 60 First Degree Media Studies
- 62 First Degree Languages
- 64 First Degree Performing Arts

### **66 Business and Administrative Studies**

- 68 First Degree Accountancy
- 70 First Degree Business and Management
- 72 First Degree Marketing

### **74 Foundation Degrees**

76 Foundation Degrees



### **Acknowledgements**

What Do Graduates Do? was written by the following members of the Higher Education Careers Services Unit (HECSU) and the Education Liaison Task Group of the Association of Graduate Careers Advisory Services (AGCAS):

- Jennifer Redman (project manager and editor for What Do Graduates Do?, responsible for the introduction, the Graduate Employment Review article, the production of the statistics sourced from the DHLE survey, as supplied by HESA, and publishing What Do Graduates Do? online), HECSU
- Charlie Ball (responsible for the production of the statistics sourced from the DHLE survey, as supplied by HESA), HECSU
- Paul Youngson (chair and co-ordinator of the Education Liaison Task Group, responsible for the introduction and the Science article), University of Huddersfield
- Janice Montgomery (joint AGCAS editor with responsibility for the Arts, Creative Arts and Humanities article), University of Aberdeen
- Daniel Penn (joint AGCAS editor with responsibility for the Working for Yourself article) University of Bradford
- Janet Willis (responsible for the What Do Employers Want? and the Social Sciences article), University of Manchester
- Kathryn Laidlaw (responsible for the Mathematics and IT article),
   University of Warwick
- Nicola Critchlow (responsible for the Building and Engineering article), Manchester Metropolitan University
- Graham Philpott (responsible for the Business and Administrative studies article), University of Reading
- Mary Macfarlane (responsible for the Foundation Degree article), University of Salford

Thanks also to the Higher Education Statistics Agency for supplying the raw data.

Comments or questions about this publication should be directed to: Jennifer Redman, Higher Education Careers Services Unit, Prospects House, Booth Street East, Manchester, M13 9EP, Janice Montgomery, Editor, University of Aberdeen, Careers Service, The Hub, Elphinstone Road, Aberdeen AB24 3TU Daniel Penn, Editor, University of Bradford, Career Development Services, Bradford, West Yorkshire, BD7 1DP

ISSN 1759 0973 ISBN 978 1 84016 168 7

(C) HECSU/AGCAS 2011. Material from this publication may be reproduced for non-commercial purposes provided What Do Graduates Do? is acknowledged. If material is required for commercial use, please contact HECSU in the first instance.

Source of raw data: HESA Destinations of Leavers from Higher Education 2009/10. HESA cannot accept responsibility for any inferences or conclusions derived from the data by third parties.

### To obtain further copies of What Do Graduates Do?

To order online with a debit/credit card, go to www.ucasbooks.com. Alternatively, if you are an educational establishment & wish to be invoiced, please use our online login facility, remembering to state your purchase order number. If you require your Bookstore login, please email the Publication Services Team at publicationservices@ucas.ac.uk. For payment by cheque, send to UCAS Publication Services, PO Box 130, UCAS, Cheltenham, Gloucestershire GL52 3ZF. Please make cheques payable to UCAS Media. Copies are priced at £14.95 plus £4.95 p&p for a single copy or £7.95 p&p for multiple copies.

HECSU (the Higher Education Careers Services Unit) is a registered charity that supports the work of higher education careers services in the UK and Republic of Ireland and funds major research projects that benefit the higher education careers sector. Graduate Prospects is the commercial subsidiary of HECSU and has been bringing students, graduates and recruiters together for almost 40 years.

### The Association of Graduate Careers Advisory Services

(AGCAS) is the association for careers professionals in higher education. Membership is open to both institutions and individuals. Most of its training programmes and products are also available to non-members. See www.agcas.org.uk for more information.

UCAS is the organisation responsible for managing applications to higher education courses in the UK. It provides an extensive range of publications, online

services and events to enable students to make informed decisions about their higher education choices, and which keep education staff up-to-date with developments in the application process.

The UCAS website (www.ucas.com) is one of the most popular websites in the UK and the most heavily used educational one, with over 1.8 million unique users a month, mainly applicants searching the database of courses.

### Introduction – What Do Graduates Do?

This edition of What Do Graduates Do? (WDGD) presents the destinations of UK-domiciled first degree and Foundation degree graduates from the 2009/10 academic year. It gives a profile of how many leavers entered employment, the type of work they were doing, how many went on to further study, and the numbers unemployed six months after graduation.

To complement the data, there is an editorial for each subject area, written by specialist careers advisers, which discusses the data and presents case studies describing the career journeys that graduates have been on since they left university.

The publication aims to help those who are considering entering higher education, as well as teachers and advisers with responsibility for careers guidance, and parents concerned about their child's future prospects immediately after university.

### Where the figures in WDGD come from

The Higher Education Statistics Agency (HESA) is a government agency which collects national first destination information from higher education graduates on an annual basis. The information for this report was collected through a questionnaire sent out in winter 2010/11 to all UK- and EU-domiciled students who graduated in the previous academic year. The results of this 'Destinations of Leavers from Higher Education' (DLHE) survey represent a snapshot of the employment status and types of work of graduates six months after they graduated.

### What the data can tell us

The DLHE survey asks graduates what their current activity is, whether it be work, study, looking for work or even travelling. If employed, it asks for the job description and the kind of company the graduate works for, to give us a better understanding of the nature of the graduate's employment. It also helps us to get a picture of the patterns of further study and how destinations differ across subjects.

### What the data cannot tell us

The DLHE survey only presents a snapshot of graduates' destinations six months after they have received their qualifications. It does not ask for future career plans and as a result, cannot be used to answer questions about the intentions of new graduates, nor of their reasons for choosing some of the career options. In addition, only UK-domiciled graduates have been included in this publication.

### How the pages work

Each subject has two sets of data. The first data set and pie chart look at what all those graduates who replied to the DLHE survey were doing six months after graduating. This is the place to look if you want to know, for example, how many people studied that subject, the gender balance and how many were working or unemployed.

Under the further study categories, you will see illustrative examples of actual courses of further study taken by graduates from the year in question. They are provided to help students and advisers understand the range of options available with the subject.

The second section looks specifically at the types of work graduates were employed in six months after graduation. These figures refer to all UK-

domiciled graduates who were employed in the UK in either full-time paid work, part-time paid work, voluntary/ unpaid work or were working and studying. These jobs are arranged into a standard classification system devised by the Editorial Team and you will see illustrative examples of jobs that graduates from that subject were doing in the winter of 2010/11 at the time of the DLHE survey. Some employers, in particular small organisations and those who might only have recruited a very small number of graduates in the year, are not named directly so that the anonymity of their employees can be respected.

### How WDGD can help you....

#### ...if you are a school pupil or student

You might be thinking about going to university and may also have an idea of what subject you might like to study, or you may already be at university looking at what career paths you could take with your degree and what to expect of the job market immediately after graduation. By reviewing the information in WDGD, you will get a better understanding of the options open to you from studying a degree or Foundation degree, and of how a particular subject might impact on your immediate career path after graduation. Looking at the subject lists, you can find out how many of the graduates secure employment and what jobs they go on to do, which might give you some ideas of where graduates begin in their careers. You can also find out how graduates from other subjects fare. There is also more general information about the current state of the job market, how to use your time at university to enhance your prospects and becoming self employed.

### ...if you are a teacher or adviser offering careers guidance

You can use WDGD as a basis for a wide range of guidance work including one-to-one guidance, tutor groups, career sessions for parents and higher education evenings and events.

### ...if you are a parent

You can use WDGD to get a better understanding of the graduate labour market so you can help your child prepare for what's ahead. You can also review the subject level information to help your child make the best decision for them.

### Have a broader perspective

It is important to remember that there are external factors which impact upon the figures presented, such as the state of the economy and the individual choices and circumstances of the graduates. As such, the information should not be used in isolation to make decisions about university or a particular career to aim for. The Real Prospects 2011 survey may help you understand more about what it is like to work in the specific roles that are identified in this book and can give you some examples of how to prepare for them and what to expect. The report of the findings from the Real Prospects 2011 survey can be found online at <a href="https://www.hecsu.ac.uk">www.hecsu.ac.uk</a>.

All of the information from this edition of 'What Do Graduates Do?' can also be found online at <a href="https://www.prospects.ac.uk">www.prospects.ac.uk</a>.

We hope you find this edition useful.

Jennifer Redman/Paul Youngson

### What do employers want?

A good degree is a pre-requisite in the graduate employment market, but this alone is not enough to secure your first graduate job.

With over 400,000 graduates leaving university every year, what can you do to stand out from the crowd? The skills you develop whilst at school/college and university and the experiences you gain will all help to give you the edge over the next candidate. This means it is essential to be proactive and engage in interests and work experience alongside your degree to help to enrich your life and your CV.

### So what employability skills do employers want?

The CBI defines employability skills as:

"a set of attributes, skills and knowledge that all labour market participants should possess to ensure they have the capability of being effective in the workplace – to the benefit of themselves, their employer and the wider economy." 1

The Future Fit report echoes this view, stressing that employability skills are essential for all graduates in today's job market.<sup>2</sup>

Analysis of years of national employer surveys suggests the desired skills for graduates fall into four broad areas. Table 1 lists some of these skills, along with examples of how you can develop them. Take a look at the examples given and take time to review your own skills. You may have already started this process if you have a Progress File/Personal Development Plan. Many university courses may require certain skills, especially vocational subjects like medicine or law. Look carefully at prospectuses and entry profiles on the UCAS website (www.ucas.com) to find out what they are looking for.

### Work experience and the benefits of volunteering

The Department for Education and Skills (DfES) research report, Employer and University Engagement in the Use and Development of Graduate Level Skills, highlighted that many employers preferred graduates from sandwich degrees, because they have gained practical experience and had a better idea about what the world of work had in store for them.<sup>3</sup> It isn't just paid work that is valued by employers; many also emphasise the benefits of volunteering in terms of skills development. According to Andrea Grace Rannard, Head of Infrastructure Development, Volunteering England:

"Volunteering is a savvy use of an individual's time, valued by employers. Volunteering provides an insight into a profession and a company, allows an individual to build confidence in a role, develop or enhance relevant skills, generate useful contacts that can offer "insider" knowledge, and potentially lead to paid positions. Overall, it is a great way of improving a CV."

A national survey exploring graduate employment: The Real Prospects 2011 survey highlighted that careers services have a role to play in convincing students of the benefits of getting some work experience while they are still at university. The report highlighted the fact that many students don't realise how important it is to have work experience on their CV until they begin applying for graduate jobs, by which point it is too late for them to take advantage of all the extracurricular activities on campus.<sup>4</sup>

### The value of a degree

There is compelling evidence that employers increasingly demand more skilled workers. Terence Perrin, Chairman of the Association of Graduate Recruiters (AGR), comments on the value of a university degree:

"There is no doubt that a university degree still has a very high currency with employers and a profound effect on a person's earning potential over a lifetime. Our membership of over 800 organisations involved in graduate recruitment still attaches great value to a university education and has remained committed to recruiting graduate talent through the recession. A degree remains an extremely worthwhile investment." 5

This view is echoed by Libby Hackett, Director of University Alliance, who argues that the value of a degree is worth the investment for individuals and society.<sup>6</sup>

According to a study of graduates from 2005, three-and-a-half years after graduation, 81% of graduates were working in occupations classed as 'graduate occupations' and the most common reason for taking on their current job was 'It fitted into my career plans'. Almost nine in ten (87%) graduates were also either very satisfied or fairly satisfied with their career to date. Another study, The Class of '99, conducted earlier on the 1999 graduate cohort three years after graduation also revealed that many graduates reported the advantages a degree brought to the workplace, in terms of writing, analysis, problem-solving and presentation skills, and these were skills most commonly felt to be used in graduate employment.

It is, however, important to note that there is not always a correlation between the level of graduate skills or qualifications required in a job and the salary. As The Class of '99 noted, some of the lowest-paid graduates were the most highly qualified, in areas such as academic research, librarianship and journalism. For some graduates, the attraction of a psychologically rewarding career is greater than a "cash career".

### The university experience

Looking beyond financial considerations, the process of obtaining a degree and taking part in the whole university experience is often life changing – a time when knowledge, skills and personality are developed and values and networks are established. Obtaining a good degree along with some work experience will be of great benefit to your graduate job search, and probably financially lucrative too!

### References

- http://educationandskills.cbi.org.uk/employability\_policy/ what-are-employability-skills/
- Future Fit: preparing graduates for the world of work, CBI, Universities UK and DIUS, 2009. http://highereducation.cbi.org.uk/reports/00167/
- Employer and University Engagement in the Use and Development of Graduate Level Skills. T. Hogarth et al, Department for Education and Skills, Research Report 835, 2007.
  - http://aces.shu.ac.uk/employability/resources/RR835A.pdf
- Real Prospects 2011 What do students and graduates want from their university careers service? Holly Higgins, HECSU, Graduate Prospects 2011 www.hecsu.ac.uk/research\_reports\_graduate\_ market\_trends\_summer\_2011.htm

- The cost of higher education vs the value of a degree,
   Terrence Perrin, AGR Press Release, 19 August 2009. www.agr.org.uk
- The value of a degree is worth the investment for individuals and society, Libby Hackett, Director of University Alliance.
   18th August 2011. www.university-alliance.ac.uk/2011/08/ the-valueof-a-degree-is-worth-the-investment-for-individuals-and-society/
- Destinations of Leavers from Higher Education Institutions Longitudinal Survey of the 2004/05 cohort, Higher Education Statistics Agency, 2009. www.hesa.ac.uk
- 8. The Class of '99: A study of the early labour market experiences of recent graduates, Peter Ellias, Kate Purcell, Rhys Davies and Nick Wilton, October 2005. See http://www2.warwick.ac.uk/fac/soc/ier/research/class99/
- 9. ibid

#### **Useful Websites**

www.prospects.ac.uk – for a wealth of careers information specific to graduates

www.volunteering.org.uk – Volunteering England
www.do-it.org.uk – for local volunteering opportunities
www.worldwidevolunteering.org.uk – for international volunteering
opportunities

### Table 1. Skills that employers want and how they can be developed

### Type of skill

### Self-reliance

skills

People skills

# General employment skills

### Specialist skills

### Employers' requirements - "Buzz" words

- Self-awareness purposeful, focused, self-belief, realistic
- Proactivity resourceful, drive, self-reliant
- Willingness to learn inquisitive, motivated, enthusiastic
- Self-promotion positive, persistent, ambitious
- Networking initiator, relationship-builder, resourceful
- Planning action decision-maker, planner, able to prioritise
- Team working supportive, organised, co-ordinator, deliverer
- Interpersonal skills listener, adviser, co-operative, assertive
- Oral communication communicator, presenter, influencer
- Leadership motivator, energetic, visionary
- Customer orientation friendly, caring, diplomatic
- Foreign language specific language skills
- Problem-solving practical, logical, results orientated
- Flexibility versatile, willing, multi-skilled
- Business acumen entrepreneurial, competitive, risk taker
- IT/computer literacy office skills, keyboard skills, software packages
- Numeracy accurate, quick-thinker, methodical
- Commitment dedicated, trustworthy, conscientious
- Specific occupational skills specialist relevant knowledge, e.g. languages, IT
- Technical skills e.g. journalism, engineering, accounting, sales

# Some examples of how the skills can be developed through interests, work experience and education

- Duke of Edinburgh Award
- Young Enterprise Award
- Music band (play regularly at local venues)
- Participate in competitive sport
- Public speaking/debating society
- Amateur dramatics
- Working in a shop/supermarket/restaurant
- Fundraising for charity
- Voluntary work
- Member of orchestra
- Play sport for team
- Guide/Scout leader
- Air Training Corps
- Work experience/work shadowing
- Internships
- Young Enterprise Award
- Project work through studies
- Mensa membership
- · Book club
- Member of local club/society
- Music grades
- European Computer Driving Licence (ECDL)
- · Language skills
- Web design skills
- · Writing for school/college newspaper
- First Aid at Work qualification
- NVQ qualification

# Graduate employment review

2010 has seen a small but encouraging turnaround for the graduate labour market. Whilst there are signs of growth in the business and financial services sector creating more opportunities for recent graduates, 2011's ongoing reduction in public sector employment is likely to affect graduates. However, there is the suggestion that the private sectors modest growth in employment activities may offset slowing public sector recruitment<sup>1</sup> and there are certainly indications that for the graduates of 2010, the impact on employment in the early stages of the government's cuts in public spending have been buffered by the increase in job opportunities in the business and financial services sector.

### Graduate employment and unemployment

The figures taken from the Destinations of Leavers from Higher Education (DLHE) survey 2009/10 sparked debates on just how well the graduate labour market is improving since the depths of the recession in 2008/09. The number of graduates in employment six months after graduating in 2009/10 is recovering and seeing figures almost as high as in 2007. However, although the unemployment of graduates in 2010 has fallen, it remains high in comparison to the levels reported at the beginning of the recession.

### Types of work

In November 2008 The Daily Telegraph² reported that graduates were turning away from the salaries offered by organisations in the banking and finance sector to apply for roles within the public sector with increases in applications across the different services as they searched for job security. It appears that in 2010 there has been a reversal as there are fewer graduates in 2009/10 entering employment in the public sector and an increase in those entering the banking and finance sector. The 2010 edition of 'What Do Graduates Do?' reported a decline in the number of graduate entrants to the business and financial services sector six months after graduating, with a fall of 1% between 2008 and 2009. The new edition shows that the number of graduates in employment in the business and financial services sector has recovered to 7.5%, the same as that recorded in 2008. The number of graduates securing employment as financial analysts increased by 45.9% compared to 2008/09 levels.

Within the business and financial professionals and associate professionals classification, financial analyst wasn't the only occupation that showed an increase in the number of graduates securing employment compared to those graduating in 2008/09. The number of personnel and recruitment consultants/advisers increased by 81.8%. This makes it the occupation<sup>3</sup> with the largest gain in numbers on last year's figures.

The marketing, sales and advertising sector has seen the biggest increase by far in the number of graduates working in the sector, with a 30.8% increase on 2008/09. There is evidence that it's not just the graduates who studied marketing and advertising related degrees securing roles in the industry. It appears that the upturn in the marketing, sales and advertising sector is also providing more opportunities for employment to languages graduates.

However, science graduates have not fared as well this year in the graduate labour market, with fewer opportunities for employment. Unemployment has risen for chemistry and biology graduates as fewer graduates found employment as biochemists and biologists, a year-on-year decrease of 19% and 18% respectively. The number of graduates working as scientific researchers saw a decrease of 29.8% which may be due to the decline in spending in R&D in the UK<sup>4</sup> and to cuts in public sector technical services. In addition, the number of graduates securing

occupations as scientific research, analysis and development professionals decreased by 12.1% year-on-year.

The cuts in public spending are already having an impact on the number of graduates securing employment within the public sector. There is no major decline in the numbers of graduates working as nurses, doctors, and primary and secondary school teachers from the 2009/10 cohort but the clerical and secretarial posts in local government and the public administration and defence sector have been affected this year. Graduates working as local government clerical officers and assistants dropped from 530 in 2008/09 to 220 in 2009/10. There are also some graduate level public sector job roles that have employed fewer graduates, including social workers (2100 down to 1860 in 2009/10) and physiotherapists (1175 down to 895 in 2009/10).

#### **Employment in 'graduate occupations'**

The recent recession has left the UK labour market in a state of uncertainty. But, whilst there are more redundancies still expected in the public sector, at the start of 2010 jobs were being created in the business and financial services sector. During the recession many of the organisations offering graduate vacancies reduced recruitment budgets. In this kind of climate graduates are no longer just competing with the previous year's cohort, they are also competing against graduates from past cohorts who are still trying to get a graduate level occupation. This has put more emphasis on knowing the type of job that graduates are undertaking in order to establish whether there is improvement in the graduate labour market.

A record number of graduates from 2009/10, 100,265, or 63.4% of those known to be working six months after graduation, found graduate level jobs. This is an increase of 9.2% on the 2008/09 figure, further evidence of an improvement in the graduate employment market in the last year.

### **Salaries**

Although the employment rate has risen for graduates domiciled in the UK six months after graduating in 2009/10 the average salary, in common with salaries across the economy, hasn't seen a great change. Amongst first degree graduates working full time in the UK who have reported their salaries in the DLHE survey, the average salary ranged from £17,720 to £23,335 with London reporting the highest average salary of £22,480. As seen in the 2007/08 cohort of graduates, the average salary in Scotland saw the largest year-on-year increase from £19,965 in 2008/09 to £20,300 in 2009/10.

Not all regions across the UK experienced a rise in the average salary of graduates in full time employment six months after graduating in 2009/10. The North West and North East saw a year-on-year decrease of 2% and 2.8% respectively.

Table 2 shows the ranges of salary for some of the types of work reported in What Do Graduates Do? Protective service officers (e.g. armed forces officers) had a higher average salary than all of the other types of work (including those not in the table), this has not changed throughout the recession since they overtook health professionals as the highest average earners in 2007. The lower end of salary ranges, reported in the DLHE survey, are earned in administrative and clerical occupations. Many graduates begin their careers working in these occupations but do gradually move toward a higher level occupation relatively quickly, often within months.<sup>8</sup> Currently the salaries earned by graduates in general administrative jobs range between £13,600 and £17,575.

Table 1. Comparison for destinations of first degree graduates from 2009 to 2010, six months after graduation

Source: DLHE 2009/10	Numbers graduating (survey respondents)	Entering employment	Entering further study/training	Working and studying	Unemployed at time of survey	Other
2009 graduates	224895	59.2%	15.4%	8.0%	8.9%	8.4%
2010 graduates	233864	62.2%	13.5%	7.6%	8.5%	8.3%

#### Looking towards the future

There have been a lot of factors which have affected both the outcome and impact of the data presented in the previous editions of What Do Graduates Do? and will continue to affect the impact of this edition. The UK economy is still recovering from the recession which began in the second half of 2008. Graduates are still facing tough competition in the labour market and not just from their peers but also from recent year's graduates still trying to enter into graduate level employment.

Employers who participated in the AGR Graduate Recruitment Survey 2011: Summer Review found that the number of actual vacancies that they were able to offer in the beginning of the 2010/11 season were lower than expected as a result of the continuing slow pace of economic recovery. The report shows signs of trepidation in the engineering and construction and building sectors, where a time of uncertainty due to changes in the structure of the sector in engineering and the continuing decline in work available in the construction and building sector due to cuts on public spending have had an impact on the recruitment budgets available for the latter part of the 2010/11 recruitment season. However, the AGR employers remain optimistic for the growth in most private sector organisations as they are expecting to increase the number of vacancies offered to graduates and in some sectors increase salaries to compete for graduates.

This edition of What Do Graduates Do? shows that the graduate labour market did improve in 2010 with the employment rate increasing, the unemployment rate decreasing and the number of graduates securing a graduate level job reaching a record high. Slow but sustained economic recovery should be mirrored by a slow but sustained recovery in graduate employment but developments over the next few months will need to be closely monitored.

#### References

- Bank of England (2011) Agents' summary of business conditions, August 2011, www.bankofengland.co.uk/publications/ agentssummary/agsum11aug.pdf
- Mason, R (2008) Graduates turn to public sector jobs as recession deepens. The Telegraph, 22 Nov 2008.
- 'Occupation', as classified under the 5 digit Standard Occupational Classification system of 2010. The Standard Occupational Classification 2010 was developed by the Office of National Statistics and adapted by HESA for the DLHE survey.
- Vaitilingam, R (2010) Research for our Future: UK business success through public investment in research, Research Councils UK, p, 5. www.rcuk.ac.uk/documents/publications/ researchforourfuture.pdf published 12 October 2010
- 5. Association of Graduate Recruiters (AGR). The Graduate Recruitment Survey: Summer Review 2009, p.4.
- Carl Gilleard (CEO of the Association of Graduate Recruiters) was interviewed on the BBC Radio 4's Today Programme 28th June 2011 as saying that 2010 graduates applying for a graduate role are competing with graduates from recent years as well as their peers. www.bbc.co.uk/news/education-13934518 accessed on 7/09/2011
- Determined using the graduate job classifications developed in Seven Years On: Graduate Careers in a Changing Labour Market, Kate Purcell and Peter Elias, June 2004, www2.warwick.ac.uk/fac/soc/ier/research/completed/7yrs2/
- The Class of '99: A study of the early labour market experiences of recent graduates, Kate Purcell, Peter Elias, Rhys Davies and Nick Wilton, October 2005.
- 9. Association of Graduate Recruiters (AGR). The Graduate Recruitment Survey: Summer Review 2011, p, 15.
- Hammond, Ed. (2011) Second slump looms for builders. Financial Times (London, England) May 24, 2011 Tuesday, London Edition 1, Pg. 19.

Table 2. Range of average salaries of full time, first degree 2010 leavers who entered full-time employment in the UK by type of work

Protection service officers (e.g. officers in the armed forces)	£25,390 - £29,390
Health professionals (e.g. doctors, dentists and pharmacists)	£23,430 - £26,955
Business and statistical professionals (e.g. accountants, management consultants, economists)	£15,030 - £28,175
Engineering professionals	£19,665 - £26,890
Legal professionals (e.g. solicitors and lawyers)	£18,000 - £35,000
Information and communication technology professionals	£19,360 - £26,625
Science professionals	£17,890 - £25,580
Teaching professionals (e.g. secondary and primary school teachers)	£19,195 - £23,000
Architects, town planners, surveyors	£16,110 - £22,230
Artistic and literary occupations (e.g. artists, writers, musicians, directors)	£15,445 - £19,230
Social welfare associate professionals (e.g. youth and community workers, housing officers)	£15,655 - £18,710
General administrative occupations	£13,600 - £17,575
All occupations	£17,720 - £23,335

Source: DLHE 2009/10

### Working for yourself

'Universities are now called upon to play a key role in nurturing entrepreneurial skills in all graduates as well as ensuring that those who wish to start their own business are equipped to do so' Here Be Dragons? Enterprising Graduates in the Humanities.<sup>1</sup>

In today's economy entrepreneurial capability is deemed appropriate to success in any employment context. Initiatives embedded within curriculum development and wider teaching and learning strategies not only aim to encourage entrepreneurial and creative attitudes, but also increase the development of skills such as initiative, flexibility, leadership, problem solving, creativity, personal effectiveness and communication. Considerable emphasis continues to be placed on support, experience and encouragement for young people as pupils and students are increasingly being introduced to initiatives such as 'Make Your Mark', Young Enterprise and annual involvement with Enterprise Week. As a result many students entering university already have some exposure to and understanding of entrepreneurship. The creation of National Enterprise Academies is a recent initiative, designed to support 16-19 year olds. Led by Peter Jones of Dragons Den fame, the scheme offers courses and qualifications in enterprise.<sup>2</sup>

For students in higher education, funded initiatives are available to encourage business start-ups and small business growth. Students and graduates from all disciplines who are interested in gaining entrepreneurial skills alongside insight into what it takes to set up an enterprise should seek out events, workshops, resources, specialist advice and any funding and incubation facilities which might be available at their own institution. There may also be access to programmes and facilities enabling students to fully explore their business idea via an accredited programme, as part of their studies, or through a placement opportunity. An increasing number of students are now choosing to undertake courses of study which have enterprise and entrepreneurship as a component of their degree course. Examples of this might be 'Business and Enterprise' or 'Employability and Entrepreneurship'.

Many universities offer students the opportunity to join student led enterprise societies which are often associated with NACUE (National Consortium of University Entrepreneurs). These societies encourage and facilitate student participation in a variety of activities which enhance entrepreneurial knowledge and skills, and also create support networks for these budding entrepreneurs.

The National Council for Graduate Entrepreneurship (NCGE) offers funded programmes at a regional level, such as 'Flying Start' which supports students and 'Make it Happen' programme which supports graduates.

### **Self Employed Graduates**

The Destinations of Leavers from Higher Education (DLHE) survey is the data source from which this edition of What Do Graduates Do? is produced. As the framework for the data collection is six months after graduation, in terms of gauging trends in self-employment of new graduates, the conclusions we can draw from this are limited for several reasons. Businesses take time to establish and new graduates wishing to establish their own business often have no choice but to become employed for a period of time. This can be for financial reasons or to gain knowledge and experience of the sector in which they intend to start a business. A survey conducted six months after graduation is therefore a relatively short time to track the transition from university to selfemployment. The data provides a useful "snapshot" that enables self employment in new graduates to be gauged by variables such as participation, subject, region, gender and ethnicity. This has been particularly important in recent years as the labour market has been severely affected by the recession.

What Do Graduates Do? recognises self employment as 'working for yourself', 'freelancing' and 'running your own business'.

- Of the 163,090 UK-domiciled first degree graduates who were in employment six months after graduation 7,225 were self-employed.
- The proportion of Foundation degree (4.9%) graduates who were selfemployed within six months of graduation is slightly higher than the proportion of first degree graduates starting their own business (4.4%).
- Amongst first degree graduates who became self employed within six months of graduation, over half were male (54.4%). Self employed males accounted for 5.9% of all male first degree graduates in employment compared with 3.4% of females.
- Of those who completed Foundation degrees, males in self employment accounted for 5.1% of the total in employment - the figure was 4.8% for females.
- Graduates from ethnic minorities were slightly less likely than white graduates to be self employed six months after graduation. 3.7% of ethnic minority graduates were self employed compared to 4.5% of white graduates.
- Graduates from HEIs in London were the most likely to be self employed: 7.7% of first degree graduates from the region's institutions were self employed as a percentage of the total in employment six months after graduation. Graduates from the South East, South West and the East of England all showed higher rates of self employment compared to all first degree graduates in employment in the UK the overall national figure, accounting for 5.3%, 5.6% and 5.3% respectively. Overall, just under a quarter (22.2%) of self employed graduates studied at a London institution. 16.5% came from a university in the South East, 10.9% from the South West, and just under one in 10 (9.6%) studied at an institution in the North West.
- Not only do HEIs in London account for more self employed graduates than other regions, it is also the most popular region for self employed graduates to base their businesses. 17% of graduates who were self employed were working in London six months after graduation, compared with 13.8% of the total number of graduates who were in employment in London.

### **Subjects of Study**

Table 1 shows the subject areas with the highest numbers of graduates from 2009/10 in self employment. Graduates from design studies courses were most likely to be self employed within six months of graduation with 13.9% opting for this route. Self employment was also a popular choice for graduates who studied music (8.4%), drama (6.2%) and fine art (4.6%).

Table 1: Subjects with highest numbers of graduates from 2010 in self employment (self employed as a % of all graduates in self employment)

Design studies	13.9%	Computer science	3.1%
Music	8.4%	Business studies	3.0%
Drama	6.2%	Sports science	3.0%
Fine art	4.6%	English studies	2.6%
Cinematics & photography	4.5%	Combined	2.4%
Complementary medicine	3.8%	Psychology	2.0%
Media studies	3.4%	Source: DLHE	2009/10

### Types of Work

Using the job classification system developed by Elias and Purcell for the Seven Years On study,  $^3$  self employed graduates are less likely to be working in non graduate occupations: 14.5% of self employed graduates were classified as being in non graduate employment compared to 36.6% of all UK first degree graduates in employment. Self employed graduates are less likely to be in traditional graduate occupations (3.9%), but are more likely to work in niche areas (32.2%).

Evidence from this survey shows that the creative areas of art, design and media continue to lead the field in terms of those working for themselves, 32.1% of all graduates working as arts, design, culture and sports professionals in the UK are self employed or freelance.

It is likely that entrepreneurial initiatives, an increasing awareness of global markets including the electronic delivery of goods and services, and the raised profile of entrepreneurship (as a result of TV programmes such as Dragon's Den) may result in many other types of graduates considering and exploring self employment as a career option.

#### **Industry Sectors**

Self employment was a popular choice for those working in the creative industries and this becomes evident when considering a range of indicators such as graduate employment choices, trends and job roles. 20% of self employed graduates working in the UK were employed in creative arts and entertainment activities. This was followed by other professional and scientific activities (11.6%), education (9.6%) and human health activities (6.9%).

Using the type of work categories developed for What Do Graduates Do?, 46.4% of self employed first degree graduates working in the UK were employed as arts, design, culture, or sports professionals. Common roles in this category are fine artists, commercial artists, clothing designers, photographers, musical instrument players, actors, directors and producers and web designers.

A vast array of resources exist to create awareness, inform and support self employment. These may be provided by specialist start up services and initiaitives targeting groups such as women, ethnic minorities, STEM subject graduates, as well as regional initiatives and the growth of 'social enterprise' in the UK.<sup>4</sup> Many of these can be found in university careers services and enterprise centres who also offer advice, support and guidance on self employment.

### References

- 1 Here Be Dragons? Enterprising Graduates in the Humanities. Croucher et al, Sept 2007. A Higher Education Academy report published by the Languages Linguistic Area Studies (LLAS)s
- 2 Peter Jones Enterprise Academy http://pjea.org.uk/
- 3 Seven Years On: Graduate Careers in a Changing Labour Market, Kate Purcell and Peter Elias, June 2004. See www.hecsu.ac.uk
- 4 According to the Cabinet Office of the Third Sector (www.cabinet office.goov.uk/third\_sector), social enterprises are businesses with primarily social objectives whose surpluses are reinvested in the business or community, rather than being driven by the need to maximise profits for shareholders and owners.

### **Further Reading**

- Good Small Business Guide: How to Start and Grow Your Own Business, A&C Black, 2008.
- Working for Yourself, J.Reuvid, Kogan Page, 2009.
- My big idea: 30 successful entrepreneurs reveal how they found inspiration, R.Bridge, Kogan Page, 2006.
- Your chance to save the world: the no-fibbing guide to Social Entrepreneurship, Craig Dearden-Phillips, Directory of Social Change, 2008.
- Anyone Can Do It: My Story, Duncan Bannatyne, Orion, 2007.
- Starting Your Own Business, D Lester, Crimson, 2008.

### **Useful Websites**

www.prospects.ac.uk/startup - Prospects website www.nacue.com/ - The National Consortium of University Entrepreneurs www.fsb.org.uk - The Federation of Small Businesses
www.chamberonline.co.uk - British Chamber of Commerce
www.freelanceuk.com - Creative freelance support
www.nesta.org.uk - NESTA
www.bis.gov.uk - Department for Business Innovation and Skills
www.thedesigntrust.co.uk - The Design Trust
www.flyingstartonline.com - Flying Start Programme
www.makeyourmark.org.uk - Make Your Mark
www.startups.co.uk - Setting up a Business

### Case Study

#### Edwin, Entrepreneur

Edwin recently completed a PhD in Financial Mathematics at the University of Manchester where he previously gained a first class degree in computer science and mathematics. Edwin is a social entrepreneur with a passion for water-related issues. He is known as The Water Guy and is the founder of GiveMeTap.

During my studies I was an active member of the student enterprise society and I was inspired by the water supply difficulties and the plight of many of my relatives in Ghana. GiveMeTap is delivering solutions to enable easy access to water through developing water technologies, infrastructure and fundraising. You buy a blue recycled aluminium bottle for £7 and when you want a drink of water you take it into 'taps' - cafés and restaurants which have signed up as providers of the scheme. 70% of the company's profits go towards providing clean water and irrigation in Africa, helping communities in drought-stricken areas install clear water pumps.

I travelled to Namibia, Africa, where I worked alongside the local community and volunteers from All4One to help complete a water borehole project, helping 1,200 people get access to safe drinking water. With GiveMeTap, I created a business model connecting people in different parts of the world.

With the idea of 'the reusable water bottle with benefits', I entered a number of competitions and was awarded a series of awards and grants including, Shell LiveWIRE Grand Ideas Award of £1,000 at a National Consortium of University Entrepreneurs (NACUE) event, Venture Further Business Award (University of Manchester's business plan competition), Catalyst Award and UnLtd Development Award of £15,000. I also successfully gained access to new sponsors, mentors and new outlets, which are all vital to the development of the business.

In September 2010, I was nominated as 'Britain's top black graduate' by Future Leaders magazine.

There are currently 49 'taps' in the Manchester area and the businesses which take part all benefit from increased footfall and sales as well as good PR for being involved in a socially conscious scheme.

Now based in London, my target is the London 2012 Olympic Games. I am aiming to implement the scheme so that people can access free water when visiting the Olympic sites. However, my overall ambition is to provide one million people with access to clean water by 2015.

My advice to would-be student entrepreneurs is to choose to make meaning in this world and thus do something that you love to do instead of thinking about how much money you can make. Secondly, be bold and remember that 'if you don't ask you don't get'. Especially important to me since I frequently need to speak to company owners and ask them to support my water scheme. Above all, my key to success in both academic pursuits and social endeavours is to have as much fun as possible.

### **Survey response**

# All subjects

GRADUATES FROM 2010

	134695 99170 233865 284165 82.3%	Female Male Total responses Total graduates Response
а	60.4%	In UK employment Includes those listing their activity as 'Full time paid work', 'Part time paid work', 'Voluntary or unpaid work' or 'Self-employed', in the UK
b	1.8%	In overseas employment Includes those listing their activity as 'Full time paid work', 'Part time paid work', 'Voluntary or unpaid work' or 'Self-employed', overseas  d
С	7.6%	Working and studying Includes those listing their activity as 'Full time work and full time study', 'Full time work and part time study', 'Part-time work and full-time study' and 'Part time work and part time study'
d	7.3%	Studying in the UK for a higher degree Includes those listing their activity as 'Entered study or training', in the UK, and describing it as 'Higher degree by research' or 'Higher degree - taught'
е	2.0%	Studying in the UK for a teaching qualification Includes those listing their activity as 'Further study', in the UK, and describing it as 'Diploma or certificate' or 'professional qualification' for teaching professionals
f	4.0%	Undertaking other further study or training in the UK Includes those listing their activity as 'Further study', in the UK, and describing it as 'Diploma or certificate (excluding PGCE) or professional qualification' for other than teaching professionals, 'First degree course', 'Private study' or 'Other study or training', in the UK
g	0.2%	Undertaking further study or training overseas Includes those listing their principal activity as 'Further study', overseas
h	8.5%	Believed to be unemployed Includes those describing their employment circumstances as 'Unemployed, and looking for employment, further study or training' or 'Due to start a job within the next month'
i	3.4%	Not available for employment, study or training Includes those describing their employment circumstances as 'Permanently unable to work', 'Temporarily unable to work', 'Retired', 'Looking after the home or family' and 'Taking time out in order to travel'
j	4.9%	Other



GRADUATES FROM 2010



www.prospects.ac.uk/links/wdgd



2011 university application figures showed an increase in interest in all science subjects. By the end of June 2011, application figures for biology were up by 8.3% from the previous year, chemistry by 9.5% and physics by a massive 17.4%. There were also smaller increases for sports science (3.7%) and environmental science  $(5.2\%)^1$ .

A recent review by the National Higher Education Science, Technology, Engineering and Mathematics (STEM) Programme found that the 'analytical, problem-solving, numeracy and intellectual rigour skills' which these graduates have are rated most highly by employers and the industries which require these skills will be those driving the country as we move towards economic growth<sup>2</sup>.

There were increasing numbers of graduates in almost all areas with only environmental sciences seeing a small drop. Sports science saw the largest increase in numbers with approximately 400 more graduates this year.

#### **Destinations**

In addition to the large increase in numbers, sports science graduates also enjoy the highest employment rate amongst scientists, at 64.7%, and the lowest unemployment, at just 6% (see Table 1), this is significantly less than the average unemployment for 09/10 graduates as a whole which currently stands at 8.5%.

Six months after graduation, science graduates, especially those from physics and chemistry, were more likely to have entered further study/training than those from other disciplines. 36.6% of physics graduates and 35.6% of chemistry graduates went on to further study (as a sole activity) compared with 13.5% of all first-degree graduates. The numbers of science graduates entering further study is a reflection on the fact that a postgraduate qualification is often very useful and, in many cases, even a prerequisite in order to pursue a research and development career within science.

Surprisingly, unemployment for biology and chemistry rose this year from 10.0% and 8.7% respectively whilst unemployment for the rest of the science cohort fell along with the average unemployment for all graduates. This represents the mixed picture that is being seen throughout the UK with only slow economic growth reported for the previous year<sup>3</sup> and an actual drop in production output<sup>4</sup>. These two indicators have a direct impact on the confidence of manufacturing and development companies to recruit scientists.

### Types of work

As mentioned, many graduates aspiring to enter science research and development take postgraduate degrees in order to improve their job prospects. This means that although scientific jobs remain important for many subjects, chemistry is the only course here where science is the most likely job outcome six months after graduation. In the most recent study 17.9% of employed chemistry graduates were working as scientific researchers six months following completion of their degree.

The types of work that physics graduates entered were perhaps more like their counterparts in mathematics than the other science subjects. Physics graduates were much more likely to enter a role in the finance industry than science. Nearly one in six, 16.2%, physics graduates went into business or finance jobs in a range of roles such as accountants, auditors, analysts and actuaries. This displays the adaptability of many science degrees and shows that there are more roles than the traditional science occupations open to science graduates.

#### **Salaries**

Access to accurate salary data for prospective students is becoming more and more important to the current government and much is now available on the unistats<sup>5</sup> website and will soon be an integral part of Key Information Sets – comparable data which will be published about each course.

From the data available it is clear that physics graduates are well remunerated for their skills with an average salary of £18,300 in the North West of England and £27,200 in London just six months after graduation.

Biology and environmental science graduates earn slightly less than the national average with £14,100 (East Midlands) - £21,200 (London) and £13,700 (North East) - £21,600 (London) respectively. These graduates can however expect their salaries to rise quickly as they gain skills and experience within the workplace.

Chemistry graduates fare slightly better with averages of £16,800 in the East Midlands and £25,100 in London which is up on the averages seen around the UK. Sports scientists also receive a reasonable level of remuneration when compared to the national average at £15,100 (North East) - £19,800 (London).

A long-term study last decade found that science graduates earned £40,000 more than the average graduate over their working lives and around £70,000 for those with a postgraduate qualification  $^6$ . Even those science graduates who enter on an average salary will be able to progress much quicker than those from some other subjects.

### References

- 1. UCAS media release, 7 July 2011.
- National HE STEM Programme Employability skills review, 17 May 2011.
- 3. Quarterly national accounts ONS 28 June 2011.
- 4. Index of Production ONS 9 August 2011.
- 5. www.unistats.direct.gov.uk.
- The Economic Benefits of Higher Education Qualifications, PwC January 2005.

### **Case Studies**

### Reuben, PhD student, molecular and genetic medicine

Reuben graduated with a degree in biological sciences from the University of Birmingham in 2008. He went on to pursue an MRes in Molecular and Cellular Biology at the same university and is now pursuing a PhD in Molecular and Genetic Medicine at the University of Sheffield.

I really enjoyed both my undergraduate and Masters courses. My undergraduate course gave me good broad knowledge of biology and biological concepts and was very useful for understanding how to approach certain scientific questions. My Masters course then provided me with crucial hands-on laboratory skills as well as practical and planning skills.

I particularly enjoyed the Masters course as it was lab based and allowed for more practical learning. I found it rewarding to have my own lab project to work on. This has continued as I've started pursuing my PhD. After earning my Masters degree, I knew I wanted to go on and pursue a PhD. I applied for PhDs at several universities. Upon applying to separate projects at Sheffield, my current supervisor emailed me about her PhD and the opportunities available in her lab. We then submitted a proposal

for funding. My background in biology was very important and relevant to securing my place in the PhD programme. I consistently use the skills and knowledge gained in my previous academic experience, and I have found that my undergraduate and Masters courses have helped prepare me to be successful in my current work.

A typical working day for me is split 50:50 between working in the labs on experiments and working in the office on paperwork, my lab book, compulsory modules, data interpretation and presentation. My favourite part of the work is having my own individual project to work on with various questions to answer. I like spending my time doing experiments in the lab in order to answer these questions. The independence is rewarding but the work also allows for collaboration and joint effort with colleagues. The most challenging part of the PhD programme has been writing up and doing the compulsory modules alongside the lab work.

My advice for students and graduates who want to pursue a PhD is to get as much experience as you can. Laboratory experience is particularly helpful in the biological sciences. It is also important to learn from experienced people quickly and find a topic which you can get really interested in.

### Remya, Development technologist

Remya has a degree in chemistry and works as a development technologist for International Paint.

I started applying for jobs in my final year of university. I had completed a year in industry during my course and so had some experience of the application process. It was all about visibility, getting my CV on job websites and sending a tailored CV and covering letter out to employers and specialist recruitment agencies. Phone interviews, interviews and assessment centres were all part of the application process. I was eventually successful in gaining the role of development technologist for International Paint.

A chemistry degree is essential for my role. I work in research, trying to understand how individual components of a coating can affect properties. This means that I need to understand the chemistry of these components and whether there might be a more efficient way of using them.

Other key skills include communication, teamwork and results orientation. It is also important to be innovative, have a customer and quality focus and, most importantly, knowledge of health and safety requirements. I was heavily involved with the Royal Society of Chemistry during my time at university, and still am. The opportunities for networking and finding out about career options are really helpful. I also carry out visits to schools and meet other chemists to discuss how to spread the love of chemistry. There are a lot of employers who value membership of a professional body and the associated benefits.

I work with marine coatings, trying to ensure that marine vessels have the best protection and functionality with their coatings. I specifically look at environmentally-friendly coatings, which is where the future challenge lies. There is no fixed routine to my day - it just depends on the work that needs to be done. I work on a project by myself so control my own schedule, working in the lab or spending time in the office. Lab tasks can involve manufacture of paint, quality checking, performance testing of coatings and small scale lab tests such as dry times and viscosity measurements. Office tasks include formulating paint systems, updating lab books, research and meetings.

I also get the opportunity to experience the issues first hand by going to shipyards, attending training courses and visiting different parts of the world to meet experts and understand what is needed.

What I enjoy most about my job is the diversity, I'm not just the typical 'white coat' chemist that people normally associate with chemistry. I also like the responsibility, which gives me the opportunity to develop both myself and the technology. Working for a large company, the parent company is the largest coatings company in the world, also means that I have many opportunities for career development.

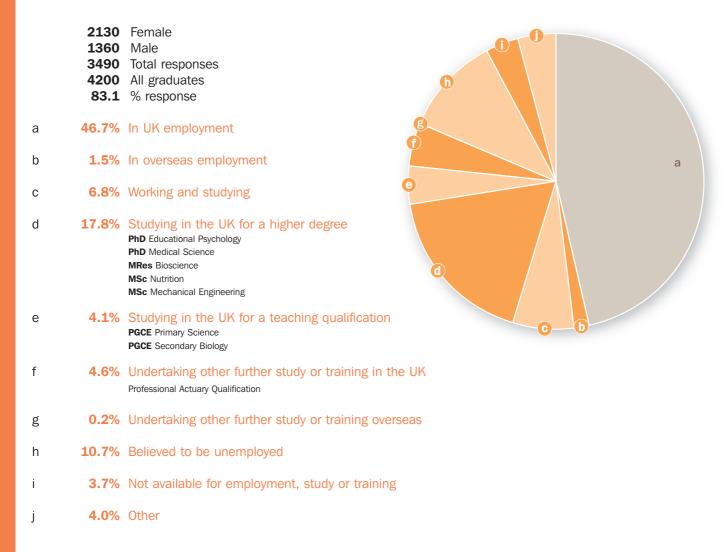
My advice to students is to get some work experience in the chemical industry. My placement year gave me an insight into the industry, as well as valuable skills, and prepared me for the real world when applying for jobs.

Table 1. Destinations of first degree science graduates from 2010, six months after graduation

Source: DLHE 2009/10	Numbers graduating (survey respondents)	Entering employment	Entering further study/training	Working and studying	Unemployed at time of survey	Other
Biology	3490	48.2%	26.6%	6.8%	10.7%	7.7%
Chemistry	2330	42.8%	35.6%	6.0%	9.5%	6.1%
Environmental, Physical Geographical and Terrestrial Sciences	2645	54.3%	21.5%	7.1%	8.1%	8.9%
Physics	1960	37.7%	36.6%	7.3%	11.1%	7.3%
Sports Science	6495	64.7%	13.5%	7.7%	6.0%	8.0%
All subjects	233865	62.2%	13.5%	7.6%	8.5%	8.3%



**GRADUATES FROM 2010** 



### **Disciplines included**

APPLIED BIOLOGY

APPLIED CELL BIOLOGY

BEHAVIOURAL BIOLOGY

BIOLOGY

BIOLOGY

BIOLOGY NOT ELSEWHERE CLASSIFIED

BIOMETRY

CELL BIOLOGY

DEVELOPMENTAL BIOLOGY

DEVELOPMENTAL/REPRODUCTIVE BIOLOGY

ECOLOGY

ENVIRONMENTAL BIOLOGY

EVOLUTION

FRESHWATER BIOLOGY

MARINE BIOLOGY

MARINE/FRESHWATER BIOLOGY

PARASITOLOGY

POPULATION BIOLOGY

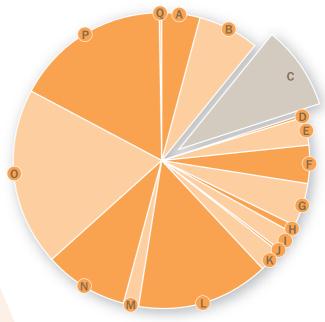
REPRODUCTIVE BIOLOGY

### Type of work for those in employment



GRADUATES FROM 2010

	1210 710 1920	Female Male Total
A	4.4%	Marketing, Sales and Advertising Professionals Area Sales Manager, Menarini UK International Sales Executive, an international publishing and events organisation
В	6.7%	Commercial, Industrial and Public Sector Managers
С	8.9%	Scientific Research, Analysis & Development Professionals Biomedical Scientist, a hospital Analytical Chemist, Severn Trent Analytical Services Research Assistant, a UK university
D	0.5%	Engineering Professionals
E	2.9%	Health Professionals and Associate Professionals Medical Technician, NHS
F	4.3%	Education Professionals
G	4.7%	Business and Financial Professionals and Associate Professionals Chartered Accountant, Ernst and Young
Н	0.9%	Information Technology Professionals
I	2.1%	Arts, Design, Culture and Sports Professionals Tennis Coach, a local tennis club
J	0.3%	Legal Professionals
K	2.4%	Social & Welfare Professionals
L	14.5%	Other Professionals, Associate Professional and Technical Occupations Publishing Assistant, a professional body
М	1.8%	Numerical Clerks and Cashiers
N	9.1%	Other Clerical and Secretarial Occupations
0	19.5%	Retail, Catering, Waiting and Bar Staff
Р	16.8%	Other Occupations
Q	0.2%	Unknown Occupations



**Further breakdown** Scientific Research, Analysis & Development Professionals

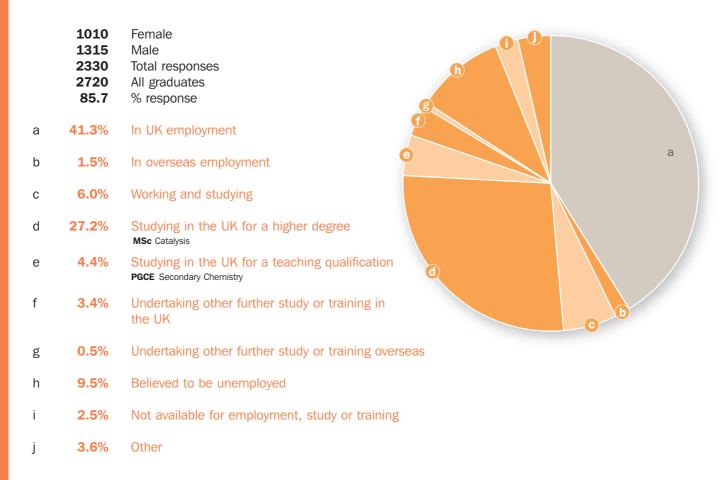
BIOCHEMISTS, MEDICAL SCIENTISTS	4.2%	
SCIENTIFIC RESEARCHERS	1.5%	
BIOLOGISTS	1.3%	
AGRICULTURAL SCIENTISTS	0.6%	
BIOLOGICAL SCIENTISTS AND BIOCHEMISTS	0.4%	
PHYSIOLOGISTS	0.4%	
BACTERIOLOGISTS, MICROBIOLOGISTS ETC.	0.3%	
OTHER SCIENTISTS	0.2%	

13 www.prospects.ac.uk/links/wdgd

### **Survey response**

# **Chemistry**

**GRADUATES FROM 2010** 



### **Disciplines included**

ANALYTICAL CHEMISTRY

APPLIED CHEMISTRY

BIOMOLECULAR CHEMISTRY

BIO-ORGANIC CHEMISTRY

CHEMISTRY

CHEMISTRY NOT ELSEWHERE CLASSIFIED

COLOUR CHEMISTRY

CRYSTALLOGRAPHY
ENVIRONMENTAL CHEMISTRY
INDUSTRIAL CHEMISTRY
INORGANIC CHEMISTRY
MARINE CHEMISTRY
MEDICINAL CHEMISTRY
ORGANIC CHEMISTRY

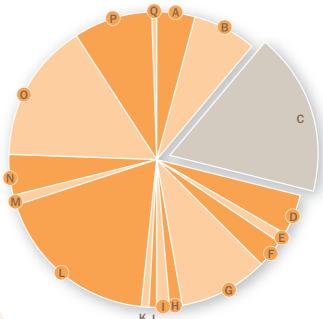
ORGANOMETALLIC CHEMISTRY
PETROCHEMICAL CHEMISTRY
PHARMACEUTICAL CHEMISTRY
PHYSICAL CHEMISTRY
POLYMER CHEMISTRY
STRUCTURAL CHEMISTRY

# Type of work for those in employment

# Chemistry

GRADUATES FROM 2010

		Female Male Total
Α	4.2%	Marketing, Sales and Advertising Professionals
В	7.0%	Commercial, Industrial and Public Sector Managers International Operations Graduate, British Sugar
C	17.9%	Scientific Research, Analysis & Development Professionals Research Assistant, a UK university Product Characterisation Scientist, Lonza Biologics Chemical Analyst, ICL Fertilizers Formulation Chemist, Unilever
D	4.4%	Engineering Professionals
E	1.2%	Health Professionals and Associate Professionals Paramedic, Yorkshire Ambulance Service
F	3.1%	Education Professionals
G	9.7%	Business and Financial Professionals and Associate Professionals Accountant, KPMG Tax Analyst, Barclays
Н	1.2%	Information Technology Professionals
I	1.6%	Arts, Design, Culture and Sports Professionals
J	0.5%	Legal Professionals Trainee Patent Attorney, Procter & Gamble
K	1.0%	Social & Welfare Professionals
L	18.2%	Other Professionals, Associate Professional and Technical Occupations Validation Technician, Severn Trent Water
M	1.1%	Numerical Clerks and Cashiers
N	4.5%	Other Clerical and Secretarial Occupations
0	<b>15.5</b> %	Retail, Catering, Waiting and Bar Staff
Р	8.5%	Other Occupations Officer Cadet, HM Forces
Q	0.4%	Unknown occupations



### **Further breakdown**

Scientific Research, Analysis & Development Professionals

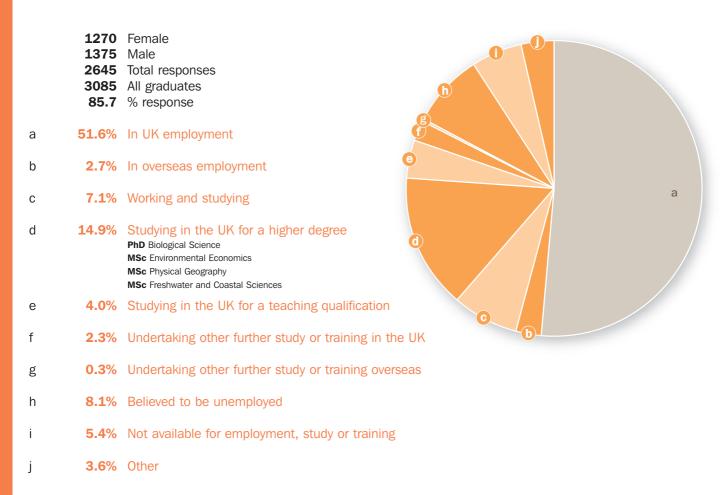
CHEMISTS	6.4%
RESEARCH/DEVELOPMENT CHEMISTS	3.8%
ANALYTICAL CHEMISTS	2.9%
SCIENTIFIC RESEARCHERS	2.8%
BIOCHEMISTS, MEDICAL SCIENTISTS	1.0%
OTHER SCIENTISTS	1.0%

www.prospects.ac.uk/links/wdgd

# Environmental, physical geographical and terrestrial sciences

**Survey response** 

**GRADUATES FROM 2010** 



### **Disciplines included**

APPLIED ENVIRONMENTAL SCIENCES
BIOGEOGRAPHY
CARTOGRAPHY
CLIMATOLOGY
ENVIRONMENTAL GEOGRAPHY
ENVIRONMENTAL SCIENCES

GEOGRAPHICAL AND ENVIRONMENTAL SCIENCES
NOT ELSEWHERE CLASSIFIED
GEOGRAPHICAL INFORMATION SYSTEMS
GEOMORPHOLOGY
HYDROLOGY
MARITIME GEOGRAPHY

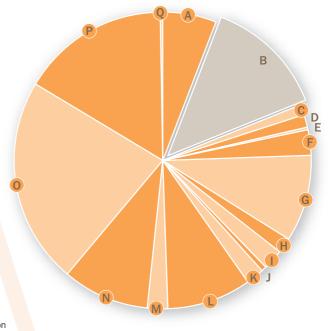
METEOROLOGY
PHYSICAL GEOGRAPHY
POLLUTION CONTROL
REMOTE SENSING
SOIL SCIENCE
TOPOGRAPHY

Type of work for those in employment

# Environmental, physical geographical and terrestrial sciences

GRADUATES FROM 2010

	790 835 1625	Female Male Total
Α	6.1%	Marketing, Sales and Advertising Professionals
В	12.9%	Commercial, Industrial and Public Sector Managers
С	1.1%	Scientific Research, Analysis & Development Professionals
D	1.4%	Engineering Professionals Construction Engineer, an environmental organisation
Ε	0.4%	Health Professionals and Associate Professionals
F	2.8%	Education Professionals
G	9.4%	Business and Financial Professionals and Associate Professionals Graduate Project Manager, a marine maintenance organisation
Н	1.6%	Information Technology Professionals
1	2.5%	Arts, Design, Culture and Sports Professionals
J	0.3%	Legal Professionals
K	2.2%	Social & Welfare Professionals
L	9.0%	Other Professionals, Associate Professional and Technical Occupations Conservation Officer, a wildlife trust Quality Assurance Technician, DSM Nutritional Products
М	2.4%	Numerical Clerks and Cashiers
Ν	9.2%	Other Clerical and Secretarial Occupations
0	22.5%	Retail, Catering, Waiting and Bar Staff
Р	<b>16.1</b> %	Other Occupations
Q	0.2%	Unknown Occupations



### **Further breakdown**

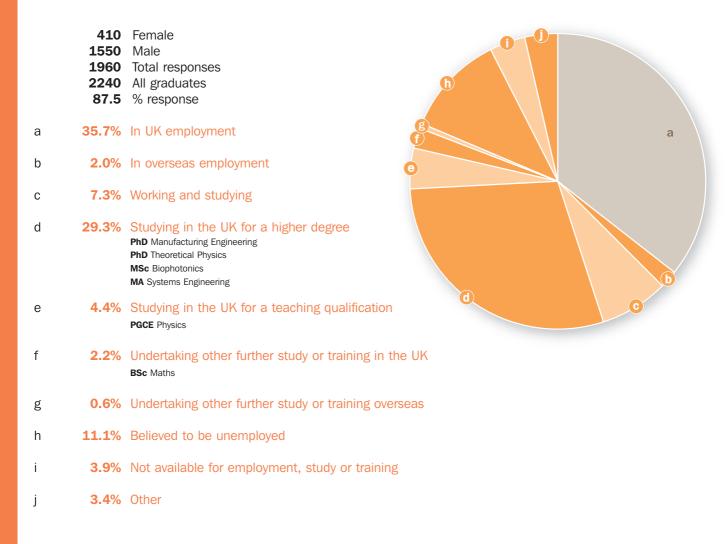
Commercial, Industrial and Public Sector Managers

RETAIL AND WHOLESALE MANAGERS	2.4%
PRODUCTION, WORKS AND MAINTENANCE MANAGERS	1.0%
MANAGERS AND PROPRIETORS IN OTHER SERVICES NOT ELSEWHERE CLASSIFIED	0.7%
SALES MANAGERS	0.6%
PUBLICANS AND MANAGERS OF LICENSED PREMISES	0.5%
RESTAURANT AND CATERING MANAGERS	0.4%
ARMY OFFICERS	0.4%
OFFICE MANAGERS	0.4%
CHARITY OFFICERS	0.4%
OTHER COMMERCIAL, INDUSTRIAL AND	
PUBLIC SECTOR MANAGERS	6.1%

www.prospects.ac.uk/links/wdgd

# **Physics**

**GRADUATES FROM 2010** 



### **Disciplines included**

ACOUSTICS

APPLIED PHYSICS

ATMOSPHERIC PHYSICS

CHEMICAL PHYSICS

COMPUTATIONAL PHYSICS

ELECTROMAGNETISM

ENGINEERING PHYSICS

ENVIRONMENTAL PHYSICS

LASER PHYSICS

MARINE PHYSICS

MATHEMATICAL & THEORETICAL PHYSICS

MEDICAL PHYSICS

NUCLEAR AND PARTICLE PHYSICS

OPTICAL PHYSICS

PHYSICS
PHYSICS NOT ELSEWHERE CLASSIFIED
QUANTUM MECHANICS
RADIATION PHYSICS
SOLID STATE PHYSICS

# Type of work for those in employment



GRADUATES FROM 2010

	205 675 880	Female Male Total	POAB	
A	4.3%	Marketing, Sales and Advertising Professionals Sales Manager, Next		C
В	7.1%	Commercial, Industrial and Public Sector Managers Programme Management Graduate, Rolls Royce		
С	5.9%	Scientific Research, Analysis & Development Professionals Mathematical Modeller, a car manufacturer Research Scientist, a UK university		
D	7.6%	Engineering Professionals  Quality Assurance Engineer, a carrier system and software solutions organisation  Sound Engineer, a students' union  Systems Engineer, Lockheed Martin UK  Graduate Scheme Engineer, a technology solutions organisation	K <sub>J</sub> D	
E	0.6%	Health Professionals and Associate Professionals Dosimetrist, a hospital Trainee Medical Physicist, NHS		
F	6.3%	Education Professionals		
G	16.2%	Business and Financial Professionals and Asso Business Analyst, American Express Strategy and Change Consultant, IBM Valuations Assistant, an investment company	ociate Professionals	
Н	12.1%	Information Technology Professionals Software Development Engineer, Cisco Information Systems Graduate, Centrica		
I	2.6%	Arts, Design, Culture and Sports Professionals Jazz Pianist, an entertainment lounge		
J	0.2%	Legal Professionals		
K	1.6%	Social & Welfare Professionals		
L	8.5%	Other Professionals, Associate Professional and Technical Occupations		
М	1.6%	Numerical Clerks and Cashiers		
N	5.6%	Other Clerical and Secretarial Occupations	Further breakdown	
О	11.4%	Retail, Catering, Waiting and Bar Staff	Business and financial professionals	
Р	8.3%	Other Occupations	and associate professionals	
Q	0.4%	Unknown Occupations	FINANCIAL ANALYSTS ACTUARIES	2.6%
			ORGANISATION, METHODS AND BUSINESS	
			SYSTEMS ANALYSTS	1.8%
			CHARTERED ACCOUNTANTS	1.5%
			MANAGEMENT CONSULTANTS	1.2%
			BUSINESS ANALYSTS PERSONNEL AND RECRUITMENT	0.9%
			PERSONNEL AND RECRUITMENT	

CONSULTANTS/ADVISERS

OTHER BUSINESS AND FINANCIAL PROFESSIONALS

EXAMINERS/AUDITORS

0.9%

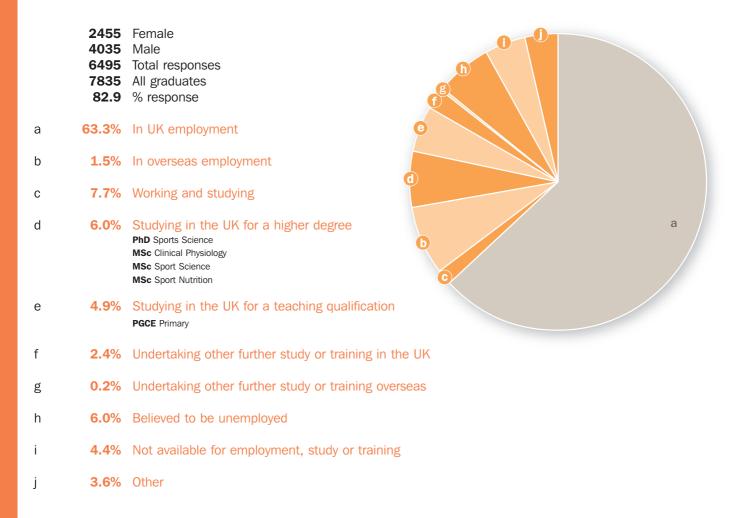
0.8%

4.5%

# Sports science

**Survey response** 

**GRADUATES FROM 2010** 



### **Disciplines included**

EXERCISE SCIENCE
PHYSICAL EDUCATION AND SPORTS SCIENCE
SCIENCE IN HEALTH, EXERCISE AND SPORT
SPORTS BIOMEDICINE

SPORTS CONDITIONING

SPORTS DEVELOPMENT

SPORTS REHABILITATION AND INJURY PREVENTION

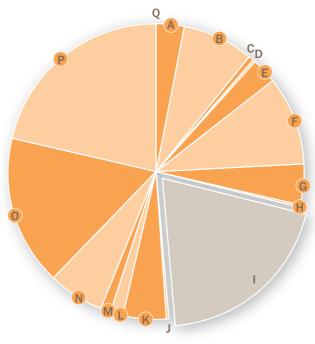
SPORTS SCIENCE AND COACHING

SPORTS SCIENCE AND TECHNOLOGY DEVELOPMENT SPORTS THERAPY

# Sports science

**GRADUATES FROM 2010** 





### **Further breakdown**

Arts, Design, Culture and Sports Professionals

SPORTS COACHES, INSTRUCTORS	10.3%
FITNESS INSTRUCTORS	4.2%
SPORTS COACHES, INSTRUCTORS AND OFFICIALS	1.6%
SPORTS OFFICIALS	1.6%
SPORTS AND FITNESS OCCUPATIONS NOT ELSEWHERE CLASSIFIED	0.9%
SPORTS PLAYERS	0.4%
OTHER SPORTS AND FITNESS PROFESSIONALS	0.7%



# Mathematics, IT and Computing

Employment figures for graduates from mathematics and information technology (IT) related degrees have benefited from the tentative recovery in the graduate labour market in 2010. They have traditionally favoured careers in business, finance and IT, areas where, according to the 2011 High Fliers report, graduate recruitment levels have seen a slow improvement in the past year, with an increase of 12.6% in vacancies.<sup>1</sup>

The skills gained from undertaking a science, technology, engineering or mathematics (STEM) degree are valued by companies across sectors (according to the Education and Skills Survey 2011, 41% of firms favour graduates from STEM degrees<sup>2</sup>). Alongside their academic knowledge and technical ability, graduates can demonstrate their employability through evidence of 'softer' skills (e.g. team working, problem solving and creative thinking skills).

Gaining relevant work experience will enable graduates - in the application process - to demonstrate the skills and competencies required by the employer. The 2011 High Fliers report estimated that around a third of this year's vacancies at top graduate recruiters are to be filled by applicants who have already worked for the company.

#### **Graduate Destinations**

Mathematics

- Table 1 shows that, according to the Destinations of Leavers from Higher Education survey, the employment levels rose amongst mathematics graduates by 3.7 percent to 45.3% in 2010.
- Around a quarter of mathematics graduates chose to undertake further study after leaving university (almost twice the proportion of UK graduates across all disciplines).
- Unemployment levels improved by almost one percent to 9.5% alongside the initial recovery in the graduate labour market.

ΙT

- In 2010, the proportion of IT graduates who were employed six months after graduation (including those working and studying) went up to 68.6% compared to 64% in the previous year.
- The proportion of those going on to further study fell in 2010 to 9.5%, with the biggest drop seen in those studying for a higher degree in the UK (6.4% compared to 7.5% last year).
- The unemployment rate for IT graduates from 2009/10 reflects the improving graduate labour market, with a decrease of over 2% to 14.2%.
- Students beginning IT-related degrees now will hopefully benefit from an improved economic climate by the time they graduate.

### Types of Work

Over a third of mathematics graduates who found employment were working as business or financial professionals, reflecting the increase in the number of graduate vacancies in this career area during 2010. The analytical skills and mathematical competence developed during their course continue to make these graduates attractive to employers. Graduates found work as actuaries (7.6%), chartered accountants (5.0%) and financial analysts (5.0%). Government and industry are working together to promote STEM subjects at schools³, so it is encouraging that 7.9% of employed mathematic graduates work as education professionals after their degree and 7.5% undertook a teaching qualification.

It is not surprising that, six months after graduating in 2009/10, 44.2% (up from 38.9% in 2009) of employed IT graduates are working as IT professionals, especially as the jobs in this area require the application of technical knowledge gained during their course. Within this group, the majority became software designers and engineers (14.4%), computer

analysts and programmers (7.4%) or web developers and producers (5.8%). The increase of over five percent in this group of professionals since last year reflects the significant improvement in the number of opportunities offered by top IT graduate recruiters in 2010 who reported a 77% increase in their vacancies in the High Fliers report 2011.

Graduates in mathematics and IT need to emphasise their technical knowledge and analytical skills to employers. They should also seek to sell themselves by gaining relevant work experience, demonstrating employability skills and targeting their applications to the specific organisation to ensure they stand out.

#### **Graduate Salaries**

According to figures from the Destination of Leavers from Higher Education survey, starting salaries in 2010 for mathematics graduates ranged from £16,500 to £27,500 and those from IT-related degrees were earning between £17,200 and £26,000. According to the AGR Graduate Recruitment Survey 2011 Summer Review, the average expected salary for IT professionals in 2011 is £25,500 $^4$  (almost half of IT graduates are employed in this capacity six months after graduation). The report also gave anticipated initial salaries for some of the most popular occupations for mathematics graduates, including actuarial work (£27,750), accountancy (£25,000) and financial management (£26,500).

#### References

- The Graduate Market in 2011, High Fliers Research Limited, January 2011
- Building for Growth: Business Priorities for Education and Skills (Education and Skills Survey 2011), CBI, May 2011
- 3. Industry leaders back government's STEM skills drive, UK Trade and Investment, Thursday 15th September 2011, www.ukti.gov.uk/export/howwehelp/item/194640.html
- The AGR Recruitment Survey 2011 Summer Review, Association of Graduate Recruiters, June 2011

### **Further Reading**

AGCAS Options Series including:

- Accountancy and Finance
- Computer Science/IT
- Mathematics
- Multimedia
- Statistics

AGCAS Options Series are available online at www.prospects.ac.uk/links/options.

Detailed information about types of work, written by AGCAS higher education careers advisers can be accessed at

www.prospects.ac.uk/links/occupations. Occupations especially relevant to mathematics and IT graduates can be found under Financial Management & Accountancy, Information Technology, Insurance & Pensions and Management & Statistics.

These AGCAS publications are also available in your local higher education careers service, or from Graduate Prospects, tel: 0161 277 5274.

### **Useful websites**

www.prospects.ac.uk - careers related information specific to graduates www.bcs.org - British Computer Society

www.e-skills.com - e-Skills UK (the sector skills council for IT and Telecoms)

www.ncc.co.uk - National Computing Centre www.actuaries.org.uk - Institute of Actuaries www.iap.org.uk - Institution of Analysts and Programmers www.bima.co.uk - British Interactive Media Association
 www.imis.org.uk - Institute for the Management of Information Systems
 www.ima.org.uk - Institute of Mathematics and its Applications
 www.rss.org.uk - Royal Statistical Society
 www.mathscareers.org.uk - information on potential careers for those
 who study mathematics

### **Case Studies**

### John, Projects officer

John graduated with a Masters in Mathematics from the University of Manchester.

I work as a projects officer at the Co-operative on their graduate training programme. I secured this position after searching for graduate schemes online. I found it was important to start the application process as early as possible and started applying around October.

Although the Co-operative takes graduates with any degree, I believe doing a maths degree gave me an advantage over the other candidates going for the finance role as I had completed many financial modules during my studies.

My initial role involved very basic finance work but it allowed me to get to grips with the operations of the business. I then spent approximately seven months working across another couple of departments. The projects in these departments had completely different objectives so I had to adapt and learn quickly.

My first project involved a lot of data analysis and I had to produce presentations for senior management. I had to come up with different

ways to approach problems and persuade senior managers that this was the best way to go about things. In my next project I have to provide financial training to non-financial managers.

My ambition is to complete a professional qualification as soon as possible, and during my last year of study I would like to have moved into a specialised area, to then become an expert over the coming years. I enjoy the variety of problems I deal with and am glad that my job involves a lot of new challenges rather than the same repetitive processes every day.

Putting in place new ways of working can be incredibly difficult if a person has worked a particular way for a long time. Being able to persuade staff that a new system or way of working will be better in the long run can be difficult to accomplish.

The retail sector is highly competitive and ensures innovation has to be at the heart of everything you do. Standing still means everyone will overtake you, so constantly adapting and improving is the only way of staying ahead in the market.

You need a lot more than just a good degree from a decent university to get on a graduate scheme. Taking part in activities outside of your degree is really important. Try to get yourself involved in sports teams, hobby groups or committees. Part-time work will also enable you to put something relevant on your CV to help you stand out.

Make use of careers fairs and visit your careers adviser. Don't pigeon hole yourself too early - look at lots of companies and sectors and be sure to apply early.

Table 1. Destinations of first degree mathematics and IT graduates from 2010, six months after graduation

Source: DLHE 2009/10	Numbers graduating (survey respondents)	Entering employment	Entering further study/training	Working and studying	Unemployed at time of survey	Other
Mathematics	4150	45.3%	24.4%	12.6%	9.5%	8.1%
IT and Computing	8845	63.9%	9.5%	4.7%	14.2%	7.7%
All subjects	233865	62.2%	13.5%	7.6%	8.5%	8.3%

### Survey response

# **Mathematics**

**GRADUATES FROM 2010** 

1695	Female
2455	Male
4150	Total responses
4845	All graduates
85.7	% response

### a 44.0% In UK employment

b **1.3%** In overseas employment

**12.6%** Working and studying

### d 13.6% Studying in the UK for a higher degree

PhD Artificial Intelligence

PhD Medicine

MRes Computer Modelling in Engineering
MSc Theoretical and Applied Fluid Dynamics

MSc Pure Mathematics
MSc Information Technology
MSc Financial Mathematics

MSc Mathematics of Cryptography and Communications

MSc Medical Statistics
MSc Quantitative Finance
MSc Actuarial Science

 $\mathbf{MSc}$  Risk Management and Financial Regulation

MSc Speech and Language Processing

**MSc** Applied Statistics and Operational Research **MSc** Statistics with Applications in Medicine

### e 7.5% Studying in the UK for a teaching qualification

MSc Mathematics Education

**MEd** Education and PGCE Mathematics

**PGCE** Secondary Mathematics

### f 2.9% Undertaking other further study or training in the UK

ACA, ICAEW

Association of Taxation Technicians, BPP

CIMA

Chartered Public Finance, CIPFA Fellowship of the Institute of Actuaries

Graduate Diploma in law IITT BSc Certificate

LPC

Professional Diploma in Banking Practice and Management

### g 0.3% Undertaking other further study or training overseas

h 9.5% Believed to be unemployed

4.4% Not available for employment, study or training

j **3.7**% Other

### **Disciplines included**

APPLIED MATHEMATICS
COMPUTATIONAL MATHEMATICS
ENGINEERING MATHEMATICS
INDUSTRIAL MATHEMATICS

MATHEMATICAL METHODS

MATHEMATICAL MODELLING

MATHEMATICS NOT ELSEWHERE CLASSIFIED

MATHEMATICAL MECHANICS

NUMERICAL ANALYSIS
NUMERICAL METHODS
PURE MATHEMATICS

# Type of work for those in employment

# **Mathematics**

GRADUATES FROM 2010


	1005 1400 2405	Female Male Total	PQA	CDE
Α	3.7%	Marketing, Sales and Advertising Professionals Advertising Planner, a radio station E-Business Marketing Analyst, JD Williams Project Assistant, a small publishing company		F
В	7.2%	Commercial, Industrial and Public Sector Managers Quality and Performance Management Officer, City Council Supply Chain Manager, Unipart		
С	0.6%	Scientific Research, Analysis & Development Professionals Mathematician, Civil Service	K	
D	1.2%	Engineering Professionals Structural Engineer, small engineering business	H //	G
Ε	0.2%	Health Professionals and Associate Professio	nals	
F	7.9%	Education Professionals  Mathematics Teacher, Local Authority TEFL Teacher, Airbus Executives		
G	36.3%	Business and Financial Professionals and Ass Auditor, KPMG Energy Trading Analyst, SSE Quantitative Analyst, RBS Financial Contract and Performance Analyst, NHS Supply Planner, Proctor & Gamble Decision Science Analyst, Barclays	ociate Professionals	
Н	7.1%	Information Technology Professionals Games Developer, Self-employed Software Developer, IT organisation		
I	1.7%	Arts, Design, Culture and Sports Professional	IS	
J	0.1%	Legal Professionals	Further breakdown	
K	1.1%	Social & Welfare Professionals	Business and financial professionals	
L	2.1%	Other Professionals, Associate Professional	and associate professionals	
_	<b>2.1</b> /0	and Technical Occupations	ACTUARIES	7.6%
		Interpreter/Translator, Refugee Council	FINANCIAL ANALYSTS	5.0%
M	5.0%	Numerical Clerks and Cashiers	CHARTERED ACCOUNTANTS  ORGANISATION, METHODS AND BUSINESS	5.0%
Ν	<b>6.5</b> %	Other Clerical and Secretarial Occupations	SYSTEMS ANALYSTS	2.6%
0	<b>12.1</b> %	Retail, Catering, Waiting and Bar Staff	CHARTERED AND CERTIFIED ACCOUNTANTS	2.0%
		Merchandise Distribution Analyst, Karen Millen Supply Associate, Arcadia Group Plc	EXAMINERS/AUDITORS	2.0%
_	<b>3</b> 40/		BUSINESS ANALYSTS	1.8%
Р	7.1%	Other Occupations	FINANCE AND INVESTMENT ANALYSTS/ADVISORS	1.4%
Q	0.3%	Unknown Occupations	STATISTICIANS	1.2%
			OTHER BUSINESS AND FINANCIAL PROFESSIONALS	7.70/

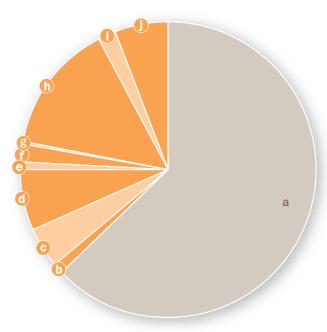
www.prospects.ac.uk/links/wdgd

# Computer science and IT

**Survey response** 

**GRADUATES FROM 2010** 





е	1.0%	Studying in the UK for a teaching qualification
f	2.0%	Undertaking other further study or training in the UK C Sharp Programming Language ACA
g	0.1%	Undertaking other further study or training overseas
h	14.2%	Believed to be unemployed
i	2.1%	Not available for employment

### **Disciplines included**

**5.6%** Other

ARTIFICIAL INTELLIGENCE DATA MANAGEMENT ARTIFICIAL INTELLIGENCE NOT ELSEWHERE DATABASES CLASSIFIED AUTOMATED REASONING COGNITIVE MODELLING COMPUTATIONAL SCIENCE FOUNDATIONS COMPUTER ARCHITECTURES COMPUTER ARCHITECTURES & OPERATING SYSTEMS COMPUTER SCIENCE COMPLITER VISION COMPUTING SCIENCE NOT ELSEWHERE CLASSIFIED OPERATING SYSTEMS

DECLARATIVE PROGRAMMING HUMAN-COMPUTER INTERACTION INFORMATION MODELLING INFORMATION SYSTEMS KNOWLEDGE REPRESENTATION MACHINE LEARNING MULTI-MEDIA COMPUTING SCIENCE NETWORKS AND COMMUNICATIONS NEURAL COMPUTING OBJECT ORIENTED PROGRAMMING

PROCEDURAL PROGRAMMING **PROGRAMMING** SOFTWARE DESIGN SOFTWARE ENGINEERING SOFTWARE ENGINEERING NOT ELSEWHERE CLASSIFIED SPEECH AND NATURAL LANGUAGE PROCESSING SYSTEMS ANALYSIS AND DESIGN SYSTEMS ANALYSIS AND DESIGN NOT FLSEWHERE CLASSIFIED SYSTEMS AUDITING SYSTEMS DESIGN METHODOLOGIES

# Computer science and IT

**GRADUATES FROM 2010** 

	1020 5050 6065	Female Male Total	PAB	D <sub>E</sub>
A	2.8%	Marketing, Sales and Advertising Professionals Online Marketing Executive, a small marketing firm Sales Executive, online services firm		G
В	8.0%	Commercial, Industrial and Public Sector Managers Civil Servant, GCHQ Deputy Information Manager, NHS		
С	0.1%	Scientific Research, Analysis & K Development Professionals		
D	1.6%	Engineering Professionals Graduate System Engineer, BAE Systems Systems Engineer, Tata Steel	Н	
Е	0.2%	Health Professionals and Associate Professionals		
F	1.8%	Education Professionals ICT Lecturer, Further education		
G	4.9%	Business and Financial Professionals and Asso Business Analyst, Credit Suisse Forensic Examiner, Ernst and Young Junior Pricing Analyst, Lloyds TSB Banking Group	ciate Professionals	
Н	44.2%	Information Technology Professionals IT Engineer, Airbus Java Programmer, system supplier to trading companies Software Development Engineer, Microsoft Web Developer, Self employed Technical Services Associate, Google UK Ltd Security Analyst, Qinetiq IT Consultant, Detica BAE Systems Software Engineer, Accenture Application Support & Development Analyst, BSkyB Data Centre Planner, Unilever		
I	6.1%	Arts, Design, Culture and Sports Professionals Graphic Designer, a laboratory 3D Web Designer, a Higher Education Institution Freelance Media Designer		
J	0.1%	Legal Professionals		
K	0.6%	Social & Welfare Professionals Aid Worker, Red Cross	Further breakdown	
L	2.2%	Other Professionals, Associate Professional and Technical Occupations Army Officer Cadet, British Army Web Editor & Author, academic journal	Information technology professionals  SOFTWARE DESIGNERS AND ENGINEERS  COMPUTER ANALYSTS AND PROGRAMMERS	14.4% 7.4%
М	1.3%	Numerical Clerks and Cashiers	WEB DEVELOPERS AND PRODUCERS	5.8%
N	4.6%	Other Clerical and Secretarial Occupations	IT USER SUPPORT TECHNICIANS (HELP DESK SUPPORT)	5.0%
•		Multi-media Production Assistant, a university	IT CONSULTANTS AND PLANNERS	3.1%
0	12.9%	Retail, Catering, Waiting and Bar Staff	NETWORK/SYSTEMS DESIGNERS AND ENGINEERS	3.0%
Р	8.5%	Other Occupations	SOFTWARE PROFESSIONALS	2.6%
•	2.070	Ministry Apprentice, Evangelical Church	IT OPERATIONS TECHNICIANS (NETWORK SUPPORT)	2.6%
		Police Officer, Strathclyde Police	OTHERS IN COMPUTING AND IT	0.3%
Q	0.2%	Unknown Occupations		

www.prospects.ac.uk/links/wdgd



# **Engineering and building management**

This section covers four degree subjects which are closely linked, and graduates from these disciplines often work together professionally. The engineering and building management sectors are starting to see the green shoots of recovery and the picture is more positive this year than last, in terms of employment levels and the number of predicted vacancies for graduates in these sectors. The Association of Graduate Recruiters (AGR) Graduate Recruitment Survey Summer Review 2011 for example forecasts that in the engineering or industrial sectors there will be a 46.5% increase in vacancies from 2009-2010 to 2010-2011¹. Construction Skills forecasts that from 2011 to 2015 the construction workforce is predicted to increase by nearly 8%².

The construction and engineering sectors are considered crucial to UK economic recovery. In 2010 the UK engineering sector made up nearly a fifth of the UK economy (19.6% of GDP) and employed over 4.5 million people<sup>3</sup>.

#### **Destinations**

According to figures from the Destinations of Leavers from Higher Education (DLHE) survey, employment rates six months after graduation in 2010 for architecture and building, civil engineering and mechanical engineering graduates were higher than the average for all first degree disciplines (see Table 1). Unemployment has fallen for all four of the engineering and building subjects covered here. Amongst architecture and building graduates, 9.5% of 2010 graduates were unemployed six months after graduation, compared with 10.9% from 2009. Similarly, the unemployment rate fell from 11.9% to 11.4% for civil engineering graduates, from 13.3% to 11.2% for electrical and electronic engineering graduates, and from 11.8% to 9.3% for mechanical engineering graduates. However, the level of unemployment is still higher than for all first degree subjects, which has seen unemployment decrease from 8.9% in 2009 to 8.5% in 2010.

It is forecast that due to an ageing workforce, significant numbers of staff will be needed in the engineering and construction sectors to replace those who leave their jobs because of retirement or other reasons. The majority of job opportunities in the medium term will come from meeting replacement demand rather than from any growth or expansion<sup>4</sup>. This is in addition to new jobs being created.

The sector is taking steps to encourage women into engineering and building management careers, but at the moment the UK has the lowest proportion of female engineering professionals in the EU, at only 8.7%<sup>5</sup>.

### Types of Work

The types of work entered by engineering and building management graduates are clustered around the career areas directly relating to their degree subjects. For example, 54.6% of civil engineering and 59.4% of mechanical engineering graduates from 2010 working in the UK entered careers as engineering professionals. The majority of employed electronic and electrical engineering graduates entered one of two careers: 30.9% as professional engineers, and 18.3% becoming IT professionals. Employment in the 'other professional, associate professional and technical occupations', which includes architects, building surveyors and town planners, was the option for 48.1% of architecture and building graduates.

Whilst engineers may be employed across virtually all sectors as their skills are well regarded, a report by Engineering UK shows the top employer destination for those graduating with a first degree in engineering and technology subject areas in 2009 was the manufacturing sector. This is followed by professional, scientific and technical activities companies<sup>6</sup>.

Engineering is also important to the growth of the low carbon economy. The Department for Energy and Climate Change estimates that the renewable energy sector alone could create 500,000 new jobs by 2020<sup>7</sup>.

### **Graduate Salaries**

According to the DLHE survey of 2010 graduates, six months after graduation, the average salaries for full time, first degree building and engineering graduates entering full-time employment in the UK were above the average for all first degree graduates (£19,794). Graduates who studied civil engineering, mechanical engineering, and electrical and electronic engineering earned on average, £22,819, £23,993 and £21,852 respectively, whilst building graduates earned on average £20,527

There are though regional variations in salary. For example, salaries for electrical and electronic engineering range from an average of £18,800 in Humber to an average of £24,500 in Scotland. For civil engineering the range is from £19,000 in Northern Ireland to £25,600 in London, whereas for mechanical engineering it varies from £19,700 in the North East to £26,500 in Scotland.

#### References

- AGR Graduate Recruitment Survey 2011: Summer Review, Association of Graduate Recruiters, June 2011
- Construction Skills Strategy Plan 2011-2015, Construction Skills. www.cskills.org
- Engineering UK 2011, Engineering UK. http://www.engineeringuk.com/ \_db/ \_documents/6152\_EngUK11\_ES&C.pdf
- 4 -7. ibid

### **Further Reading**

AGCAS Options Series including:

- Architecture
- Building/construction Management
- Civil Engineering
- · Electrical/electronic Engineering
- · Landscape and garden design
- Mechanical Engineering

AGCAS Options Series are available online at www.prospects.ac.uk/ links/options

Detailed information about types of work, written by AGCAS higher education careers advisers can be accessed at www.prospects.ac.uk/ links/Occupations. Occupations especially relevant to engineering and building management graduates can be found under Engineering, Manufacturing and Production, Construction and Property and Environment.

The sector briefings for Construction, Energy and Utilities, Engineering and Manufacturing are available online at www.prospects.ac.uk/links/SectorBs.

### **Useful** websites

www.prospects.ac.uk – Careers related information specific to graduates.
www.cibse.org – Chartered Institution of Building Services Engineers
www.ciob.org.uk – Chartered Institute of Building
www.ice.org.uk – Institution of Civil Engineers
www.theiet.org.uk – Institution of Engineering and Technology
www.imeche.org – Institution of Mechanical Engineers
www.architecture.com – Royal Institute of British Architects
www.stemnet.org.uk – STEM Network
www.wisecampaign.org.uk – Women into Science, Engineering and
Construction

#### **Case Studies**

### Phil, Graduate electrical engineer

Phil graduated with a MEng from the University of Durham in 2007. He specialised in new and renewable energy and currently works as an electrical engineer at Arup.

During my fourth year at university, I saw an advert in a graduate recruitment magazine. I applied online through the company's website and subsequently had an interview later in the year, before I graduated. I was offered the position pending my overall degree result and in September 2007 I had a week-long graduate induction before starting with my group in Sheffield.

The subject of my degree was vital in securing my current role. The interview for the job consisted of electrical engineering exam-style questions, which I had to answer, explaining my thought process to the interviewers. Arup encourages chartership through the IET (Institution of Engineering and Technology) for their electrical engineers so studying on an IET-accredited course was very valuable.

I studied a general engineering course so I only use some of the technical content I learnt on a day to day basis. In particular, I use what I learnt from subjects such as energy generation/conversion, and energy delivery and network integration. My general engineering background has been helpful when understanding other engineering disciplines, such as mechanical and structural engineering. This especially helps when you need to coordinate an overall design. I also indirectly use the non-technical skills I developed at university, such as engineering design principles and management skills.

A typical day as an electrical engineer might include attending a design team meeting with architects and cost consultants, carrying out various calculations and simulations and going on-site to check construction progress. I also mark-up and review CAD drawings and contact manufacturers to discuss the use of their products within a particular project. I enjoy the variety of work and the people I interact with; in the past year, my work has included designing installations for ecclesiastic clients in the north of England, a hotel complex in Italy and also for industrial clients in the Middle East. I also enjoy the types of tasks I do, from high voltage distribution networks to the lightning protection of structures.

Working in the 'built environment' can be challenging as it means that every project has unique problems, which often require lateral thinking to solve. This becomes very demanding when cost-effective and sustainable solutions to these problems must be found within a restricted timeframe. This can be further complicated when working on international projects with different environmental factors and engineering standards to here in the UK.

I would advise any other electrical engineering graduate to gain good work experience. This can be almost as important as the degree itself. I think that my summer jobs at two engineering firms not only helped me through my interview but also gave me a better understanding of the industry.

### Paul, Building control surveyor

Paul studied a RICS-accredited BSc (Hons) in Building Surveying at Sheffield Hallam University and is currently an assistant project manager.

I started job hunting at the start of my final year, taking full advantage of employee presentations at university, career fairs and open evenings at the big companies. I applied for a lot of graduate schemes, getting to the final stages with some of the big companies but was unsuccessful. As the months progressed, I decided to make a different plan and started writing to the small and medium companies who weren't advertising. Out of the hundreds of letters I sent the response rate was probably about 2-3%, despite finding a named contact to write to. It paid off in the end and after a few interviews I decided to take a job with a building inspection company.

Without my degree I wouldn't have secured the job. Some modules have proved to be more useful than others, but overall it has given me a good grounding to build upon in my career.

It's hard not to use the standard cliché 'no two days are ever the same', but nothing else sums it up better. Some days I'll be in the office doing anything from replying to water authorities, consulting with fire authorities, checking plans, writing up my APC diary or responding to emails. Then other days I'll be out on-site, inspecting foundations for a small, one-storey extension, completing a final certificate for a 160-bedroom hotel or attending a project team meeting. I've been in this job for just under six months now and my first ambition is to complete the Assessment of Professional Competency (APC). Although this can theoretically be achieved in 24 months, the first time pass rate is low, so realistically I think I'll be going for my assessment after 36 months.

Getting to grips with all the building regulations has to be the most challenging part of my job. No doubt when I get to know them back to front they'll change again. Gaining the respect of more experienced builders can be challenging at times; they don't take too kindly to a 22-year-old telling them that something they've done isn't right.

Building control is a changing sector, with the building regulations updated regularly and new legislation coming in frequently, I expect to be kept on my toes during my career. I've also heard of people emigrating to work around the world. Once I'm chartered with RICS, I would love to work in Australia for a few years.

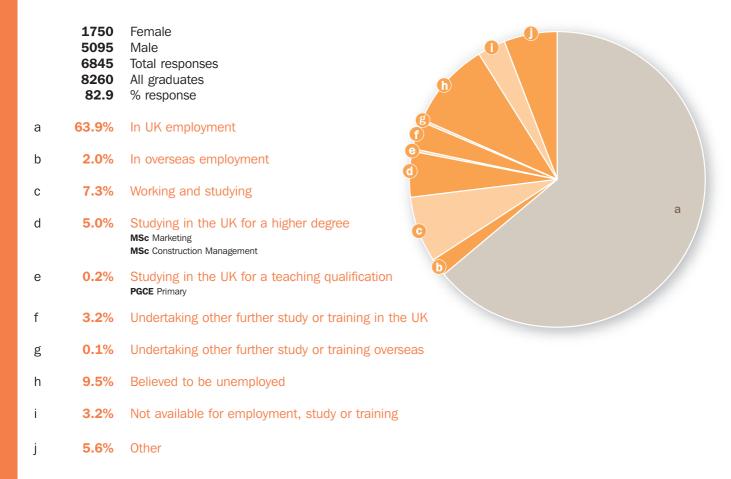
Table 1. Destinations of first degree engineering and building graduates from 2010, six months after graduation

Source: DLHE 2009/10	Numbers graduating (survey respondents)	Entering employment	Entering further study/training	Working and studying	Unemployed at time of survey	Other
Architecture and Building	6845	65.9%	8.5%	7.3%	9.5%	8.8%
Civil Engineering	2185	62.6%	12.5%	6.4%	11.4%	7.1%
Electrical and Electronic Engineering	2150	64.1%	12.0%	5.5%	11.2%	7.2%
Mechanical Engineering	2470	64.8%	12.9%	5.5%	9.3%	7.6%
All subjects	233865	62.2%	13.5%	7.6%	8.5%	8.3%

# Architecture and building

**Survey response** 

**GRADUATES FROM 2010** 



### **Disciplines included**

ARCHITECTURAL DESIGN THEORY

ARCHITECTURAL TECHNOLOGY

ARCHITECTURE, BUILDING AND PLANNING NOT

ELSEWHERE CLASSIFIED

BUILDING SURVEYING

BUILDING TECHNOLOGY

CONSERVATION OF BUILDINGS

CONSTRUCTION MANAGEMENT

HOUSING
INTERIOR ARCHITECTURE
LANDSCAPE ARCHITECTURE
LANDSCAPE DESIGN
LANDSCAPE STUDIES
OTHERS IN ARCHITECTURE, BUILDING AND PLANNING
PLANNING (URBAN, RURAL AND REGIONAL)

PLANNING STUDIES

QUANTITY SURVEYING
REGIONAL PLANNING
RURAL PLANNING
TRANSPORT PLANNING
URBAN PLANNING
URBAN AND RURAL PLANNING
URBAN STUDIES

# Architecture and building

GRADUATES FROM 2010

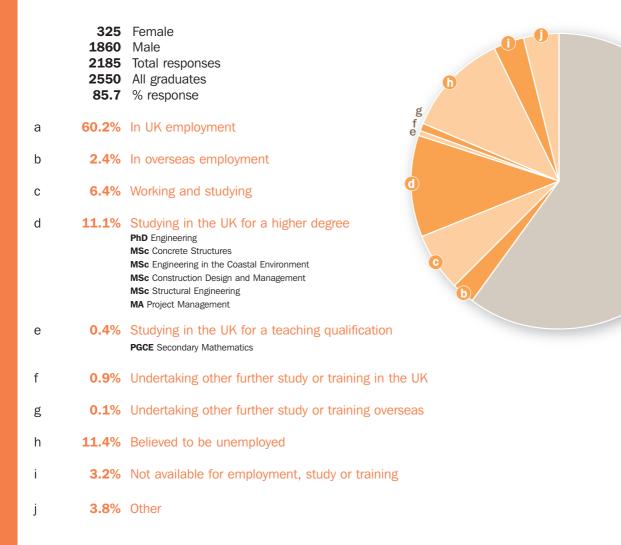
	1275 3735 5010	Female Male Total	POA	
Α	3.4%	Marketing, Sales and Advertising Professionals Marketing Manager, a clothing store		C
В	14.4%	Commercial, Industrial and Public Sector Managers Office Manager, a marketing company Assistant Project Manager, Transport for London Commercial Graduate, Scottish Water		
С	0.1%	Scientific Research, Analysis & Development Professionals		
D	4.0%	Engineering Professionals Project Engineer, Housing Group		
Ε	0.1%	Health Professionals and Associate Professio	nals	
F	0.6%	Education Professionals	L	
G	3.7%	Business and Financial Professionals and Associate Professionals Trainee Accountant, an accountancy firm Project Management Office Analyst, Accenture Graduate Associate, Deloitte		
Н	0.6%	Information Technology Professionals		
I	1.6%	Arts, Design, Culture and Sports Professional 3D Modeller, a film company Interior Designer, a design company	s	
J	0.1%	Legal Professionals		
K	1.7%	Social & Welfare Professionals Youth Worker, a church		
L	48.1%	Other Professionals, Associate Professional a Occupations Planning Officer, a city council Housing Officer, Housing Trust Architectural Assistant, an architectural firm Surveyor, a city council Architectural Assistant, Galliford Try Assistant Town Planner, a county council Architectural Assistant, Sheppard Robson Trainee Building Surveyor, Amey	and Technical	
M	0.7%	Numerical Clerks and Cashiers Bank Clerk, HSBC	Further breakdown Other Professionals, Associate Profession	nal
Ν	3.5%	Other Clerical and Secretarial Occupations	and Technical Occupations	
0	9.3%	Retail, Catering, Waiting and Bar Staff	QUANTITY SURVEYORS	15.5%
		Customer Service Assistant, Comet	ARCHITECTURAL TECHNICIANS, ASSISTANTS BUILDING SURVEYORS	11.7% 5.7%
Р	7.9%	Other Occupations Security Guard, Marks & Spencer	ARCHITECTS	5.4%
		Chef, a pub/restaurant	GENERAL PRACTICE SURVEYORS	3.4%
Q	0.2%	Unknown Occupations	CHARTERED SURVEYORS (NOT QUANTITY SURVEYORS)	1.2%
-			TOWN PLANNERS	1.2%
			LANDSCAPE ARCHITECTS	0.9%
			PLUI DING AND CIVIL ENGINEEDING TECHNICIANS	0.79/

OTHER PROFESSIONALS AND ASSOCIATE PROFESSIONALS 2.4%

### **Survey response**

# Civil engineering

**GRADUATES FROM 2010** 



### **Disciplines included**

CIVIL ENGINEERING NOT ELSEWHERE CLASSIFIED
COASTAL DECAY
ENERGY RESOURCES
ENGINEERING SURVEYING
ENVIRONMENTAL ENGINEERING

ENVIRONMENTAL IMPACT ASSESSMENT
GENERAL PRACTICE SURVEYING
GEOTECHNICAL ENGINEERING
PERMANENT WAY ENGINEERING
STRUCTURAL ENGINEERING

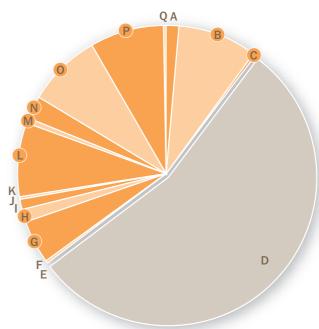
SURVEYING SCIENCE
TRANSPORT ENGINEERING
URBAN STUDIES

# Type of work for those in employment

# Civil engineering

GRADUATES FROM 2010

	235 1275 1510	Female Male Total
Α	1.4%	Marketing, Sales and Advertising Professionals
В	8.9%	Commercial, Industrial and Public Sector Managers Trainee Building Site Manager, a private construction company
С	0.1%	Scientific Research, Analysis & Development Professionals
D	54.6%	Engineering Professionals Graduate Project Manager, BAE Systems Information Management Engineer, Shell Graduate Engineer, Kier Civil Engineer, Atkins Aeronautical Engineer, Rolls Royce Civil Engineer, Amey Assistant Highway Engineer, a county council Graduate Civil Engineer, Balfour Beatty Design Engineer, Siemens
Ε	0.0%	Health Professionals and Associate Professionals
F	0.4%	Education Professionals  Maths Teacher, a further education college  Teacher of English as a Foreign Language, Thailand
G	4.6%	Business and Financial Professionals and Associate Professionals Auditor, Pricewaterhouse Coopers Strategy Consultancy Analyst, Deloitte Tax Analyst, RSM Tenon
Н	1.6%	Information Technology Professionals Service Delivery Manager, Logica
I	1.0%	Arts, Design, Culture and Sports Professionals
J	0.0%	Legal Professionals
K	0.3%	Social & Welfare Professionals
L	7.9%	Other Professionals, Associate Professional and Technical Occupations
М	0.7%	Numerical Clerks and Cashiers
N	2.6%	Other Clerical and Secretarial Occupations
0	8.1%	Retail, Catering, Waiting and Bar Staff Shop Assistant, Sainsbury's Waiter, Pizza Express
Р	8.0%	Other Occupations
Q	0.1%	Unknown Occupations



### **Further breakdown**

Engineering Professionals

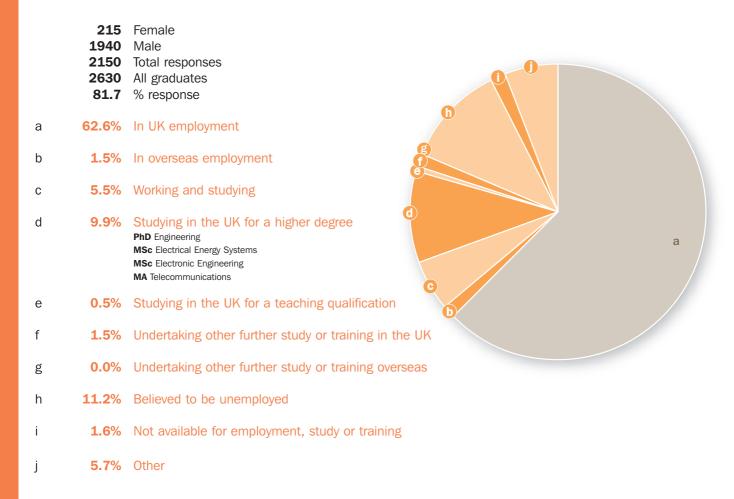
CIVIL ENGINEERS	36.6%	
CONSTRUCTION ENGINEERS	6.2%	
ENGINEERING PROFESSIONALS NOT ELSEWHERE CLASSIFIED	4.5%	
DESIGN AND DEVELOPMENT ENGINEERS	2.8%	
MECHANICAL ENGINEERS	2.7%	
WATER, SANITATION, DRAINAGE AND PUBLIC HEALTH ENGINEERS	0.5%	
OTHER ENGINEERING PROFESSIONALS	1.3%	

www.prospects.ac.uk/links/wdgd

# **Electrical & electronic engineering**

**Survey response** 

**GRADUATES FROM 2010** 



### **Disciplines included**

ANALOGUE CIRCUIT ENGINEERING

BIOENGINEERING

BROADCAST ENGINEERING

COMMUNICATIONS ENGINEERING

CONTROL BY LIGHT SYSTEMS

CONTROL SYSTEMS

CYBERNETICS

DIGITAL CIRCUIT ENGINEERING ELECTRICAL ENGINEERING

ELECTRICAL POWER

ELECTRICAL POWER DISTRIBUTION

ELECTRICAL POWER GENERATION

ELECTRONIC AND ELECTRICAL ENGINEERING

ELECTRONIC ENGINEERING

INSTRUMENTATION CONTROL

INTEGRATED CIRCUIT DESIGN

MICROELECTRONIC ENGINEERING
MICROWAVE ENGINEERING

OPTOELECTRONIC ENGINEERING

ROBOTIC

ROBOTICS AND CYBERNETICS

SATELLITE ENGINEERING

SYSTEMS ENGINEERING

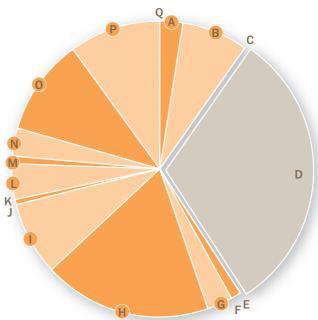
TELECOMMUNICATIONS ENGINEERING

VIRTUAL REALITY ENGINEERING

# Electrical & electronic engineering

GRADUATES FROM 2010

	145 1350 1500	Female Male Total
A	2.7%	Marketing, Sales and Advertising Professionals
В	7.2%	Commercial, Industrial and Public Sector Managers Naval Officer, Royal Navy
С	0.1%	Scientific Research, Analysis & Development Professionals
D	30.9%	Engineering Professionals Graduate Engineer, Babcock Marine Power Systems Engineer, National Grid Weapons Engineer, Royal Navy Electronics Design, Dyson Engine Design & Release Engineer, Ford Internal Engineer, Schneider Electric Graduate Engineer, EDF Energy Control & Automation Engineer, BP
E	0.2%	Health Professionals and Associate Professionals
F	0.9%	Education Professionals
G	3.0%	Business and Financial Professionals and Associate Professionals Finance Graduate, Network Rail
Н	18.3%	Information Technology Professionals Software Developer, IBM
I	8.0%	Arts, Design, Culture and Sports Professionals Web Designer, a web design company
J	0.1%	Legal Professionals
K	0.5%	Social & Welfare Professionals
L	3.8%	Other Professionals, Associate Professional and Technical Occupations
M	0.8%	Numerical Clerks and Cashiers
N	3.3%	Other Clerical and Secretarial Occupations Call Centre Operator, British Gas
0	10.4%	Retail, Catering, Waiting and Bar Staff Sales Assistant, Blacks
Р	9.9%	Other Occupations Care Worker, Care UK
Q	0.1%	Unknown Occupations



### **Further breakdown**

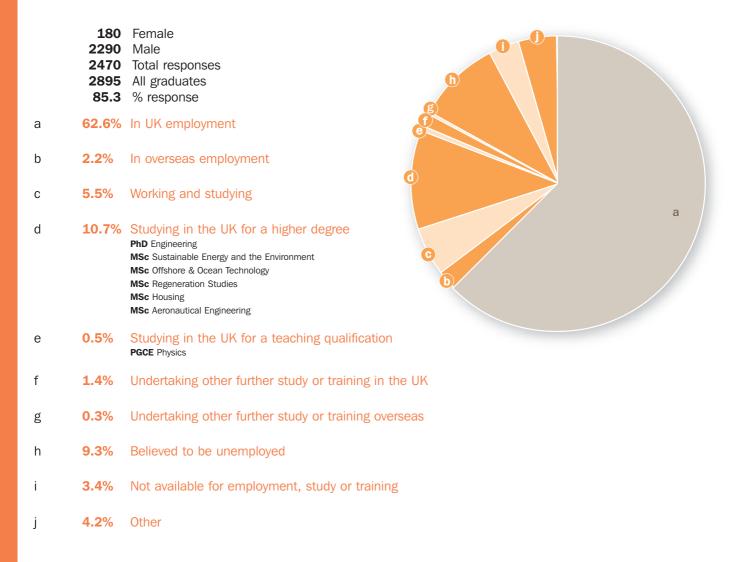
**Engineering Professionals** 

ELECTRICAL ENGINEERS	7.7%
ELECTRONIC ENGINEERS	7.2%
ENGINEERING PROFESSIONALS NOT	
ELSEWHERE CLASSIFIED	3.8%
DESIGN AND DEVELOPMENT ENGINEERS	3.6%
MECHANICAL ENGINEERS	2.8%
BROADCASTING ENGINEERS	1.1%
PRODUCTION AND PROCESS ENGINEERS	0.9%
ELECTRICITY GENERATION AND SUPPLY ENGINEERS	0.8%
OTHER ENGINEERING PROFESSIONALS	3.0%

# Mechanical engineering

**Survey response** 

**GRADUATES FROM 2010** 



### **Disciplines included**

ACOUSTICS

ACOUSTICS AND VIBRATION

AGRICULTURAL ENGINEERING

AGRICULTURAL MECHANICS

AUTOMOBILE ASSESSMENT

AUTOMOTIVE ENGINEERING

DYNAMICS

ELECTROMECHANICAL ENGINEERING
FARM ENGINEERING
FLUID POWER ENGINEERING
HEAT EXCHANGER TECHNOLOGY
MARINE ENGINEERING
MECHANISMS AND MACHINES
OFFSHORE ENGINEERING

RAIL VEHICLE ENGINEERING
ROAD VEHICLE ENGINEERING
SHIP PROPULSION ENGINEERING
THERMODYNAMICS
TURBINE TECHNOLOGY
VIBRATION

# Mechanical engineering

**GRADUATES FROM 2010** 

25.7%

7.0%

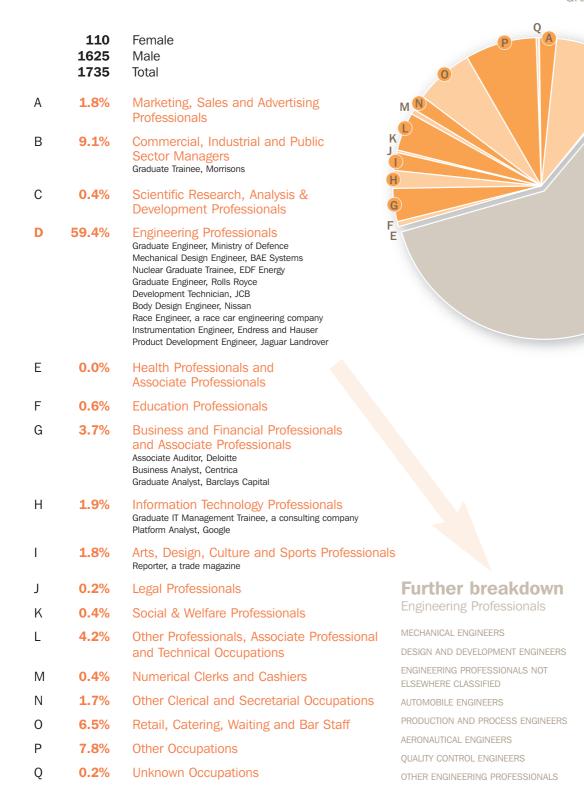
4.4%

2.5%

1.4%

1.1%

4.0%





Traditionally, graduates from these subjects have a lower than average employment rate six months after graduation and tend to have a higher than average representation in further study/training. This is largely explained by a drive to acquire more specialist qualifications which are necessary for certain careers such as law, social work, psychology and teaching. However, as with all the data in What Do Graduates Do?, it is important to bear in mind that figures collected six months after graduation only tell a partial story about career prospects.

#### Destinations and types of work

Table 1 shows the destinations of 2010 social science graduates six months after graduation.

Economics – 66.1% of economics graduates who finished their study in 2010 were either in employment or working and studying six months later. Amongst these graduates, there was a strong representation in numerical and financial occupations, with 46.1% working as business and financial professionals or associate professionals – up from 39.3% for 2009 economics graduates; perhaps reflecting a more buoyant labour market in this sector. This compares with 7.5% for all first degree graduates entering these roles. An above average percentage of economics graduates were also found to be working as commercial, industrial or public sector managers (11.2% compared with 8.8% for all first degree graduates).

Geography – Geographers demonstrated an above average participation (21.2%) in further study/training (as a sole activity), perhaps reflecting a desire to gain more specialist skills. Geography graduates who entered employment were relatively highly represented in the business and financial professions and associate professions (14.0%). They were also well-represented in the commercial, industrial and public sector managers category (11.5%), which includes positions in general graduate schemes, and in the marketing, sales and advertising professionals category (9.7%).

Law – A third of law graduates (33.9%) from 2010 chose further study/training as a sole activity compared with the overall graduate average of 13.5%, with many opting for vocational study in law, ie the Diploma in Law/Legal Practice and Bar Vocational Courses. In addition, 10.7% were engaged in work and study. Of those in employment in the UK, 14.4% entered legal professions including legal and paralegal occupations, 9.4% were in the commercial, industrial and public sector managers category with the same percentage (9.4%) working in the business and financial professionals or associate professionals category.

**Politics** – 60.4% of politics graduates were in employment or were working and studying six months after graduation. Of these graduates, 15.9% went into commercial, industrial and public sector management positions. A further 13.5% entered business and financial professions or associate professions. Over a fifth (21.1%) of politics graduates chose further study/training as a sole activity (compared with the overall graduate average of 13.5%).

Psychology – Psychology graduates had a strong representation in the other occupations category, with just under a quarter (24.8%) of graduates who were employed in the UK or working and studying entering these types of jobs. Examples of jobs in this category are nursing auxiliaries and assistants and educational assistants. This perhaps reflects the need for many psychology graduates to gain relevant experience prior to embarking on postgraduate psychology study. A further 14.5% of psychology graduates entered social and welfare related work, again, suggesting a desire to gain experience in this field prior to embarking on further training. In addition, 7.0% were employed as commercial,

industrial or public sector managers. Interestingly, the British Psychological Society (BPS) estimates that only 15-20% of psychology graduates actually end up working as professional psychologists<sup>1</sup>.

Sociology – As with psychology graduates, sociology graduates have a wide variety of occupational destinations. A relatively high proportion (20.9%) entered the other occupations category, which includes health care and educational assistants. A further 12.6% fell into social and welfare related work, which includes social care and community roles and, in particular, probation officers. In addition, 9.4% of graduates working in the UK were found to be in the commercial, industrial and public sector managers category.

#### **Salaries**

According to the Destinations of Leavers from Higher Education (DLHE) survey, the average salary for 2010 graduates who were in full-time employment in the UK six months following graduation was £19,794. Economics graduates commanded a well-above average salary, at £24,215 – the highest of the six social science subjects covered here. This is followed by politics (£19,317), human and social geography (£18,555), sociology (£17,001), psychology (£16,091), whilst law graduates typically earned between £16,000 and £19,000.

#### **Employment in graduate occupations**

The job classifications developed by Peter Elias and Kate Purcell in the Seven Years On report identify niche graduate occupations as a growing trend<sup>2</sup>. This expanding area includes many occupations that do not require graduate level qualifications, but contains within it specialist niches that do require degrees as an entry requirement. For 2010 graduates, over a fifth (23.0%) of those in employment in the UK went into these types of work. Social science graduates are well represented within this category, with almost a third of economics (32.4%) graduates, and 29.9% of law graduates entering niche graduate occupations. Almost a quarter (23.4%) of politics graduates and (22.9%) of geography graduates entered these occupations, although sociology and psychology graduates had lower numbers entering niche graduate occupations 19.3% and 16.2% respectively. For economics graduates, these include jobs in the finance industry and in particular, financial analysis; for law graduates, examples include legal executives and paralegal jobs, and for politics graduates, specialist management and finance jobs as well as personnel and recruitment consultants.

It should be noted that a significant number of graduates from some of these subjects were found in what could be considered sub-graduate employment such as clerical and secretarial or retail and bar staff occupations. Many graduates, especially those from non-vocational subjects, take transitional or stop-gap jobs before they find a job that more clearly utilises their graduate skills. Research into graduates' careers three years and seven years after graduation has found that many of these graduates will gradually move into 'graduate-level' occupations as they gain experience in the job market<sup>3</sup>.

#### References

- So you want to be a Psychologist? British Psychological Society.
   www.bps.org.uk
- Seven Years On: Graduate Careers in a Changing Labour Market, Kate Purcell and Peter Elias, June 2004.
   See www.hecsu.ac.uk/research\_reports.htm
- The Class of '99: A study of the early labour market experiences of recent graduates, Peter Ellias, Kate Purcell, Rhys Davies and Nick Wilton, October 2005. See www2.warwick.ac.uk/fac/soc/ier/research/ class99/

#### Further reading

AGCAS Options Series are available online at www.prospects.ac.uk/links/options

- Economics
- Geography
- Law
- Politics
- Psychology
- Sociology

Detailed information about types of work, written by AGCAS higher education careers advisers, can be accessed at www.prospects.ac.uk/ links/Occupations. Occupations especially relevant to social sciences graduates can be found under Administration, Education, Teaching and Lecturing, Natural Resources and the Environment, and Counselling, Social and Guidance Services.

ACCAS publications are also available in your local higher education careers service, or from Graduate Prospects, tel: 0161 277 5274.

- Careers in Law, Research and Policy Planning Unit, Law Society. www.lawsoc.org.uk
- What can I do with a Social Sciences degree? Trotman.
- What to do with your psychology degree, Matthew McDonald, McGraw-Hill Publishing Group.
- · What can I do with a Law degree? Trotman.
- · Careers using Geography, Kogan Page.

#### **Useful websites**

www.prospects.ac.uk - for a wealth of careers-related information specific to graduates

www.britsoc.co.uk - British Sociological Association

www.bized.co.uk/ - Biz/ed

www.esrc.ac.uk - Economic and Social Research Council

www.lawsociety.org.uk - The Law Society

www.pnarchive.org/ - The Higher Education Academy Psychology Network www.intute.ac.uk/socialsciences - Intute. Social sciences information

### Case studies

### Hannah, Graduate projects officer

BSocSci Politics and International Relations

I work as a graduate projects officer at The Co-operative Group where I am currently completing a graduate training scheme. I found out about

the scheme while working part-time for The Co-operative Financial Services during my studies.

One of the most appealing aspects of the scheme is the diversity of the project placements on offer. The organisation primarily looks for leadership qualities, shared values and transferable skills in their applicants, so your degree subject does not really have an impact on your application.

I am nearing the end of my first four-month project, where I have been working for the Co-op's membership department in the UK while seconded to their European head office in Brussels. My project is mostly centred on international co-operative members' preparations for the upcoming International Year of Co-operatives 2012.

My work in communications involves contacting and updating members, designing workshops to aid the development of their 2012 strategies, producing a newsletter and updating the website of an international consumer co-operative organisation. The high level of responsibility has been amazing and I feel a great sense of achievement in completing the objectives I have been set. After only one project I feel I have learnt so much and look forward to my next challenge.

The pace and work involved in the four month projects can be quite a challenge. Moving into a new business area means that you need to understand what that area does quickly before dealing with the set objectives. Also you have to frequently adapt to a new team with different working practices and cultures, while getting straight into the task at hand. I hope, through the placements in different areas of the business, to gain as much experience as possible and to find an area I am most suited to.

The Co-operative's diversity is unparalleled and I enjoy sampling the range of roles within it and find the different projects refreshing and exciting. I also like the knowledge that a new project is round the corner and feel proud to say that I work for an organisation that doesn't compromise its ethics for the sake of profit.

My advice to recent graduates would be to do as much as you can to make yourself stand out, voluntary work, university societies and work experience will go a long way to achieving that. Make sure you present your skills well on your application, showing how they will benefit an employer and ask your university careers advisers for help with CVs and applications.

Table 1. Destinations of first degree social science graduates from 2010, six months after graduation

Source: DLHE 2009/10	Numbers graduating (survey respondents)	Entering employment	Entering further study/training	Working and studying	Unemployed at time of survey	Other
Economics	3645	54.4%	15.8%	11.7%	9.5%	4.1%
Geography	2100	56.8%	21.2%	6.6%	8.0%	3.0%
Law	10190	39.8%	33.9%	10.7%	6.8%	5.3%
Politics	3875	53.3%	21.1%	7.1%	8.9%	5.2%
Psychology	9700	59.0%	14.6%	9.6%	7.9%	4.7%
Sociology	4745	65.0%	11.8%	6.4%	9.3%	4.2%
All subjects	233865	62.2%	13.5%	7.6%	8.5%	8.3%

### **Survey response**

# **Economics**

**GRADUATES FROM 2010** 

26 36 44	615 645	Total Responses All graduates
a <b>51</b> .	.5%	In UK employment
b 2.	.9%	In overseas employment
c <b>11</b> .	<b>.7</b> %	Working and studying d
d <b>11</b> .	.9%	Studying in the UK for a higher degree PhD Development Economics MSc Investment Management MSc Business Economics MA Contemporary European Studies MA Economics  C
e <b>0.</b>	.5%	Studying in the UK for a teaching qualification PGCE Social Sciences PGCE Information & Communication Technology
f 2.	.8%	Undertaking other further study or training in the UK Graduate Diploma in Law Adult Nursing Diploma
g <b>0.</b>	.6%	Undertaking other further study or training overseas
h 9.	.5%	Believed to be unemployed
i 4.	.5%	Not available for employment, study or training
j <b>4.</b>	.1%	Other

# **Disciplines included**

AGRICULTURAL ECONOMICS
APPLIED ECONOMICS
CAPITALISM
COLLECTIVISM
ECONOMETRICS

ECONOMIC POLICY
ECONOMIC SYSTEMS
ECONOMICS NOT ELSEWHERE CLASSIFIED
FINANCIAL ECONOMICS
INTERNATIONAL ECONOMICS

KEYNESIANISM
MACROECONOMICS
MICROECONOMICS
MONETARISM
POLITICAL ECONOMICS

# **Economics**

GRADUATES FROM 2010

	695 1715 2410	Female Male Total	PA	
A	7.2%	Marketing, Sales and Advertising Professionals Media Planning Assistant, a publishing company Marketing Executive, a marketing company Account Executive, Leo Burnett Promotions Planner, Estee Lauder		C D E F
В	11.2%	Commercial, Industrial and Public Sector Managers Management Trainee, Enterprise Rent-A-Car Retail Manager, Lidl Investment Banker, Bank of America		
С	0.0%	Scientific Research, Analysis & Development Professionals		
D	0.9%	Engineering Professionals		
Е	0.2%	Health Professionals and Associate Professionals	G	
F	1.4%	Education Professionals Maths Teacher, Teach First English Teacher, in Spain Economics Teacher, a private school		
G	46.1%	Business and Financial Professionals and Asso Management Consultant, Accenture Economist, Ministry of Defence; HM Treasury; HMRC; Margin Manager, Deutsche Bank MI Analyst, Santander Audit Associate, Deloitte Financial Analyst, Bloomberg; Credit Suisse; HSBC; Accountant, Bank of New York Trader, Citigroup Credit Risk Analyst, Goldman Sachs Tax Technician, Mazars Recruitment Consultant, Hays		
Н	1.9%	Information Technology Professionals	Further breakdown  Business and Financial Professionals an	d Associate
I	1.2%	Arts, Design, Culture and Sports Professionals Sports Coach, a sports centre Production Assistant, a media production company		8.5%
J	0.3%	Legal Professionals	CHARTERED ACCOUNTANTS	6.4%
K	0.9%	Social & Welfare Professionals	FINANCE AND INVESTMENT ANALYSTS/ADVISERS	3.2%
L	2.1%	Other Professionals, Associate Professional	BUSINESS ANALYSTS  EXAMINERS/AUDITORS	2.8%
		and Technical Occupations	ECONOMISTS	2.2%
		Economic Strategy Officer, Local Government Parliamentary Assistant, European Union	CHARTERED AND CERTIFIED ACCOUNTANTS	2.2%
М	4.5%	Researcher, The Cabinet Office  Numerical Clerks and Cashiers  Claims Loss Adjustment Adviser, Admiral Insurance	OTHER BUSINESS AND FINANCIAL PROFESSIONALS AND ASSOCIATE PROFESSIONALS	18.5%
N	5.6%	Other Clerical and Secretarial Occupations Charity Administrator, The Church of England Admin Officer, Local Government		
0	9.5%	Retail, Catering, Waiting and Bar Staff		
Р	6.7%	Other Occupations Soldier, HM Forces Chef, a café		
Q	0.4%	Unknown Occupations		

# Geography

**GRADUATES FROM 2010** 

945 2100 2470	Female Male Total responses All graduates % response
a <b>53.5</b> %	In UK employment
b <b>3.3</b> %	In overseas employment
c <b>6.6</b> %	Working and studying
d <b>13.7%</b>	Studying in the UK for a higher degree MSc Planning MSc Urban Regeneration MSc Environmental Technology MSc GIS and Environmental Modelling MSc Forensic and Crime Scene Investigation MSc Transport and Planning MA Real Estate Management MA Human Resource Management
e <b>3.9</b> %	Studying in the UK for a teaching qualification PGCE Secondary Geography PGCE Secondary Maths PGCE Primary
f <b>3.3</b> %	Undertaking other further study or training in the UK Graduate Diploma in Law GIS: Geographical Information Science
g <b>0.3</b> %	Undertaking other further study or training overseas
h <b>8.0</b> %	Believed to be unemployed

4.5% Not available for employment, study or training

# **Disciplines included**

**3.0%** Other

AGRICULTURAL GEOGRAPHY
CULTURAL GEOGRAPHY
ECONOMIC GEOGRAPHY
HISTORICAL GEOGRAPHY
HUMAN AND SOCIAL GEOGRAPHY
HUMAN AND SOCIAL GEOGRAPHY BY AREA
HUMAN AND SOCIAL GEOGRAPHY BY TOPIC

HUMAN AND SOCIAL GEOGRAPHY NOT ELSEWHERE CLASSIFIED

HUMAN AND SOCIAL GEOGRAPHY OF AFRICA

HUMAN AND SOCIAL GEOGRAPHY OF ARCTIC/ANTARCTIC

HUMAN AND SOCIAL GEOGRAPHY OF ASIA HUMAN AND SOCIAL GEOGRAPHY OF AUSTRALASIA HUMAN AND SOCIAL GEOGRAPHY OF EUROPE

HUMAN AND SOCIAL GEOGRAPHY OF THE AMERICAS

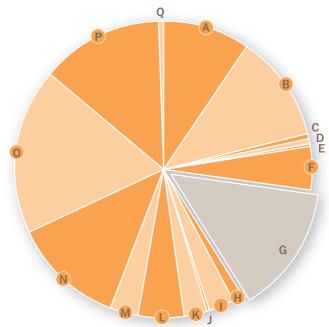
POLITICAL GEOGRAPHY
TRANSPORT GEOGRAPHY
URBAN GEOGRAPHY

# Type of work for those in employment

# Geography

GRADUATES FROM 2010

	735 595 1330	Female Male Total
A	9.7%	Marketing, Sales and Advertising Professionals Account Executive, a digital marketing and integrated communications agency Strategy Assistant, a marketing company Marketing Co-ordinator, Chanel Events Co-ordinator, Ramada Jarvis Hotel
В	11.5%	Commercial, Industrial and Public Sector Managers Management Trainee, Royal Mail; Centrica
С	0.4%	Scientific Research, Analysis & Development Professionals
D	0.7%	Engineering Professionals
Ε	0.2%	Health Professionals and Associate Professionals
F	4.8%	Education Professionals Outdoor Education Assistant, an education centre Geography Tutor, a private agency
G	14.0%	Business and Financial Professionals and Associate Professionals Strategy Analyst, Accenture Assurance Associate, PricewaterhouseCoopers Associate Auditor, National Audit Office
Н	1.1%	Information Technology Professionals
I	2.6%	Arts, Design, Culture and Sports Professionals Trainee Producer, a film production company Ski Instructor, a ski resort Musician, a production company Studio Co-ordinator, a media company
J	0.3%	Legal Professionals Environmental Law Paralegal, an environmental law firm
K	2.5%	Social & Welfare Professionals Strategic Housing Administrator, Local Government
L	5.2%	Other Professionals, Associate Professional and Technical Occupations Policy Adviser, DEFRA Research Fellow, a university Environmental Adviser, Groundwork UK Landscape Architect, a private company Museum Assistant, Local Government Conservation Officer, a conservation charity Land Surveyor, a construction consultancy Trainee Library Assistant, a gallery Assistant Surveyor, a land survey company
M	2.8%	Numerical Clerks and Cashiers
Ν	12.2%	Other Clerical and Secretarial Occupations
0	18.2%	Retail, Catering, Waiting and Bar Staff
Р	13.5%	Other Occupations Travel Consultant, STA Travel Officer Cadet, Ministry of Defence; British Army
Ο	0.3%	Unknown Occupations



### **Further breakdown**

Business and Financial Professionals and Associate Professionals

PERSONNEL AND RECRUITMENT CONSULTANTS/ADVISERS 2.6%
BUSINESS AND RELATED ASSOCIATE PROFESSIONALS
NOT ELSEWHERE CLASSIFIED 1.2%
FINANCIAL ANALYSTS 1.1%
CONFERENCE, EXHIBITION AND EVENTS
CO-ORDINATORS AND CONSULTANTS 0.9%
BUSINESS ANALYSTS 0.9%
ORGANISATION, METHODS AND BUSINESS
SYSTEMS ANALYSTS 0.9%
PERSONNEL OFFICERS 0.9%

OTHER BUSINESS AND FINANCIAL PROFESSIONALS

AND ASSOCIATE PROFESSIONALS

0.9% 0.9% 0.9% 0.9%



	3775 10190 12515	Female Male Total responses All graduates % response
а	38.4%	In UK employment
b	1.4%	In overseas employment
С	10.7%	Working and studying
d	6.4%	Studying in the UK for a higher degree PhD Law MSc Human Resource Management MA Medical Law & Ethics MA Social Work MA Law MA Advertising and Marketing LLM International Business Law LLM International Commercial Law LLM Media Law
е	0.5%	Studying in the UK for a teaching qualification PGCE Citizenship PGCE Secondary German
f	26.4%	Undertaking other further study or training in the UK Legal Practice Course Bar Professional Training Course ILEX
g	0.6%	Undertaking other further study or training overseas
h	6.8%	Believed to be unemployed
i	3.6%	Not available for employment, study or training
i	5.3%	Other

### **Disciplines included**

BUSINESS AND COMMERCIAL LAW

COMPARATIVE LAW

CONTRACT LAW

CRIMINAL LAW

ENGLISH LAW

EUROPEAN UNION LAW

JURISPRUDENCE

LAW

LAW BY AREA

LAW BY AREA NOT ELSEWHERE CLASSIFIED

LAW BY TOPI

LAW BY TOPIC NOT ELSEWHERE CLASSIFIED

LAW NOT ELSEWHERE CLASSIFIED

LEGAL PRACTICE

MEDICAL LAW

NORTHERN IRISH LAW

OTHERS IN LAW

PRIVATE LAW

PROPERTY LAW

PUBLIC INTERNATIONAL LAW

PUBLIC LAW

SCOTTISH LAW

TORTS

UK LEGAL SYSTEMS

WELSH LAW



	3300 1855 5155	Female Male Total	P	BCD
Α	4.5%	Marketing, Sales and Advertising Professionals Corporate Communications Assistant, Warner Brothers Marketing Executive, Thompson Reuters Marketing Assistant, a university		G G
В	9.4%	Commercial, Industrial and Public Sector Managers Trainee Manager, an estate agents Graduate Trainee, Boots; Lidl; Bank Manager, HSBC Hotel Manager, a hotel		
С	0.1%	Scientific Research, Analysis & Development Professionals		J
D	0.2%	Engineering Professionals		
Е	0.6%	Health Professionals and Associate Professionals	W C W	
F	1.7%	Education Professionals Assistant Director, Explore Learning English Teaching Assistant, an international school in China University Teacher, a university		
G	9.4%	Business and Financial Professionals and Associate Professionals Business Analyst, Goldman Sachs Finance Analyst, British Airways Management Consultant, Accenture Audit Assistant, KPMG Personnel Officer, Reckitt Benckiser		
Н	0.6%	Information Technology Professionals		
I	1.2%	Arts, Design, Culture and Sports Professional Production Assistant, a media production company	S	
J	14.4%	Legal Professionals Paralegal, a community legal advice centre Legal Executive, a law firm Legal Adviser, Citizen's Advice Bureau; DWF Trainee Solicitor, various law firms Legal Research Assistant, Law Commission		
K	3.9%	Social & Welfare Professionals Housing Officer, Housing Association Support Worker, Local Council		
L	2.1%	Other Professionals, Associate Professional and Technical Occupations International Relations Officer, a UK university Political Caseworker, an MP Public Advice Worker, Citizen's Advice Bureau	Further breakdown	
М	3.9%	Numerical Clerks and Cashiers Insurance Clerk, Aviva	Legal professionals	
	4 4 451	Mortgage Adviser, First Direct	LEGAL EXECUTIVES AND PARALEGALS	9.5%
N	14.4%	Other Clerical and Secretarial Occupations Justices' Law Clerk, Legal Services Commission	SOLICITORS  LEGAL ADVISERS IN NON-LAW FIRMS	2.0%
0	20.5%	Retail, Catering, Waiting and Bar Staff	LEGAL ASSOCIATE PROFESSIONALS	0.7%
Р	12.9%	Other Occupations	OTHER LEGAL PROFESSIONALS	1.1%
F	14.3/0	Army Officer Cadet, British Army		
Q	0.2%	Unknown Occupations		

### **Survey response**

# **Politics**

**GRADUATES FROM 2010** 

	2220 3875 4875	Female Male Total responses All graduates % response
а	50.0%	In UK employment
b	3.4%	In overseas employment
С	7.1%	Working and studying
d	14.9%	Studying in the UK for a higher degree MSc Economics, Politics and Public Administration MSc International Politics MA European Integration MA International Security MA Social and Political Thought MA Government and Public Policy MA Magazine Journalism MA Publishing
е	1.0%	Studying in the UK for a teaching qualification PGCE Secondary PGCE Primary
f	4.8%	Undertaking other further study or training in the UK Graduate Diploma in Law TEFL – Teaching English as a Foreign Language NCTJ (Journalism)
g	0.4%	Undertaking other further study or training overseas
h	8.9%	Believed to be unemployed
i	4.4%	Not available for employment, study or training
j	5.2%	Other

# **Disciplines included**

ANARCHISM
AUTOCRACY
COMMONWEALTH POLITICS
COMPARATIVE POLITICS
CONSERVATISM
DEMOCRACY
ENVIRONMENTALISM
EUROPEAN UNION POLITICS
FASCISM

INTERNATIONAL CONSTITUTIONAL STUDIES
INTERNATIONAL POLITICS
INTERNATIONAL RELATIONS
LIBERALISM
NATIONALISM
OLIGARCHY
PLUTOCRACY
POLITICAL SYSTEMS
POLITICAL THEORIES
POLITICS

POLITICS NOT ELSEWHERE CLASSIFIED

POLITICS OF A SPECIFIC COUNTRY/REGION

PUBLIC ADMINISTRATION

SOCIALISM

STRATEGIC STUDIES

UK CONSTITUTIONAL STUDIES

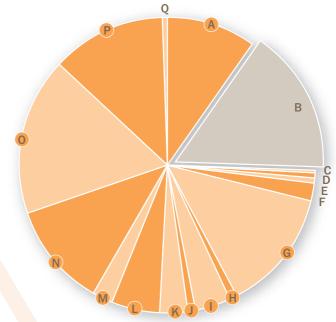
UK GOVERNMENT/PARLIAMENTARY STUDIES

WAR & PEACE STUDIES

**FEMINISM** 







### **Further breakdown**

Commercial, Industrial and Public Sector Managers

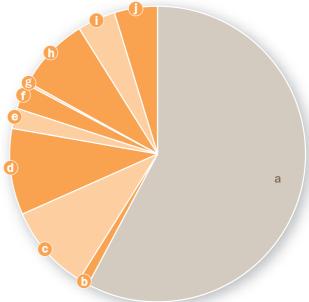
RETAIL AND WHOLESALE MANAGERS	1.4%	
SALES MANAGERS	0.9%	
CHARITY OFFICERS	0.7%	
ARMY OFFICERS	0.6%	
PUBLICANS AND MANAGERS OF LICENSED PREMISES	0.6%	
TRADE UNION OFFICERS	0.6%	
OTHER COMMERCIAL, INDUSTRIAL AND PUBLIC		
SECTOR MANAGERS	11.2%	

# **Psychology**

**GRADUATES FROM 2010** 

**8050** Female **1650** Male 9700 Total responses 11840 All graduates **81.9** % response **57.8%** In UK employment а b 1.2% In overseas employment 9.6% Working and studying 9.2% Studying in the UK for a higher degree d PhD Clinical Psychology PhD Psychology MSc Mental Health and Psychological Therapies MSc Psychology MSc Occupational Psychology MSc Cognitive Clinical Neuroscience MSc Health Psychology MSc Forensic Psychology MSc Sports Psychology MA Citizenship Identity and Human Rights MA Human Resource Management MA Publishing MRes Psychology **Graduate Certificate** Counselling **2.4%** Studying in the UK for a teaching qualification е **PGCE** Primary Education **PGCE** Secondary Psychology 2.8% Undertaking other further study or training in the UK NCTJ: Journalism Graduate Diploma in Law **0.2%** Undertaking other further study or training overseas g 7.9% Believed to be unemployed

4.1% Not available for employment, study or training



### **Disciplines included**

**4.7%** Other

İ

APPLIED PSYCHOLOGY
CLINICAL PSYCHOLOGY
COGNITIVE PSYCHOLOGY
DEVELOPMENTAL PSYCHOLOGY
EDUCATIONAL PSYCHOLOGY

EXPERIMENTAL PSYCHOLOGY
HEALTH PSYCHOLOGY
NEUROPSYCHOLOGY
OCCUPATIONAL PSYCHOLOGY
PSYCHOLOGY

PSYCHOLOGY NOT ELSEWHERE CLASSIFIED PSYCHOMETRICS SOCIAL PSYCHOLOGY



	5585 1070 6655	Female Male Total
Α	4.0%	Marketing, Sales and Advertising Professionals Marketing Executive, Kimberley Clark International Account Planner, an advertising agency
В	7.0%	Commercial, Industrial and Public Sector Managers Pharmacy Store Manager, Boots
С	0.3%	Scientific Research, Analysis & Development Professionals Research Assistant, NHS Research Scientist, Unilever
D	0.2%	Engineering Professionals
Е	2.7%	Health Professionals and Associate Professionals Clinical Psychologist, NHS Psychologist, a mental health charity Psychological Wellbeing Practitioner, NHS Forensic Psychologist, HM Prison Mental Health Worker, NHS
F	4.2%	Education Professionals Assistant Director, Explore Learning Education Support Worker, a charity
G	5.7%	Business and Financial Professionals and Associate Professionals Investment Banker, RBS Financial Analyst, Barclays
Н	0.6%	Information Technology Professionals Technology Consultant, IBM
I	1.4%	Arts, Design, Culture and Sports Professional Arts Consultant, an art gallery
J	0.2%	Legal Professionals
K	14.5%	Social & Welfare Professionals Support Worker, NHS Trust Youth Worker, Youth Justice Service Social Worker, a children's charity Welfare Officer, CSV Housing Officer, Local Council
L	3.1%	Other Professionals, Associate Professional and Technical Occupations Library Assistant, Local Council Benefit Adviser, Jobcentre Plus
М	2.3%	Numerical Clerks and Cashiers Finance Officer, Legal & General
N	10.0%	Other Clerical and Secretarial Occupations Administrator, RBS Office Support Assistant, Co-operative
0	18.5%	Retail, Catering, Waiting and Bar Staff
Р	24.8%	Other Occupations Gunner, Territorial Army

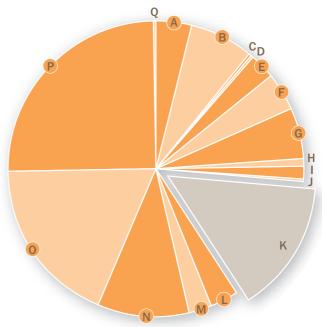
Nursery Nurse, a private nursery

**Unknown Occupations** 

Chef, a restaurant

Q

0.3%



### **Further breakdown**

Social & Welfare Professionals

EDUCATION/LEARNING SUPPORT WORKER	2.8%
PSYCHOLOGISTS	2.4%
COMMUNITY WORKERS	2.0%
HOUSING AND WELFARE OFFICERS	1.7%
SOCIAL WORKERS (MEDICAL, MENTAL HEALTH, REHAB)	1.2%
YOUTH WORKERS	1.0%
OTHER SOCIAL AND WELFARE PROFESSIONALS	3.5%



	1135 4745 6050	Female Male Total responses All graduates % response
а	63.8%	In UK employment
b	1.1%	In overseas employment
С	6.4%	Working and studying
d	6.2%	Studying in the UK for a higher degree PhD Sociology MSc Management MSc Finance and Accountancy MSc Public Management MA International Development MA Sociological Research MA International Politics and Human Relations
е	2.4%	Studying in the UK for a teaching qualification PGCE Primary PGCE Secondary, Religious Education PGCE Social Science
f	3.1%	Undertaking other further study or training in the UK Graduate Diploma in Law NCTJ (Journalism) Qualification in Careers Guidance: QCG
g	0.1%	Undertaking other further study or training overseas
h	9.3%	Believed to be unemployed
i	3.5%	Not available for employment, study or training
i	4.2%	Other

# **Disciplines included**

APPLIED SOCIOLOGY
DISABILITY IN SOCIETY
ETHNIC STUDIES
GENDER STUDIES
MEN'S STUDIES

POLITICAL SOCIOLOGY
RELIGION IN SOCIETY
SOCIAL HIERARCHY
SOCIAL THEORY
SOCIO-ECONOMICS

SOCIOLOGY
SOCIOLOGY NOT ELSEWHERE CLASSIFIED
SOCIOLOGY OF SCIENCE AND TECHNOLOGY
WOMEN'S STUDIES



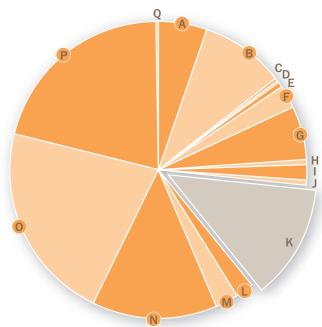
	2605 780 3385	Female Male Total
Α	5.3%	Marketing, Saless and Advertising Professionals Data Analyst, Ipsos MORI Advertising Project Manager, a digital media company Account Executive, an advertising agency Brand Ambassador, Sony Marketing Executive, a marketing company Events Manager, a leisure organisation
В	9.4%	Commercial, Industrial and Public Sector Managers Higher Executive Officer, Department for Education HR Manager, Sainsbury's
С	0.1%	Scientific Research, Analysis & Development Professionals
D	0.2%	Engineering Professionals
E	0.5%	Health Professionals and Associate Professionals
F	2.6%	Education Professionals
G	5.9%	Business and Financial Professionals and Associate Professionals  Management Consultant, Accenture Insurance Broker, Capita Business Analyst, Accenture Accountancy Associate, Ernst & Young
Н	0.5%	Information Technology Professionals Technology Consultant, Tesco
I	1.7%	Arts, Design, Culture and Sports Professionals Production Management Assistant, BBC Assistant Theatre Producer, a theatre company Service Manager, a leisure and fitness company
J	0.5%	Legal Professionals
K	12.6%	Social & Welfare Professionals Health Care Support Worker, NHS Learning Support Worker, Local Council Social Worker, a church organisation Housing Officer, Local Council Youth Worker, a charity Probation Officer, Probation Service
L	1.9%	Other Professionals, Associate Professional and Technical Occupations
M	2.5%	Numerical Clerks and Cashiers
N	13.5%	Other Clerical and Secretarial Occupations Library Assistant, Local Council Clerical Assistant, a housing company
0	21.6%	Retail, Catering, Waiting and Bar Staff
Р	20.9%	Other Occupations Detention Custody Officer, Serco Fire Fighter, London Fire Brigade

Health Care Assistant, NHS

**Unknown Occupations** 

Q

0.2%



### **Further breakdown**

Social & Welfare professionals

PROBATION OFFICERS	3.6%
HOUSING AND WELFARE OFFICERS	1.8%
EDUCATION/LEARNING SUPPORT WORKER	1.6%
COMMUNITY WORKERS	1.4%
YOUTH WORKERS	1.3%
SOCIAL WORKERS	1.0%
OTHER SOCIAL AND WELFARE PROFESSIONALS	2.0%



# Arts, creative arts and humanities

The number of students graduating from courses in arts, creative arts and humanities in 2010 showed a slight increase on the figures for 2009 with the exception of languages which declined by 2.8%. Considerable growth took place in the number of performing arts graduates, with 8.4% more than in 2009.

The proportion of graduates entering employment following graduation in 2009/10 increased across these subjects on last year. Slightly fewer graduates were combining working and studying, most commonly found in professions related to accountancy, finance, insurance and psychology, but, since the numbers entering these professions held steady in 2009/10, the decrease was most probably the result of fewer graduates generally going into further study and working part time to fund their programmes. Unemployment fell amongst graduates across all these courses and remains around the average of 8.5% for graduates from across all disciplines, with the exception of art and design (11.3%) and media studies (14.1%), which may reflect the difficulty of sourcing employment in areas like fine art, design and broadcasting, where considerable unpaid work experience is common for entry into these occupations.

#### **Destinations**

**Performing Arts** – The performing arts sector in the UK is buoyant with 5,480 businesses employing 75,000 people, although most work in small businesses of less than 10 employees. Of these only around 30% are actually performers with the rest finding employment as agents, administrators, theatre managers, producers, directors and technical staff (from lighting technicians to make up artists). The industry adds over £2.6 billion per year to the national economy and Arts Council England plays a major role in this sector investing £100 million per year in 230 theatre organisations and individuals. A new Creative Industries Council was created in March 2011 which will henceforth supervise this sector.

23.7% of graduates in performing arts were employed in art, design and culture occupations. This is a slight increase on 2009, suggesting more employment opportunities were available in fields related to their degree subject. A high proportion of performing arts graduates (11.6%) worked as education professionals, the same as history and English graduates combined. An even higher proportion (13.5%) went into marketing, management and business professions. Despite the uncertainties of many of the theatrical professions, their unemployment level was almost exactly the national average though this may have been compensated for by a fairly high level of employment in retail, catering and bar work six months after graduation (23%).

English – The 2010 cohort showed much more evidence of graduates going directly into work following graduation with a 3.7% increase on 2009 (to 55.6%) and 27.6% going on to some form of further study. Although over 30% were in numerical clerking, secretarial or retail, catering and bar work a significant number (22.9%) secured employment in business, marketing or management roles supplemented by 7.5% entering the field of education and 7.1% going in to art, design and culture occupations, which includes the media and journalism. This subject had the highest number going in to teacher training (5.2%) but that is still only one in every twenty graduates, illustrating that this is by no means the only option for English graduates.

**History** – Of all the disciplines reviewed in this section, history graduates have the highest proportion studying in the UK for a higher degree (13.2%), in part to meet the academic demands of careers in academia itself, as well as in work as archivists, librarians and museum curators. 9.9% secured employment as business and financial professionals and associate professionals and 17.8% entered professions in marketing, sales and advertising professions and commercial, industrial and public sector management (compared to the national average of 13.9%). This

indicates the diversity of roles undertaken on the basis of a history degree as well as the more obvious roles in art, design and culture (4.5%) and education professions (4.1%). These diverse roles have included army officers, commodities traders, parliamentary assistants and city councillors.

Media Studies – Graduates from this discipline were amongst those most likely to go straight into employment (67.1%). However, over a quarter of those were in retail and catering. This highlights some of the challenges involved in securing a career in the media and the need for early career planning and work experience. Nonetheless almost one in five (18.1%) did secure degree related employment in arts, design and culture occupations and many more became business, marketing and management professionals (21.7%).

Languages – These graduates had the highest rate of overseas employment (10.2%) as befits their enhanced language capacity and 36% went straight into business and finance, marketing and management occupations. Almost 28% went on to some form of further study in preparation for careers in journalism, management, translation, the media and teaching. Although the unemployment rate was close to the national average, far fewer language graduates ended up in retail and catering (16.1%). The success of languages graduates in obtaining a good level of employment may substantiate the assertion that graduate employers do set a premium on graduates with languages<sup>5</sup>.

Art and Design – Arts and design graduates had one of the highest employment rates of the disciplines reviewed in this section (67.2%) and above the average for all graduates in the 2009/10 cohort (62.2%). A third were employed as arts, design and culture professionals, 8.4% of whom were commercial artists, 3.3% clothing designers and 2.7% graphic artists and designers. Almost a quarter of the 2009/10 arts and design graduates were working as retail, catering and bar staff. A large number of the self-employed cohort are artists and designers, yet it often takes considerably longer than six months to launch a business, requiring a temporary job to provide support in the interim. Amongst graduates who were self employed in the UK six months after graduating, 13.9% were design graduates and 4.6% were fine art graduates.

#### **Salaries**

Average salaries for graduates working full time in the UK from these disciplines varied considerably from fine arts graduates earning £11,800 in the North East of England and £17,200 in London. Similar disparities were found amongst languages graduates earning £13,400 in Northern Ireland and £26,800 in London. The disparities reflect the type of work undertaken as well as regional variations and are given only as examples. The average salary across all academic disciplines was £19,794.

#### References

- Creative and Cultural Skills Creative and Cultural Industry: Impact and footprint 2008/9
- 2. www.ukperformingarts.co.uk/features/national skills acdemy.asp
- 3. http://getintotheatre.org/overview-of-the-industry
- 4. www.ccskills.org.uk
- 5. www.languageswork.org.uk/home/why\_languages/key\_language\_facts.aspx

#### **Further reading**

AGCAS Options Sheets are available online at www.prospects.ac.uk/links/options

'Your Degree in...': Art & Design; Graphic Design; Fine Art; Humanities; Combined Arts; Music; Performing Arts (Dance/Drama); English; History; Media/Communication Studies; Modern Languages; Film & Photography; Textiles; Multimedia

Detailed information about types of work, written by AGCAS higher

education careers advisers, can be accessed at www.prospects.ac.uk/links/occupations. Amongst many other headings, occupations which may be of particular interest to arts and humanities graduates are Arts, Design and Crafts, Administration (specifically Arts Administration), Advertising, Marketing & PR and Publishing, Media & Performing Arts.

#### **Useful publications**

Benn's media Directory UK Volume 2010
British performing ArtsYearbook 2009-10 Rhinegold 2009
Careers in Media and Film: The essential Guide Georgina Gregory Sage, 2008

Careers Using Languages, Edda Ostarhild, Kogan Page Careers with an Arts or Humanities Degree, Philip Schofield, Lifetime Publishing.

Contacts 2010, Kate Paynton (Ed) Spotlight 2009 How to Get a Job in Television Elsa Sharp, Methuen What Can I Do With...an Arts Degree? Gillian Sharp and Beryl Dixon, Trotman

#### **Useful Websites**

www.artscouncil.org.uk - Arts Council England
www.artscouncil-ni.org.uk - Arts Council Northern Ireland
www.artswales.org.uk - Arts Council of Wales
www.ccskils.org.uk - Creative & Cultural Skills
www.cilt.org.uk - The National Centre for Languages
www.design-council.org.uk - Design Council
www.fashionunited.co.uk - Jobs in the fashion industry
www.intute.ac.uk/artsandhumanities - database of relevant arts
and humanities websites
www.ism.org - The Incorporated Society of Musicians
www.ncdt.org.uk - National Council for Drama Training
www.scottisharts.org.uk - Scottish Arts Council
www.skillset.org/careers - Sector Skills Council for Creative Media
www.skillsfast-uk.org - UK Sector skills council for fashion and textiles

### **Case Studies**

#### Linda, Fine artist

Linda has a BA in Fine Art from Sheffield Hallam University. She currently works as a development assistant at an Arts Centre in London.

After graduating I went travelling for four months around Europe before returning to Sheffield. I then worked at an independent art house cinema and continued to make art, attending three exhibitions during the year.

After a year of making my own artwork I decided I wanted to enjoy the fulfilment of a full-time job in the arts and after applying for several jobs was offered a project manager job at a business support specialists. I helped artists, musicians and creatives get public funded money to aid their freelance occupation or new business. I loved doing this but really wanted to move into working in a gallery and was keen to move to a new city. As my job involved working with funding I decided to apply for jobs in galleries within fundraising departments. A year and a half ago I started working at an Arts Centre in London as a development assistant in the Development Department.

I'd have been able to get my current job with another degree but to progress my career within a gallery my fine art degree is very important. My degree gives me an understanding of the exhibitions we program at the Arts Centre and allows me to write our exhibition funding proposals with a clear artistic understanding.

On a typical day, I write funding proposals for education projects and exhibitions and update the development plan worksheet. I constantly add to this to keep track of progress. I record pending applications, when applications are completed, events that need to be organised, friends and patrons of the art centre that need to renew their membership, etc. I also write renewal letters to people who have joined our Friends Scheme as well as organise the copy for a Patrons programme of events and liaise with the designer and printer.

I particularly enjoy organising fundraising events at the Arts Centre. Organising events is the area of work I want to expand and move into to further my career progression. I find large fundraising applications challenging because they involve writing in a very statistical and more succinct writing style.

I'd advise other students and graduates who would like to get into this career to start looking early for a job if they want to start immediately after graduation. For me, travelling and continuing as an artist for a year was important in helping me find my focus and decide where I wanted to go. I would also say that sometimes you have to compromise when you are first starting out in the arts because it's a competitive sector.

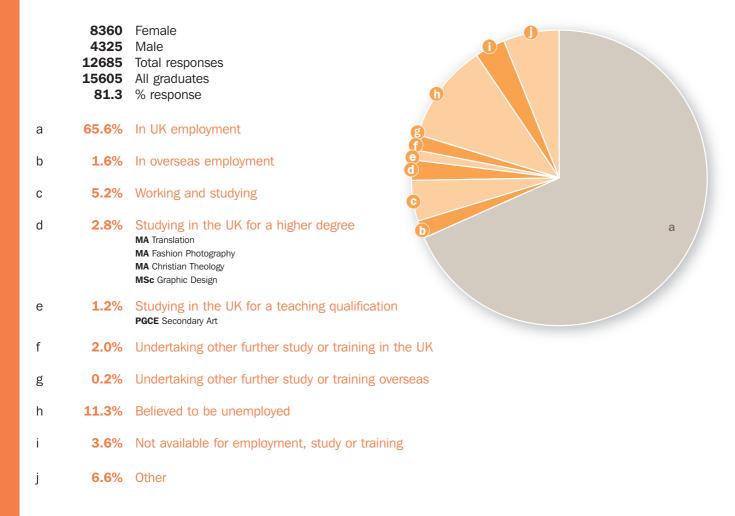
Table 1. Destinations of first degree arts, creative arts and humanities graduates from 2010, six months after graduation

Source: DLHE 2009/10	Numbers graduating (survey respondents)	Entering employment	Entering further study/training	Working and studying	Unemployed at time of survey	Other
Performing Arts	8660	64.1%	13.0%	6.1%	8.7%	8.1%
English	8885	55.6%	20.0%	7.6%	8.0%	8.8%
History	8255	52.9%	22.4%	6.9%	8.5%	9.3%
Media Studies	4460	67.1%	6.3%	3.5%	14.1%	9.0%
Languages	6610	54.8%	21.2%	6.6%	8.4%	9.0%
Art and Design	12685	67.2%	6.2%	5.2%	11.3%	6.6%
All subjects	233865	62.2%	13.5%	7.6%	8.5%	8.3%

### **Survey response**

# Art and Design

**GRADUATES FROM 2010** 



### **Disciplines included**

CERAMICS DESIGN

CLOTHING/FASHION DESIGN

DESIGN STUDIES

FURNITURE DESIGN

GRAPHIC DESIGN

ILLUSTRATION

INDUSTRIAL/PRODUCT DESIGN

INTERACTIVE AND ELECTRONIC DESIGN

INTERIOR DESIGN

MULTIMEDIA DESIGN

TEXTILE DESIGN

TYPOGRAPHY

VISUAL COMMUNICATION

DESIGN STUDIES NOT ELSEWHERE

CLASSIFIED

BOOK CONSERVATION

CALLIGRAPHY

CONTEMPORARY FINE ARTS

DECORATIVE ARTS

DRAWING

FINE ART CONSERVATION

FINE ART PRACTISE

FINE ART RESTORATIONS

FINE ART THEORY

PAINTING

PRINTMAKING SCULPTURE

FINE ART NOT ELSEWHERE CLASSIFIED

# Art and Design

GRADUATES FROM 2010

8.4% 6.0% 3.3% 2.7% 2.3% 2.0%

1.2%

1.0%

0.9%

3.9%

	6080 3100 9185	Female Male Total	P
Α	5.5%	Marketing, Sales and Advertising Professionals Communications Officer Fashion Buyer	
В	6.5%	Commercial, Industrial and Public Sector Managers Letting Manager	
С	0.0%	Scientific Research, Analysis & Development Professionals	
D	0.9%	Engineering Professionals	
Е	0.4%	Health Professionals and Associate Professionals Health Care Adviser	
F	2.3%	Education Professionals University Sabbatical Officer Photography Teacher	К
G	1.8%	Business and Financial Professionals and Ass	ociate Professionals
Н	1.1%	Information Technology Professionals	
I	33.3%	Arts, Design, Culture and Sports Professionals Web Designer Graphic Designer Costume Maker TV Production Assistant Artist, self employed	5
J	0.0%	Legal Professionals	
K	1.1%	Social & Welfare Professionals Health Visitor Welfare Officer	
L	2.4%	Other Professionals, Associate Professional and Technical Occupations	
М	0.7%	Numerical Clerks and Cashiers	
Ν	6.0%	Other Clerical and Secretarial Occupations	
0	24.7%	Retail, Catering, Waiting and Bar Staff	Further breakdown Arts, Design, Culture and Sports Profes
Р	13.2%	Other Occupations Beauty Consultant Visual Merchandiser	COMMERCIAL ARTISTS  ARTISTS (FINE ART)
Q	0.2%	Unknown Occupations	CLOTHING DESIGNERS  GRAPHIC ARTISTS AND DESIGNERS  PRODUCT, CLOTHING AND RELATED DESIGNERS  INDUSTRIAL DESIGNERS

www.prospects.ac.uk/links/wdgd

INTERIOR DECORATION DESIGNERS

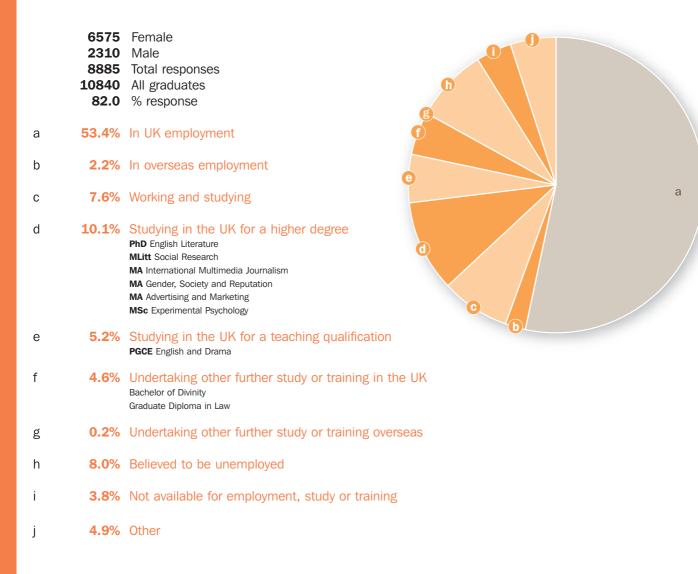
WEB DESIGNERS

TEXTILE DESIGNERS

OTHERS IN ART AND DESIGN

PHOTOGRAPHERS





### **Disciplines included**

ENGLISH AS A SECOND LANGUAGE
ENGLISH LANGUAGE
ENGLISH LITERATURE
ENGLISH LITERATURE BY AUTHOR

ENGLISH LITERATURE BY PERIOD

ENGLISH LITERATURE BY TOPIC

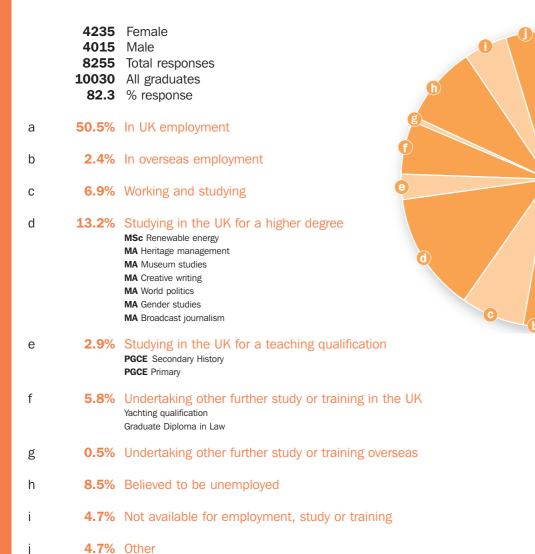
ENGLISH LITERATURE WRITTEN AS A
SECOND LANGUAGE

ENGLISH STUDIES
ENGLISH STUDIES NOT ELSEWHERE
CLASSIFIED



	4220 1395 5620	Female Male Total	P	R
A	8.3%	Marketing, Sales and Advertising Professionals Accounts Executive, a PR company Trainee Buyer, Zara Copywriter		CI
В	8.3%	Commercial, Industrial and Public Sector Managers		
С	0.0%	Scientific Research, Analysis & Development Professionals		
D	0.2%	Engineering Professionals		
E	0.6%	Health Professionals and Associate Professionals		
F	7.5%	Education Professionals College Lecturer, a further education college	N M L	
G	6.3%	Business and Financial Professionals and Associate Professionals Procurement Officer, a pharmaceutical company Investment Banker, an asset management company Training Coordinator, Ernst and Young Tax Analyst, Deloitte		
Н	0.8%	Information Technology Professionals		
I	7.1%	Arts, Design, Culture and Sports Professionals Operations Coordinator, a theatre group Runner, BBC Performance Director, a youth theatre TV Researcher, a media company Journalist		
J	0.3%	Legal Professionals Criminal Justice Officer, the Police force		
K	3.8%	Social & Welfare Professionals	Further breakdown	
L	2.0%	Other Professionals, Associate Professional	Marketing, Sales and Advertising Professi	onals
		and Technical Occupations Research Assistant, an energy company	ADVERTISING AND MARKETING EXECUTIVES	2.7%
		Trainee Church Minister, a church organisation	PUBLIC RELATIONS OFFICERS	1.5%
M	2.1%	Numerical Clerks and Cashiers	SALES REPRESENTATIVES AND AGENTS	1.2%
N	13.9%	Other Clerical and Secretarial Occupations	FUNDRAISING, CAMPAIGNS AND APPEALS ORGANISERS	0.6%
0	22.3%	Retail, Catering, Waiting and Bar Staff	SALES CONTROLLERS, ADMINISTRATORS AND CO-ORDINATORS	0.5%
			MARKET RESEARCH ANALYSTS	0.3%
P	16.2%	Other Occupations Fraud Investigator, Amazon	MARKETING ASSOCIATE PROFESSIONALS	0.3%
		Intelligence Officer, Anti fraud	OTHER MARKETING, SALES AND ADVERTISING	
Q	0.3%	Unknown Occupations	PROFESSTIONALS	1.1%





### **Disciplines included**

AFRICAN HISTORY

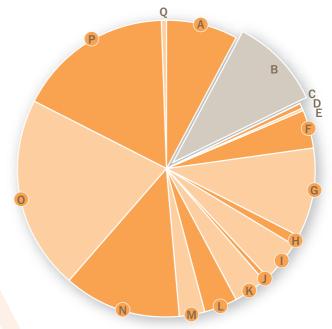
AMERICAN HISTORY	FRENCH HISTORY	MILITARY HISTORY
ANCIENT HISTORY	GERMAN HISTORY	MODERN HISTORY
ASIAN HISTORY	HISTORY BY AREA	NEW ZEALAND HISTORY
AUSTRALASIAN HISTORY	HISTORY BY AREA NOT ELSEWHERE CLASSIFIED	NORTH AFRICAN HISTORY
AUSTRALIAN HISTORY	HISTORY BY PERIOD	ORAL HISTORY
BRITISH HISTORY	HISTORY BY PERIOD NOT ELSEWHERE CLASSIFIED	RUSSIAN HISTORY
BYZANTINE HISTORY	HISTORY BY TOPIC	SCOTTISH HISTORY
CANADIAN HISTORY	HISTORY BY TOPIC NOT ELSEWHERE CLASSIFIED	SOCIAL HISTORY
CENTRAL AFRICAN HISTORY	IBERIAN HISTORY	SOUTH AMERICAN HISTORY
CENTRAL AMERICAN HISTORY	INDIAN HISTORY	SOUTH EAST ASIAN HISTORY
CHINESE HISTORY	INTELLECTUAL HISTORY	SOUTHERN AFRICAN HISTORY
EAST AFRICAN HISTORY	INTERNATIONAL HISTORY	USA HISTORY
ECONOMIC HISTORY	IRISH HISTORY	WELSH HISTORY
ENGLISH HISTORY	ITALIAN HISTORY	WEST AFRICAN HISTORY
EUROPEAN HISTORY	LOCAL HISTORY	WORLD HISTORY

FAMILY HISTORY

MEDIEVAL HISTORY



	2620 2320 4940	Female Male Total
Α	7.8%	Marketing, Sales and Advertising Professionals Operational Buyer, Tesco
В	10.0%	Commercial, Industrial and Public Sector Managers Management Trainee, Abercrombie and Fitch Project Manager, Network rail Store Manager, Majestic wines Pub Manager Army Officer
С	0.1%	Scientific Research, Analysis & Development Professionals
D	0.5%	Engineering Professionals
E	0.4%	Health Professionals and Associate Professionals Child Health Information Officer
F	4.1%	Education Professionals
G	9.9%	Business and Financial Professionals and Associate Professionals Ship Broker Commodities Trader Recruitment Consultant Human Resourse Adviser, DWP Tax Associate, Deloitte
Н	0.9%	Information Technology Professionals
I	4.5%	Arts, Design, Culture and Sports Professionals Freelance Video Journalist Film Cataloguer, a museum Sub Editor, Associated newspapers
J	0.7%	Legal Professionals Paralegal, a law firm Solicitor, an international law firm
K	3.5%	Social & Welfare Professionals
L	3.7%	Other Professionals, Associate Professional and Technical Occupations Researcher, a corporate communications company Lobbyist Chartered surveyor
M	2.7%	Numerical Clerks and Cashiers Cashier, Barclays Bank
N	12.7%	Other Clerical and Secretarial Occupations
0	21.3%	Retail, Catering, Waiting and Bar Staff
Р	16.8%	Other Occupations City Councillor, a city council Royal Marine Chef, Food and wine bar
Q	0.5%	Unknown Occupations



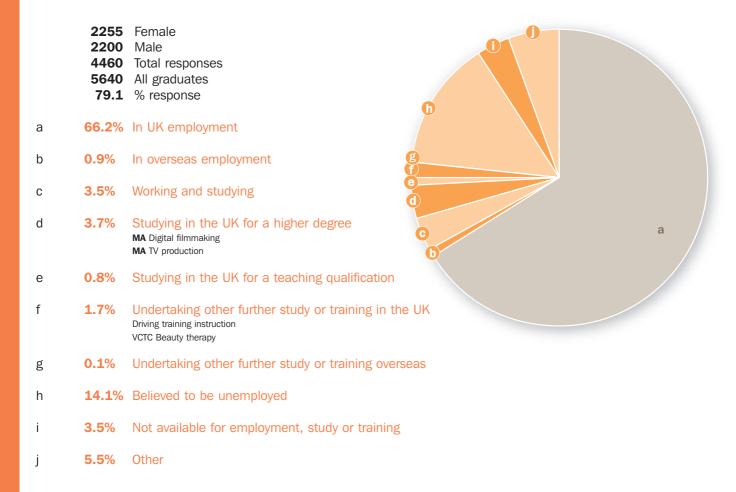
# **Further breakdown**

Commercial, Industrial and Public Sector Managers

RETAIL AND WHOLESALE MANAGERS	1.3%
MANAGERS AND PROPRIETORS IN OTHER SERVICES NOT ELSEWHERE CLASSIFIED	1.0%
PUBLICANS AND MANAGERS OF LICENSED PREMISES	0.6%
SALES MANAGERS	0.6%
CHARITY OFFICERS	0.5%
RESTAURANT AND CATERING MANAGERS	0.5%
OTHER COMMERCIAL, INDUSTRIAL AND PUBLIC SECTOR MANAGERS	5.5%

# Media studies

**GRADUATES FROM 2010** 



# **Disciplines included**

BROADCASTING
COMMUNICATION AND MEDIA STUDIES

CULTURE, MEDIA AND COMMUNICATION
ELECTRONIC MEDIA STUDIES
FILM AND CULTURAL STUDIES
FILM AND MEDIA STUDIES

FILM PRODUCTION

FILM STUDIES

MEDIA AND COMMUNICATION STUDIES
MEDIA AND CULTURAL STUDIES
MEDIA PRACTISES
MEDIA PRODUCTION
MEDIA STUDIES
MEDIA STUDIES NOT ELSEWHERE

CLASSIFIED
MEDIA TECHNOLOGY

PAPER-BASED MEDIA STUDIES
RADIO PRODUCTION
RADIO STUDIES
SCREEN PRODUCTION
TELEVISION PRODUCTION
TELEVISION STUDIES

# Media studies


GRADUATES FROM 2010

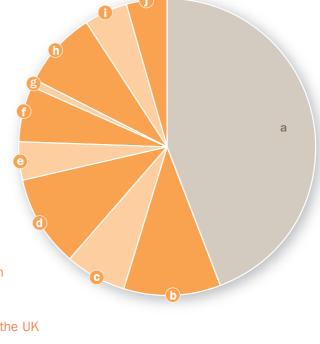
4.1% 2.2% 1.2% 1.2% 1.0% 1.0% 0.9%

	1645 1500 3145	Female Male Total	P	
Α	9.2%	Marketing, Sales and Advertising Professionals Advertising Journalist PR and Communications Officer		
В	8.8%	Commercial, Industrial and Public Sector Managers Music Marketing Manager Media Manager IT Manager, Credit Suisse		
С	0.1%	Scientific Research, Analysis & Development Professionals		I
D	0.2%	Engineering Professionals		
Е	0.2%	Health Professionals and Associate Professionals	N L KJ	
F	1.3%	Education Professionals Lecturer, a university		
G	3.7%	Business and Financial Professionals and Associate Professionals Recruitment Consultant Banking Consultant E-marketing Analyst, a bank		
Н	1.2%	Information Technology Professionals IT Developer, ambulance service Web Developer		
ı	18.1%	Arts, Design, Culture and Sports Professionals Stage Manager Radio Producer Photo Editor Musical Technician Interactive Producer Runner, a TV company Cameraman Graphic Designer Journalist Visual effects specialist	Further breakdown Arts, Design, Culture and Sports Professional BROADCASTERS (ANNOUNCERS, DISC JOCKEYS, NEWS READERS) 4.1	
J	0.1%	Legal Professionals	DIRECTORS, PRODUCERS 2.2	2%
K	1.4%	Social & Welfare Professionals	TV AND FILM CAMERA OPERATORS 1.2	
L	1.1%	Other Professionals, Associate Professional and Technical Occupations	JOURNALISTS 1.2  RESEARCHERS (MEDIA) 1.0  EDITORS 1.0	)%
М	2.1%	Numerical Clerks and Cashiers	WEB DESIGNERS 0.9	
N	9.3%	Other Clerical and Secretarial Occupations PA to managing director	OTHER ARTS, DESIGN, CULTURE AND SPORTS PROFESSIONALS 6.6	5%
0	28.2%	Retail, Catering, Waiting and Bar Staff Restaurant Supervisor, a restaurant Optical Assistant, ASDA		
Р	14.7%	Other Occupations Sound and Vision Engineer Postal Worker, Royal Mail		
0	0.0%	Unknown Occupations		

# Languages

**GRADUATES FROM 2010** 





LATIN LANGUAGE

LATIN LITERATURE

LATIN STUDIES

LINGUISTICS

MANX

MEDIEVAL LATIN

OTHER LANGUAGES

OTHER LITERATURE

RELATED SUBJECTS

LATIN LITERATURE IN TRANSLATION

LATIN STUDIES NOT ELSEWHERE CLASSIFIED

LINGUISTICS NOT ELSEWHERE CLASSIFIED

LITERATURE IN ITS ORIGINAL LANGUAGE

MODERN MIDDLE EASTERN STUDIES

OTHER SOCIETIES AND CULTURES

OTHERS IN LINGUISTICS, CLASSICS AND

LITERATURE IN TRANSLATION

MODERN CELTIC STUDIES

### **Disciplines included**

4.2% Other

AFRICAN LANGUAGE STUDIES
AFRICAN STUDIES
AKKADIAN
ANCIENT CELTIC STUDIES
ANCIENT EGYPTIAN

ANCIENT LANGUAGE STUDIES NOT ELSEWHERE

CLASSIFIED

PLASSIFIED

APPLIED LINGUISTICS

ANCIENT LANGUAGE STUDIES

ARAMAIC

AUSTRALASIAN LANGUAGE STUDIES

AUSTRALASIAN STUDIES

BRYTHONIC GROUP OF LANGUAGES

CELTIC STUDIES
CHINESE STUDIES
CHURCH LATIN
CLASSICAL ARABIC
CLASSICAL CHURCH GREEK
CLASSICAL GREEK STUDIES
CLASSICAL STUDIES

COMPARATIVE LITERARY STUDIES

COMPARATIVE LITERARY STUDIES NOT ELSEWHERE CLASSIFIED

COPTIC

EASTERN, ASIATIC, AFRICAN, AMERICAN AND AUSTRALASIAN LANGUAGES, LITERATURE AND

RELATED SUBJECTS

EUROPEAN LANGUAGES, LITERATURE AND RELATED SUBJECTS NOT ELSEWHERE CLASSIFIED

FRENCH STUDIES

GOIDELIC GROUP OF LANGUAGES

HEBREW

HISTORICAL LINGUISTICS

IRISH GAELIC

IRISH GAELIC LITERATURE

ITALIAN STUDIES

JAPANESE STUDIES

LANGUAGES NOT ELSEWHERE CLASSIFIED

LATE GREEK

LATIN AMERICAN LANGUAGE STUDIES

LATIN AMERICAN LITERATURE STUDIES

LATIN AMERICAN SOCIETY AND CULTURE STUDIES

PHONETICS

PHONETICS AND PHONOLOGY

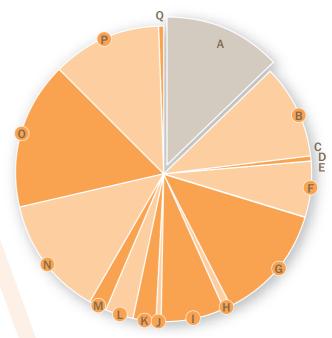
PHONOLOGY

62

# Languages

GRADUATES FROM 2010

	2855 1205 4055	Female Male Total
A	13.0%	Marketing, Sales and Advertising Professionals Territory Manager, Johnson and Johnson Account Executive, Nestle Sales Representative, a food company PR Officer, a rail company Marketing Officer, Mars
В	10.2%	Commercial, Industrial and Public Sector Managers Commercial Manager, Marks and Spencer Management Trainee, L'Oreal Manager, Enterprise Rent a Car Trainee manager, Body Shop Management Trainee, Local Government
С	0.0%	Scientific Research, Analysis & Development Professionals
D	0.5%	Engineering Professionals
Ε	0.2%	Health Professionals and Associate Professionals
F	5.9%	Education Professionals Lecturer, a further education college Cello Teacher Teaching English as a Foreign Language
G	12.8%	Business and Financial Professionals and Associate Professionals  Tax Adviser, Deloitte  Accountant, KPMG  Accountant, a pharmaceutical company
Н	0.9%	Information Technology Professionals Freelance Software Developer
I	7.0%	Arts, Design, Culture and Sports Professionals Interior Designer Runner, a TV company Art Specialist, an auction house Journalist, Reuters Fashion Journalist Translator
J	0.5%	Legal Professionals Solicitor
K	2.6%	Social & Welfare Professionals Youth Worker
L	3.0%	Other Professionals, Associate Professional and Technical Occupations Quality Assurance Officer, a pharmaceutical company International Officer, a university Research Assistant, a financial regulator
М	2.0%	Numerical Clerks and Cashiers Customer Assistant, HBOS
N	<b>13.1</b> %	Other Clerical and Secretarial Occupations
0	<b>16.1</b> %	Retail, Catering, Waiting and Bar Staff
Р	12.0%	Other Occupations Prison Officer, HMP prison service
Q	0.3%	Unknown Occupations



### **Further breakdown**

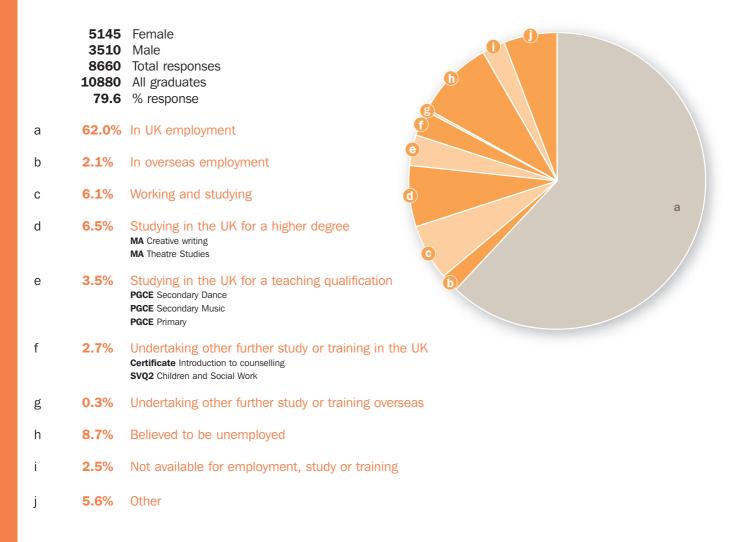
Marketing, Sales and Advertising Professionals

ADVERTISING AND MARKETING EXECUTIVES	4.2%
PUBLIC RELATIONS OFFICERS	2.0%
SALES REPRESENTATIVES AND AGENTS	2.0%
SALES CONTROLLERS, ADMINISTRATORS AND CO-ORDINATORS	1.1%
FUNDRAISING, CAMPAIGNS AND APPEALS ORGANISERS	0.7%
MARKET RESEARCH ANALYSTS	0.7%
BUYERS AND PURCHASING OFFICERS	0.6%
MARKETING ASSOCIATE PROFESSIONALS	0.5%
OTHER MARKETING, SALES AND ADVERTISING PROFESSIONALS	1.2%

### **Survey response**

# **Performing arts**

**GRADUATES FROM 2010** 



# **Disciplines included**

ACTING
BODY AWARENESS
CHOREOGRAPHY

DANCE

DANCE NOT ELSEWHERE CLASSIFIED

DIRECTING FOR THEATRE

DRAMA

DRAMA NOT ELSEWHERE CLASSIFIED

HISTORY OF DANCE HISTORY OF MUSIC

MUSIC

MUSIC NOT ELSEWHERE CLASSIFIED

MUSICAL INSTRUMENT HISTORY

MUSICIANSHIP/PERFORMANCE STUDIES

MUSICOLOGY

PRODUCING FOR THEATRE

STAGE DESIGN
STAGE MANAGEMENT

THEATRE DESIGN
THEATRE STUDIES
THEATRICAL MAKE-UP

THEATRICAL WARDROBE DESIGN

TYPES OF DANCE
TYPES OF MUSIC

# **Performing arts**

GRADUATES FROM 2010

	3675 2400 6080	Female Male Total	P	C <sub>DE</sub>
A	4.3%	Marketing, Sales and Advertising Professionals PR officer, a PR company		F
В	6.4%	Commercial, Industrial and Public Sector Managers Company Manager, a music training company Venue Manager, a music venue Restaurant Manager		
С	0.0%	Scientific Research, Analysis & Development Professionals		
D	0.2%	Engineering Professionals		
E	0.2%	Health Professionals and Associate Professionals		1
F	11.6%	Education Professionals Lecturer, a further education college	MLWJ	
G	2.8%	Business and Financial Professionals and Ass Professionals	sociate	
Н	0.9%	Information Technology Professionals		
I	23.7%	Arts, Design, Culture and Sports Professional Actress Musical Director Arts Projects Coordinator Film Producer Artistic Director Editorial Assistant, a publishing house Runner, a media company Zumba teacher	S	
J	0.0%	Legal Professionals		
K	2.6%	Social & Welfare Professionals Youth Worker	Further breakdown	
L	1.0%	Other Professionals, Associate Professional	Arts, Design, Culture and Sports Profes	sionais
		and Technical Occupations Parliamentary Assistant	ACTORS	4.8%
		Logistics Officer, a food company	MUSICAL INSTRUMENT PLAYERS	2.7%
М	1.2%	Numerical Clerks and Cashiers	MUSICIANS	2.6%
		Cashier, a financial services company	DIRECTORS, PRODUCERS	1.3%
		Insolvency Administrator	SOUND RECORDISTS, TECHNICIANS, ASSISTANTS	1.3%
N	7.3%	Other Clerical and Secretarial Occupations  Medical Records Clerk	PERFORMING ARTISTS	1.0%
		Clerical Assistant, a university	STAGE AND STUDIO MANAGERS	1.0%
0	23.0%	Retail, Catering, Waiting and Bar Staff	DANCERS AND CHOREOGRAPHERS	1.0%
Р	14.7%	Other Occupations Tour Guide, a leisure company Courier, Fed Ex	SET DESIGNERS (STAGE, ETC) OTHER ARTS, DESIGN, CULTURE AND SPORTS PROFESSIONALS	7.3%
Q	0.1%	Unknown Occupations		



# Business and administrative studies

The figures from the Destinations of Leavers from Higher Education (DLHE) survey revealed that 9.1% of all students graduating from their undergraduate studies in 2010 had studied business, management, marketing or accounting. This proportion has remained relatively constant over the last few years as the overall number of students has grown year on year. Of the 25,830 graduates who studied these subjects, 70.9% completed business and management studies, 16.9% studied accountancy and 12.2% studied marketing.

#### **Destinations**

Table 1, drawn from the Destinations of Leavers from Higher Education (DHLE) survey 2009-2010, shows the destinations of the first degrees that together make up the business and administrative studies cohort.

Business and Management - 73.8% of business and management graduates had entered employment or were working and studying six months after graduation, compared to 69.8% of all first degree graduates. The proportion of graduates choosing to continue in full time education and training has dropped back from the 2009 high of 8.9% to the figure reported in 2008 (7.5%). This continues to be below the average for all graduates from the 2009/10 cohort (13.5%). 9.7% of business and management graduates were unemployed at the time of the survey which has remained fairly constant compared to the proportion in 2009 (9.8%), and remains higher than the 8.5% of first degree graduates as a whole. It is worth noting that some of the larger organisations that offer management training programmes accept only those with a 2:1 or above.

Accountancy - 20.7% of accountancy students were working and studying compared with 7.6% of graduates from all subjects; this is not surprising as those wanting to follow their degree path into accountancy will need to supplement their qualifications with those of one of the professional accounting bodies, such as ICAEW, ACCA and CIMA. When those in full time employment are added to the working and studying figure, the employment rate of accountancy graduates is still higher compared to the employment rate of graduates from all disciplines (71.6% compared with 69.8%), and has increased from last year's 69.7%. Those recorded as unemployed continued to be higher than all first degree graduates (11.0% compared with 8.5%), but has decreased from 12.5% in 2009.

Marketing - Of the business and administrative graduates, those with marketing degrees are significantly more likely to be in employment or working and studying (76%, compared with accountancy 71.6% and business and management 73.8%). Only 4.4% of marketing graduates chose to do only further study/training, far below the 13.5% of all graduates as a whole, and significantly less than the 7.5% of 2009's marketing graduates. This low figure may be due to marketing employers not requiring an MSc to get into entry level marketing occupations, but this isn't the only factor that graduates take into consideration when thinking about starting a post-graduate qualification. Marketing graduates from 2009/10 had a higher than average unemployment rate at 9.9% compared to 8.5% of graduates from all disciplines.

#### Types of Work

Business and Management - The largest two occupational groups that business and management graduates were working in at the time of the survey were 'commercial, industrial and public sector managers' and 'business and financial professionals and associate professionals', which combined, accounted for over 40% of the cohort. These occupational groups are closely linked with the degree area, so could imply that business and management graduates are successful in securing entrance into related areas and perhaps also that there are more vacancies available in the business and financial sectors. The Association of Graduate Recruiter's (AGR) Graduate Recruitment survey, Summer Review

2011, reported that 11.1% of their member's vacancies were classified as 'general management' and 20.6% 'accountancy and professional services' 1.

The three other significant areas of employment for business and management graduates were 'other clerical and secretarial occupations', 'retail, catering, waiting and bar staff' and 'other occupations' with 9.6%, 13.5% and 9.1% employment respectively. These occupational groups may represent short-term, stop-gap employment opportunities and also the ability to enter an organisation at ground level to 'earn your spurs' for a career in management.

Accountancy - According to the High Fliers' 'Graduate Market in 2011' report, four of the five largest graduate recruiters will be accountancy and professional services firms, which combined were expected to offer 3840 vacancies in 2011². The DLHE survey showed that the destinations of accountancy graduates is dominated by two categories: 'business and financial professionals and associate professionals' (44.7%) with 15.7% working as chartered accountants and 3.1% as financial analysts. 'Numerical clerks and cashiers' also account for 16.2% of the accountancy graduates destinations. Apart from 'retail, catering, waiting and bar staff' (11.4%), no other category accounts for more than 8% of the destinations, perhaps showing that these graduates have remained focussed on their vocation both throughout their studies and following graduation.

Marketing - Marketing graduates are successful in attaining related roles across small, medium and large organisations. The AGR's Graduate Recruitment Summer Survey 2011 constitutes mainly large organisations and indicated that only 5.6% of their members' vacancies were in marketing or sales. However, the DLHE survey showed that 33.6% of marketing graduates were successful in securing an associated position six months after graduation in 2009/10, which had increased year on year from 30.5%. This suggests that marketing graduates are finding employment as marketing professionals in a variety of organisations not just the larger companies offering graduate schemes.

32.8% of marketing graduates were working as 'other clerical and secretarial occupations', 'retail, catering, waiting and bar staff' and 'other occupations', these graduates may have been either earning their way whilst they secured a more closely related vocational position, or were re-evaluating their options. The High Flyers 2011 survey suggests that many students postpone career planning until after graduation; one of the effects of this is a slower transition into the world of work and the need to take any job to make ends meet in the meantime.<sup>3</sup>

The proportions securing employment as, 'commercial, industrial and public sector managers' (15.6%) or 'business and financial professionals and associate professionals' (8.7%) may indicate that a significant proportion of the marketing graduates had already decided to change their careers direction away from marketing into broader professional and managerial routes.

#### **Graduate Salaries**

The average salary of graduates from all disciplines in full time employment six months after graduating in 2009/10 was £19,794 which is only a slight increase on last year's figure.

According to the DLHE survey, the average salary for graduates who studied accountancy and are in full time employment in the UK remains relatively flat at £19,055. Management graduates also had a broadly flat average salary at £20,305. The other business related subjects have shown increases in UK average salary: business studies up £660 to £19,675 and marketing up £380 to £18,640.

Average salaries vary widely according to region of employment, with London consistently offering the highest mean salaries; for instance the mean for an accountancy graduate working in the North East of England is £16,500 whilst in London it is £23,600.

#### References

- The AGR Graduate Recruitment Survey: Summer Review, Association of Graduate Recruiters, June 2011
- 2. The Graduate Market in 2011. High Fliers Research Limited, 2011
- 3. ibid

#### **Further Reading**

AGCAS Options Series -

http://www.prospects.ac.uk/options\_with\_your\_subject.htm, including:

- · Accountancy and Finance
- Business Studies

The following books may also be useful:

Careers in Business, 5/e (Careers In! Series) by Lila B. Stair, and Leslie Stair (2005)

Business (Ferguson's Careers in Focus) by Ferguson (2010)

Careers Uncovered: Accountancy by Jenny Keaveney (2010)

Careers in Marketing (McGraw-Hill Professional Careers)

by Leslie Stair (2008)

Careers Uncovered: Marketing by Andi Robertson (2009)

The City: A Guide to London's Global Financial Centre Economist (2008) All You Need to Know About the City 2009/2010: Who Does What and Why in London's Financial Markets (All You Need to Know Guides) by Christopher Stoakes (2009)

#### **Useful Websites**

www.prospects.ac.uk – for a wealth of careers-related information specific to graduates

 $www.cim.co.uk- The \ Chartered \ Institute \ of \ Marketing \\ www.managers.org.uk- Chartered \ Management \ Institute$ 

www.fssc.org.uk - Financial Skills Partnership

www.cimaglobal.com - Chartered Institute of Management Accountants www.acca.org.uk - Association of Chartered Certified Accountants

www.icaew.co.uk – Institute of Chartered Accountants in England and Wales www.cipfa.org.uk – Chartered Institute of Public Finance and Accountancy

#### **Case Studies**

#### Caroline, Marketing coordinator, Alnwick Castle

Caroline studied Marketing Management at Newcastle Business School, Northumbria University. Prior to graduating, Caroline responded to an advertisement for a job at a well known local tourist attraction in Northumberland, where she now works as marketing coordinator.

I love working within the tourism industry; not only do I get to work in fantastic surroundings but the tourism sector is fun and interesting. The job advertised on North East Jobs wasn't a graduate post specifically so I faced some tough competition from more experienced marketers and I think that studying marketing at degree level was extremely helpful in securing this position. The first two years at Newcastle Business School provided a good introduction to the theory of marketing and ensured I was ready to take on the challenges I faced during my industrial placement year at Northumbria Law School. Coming back to university for my final year, I was able to relate theory to real marketing experience.

I am constantly taking on new responsibilities and developing new skills. I contribute to the delivery of strategic marketing plans and coordinate the creative, advertising and print delivery process from briefing, copywriting, proofing, booking and managing the delivery of adverts and print. I have also coordinated a broad range of events and have represented the organisation at national and regional exhibitions. I often need to identify and secure good PR opportunities. Recently I have secured filming for three BBC mainstream shows and submitted editorial content for numerous print and digital publications.

I love the diversity, there's always something new to get your teeth into. I'm a very motivated person and I love to be busy - almost to the border of being stressed! So the marketing office is a great environment for me with lots of deadlines. I guess one of the less enjoyable parts of the job is the admin, which you just have to get on with, but there's not that much. I hope one day to be a marketing manager leading regional, national and perhaps even international marketing strategies and initiatives.

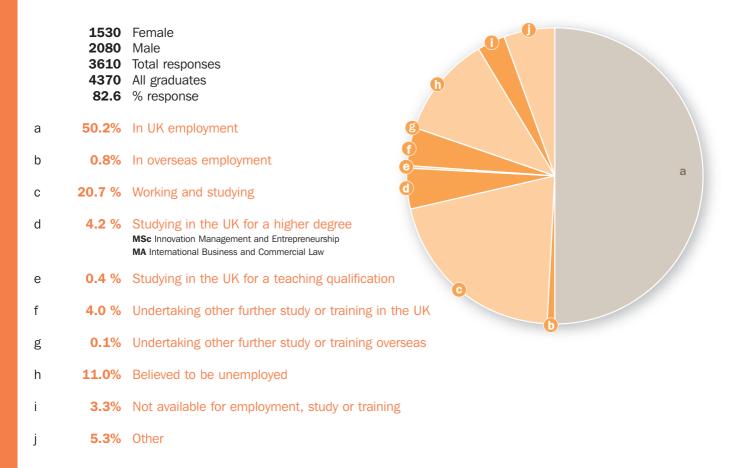
Table 1. Destinations of first degree business and administrative studies graduates from 2010, six months after graduation

Source: DLHE 2009/10	Numbers graduating (survey respondents)	Entering employment	Entering further study/training	Working and studying	Unemployed at time of survey	Other
Accountancy	3610	50.9%	8.7%	20.7%	11.0%	8.6%
Business & Management Studies	14635	66.5%	7.5%	7.3%	9.7%	9.1%
Marketing	2530	72.7%	4.4%	3.3%	9.9%	9.7%
All subjects	233865	62.2%	13.5%	7.6%	8.5%	8.3%

### **Survey response**

# **Accountancy**

**GRADUATES FROM 2010** 



# **Disciplines included**

ACCOUNTING
ACCOUNTING NOT ELSEWHERE CLASSIFIED

ACCOUNTING THEORY
AUDITING OF ACCOUNTS
BOOK-KEEPING

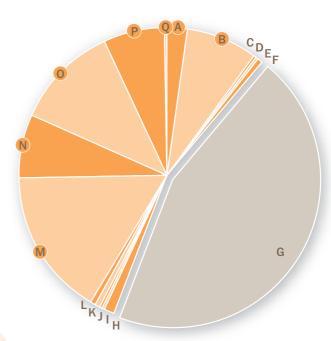
COST AND MANAGEMENT ACCOUNTANCY
FINANCIAL REPORTING
PUBLIC ACCOUNTANCY

# Type of work for those in employment

# **Accountancy**

GRADUATES FROM 2010

	1140 1445 2585	Female Male Total
A	2.5%	Marketing, Sales and Advertising Professionals
В	7.7%	Commercial, Industrial and Public Sector Managers Assistant Manager, a hotel
С	0.0%	Scientific Research, Analysis & Development Professionals
D	0.2%	Engineering Professionals
E	0.2%	Health Professionals and Associate Professionals
F	0.6%	Education Professionals
G	44.7%	Business and Financial Professionals and Associate Professionals Financial Management Programme, GE Trainee Auditor, KPMG Graduate Tax Trainee, BDO LLP Chartered Accountant, National Audit Office
Н	1.1%	Information Technology Professionals
I	0.5%	Arts, Design, Culture and Sports Professionals
J	0.3%	Legal Professionals
K	0.4%	Social & Welfare Professionals
L	0.4%	Other Professionals, Associate Professional and Technical Occupations
M	16.2%	Numerical Clerks and Cashiers  Purchase Ledger Assistant, a communications company Customer Service Adviser, Bank of Scotland Project and Cost Control Officer, a design company
N	6.9%	Other Clerical and Secretarial Occupations Support Worker, Royal Mail
0	11.4%	Retail, Catering, Waiting and Bar Staff Waiter, a restaurant
Р	6.7%	Other Occupations Security Officer, ASDA
Q	0.1%	Unknown Occupations



### **Further breakdown**

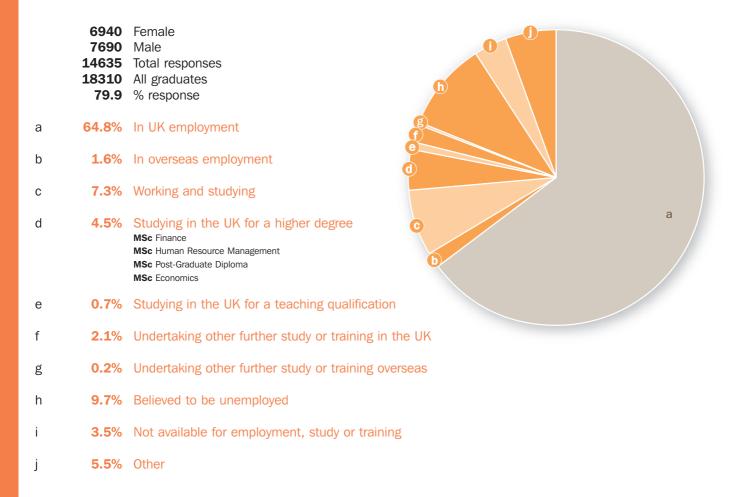
Business and Financial Professionals and Associate Professionals

CHARTERED ACCOUNTANTS	15.7%	
CHARTERED AND CERTIFIED ACCOUNTANTS	6.7%	
EXAMINERS/AUDITORS	3.2%	
FINANCIAL ANALYSTS	3.1%	
MANAGEMENT ACCOUNTANTS	3.1%	
ACCOUNTING TECHNICIANS	2.6%	
FINANCIAL AND ACCOUNTING TECHNICIANS	1.7%	
FINANCE AND INVESTMENT ANALYSTS/ADVISERS	1.4%	
CERTIFIED ACCOUNTANTS	1.2%	
TAX CONSULTANTS, ADVISERS	0.9%	
BUSINESS ANALYSTS	0.8%	
OTHER BUSINESS AND FINANCIAL		
PROFESSIONALS AND ASSOCIATE PROFESSONALS	4.3%	

# **Business and management**

**Survey response** 

**GRADUATES FROM 2010** 



### **Disciplines included**

BUSINESS STUDIES

BUSINESS STUDIES NOT ELSEWHERE CLASSIFIED

CHANGE MANAGEMENT

CREATIVE MANAGEMENT

DOMESTIC MANAGEMENT

EUROPEAN BUSINESS STUDIES

HOTEL AND CATERING

INSTITUTIONAL MANAGEMENT

INTERNATIONAL BUSINESS STUDIES

LAND AND PROPERTY MANAGEMENT

LAND MANAGEMENT

MANAGEMENT AND ORGANISATION OF EDUCATION

MANAGEMENT STUDIES

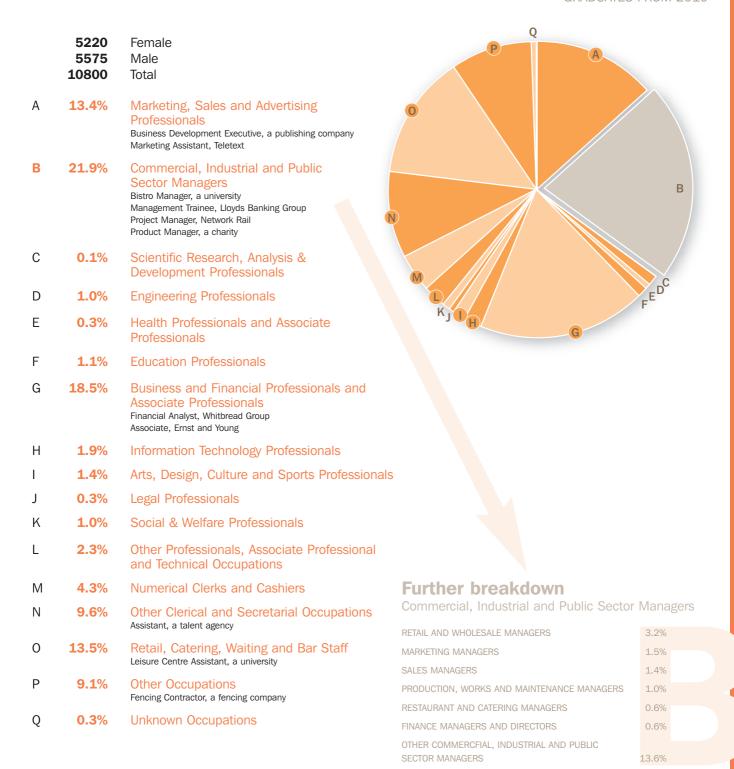
MANAGEMENT STUDIES NOT ELSEWHERE CLASSIFIED

MANAGEMENT TECHNIQUES

ORGANISATIONAL DEVELOPMENT
PROJECT MANAGEMENT
PROPERTY MANAGEMENT
RECREATION/LEISURE MANAGEMENT
RETAIL MANAGEMENT
STRATEGIC MANAGEMENT
VALUATION AND AUCTIONEERING

# **Business and management**

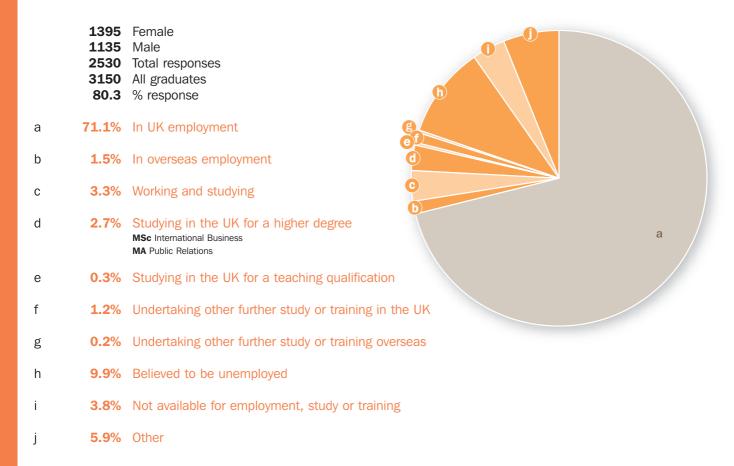
**GRADUATES FROM 2010** 



### **Survey response**

# Marketing

**GRADUATES FROM 2010** 



# **Disciplines included**

ADVERTISING
CORPORATE IMAGE
DISTRIBUTION
INTERNATIONAL MARKETING

MARKET RESEARCH

MARKETING

MARKETING NOT ELSEWHERE CLASSIFIED

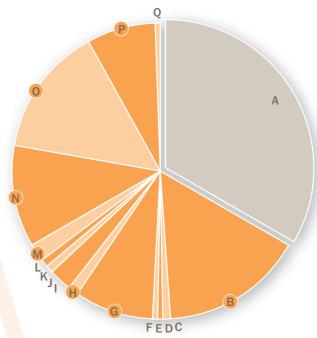
PROMOTION AND ADVERTISING

SALES MANAGEMENT SPONSORSHIP

# Marketing

GRADUATES FROM 2010

	1070 850 1920	Female Male Total
A	33.6%	Marketing, Sales and Advertising Professionals Trainee Marketing Executive, a charity Market Researcher, a bathroom goods manufacturer Marketing Assistant, an events management company Marketing Manager, The Walt Disney Company
В	15.6%	Commercial, Industrial and Public Sector Managers Graduate Trainee Manager, Aldi Director, a design agency
С	0.0%	Scientific Research, Analysis & Development Professionals
D	0.8%	Engineering Professionals
Ε	0.3%	Health Professionals and Associate Professionals
F	0.4%	Education Professionals
G	8.7%	Business and Financial Professionals and Associate Professionals Assurance Associate, PWC Recruiter, Endsleigh Insurance
Н	1.1%	Information Technology Professionals
I	2.5%	Arts, Design, Culture and Sports Professiona
J	0.1%	Legal Professionals
Κ	0.7%	Social & Welfare Professionals
L	0.8%	Other Professionals, Associate Professional and Technical Occupations
M	2.2%	Numerical Clerks and Cashiers
N	11.0%	Other Clerical and Secretarial Occupations Temporary Clerical Worker, Reed Administrator, DHL
0	14.2%	Retail, Catering, Waiting and Bar Staff Waitress, a restaurant Membership Sales Advisor, a leisure and fitness centre
Р	7.6%	Other Occupations Manual Worker, a construction company
Q	0.3%	Unknown Occupations



### **Further breakdown**

Marketing, Sales and Advertising Professionals

ADVERTISING AND MARKETING EXECUTIVES	19.7%
MARKETING ASSOCIATE PROFESSIONALS	3.5%
SALES REPRESENTATIVES AND AGENTS	2.8%
PUBLIC RELATIONS OFFICERS	2.0%
SALES CONTROLLERS, ADMINISTRATORS AND CO-ORDINATORS	1.1%
BUYERS AND PURCHASING OFFICERS	1.1%
MARKET RESEARCH ANALYSTS	1.0%
MEDIA PLANNERS	0.9%
OTHERS IN MARKETING SALES AND ADVERTISING	1.5%



#### What is a Foundation degree?

Foundation degrees (Fds) are higher education qualifications that combine academic study with work-based learning. They were introduced in 2000 and are designed in partnership with employers to address local, regional or national skills' needs. They blend academic and work-based learning, but are validated and awarded by universities. Graduates of Fds are entitled to progress to honours degree level (usually going into the final year), but the Fd is a standalone, recognised degree in its own right, which allows graduates to use letters after their name such as FdA, FdSc or FdEng, depending on the course of study.

Fds are aimed primarily at people who are already in the workplace, and designed and delivered with input from employers. This means that students work on real projects with relevance to the world of work and often receive the support of employers whilst studying. Fds aim to equip students with the knowledge, skills and work experience to enhance their career prospects and enable them to progress into a variety of areas including further study.

Authentic and innovative work-based learning is an integral part of Foundation Degrees and their design. It enables learners to take on appropriate role(s) within the workplace, giving them the opportunity to learn and apply the skills and knowledge they have acquired as an integrated element of the programme'.<sup>1</sup>

Fds have grown significantly since their introduction in 2001 and there are now over 3100 Fd courses available. In 2008/09, there were 16,225 Fd graduates, a rise of almost 25% from 13,010 in 2007/08. In 2010, there were 22,085 graduates, an increase of 36.1% on 2008/09.

#### Length of study

Fds are designed to be flexible and accessible so they can be studied in a variety of ways: full time, part-time, through distance learning, via the internet and/or fitted around employment. Of the 22,085 who graduated in 2010, 13880 had studied full-time and 8205 (37.1%) part-time. A full-time programme should take two years to complete and successful completion allows progression on to an honours degree or some other higher level professional qualifications. If studied part time, or by flexible learning whilst working, an Fd will normally take three to four years. Entry qualifications are also flexible and relevant work experience is taken into account when applying for Fd courses.

#### Destinations and types of work for Fd graduates

Destinations in this section of What Do Graduates Do? are based on respondents to the 2009/10 Destinations of Leavers from Higher Education (DLHE) survey, which identifies destinations six months after graduation. Of the 22,085 UK-domiciled Foundation degree graduates in 2010, nearly 83.7% (18,495) responded to the survey.

### Lower than average unemployment rate

Six months following graduation, only 2.5% of Fd graduates were unemployed, well below the average figure for all first degree graduates in 2010 (8.5%), and slightly down from the 2009 figure for Fd of 2.7%.

There are a number of reasons which may account for this:

- A large number of Fd students return to their employer on completion of their course.
- Progressing on to further study, particularly honours degrees, remains a popular option for a high percentage of Fd graduates.
- Fd courses are designed to prepare students for specific areas of employment. As well as including work experience, they also have employer input into their design ensuring students develop the knowledge and skills employers want.

Writing in the Times Higher Education,<sup>2</sup> Rebecca Attwood states that as graduates struggle to find employment, universities have to think more creatively about how to prepare them for the workplace and that employers need graduates with relevant experience of the workplace. Fds were designed with these goals in mind, and provide extensive opportunities for work experience and networking. The high employment rates of Fd graduates may demonstrate the success of this approach.

#### Popularity of further study as an option

HEFCE's document Foundation degrees: Key statistics 2001-02 to 2009-10 found that in 2009 "More than half of students who studied full-time for their Foundation degree (59 per cent) went on to study an honours degree in 2008-09. Among part-time qualifiers this proportion was 42 per cent."<sup>3</sup>

The story in 2009-10 is similar: 54.9% of Fd graduates who responded to the survey were engaged in some form of further study six months following graduation, either as a sole activity (30.6%) or combined with work (24.3%). The overwhelming majority (95.1%) of those studying were working towards a first degree in the UK. As in 2009, studying to first-degree level is slightly more popular amongst those who studied full-time than those who studied part-time: 60.8% of those who had studied full-time continued to study, compared to 44.6% of those who had studied part-time.

#### **Employment destinations**

Six months after graduation, 61.1% of Fd graduates had progressed into employment either as a primary activity (36.8%) or combined with study (24.3%).

The types of occupations that 2009/10 Fd graduates went into mirror the previous year's survey. Graduates entered a wide range of sectors, which demonstrates both the relevance of the Fd to the workplace and the diversity and breadth of Fd courses available. As Fds are vocational, Fd graduates usually seek to find employment related to their subject, although some may take the transferrable skills they have developed during their degree and move into new occupational areas.

The DLHE survey is conducted 6 months after graduation, but the evidence from longitudinal surveys also indicates that Fd graduates achieve excellent employment destinations and career progression. The Higher Education Statistics Agency (HESA) coordinated a longitudinal Destinations survey of those who graduated during 2004/5, following-up graduates three-and-a-half years after qualifying and included information on Foundation degree graduates<sup>4</sup>. This showed that 91.2% of the Fd graduates who responded were in employment after three-and-a-half years. As a significant number of Fd graduates from 2004/5 progressed into further study it can be concluded that a high percentage of these progressed into employment on successful completion of their courses. The Longitudinal DLHE was carried out again in 2011, with a sample of those who graduated in 2006/07 being asked about their current circumstances. The results of this survey were published in September 2011.

#### Trends

FD graduates again completed courses in a wide range of subject areas including; Education, Design Studies, Social Work, Engineering, Materials Technology, Computer Science, Sports Science, Nursing, Agriculture and other subjects allied to medicine.

Among full-time entrants, academic studies in education was the most common subject area, studied by 16.3% of the cohort. Design studies was the second most popular choice for full-time students, but social

work was the second most popular for part-time students and across the whole cohort.

In August 2010, a new study by the (QAA) noted that Foundation "programmes had been developed in new and innovative disciplines such as Sport Coaching Rugby, Child and Adolescent Mental Health, and Marine Operations Programmes", and that "[t]he development of Foundation Degrees has strengthened links with employers, ... demonstrated by nearly 50 cases of good practice in employer engagement and work-based learning reported". 5

#### Reference

- Foundation Degree Qualification Benchmark. May 2010 QAA www.qaa.ac.uk
- 2. We can Work it Out, Rebecca Attwood 2010 *Times Higher Education*, 2nd September 2010
- 3. Foundation degrees Key statistics 2001-02 to 2009-10 HEFCE. www.hefce.ac.uk/pubs/hefce/2010/10\_12/
- Longitudinal Destinations of Leavers from Higher Education Report 2004/05, HESA published 2009 www.hesa.ac.uk/index.php/component/option,com\_pubs/ Itemid,286/task,show\_year/publd,1714/versionId,54/yearId,261/
- QAA Information bulletin 2010: Integrated quality and enhancement review (IQER) Foundation degrees www.qaa.ac.uk/Publications/InformationAndGuidance/Documents/ IBFoundationDegrees.pdf

#### Further reading

Your Foundation Degree: What Next? Abbott.N. 2009 www.prospects.ac.uk/links/yourFoundation - Written by a higher education careers adviser, this provides detailed information about employment and study options with a Foundation Degree.

What is a Foundation Degree? -

what is a Foundation Degree? -

www.higherlearningatwork.org/?page\_id=20

#### **Useful** websites

www.higherlearningatwork.org/ - Higher Learning At Work, replaces the Foundation Degree Forward site, with lots of information about Foundation degrees

www.findfoundationdegree.co.uk - to search Foundation Degree courses www.direct.gov.uk - click the Education and Learning section for information on higher education options

### **Case Study**

#### Britta, Assistant warden

Britta is an assistant warden at the National Trust. She has an FdSc in Conservation and Countryside Management from the University of the West of England, Hartpury College.

Straight after finishing university I started volunteering with the National Trust for two/three days per week. After seven months I had the chance to apply for a post covering maternity leave as an assistant warden - and got it. Since the return of my colleague, my contract has been extended for another three months.

A degree or a Foundation degree in conservation or a similar subject is usually an essential criterion for getting a job in this sector. My studies gave me very good grounding in ecology, conservation and rural issues which are necessary to understand the reasons and impacts of the work.

Since working with the National Trust I gained my chainsaw and brushcutter licences and attended a first aid course, all essential qualifications for the job. I'm also working towards an NVQ 2 in Environmental Conservation which will prove to future employers that I am capable of the various practical aspects of the job and am aware of health and safety, manual handling, adequate communication and much more

I would love to continue working as a warden (or ranger, as we will soon be called in the National Trust) and eventually be responsible for a specific site or property.

I continuously learn more about the species and habitats we protect and have been on courses to identify wild flowers and grasses, sedges and rushes. But one of the aspects I enjoy most is the daily contact with our visitors, meeting and greeting them and giving out information about the sites and our work.

Everyone in the sector is very committed to conservation and to their job; we have to be, as the pay doesn't reflect all of our expertise and hard work. The warden's job is very reputable among the general public, and people often comment on how great our job is. Seeing wildlife thriving and people enjoying our sites is a great reward for all the hard work we put in and makes me very proud.

The essential advice for students has to be to get work experience. I did three relevant work placements during my studies which provided me with invaluable experience and contacts. Expect to volunteer for a minimum of six months after graduation before getting your first job; everyone I know in the sector went through it and often for a lot longer than that. Another piece of advice is to get some licences under your belt to improve your chances. Typical licences required are chainsaw, brushcutter, pesticides, first aid, tractor and trailer. They are expensive but you might get a discount at your college, get a grant (I got my chainsaw licence through the Lantra Women and Work programme) or get the organisation you volunteer for to invest in your career.

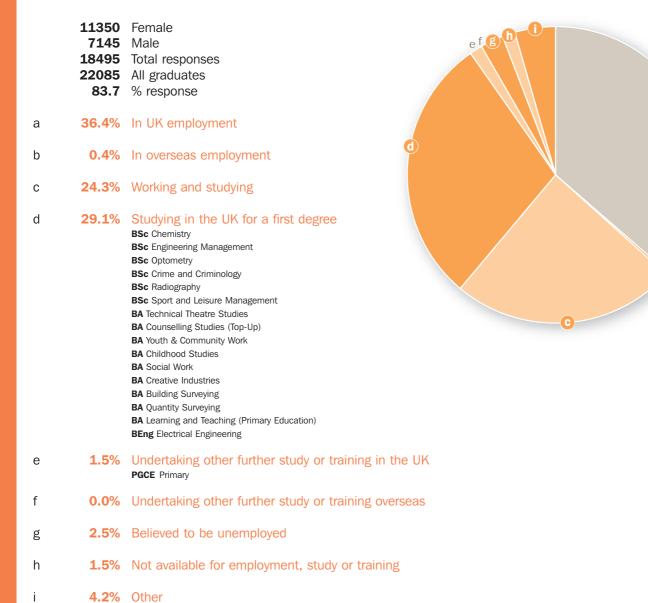
Table 1. Destinations of Foundation degree qualifiers from 2010, six months after graduation

Source: DLHE 2009/10	Numbers graduating (survey respondents)	Entering employment	Entering further study/training	Working and studying	Unemployed at time of survey	Other
Foundation Degree	18495	36.8%	30.6%	24.3%	2.5%	5.8%

# Foundation degrees

**Survey response** 

**GRADUATES FROM 2010** 



### Top ten most popular subjects for Foundation degree qualifiers from 2010 Source: DLHE 2009/10

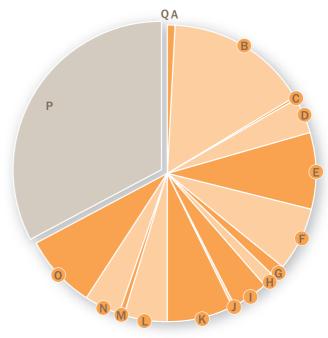
% as total number of Foundation Degree qualifiers

ACADEMIC STUDIES IN EDUCATION	16.3%	NURSING	3.8%
SOCIAL WORK	8.0%	MANAGEMENT STUDIES	3.8%
DESIGN STUDIES	5.3%	SOCIAL POLICY	3.6%
BUSINESS STUDIES	4.1%	SPORTS SCIENCE	3.4%
HOSPITALITY, LEISURE, TOURISM AND TRANSPORT	3.8%	OTHERS IN SUBJECTS ALLIED TO MEDICINE	2.8%

# Foundation degrees

GRADUATES FROM 2010

	4130 2675 6805	Female Male Total
Α	1.0%	Marketing, Sales and Advertising Professionals Public Relations Account Executive, a PR and communications company
В	15.4%	Commercial, Industrial and Public Sector Managers Social Services Manager Nursery Manager Store Manager Trainee Assistant Manager, Mitchell & Butlers
С	0.3%	Scientific Research, Analysis & Development Professionals Consumer Products Analyst
D	3.9%	Engineering Professionals Production Engineer Maintenance Engineer Plant Manager Measurement Surveyor
E	8.5%	Health Professionals and Associate Professionals Optical Dispenser, Vision Express Dental Technician, a dental laboratory
F	6.9%	Education Professionals Learning Support Worker Peripatetic Inclusion Mentor, SERCO Functional Skills Lecturer, a further education college Dance Teacher NVQ Assessor
G	1.4%	Business and Financial Professionals and Associate Professionals UK Business Development Manager Account Manager
Н	1.4%	Information Technology Professionals
I	3.9%	Arts, Design, Culture and Sports Professionals
J	0.2%	Legal Professionals
K	7.1%	Social & Welfare Professionals Antisocial Behaviour Officer, a housing trust Resident Involvement Officer, a housing trust Counsellor
L	4.8%	Other Professionals, Associate Professional and Technical Occupations Laboratory Technician, a baggage handling systems and services company Quality Assurance Technician, Royal Air Force
М	0.5%	Numerical Clerks and Cashiers
N	3.9%	Other Clerical and Secretarial Occupations
0	8.1%	Retail, Catering, Waiting and Bar Staff
P	32.7%	Other Occupations Police Constable, Metropolitan Police Complementary Therapist, self employed Nursery Nurse
Q	0.1%	Unknown Occupations



### **Further breakdown**

Other Occupations

CHILDCARE AND RELATED PERSONAL SERVICES	14.0%	
POLICE OFFICERS (SERGEANT AND BELOW)	6.1%	
IEALTHCARE AND RELATED PERSONAL SERVICES	3.0%	
CUSTOMER SERVICE OCCUPATIONS		
NIMAL CARE SERVICES	0.7%	
EISURE AND TRAVEL SERVICE OCCUPATIONS	0.7%	
OTHER OCCUPATIONS	7.1%	

# CHOOSE PROSPECTS





# Explore the Courses

**Read** 







find your perfect graduate job at prospects.ac.uk

When it comes to graduate careers there's a lot to talk about Your complete guide to graduate jobs How to create the perfect job application Your final year planner Hundreds of company profiles Insight into the graduate job market Professional bodies that can enhance your career Recruitment fairs and networking Graduate schemes and placements Insight into temping and recruitment agencies Hundreds of the best graduate jobs









Whether you need a job, a course or careers advice, Prospects can help with a range of publications, digital services and web-based information and advice.

Start planning your career today at www.prospects.ac.uk

