Jordan Journal of Biological Sciences

First record of *Lyphira heterograna* (Ortmann, 1892) from the North West of the Arabian Gulf

Tariq H.Y. Al-Maliky^{1,*} and Anwar M.J. Al-Maliky²

¹Marine Biology Department, Marine Science Centre, University of Basrah, Iraq; ²Biology Department, College of Education for Pure Science, University of Basrah, Iraq.

Received March 2, 2020; Revised May16, 2020; Accepted May 16, 2020

Abstract

One male specimen of the species *Lyphira heterograna* (Ortmann, 1892) was recorded for the first time in October 2016 from Iraqi coast, North West of the Arabian Gulf, outside its known distribution range in the Indian and Pacific Oceans. The present specimen agrees morphologically with the original description of *L. heterograna* in key diagnostic characters and should be considered a range extension for the species and a new record for the region.

Keywords: Arabian Gulf, Crustacea, Leucosiidae, Lyphira heterograna.

1. Introduction

The genus *Lyphira* was described in detail by Galil (2009) based on studies of crabs of the family Leucosiidae found in the Indian Ocean. In her revision of this genus, Galil (2009) reclassified its genera from *Philyra* to *Lyphira* and established that the species had a wide distribution range across the Indian and western Pacific Ocean, including Japan, Taiwan, China, Malaysia, Indonesia, Philippines, East China Sea. In the Arabian Gulf, the genus *Lyphira* had been thought to be represented solely by the species *Lyphira perplexa* Galil, 2009 (Naderloo, 2017, Al-Maliky, 2020).

Recently, there has been a drive to identify the Leucosiid crabs from the Iraqi coast, on the North West of the Arabian Gulf (Al-Khafaji *et al.*, 2017; Yasser and Naser, 2019; Al-Maliky, 2020, Al-Maliky and Luísa, 2020). In this time, six species were recorded, namely: *Ixa holthuisi* Tirmizi, 1970, *Arcania erinacea* Fabricius, 1787, *Seulocia anahita* Galil, 2005, *Hiplyra sagitta* Galil,

2009, Lyphira perplexa Galil, 2009 and Hiplyra elegans Galil, 2009.

The aim of the present paper is to confirm the identification of *Lyphira heterograna* for the first time in the Arabian Gulf, far outside its previously accepted distribution range.

2. Materials and Methods

One male specimen of *Lyphira heterograna* was collected a live in October 2016 at sampling location 29° 53' 35.9736'' N, 48° 35' 28.9212'' E (Fig. 1), by trawl net in 3-13 m of water depths. The specimen was preserved in 70-80% alcohol solution and deposited in the Department of Marine Biology, Marine Science Center, University of Basrah, Iraq. Specimen was photographed using the stereomicroscope (Carl Zeiss - Stemi 2000-C), equipped with a digital camera (Canon G 10 Wide 52 mm). The specimen was identified based on a comparison of morphological characteristics outlined for *L. heterograna* by: Ortmann (1892), Shen (1932) and Galil, (2009).

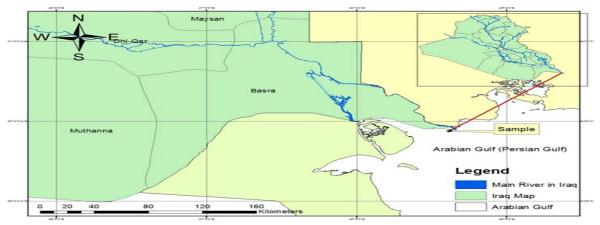


Figure 1. Map representing the study site in the Iraqi coast, Arabian Gulf

^{*} Corresponding author e-mail: tariq.hataab@yahoo.com.

3. Material examined

Single damaged male, (carapace only): Carapace Length 12.60 mm, Carapace Width 13.22 mm.

4. Result and Discussion

Systematic Treatment

Order Decapoda Latreille, 1802 Family Leucosiidae Samouelle, 1819 Subfamily Philyrinae Rathbun, 1937

Genus Lyphira Galil, 2009

Lyphira heterograna (Ortmann, 1892)

Philyra globulosa – H. Milne Edwards 1837: 132, pl. 24, fig. 4; Philyra heterograna Ortmann, 1892: 582, pl. 26, fig. 17; Philyra globosa – Lanchester 1900: 764; Philyra peitahoensis Shen, 1932: 18, pl. 1.1-2, text figs 10-12, 16b; Philyra anatum – Rathbun 1910: 312; Philyra acutidens Chen, 1987: 195, fig. 1.

Description of single male specimen

Carapace bearing minute granules, hepatic, branchial and intestinal regions with prominent granules (Fig. 2A); frontal margin slightly granulated; epistome slightly arcuate at anterior margin, inner angles of afferent branchial canals not prominent; external maxillipeds well granulated. Pterygostomian region prominently granulated (Fig. 2B). Anterior margin of abdominal sulcus prominently granulated. Fused abdominal segments 2-6 minutely granulated (Fig. 2B); male gonopod with a digitate apical process (Fig. 3A,B).

Note: Other appendages such as chelipeds and periopods were lost during collection.

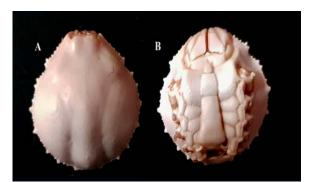


Figure 2. *Lyphira heterograna* (Ortmann, 1892) A, dorsal view; B, ventral view.

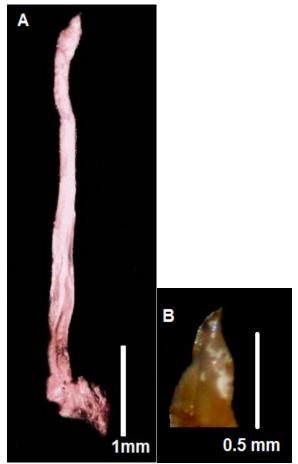


Figure 3. First male gonopod of *Lyphira heterograna* (Ortmann, 1892): A. whole gonopod; B. close-up of apical process.

5. Remarks

Only one species of the genus *Lyphira* was known from the Arabian Gulf, the species *Lyphira perplexa* (Naderloo, 2017, Al-Maliky, 2020). *Lyphira heterograna* can be easily separated from *L. perplexa* by its smaller body size and the digitate apical process of the first male gonopod. In *L. perplexa* the first gonopod has a flattened, squat, distally rounded apical process. The present specimen represents the first record of the species *L. heterograna* outside its previously known distribution range in the Indian and western Pacific Ocean and marks the first record of *L. heterograna* in the Arabian Gulf.

Distribution of Lyphira heterograna (Ortmann, 1837)

Japan, Taiwan, China, Malaysia, Indonesia, Philippines, East China Sea, and the Arabian Gulf, as in the present study.

References

Al-Khafaji, K.K.S., Abdul-Sahib, I.M. and Ajeel, S.G. 2017. First records of Leucosiid crabs: *Hiplyra sagitta* (Galil, 2009) from Iraqi Coast, NW-Arabian Gulf. International Journal of Aquaculture, 7 (22): 139-142.

Al-Maliky, T.H.Y. 2020. New records of Leucosiid crabs *Lyphira perplexa* Galil, 2009 (Crustacea; Decapoda; Leucosiidae) in the northwestof the Arabian Gulf, Iraq. OCEAN LIFE, 3 (2): 1-3.

Al-Maliky, T.H.Y. and Luísa, P. C. 2020. First record of *Hiplyra elegans* (Gravier, 1920), (Crustacea; Decapoda; Leucosiidae) in the northwestof the Arabian Gulf, Iraq. Revista Meio Ambiente e Sustentabilidade, 9(19): 8 p.

Chen H. 1987. On two new species of Leucosiidae (Crustacea, Brachyura) from the Chinese waters. Studia Marina Sinica, 28: 195-203.

Galil, B.S. 2009. An examination of the genus *Philyra* Leach, 1817 (Crustacea, Decapoda, Leucosiidae) with descriptions of seven new genera and six new species. Zoosystema, 31(2): 279-320

Lanchester W.F. 1900. On a collection of crustaceans made at Singapore and Malacca. Part I. Crustacea Brachyura. Proceedings of the Zoological Society of London, 1900: 719-770.

Milne Edwards H. 1836-1844. Les Crustacés, in CUVIER G. (ed.), Le regne animal distribue d'apres son organisation, pour servir de base a l'histoire naturelle des animaux, et d'introduction a l'anatomie comparee. Edition accompagnee de planches gravees, representant les types de tous les genres, les caracteres distinctifs des divers groupes et les modifications de structure sur lesquelles repose cette classification. 4e édition, 17. Fortin, Masson et Cie, Libraires, Paris: 1-278; Atlas, pls 1-80 (see Cowan [1976: 60] for details on the publication dates).

Naderloo, R. 2017. Atlas of crabs of the Persian Gulf. Springer Verlag, 1–443. DOI 10.1007/978-3-319-49374-9

Ortmann A. 1892. Die Abtheilungen Hippidea, Dromiidea und Oxystomata. Die Decapoden-Krebse des Strassburger Museums, mit besonderer Berücksichtigung der von Herrn Dr. Döderlein bei Japan und bei den LiuKiu-Inseln gesammelten und z. Z. im Strassburger Museum aufbewahrten Formen. V. eil. Zoologische Jahrbucher, Abtheilung fur Systema- tik, Geographie und Biologie deriere 6: 532-588, pl. 26.

Rathbun, M.J. 1910. — V. Brachyura, in the danish expedition to siam 1899-1900. Det kongelige danske videnskabernes selskabs Skrifter. Naturvidenskabelig og mathematisk afdeling, 5 (4): 303-367

Shen C.J. 1932. The brachyuran Crustacea of North China. Zoologia Sinica, 9(1): 1-300.

Yasser, A. and Naser, M. 2019. First report of leucosiid crabs (Decapoda, Brachyura) from the Iraqi coast of the Persian Gulf. Journal of Biological Studies, 2(1): 25-30.