

On Space-Time Inversion Invariance and its Relation to Non-Dissipatedness of a CESE Core Scheme

Sin-Chung Chang Glenn Research Center, Cleveland, Ohio

NASA STI Program . . . in Profile

Since its founding, NASA has been dedicated to the advancement of aeronautics and space science. The NASA Scientific and Technical Information (STI) program plays a key part in helping NASA maintain this important role.

The NASA STI Program operates under the auspices of the Agency Chief Information Officer. It collects, organizes, provides for archiving, and disseminates NASA's STI. The NASA STI program provides access to the NASA Aeronautics and Space Database and its public interface, the NASA Technical Reports Server, thus providing one of the largest collections of aeronautical and space science STI in the world. Results are published in both non-NASA channels and by NASA in the NASA STI Report Series, which includes the following report types:

- TECHNICAL PUBLICATION. Reports of completed research or a major significant phase of research that present the results of NASA programs and include extensive data or theoretical analysis. Includes compilations of significant scientific and technical data and information deemed to be of continuing reference value. NASA counterpart of peer-reviewed formal professional papers but has less stringent limitations on manuscript length and extent of graphic presentations.
- TECHNICAL MEMORANDUM. Scientific and technical findings that are preliminary or of specialized interest, e.g., quick release reports, working papers, and bibliographies that contain minimal annotation. Does not contain extensive analysis.
- CONTRACTOR REPORT. Scientific and technical findings by NASA-sponsored contractors and grantees.

- CONFERENCE PUBLICATION. Collected papers from scientific and technical conferences, symposia, seminars, or other meetings sponsored or cosponsored by NASA.
- SPECIAL PUBLICATION. Scientific, technical, or historical information from NASA programs, projects, and missions, often concerned with subjects having substantial public interest.
- TECHNICAL TRANSLATION. Englishlanguage translations of foreign scientific and technical material pertinent to NASA's mission.

Specialized services also include creating custom thesauri, building customized databases, organizing and publishing research results.

For more information about the NASA STI program, see the following:

- Access the NASA STI program home page at http://www.sti.nasa.gov
- E-mail your question via the Internet to *help@sti.nasa.gov*
- Fax your question to the NASA STI Help Desk at 301–621–0134
- Telephone the NASA STI Help Desk at 301–621–0390
- Write to:
 NASA STI Help Desk
 NASA Center for AeroSpace Information
 7121 Standard Drive
 Hanover, MD 21076–1320



On Space-Time Inversion Invariance and its Relation to Non-Dissipatedness of a CESE Core Scheme

Sin-Chung Chang Glenn Research Center, Cleveland, Ohio

Prepared for the 42nd Joint Propulsion Conference and Exhibit cosponsored by the AIAA, ASME, SAE, and ASEE Sacramento, California, July 9–12, 2006

National Aeronautics and Space Administration

Glenn Research Center Cleveland, Ohio 44135

This work was sponsored by the Fundamental Aeronautics Program at the NASA Glenn Research Center.

Level of Review: This material has been technically reviewed by technical management.

Available from

NASA Center for Aerospace Information 7121 Standard Drive Hanover, MD 21076–1320 National Technical Information Service 5285 Port Royal Road Springfield, VA 22161

Available electronically at http://gltrs.grc.nasa.gov

On Space-Time Inversion Invariance and its Relation to Non-Dissipatedness of a CESE Core Scheme

Sin-Chung Chang National Aeronautics and Space Administration Glenn Research Center Cleveland, Ohio 44135

Abstract

The core motivating ideas of the space-time CESE method are clearly presented and critically analyzed. It is explained why these ideas result in all the simplifying and enabling features of the CESE method. A thorough discussion of the *a* scheme, a two-level non-dissipative CESE solver of a simple advection equation with two independent mesh variables and two equations per mesh point is also presented. It is shown that the scheme possesses some rather intriguing properties such as: (i) its two independent mesh variables separately satisfy two decoupled three-level leapfrog schemes and (ii) it shares with the leapfrog scheme the same amplification factors, even though the *a* scheme and the leapfrog scheme have completely different origins and structures. It is also explained why the leapfrog scheme is not as robust as the *a* scheme. The amplification factors/matrices of several non-dissipative schemes are carefully studied and the key properties that contribute to their non-dissipatives are clearly spelled out. Finally we define and establish space-time inversion (STI) invariance for several non-dissipative schemes is a result of their STI invariance.

1. Introduction

The space-time conservation element and solution element (CESE) method is a high-resolution and genuinely multidimensional method for solving conservation laws [1–71]. Its nontraditional features include: (i) a unified treatment of space and time; (ii) the introduction of conservation elements (CEs) and solution elements (SEs) as the vehicles for enforcing space-time flux conservation; (iii) a novel time marching strategy that has a space-time staggered stencil at its core and, as such, fluxes at an interface can be evaluated without using any interpolation or extrapolation procedure (which, in turn, leads to the method's ability to capture shocks without using Riemann solvers); (iv) the requirement that each scheme be built from a non-dissipative core scheme and, as a result, the numerical dissipation can be controlled effectively; and (v) the fact that mesh values of the physical dependent variables and their spatial derivatives are considered as independent marching variables to be solve for simultaneously. Note that CEs are non-overlapping spacetime subdomains introduced such that (i) the computational domain can be filled by these subdomains; and (ii) flux conservation can be enforced over each of them and also over the union of any combination of them. On the other hand, SEs are space-time subdomains introduced such that (i) the boundary of each CE can be divided into several component parts with each of them belonging to a unique SE; and (ii) within a SE, any physical flux vector is approximated using simple smooth functions. In general, a CE does not coincide with a SE.

Without using flux-splitting or other special techniques, since its inception in 1991 [1] the unstructuredmesh compatible CESE method has been used to obtain numerous accurate 1D, 2D and 3D steady and unsteady flow solutions with Mach numbers ranging from 0.0028 to 10 [51]. The physical phenomena modeled include traveling and interacting shocks, acoustic waves, vortex shedding, viscous flows, detonation waves, cavitation, flows in fluid film bearings, heat conduction with melting and/or freezing, electrodynamics, MHD vortex, hydraulic jump, crystal growth, and chromatographic problems [3–71]. In particular, the rather unique capability of the CESE method to resolve both strong shocks and small disturbances (e.g., acoustic waves) simultaneously [13,15,16] makes it an effective tool for attacking computational aeroacoustics (CAA) problems. Note that the fact that second-order CESE schemes can solve CAA problems accurately is an exception to the commonly-held belief that a second-order scheme is not adequate for solving CAA problems. Also note that, while numerical dissipation is needed for shock capturing, it may also result in annihilation of small disturbances. Thus a solver that can handle both strong shocks and small disturbances simultaneously must be able to overcome this difficulty.

In spite of its nontraditional features and potent capabilities, the core ideas of the CESE method are simple. In fact, all of its key features are the inescapable results of an honest pursuit driven by these simple ideas. The first and foremost is the belief that the method must be solid in physics. As such, in the CESE development, conservation laws are enforced locally and globally in their natural space-time unity forms for 1D, 2D and 3D cases. Moreover, because *direct* physical interaction generally occurs only among the immediate neighbors, use of the simplest stencil also becomes a CESE requirement. Obviously, this requirement is also very helpful in simplifying boundary-condition implementation.

The second idea is derived from the realization that stability and accuracy are two competing issues in time-accurate computations, i.e., too much numerical dissipation would degrade accuracy while too little of it will cause instability. In other words, to meet both accuracy and stability requirements, computation must be performed away from the edge ("cliff") of instability but not too far from it. This represents a real dilemma in numerical method development. As an example, schemes with high-order accuracy generally has high accuracy and low numerical dissipation. However, it is susceptible to instability. In fact, in dealing with complicated real-world problems, stability of these schemes often is difficult to maintain without resorting to ad hoc treatments. To confront this issue head-on, in CESE development, it is required that a solver be built from a non-dissipative (i.e., neutrally stable) core scheme. By definition, computations involving a neutrally stable scheme are performed right on the edge of instability and therefore the numerical results generated are non-dissipative core scheme can be adjusted using some built-in parameters. Note that the above idea also plays an essential role in the recent successful development of a family of Courant number insensitive schemes [59,61,64,65,67].

Other CESE ideas are: (i) the flux at an interface be evaluated in a simple and consistent manner; (ii) genuinely multidimensional schemes be built as simple, consistent and straightforward extensions of 1D schemes; (iii) triangular and tetrahedral meshes be used in 2D and 3D cases, respectively, so that the method is compatible to the simplest unstructured meshes and thus can be used to solve problems with complex geometries; and (iv) logical structures and approximation techniques used be as simple as possible, and special techniques that has only limited applicability and may cause undesirable side effects be avoided. Fortunately for the CESE development, as it turns out, the realization of the above lesser ideas (i)–(iv) follows effortlessly from that of the first two core ideas.

From the above review, it is seen that the most critical task in the CESE development is to develop conservation-law enforcing and neutrally stable schemes. To give a preview over how this was accomplished, consider the simple advection equation

$$\frac{\partial u}{\partial t} + a \frac{\partial u}{\partial x} = 0 \tag{1.1}$$

where $a \neq 0$ is a constant. Let $x_1 = x$, and $x_2 = t$ be considered as the coordinates of a two-dimensional Euclidean space E_2 . Then, because Eq. (1.1) can be expressed as $\nabla \cdot \vec{h} = 0$ with $\vec{h} \stackrel{\text{def}}{=} (au, u)$, Gauss' divergence theorem in the space-time E_2 implies that Eq. (1.1) is the differential form of the integral conservation law

$$\oint_{S(V)} \vec{h} \cdot d\vec{s} = 0 \tag{1.2}$$

As depicted in Fig. 1, here (i) S(V) is the boundary of an arbitrary space-time region V in E_2 , and (ii) $d\vec{s} = d\sigma \vec{n}$ with $d\sigma$ and \vec{n} , respectively, being the area and the unit outward normal of a surface element on S(V). Note that: (i) because $\vec{h} \cdot d\vec{s}$ is the space-time flux of \vec{h} leaving the region V through the surface element $d\vec{s}$, Eq. (1.2) simply states that the total space-time flux of \vec{h} leaving V through S(V) vanishes; (ii) in E_2 , $d\sigma$ is the length of a line segment on the simple closed curve S(V); and (iii) all mathematical operations can be carried out as though E_2 were an ordinary two-dimensional Euclidean space. It is well known that a solution to Eq. (1.1) (or Eq. (1.2)) represents non-dissipative data propagation along its characteristic lines defined by dx/dt = a. Moreover, as will be further discussed in Sec. 4, Eq. (1.1) is invariant under space-time inversion (STI), i.e., it transforms back to itself if x and t are replaced by -xand -t, respectively. Note that, in physics, STI invariance generally is referred to as PT invariance where P denotes parity (i.e., a mirror-image or spatial-reflection operation) while T denotes a time-reversal operation.

From the above observations, it is obvious to the current author that non-dissipative behavior of the physical solutions to Eq. (1.1) will be preserved by the numerical solutions generated by a solver of Eq. (1.1) only if the solver also possesses the same STI invariance property. In other words, a non-dissipative solver of Eq. (1.1) must be STI invariant in some yet-to-be-defined sense. This conviction was further enhanced by the observation that the configurations of the stencils of all classical non-dissipative solvers of Eq. (1.1) such as the Wendroff [p.503, 72], the Crank-Nicolson [p.504, 72] and the leapfrog [p.100, 73] schemes do not change under space-time inversion while those of dissipative solvers of Eq. (1.1) such as the Lax scheme [p.97, 73] do change under space-time inversion. The preliminary results of a study along this line of thoughts were presented in a conference that took place in 1992 [2].

In a 1993 AIAA paper [74], the concept of STI invariance was also used by Thomas and Roe^{*} to construct non-dissipative numerical schemes. (note: for the case where space-time is a 2D Euclidean space E_2 , STI invariance is equivalent to the rotational symmetry referred to in [74]. However, in a Euclidean space of odd dimension, STI invariance and rotational symmetry are different because, in E_N , the determinant of the transformation matrix for STI is $(-1)^N$ while that for a proper rotation is always 1). In a 1994 ICASE report [75], the concept of STI invariance is again used by Roe to construct non-dissipative linear Bicharacteristic schemes.

In addition to the non-dissipative property referred to above, a solution to Eq. (1.1) also possesses the following properties: (i) it is completely determined by the data specified at the initial time level; (ii) its value at a spatial point at a later time has a finite domain of dependence (a point) at an earlier time. As such, in the initial CESE development, the focus is on the construction of an ideal core solver of Eq. (1.1) that is flux-conserving and also possesses the properties similar to those listed above, i.e., a flux-conserving two-level, explicit and non-dissipative solver. For a reason to be presented in Sec. 4, none of classical solvers meets the above requirement. Fortunately, by utilizing the concept of STI invariance, we are able to construct such an ideal scheme which is referred to as the *a* scheme. It is a two level scheme with two independent mesh variables and two equations per mesh point.

The rest of the paper is organized as follows: In sec. 2, a thorough discussion of the *a* scheme and its many equivalent forms is given. In addition, we establish a rather surprising result, i.e., the two independent mesh variables u_j^n and $(u_{\bar{x}})_j^n$ of the *a* scheme separately satisfy two decoupled leapfrog schemes Eqs. (2.23) and (2.24) even though the *a* scheme and the leapfrog scheme have completely different origins and structures. We also explain why the leapfrog scheme is not as robust as the *a* scheme. In Sec. 3, we study the amplification factors/matrices of several non-dissipative schemes and point out the key properties that contribute to their non-dissipatedness. In Sec. 4, we define and establish STI invariance for each of the schemes discussed in Sec. 3 and show that their non-dissipatedness is a result of their STI invariance. Conclusions and discussions are given in Sec. 5. Finally, a computer code which can be used to verify Eqs. (2.23) and (2.24) numerically is listed in Appendix.

2. The *a* scheme and the leapfrog scheme

To proceed, consider the set Ω_1 of space-time staggered mesh points (j, n) (dots in Fig. 2(a)), where

$$\Omega_1 \stackrel{\text{def}}{=} \{(j,n) | j, n = 0, \pm 1, \pm 2, \pm 3, \dots, \text{ and } (j+n) \text{ is an odd integer} \}$$
(2.1)

Each $(j, n) \in \Omega_1$ is associated with a solution element, i.e., SE(j, n). By definition, SE(j, n) is the *interior* of the *space-time* region bounded by a dashed curve depicted in Fig. 2(b). It includes a horizontal line segment, a vertical line segment, and their immediate neighborhood.

1.0

^{*} A participant of the 23rd Conference on Modeling and Simulation, April 30-May 1, 1992, Pittsburgh, PA. He was in the audience when the paper [2] was presented by this author, and participated in the discussion afterward.

At this juncture, the reader is warned that the notation used here may differ from that used in the previous CESE papers [1-71]. In particular, (i) the mesh indices j and n are only allowed to be whole integers here; and (ii) the spatial and temporal intervals that are denoted by $\Delta x/2$ and $\Delta t/2$, respectively, in [1-71] are represented by Δx and Δt , respectively, here. These changes are introduced so that the CESE schemes and traditional schemes to be discussed here can be compared on the same footing.

Let $(x,t) \in SE(j,n)$. Then Eq. (1.2) will be simulated numerically assuming that u(x,t) and h(x,t), respectively, are approximated by

$$u^*(x,t;j,n) \stackrel{\text{def}}{=} u_j^n + (u_x)_j^n (x-x_j) + (u_t)_j^n (t-t^n)$$
(2.2)

and

$$\vec{h}^{*}(x,t;j,n) \stackrel{\text{def}}{=} \left(au^{*}(x,t;j,n), \, u^{*}(x,t;j,n) \right)$$
(2.3)

Note that: (i) u_j^n , $(u_x)_j^n$, and $(u_t)_j^n$ are constants in SE(j, n), and they can be considered as the numerical analogies of the values of u, $\partial u/\partial x$, and $\partial u/\partial t$ at the mesh point (j, n), respectively, (ii) (x_j, t^n) are the coordinates of the mesh point (j, n) with $x_j = j \Delta x$ and $t^n = n \Delta t$, and (iii) Eq. (2.3) is the numerical analogy of the definition $\vec{h} = (au, u)$.

Let $u = u^*(x, t; j, n)$ satisfy Eq. (1.1) within SE(j, n). Then one has $(u_t)_j^n = -a(u_x)_j^n$. As a result, Eq. (2.2) reduces to

$$u^{*}(x,t;j,n) = u_{j}^{n} + (u_{x})_{j}^{n} \left[(x-x_{j}) - a \left(t-t^{n}\right) \right]$$
(2.4)

i.e., u_i^n and $(u_x)_i^n$ are the only independent mesh variables associated with (j, n).

Let E_2 be divided into non-overlapping rectangular regions (see Fig. 2(a)) referred to as basic conservation elements (BCEs). As depicted in Figs. 2(c)-2(e), (i) each $(j,n) \in \Omega_1$ is assigned with two BCEs, i.e., $CE_{-}(j,n)$ and $CE_{+}(j,n)$; (ii) each BCE has one and only one pair of diagonally opposite vertices which belong to Ω_1 ; (iii) the space-time E_2 can be filled by $CE_{-}(j,n)$ and $CE_{+}(j,n)$, $(j,n) \in \Omega_1$; and (iv) CE(j,n), which is the union of $CE_{-}(j,n)$ and $CE_{+}(j,n)$, is referred to as a compounded conservation element (CCE). Let the flux of \vec{h}^* conserve over all BCEs, i.e.,

$$\oint_{S(CE_+(j,n))} \vec{h}^* \cdot d\vec{s} = 0, \qquad (j,n) \in \Omega_1$$
(2.5)

and

$$\oint_{S(CE_{-}(j,n))} \vec{h}^* \cdot d\vec{s} = 0, \qquad (j,n) \in \Omega_1$$
(2.6)

Note that, among the line segments forming the boundary of $CE_{-}(j,n)$, \overline{AB} and \overline{AD} belong to SE(j,n), while \overline{CB} and \overline{CD} belong to SE(j-1, n-1). Similarly, the boundary of $CE_{+}(j,n)$ belongs to either SE(j,n)or SE(j+1, n-1). With the aid of the above observations and Eqs. (2.3) and (2.4), it can be shown that Eqs. (2.5) and (2.6) are equivalent to

$$(1-\nu)\left[u+(1+\nu)u_{\bar{x}}\right]_{j}^{n} = (1-\nu)\left[u-(1+\nu)u_{\bar{x}}\right]_{j+1}^{n-1}, \qquad (j,n) \in \Omega_{1}$$
(2.7)

and

$$(1+\nu)\left[u-(1-\nu)u_{\bar{x}}\right]_{j}^{n} = (1+\nu)\left[u+(1-\nu)u_{\bar{x}}\right]_{j=1}^{n-1}, \qquad (j,n) \in \Omega_{1}$$
(2.8)

respectively. Here: (i) $\nu \stackrel{\text{def}}{=} a \Delta t / \Delta x$ is the Courant number; (ii)

$$(u_{\bar{x}})_j^n \stackrel{\text{def}}{=} \frac{\Delta x}{2} (u_x)_j^n \tag{2.9}$$

and (iii) to simplify notation, in the above and hereafter we adopt a convention that can be explained using an expression on the left side of Eq. (2.7) as an example, i.e.,

$$[u + (1 + \nu)u_{\bar{x}}]_j^n = u_j^n + (1 + \nu)(u_{\bar{x}})_j^n$$

At this juncture, note that:

(a) Because

$$\frac{\partial u}{\partial \bar{x}} = \frac{\Delta x}{2} \frac{\partial u}{\partial x}$$

if $\bar{x} \stackrel{\text{def}}{=} x/(\Delta x/2)$, the normalized parameter $(u_{\bar{x}})_j^n$ may be interpreted as the numerical analogy of the value at (j, n) of the derivative of u with respect to the normalized coordinate \bar{x} .

- (b) Derivation of Eqs. (2.7) and (2.8) can be facilitated by the following observations: because $u^*(x, t; j, n)$ is linear in x and t, it can be shown that the total flux of \vec{h}^* leaving $CE_-(j, n)$ or $CE_+(j, n)$ through any of the four line segments that form its boundary is equal to the scalar product of the vector \vec{h}^* evaluated at the midpoint of the line segment and the "surface" vector (i.e., the unit outward normal multiplied by the length) of the line segment.
- (c) By definition, point *B* depicted in Fig. 2(c) does not belong to either SE(j, n) or SE(j-1, n-1), i.e., \vec{h}^* is not defined there. However, this is not a problem for flux evaluation over \overline{AB} or \overline{CB} because the value of \vec{h}^* at an isolated point does not contribute to the flux of \vec{h}^* over a finite line segment.

Let $1 - \nu^2 \neq 0$, i.e. $1 - \nu \neq 0$ and $1 + \nu \neq 0$. Then Eqs. (2.7) and (2.8) reduce to

$$[u + (1 + \nu)u_{\bar{x}}]_{j}^{n} = [u - (1 + \nu)u_{\bar{x}}]_{j+1}^{n-1}, \qquad (j, n) \in \Omega_{1}$$
(2.10)

and

$$\left[u - (1 - \nu)u_{\bar{x}}\right]_{j}^{n} = \left[u + (1 - \nu)u_{\bar{x}}\right]_{j-1}^{n-1}, \qquad (j, n) \in \Omega_{1}$$
(2.11)

respectively. Note that, for each $(j, n) \in \Omega_1$, Eq. (2.10) is a stronger condition than Eq. (2.7) (and therefore its equivalent Eq. (2.5)) in the sense that the former implies the latter for any given ν while the latter implies the former only if an extra condition (i.e., $\nu \neq 1$ for this case) is imposed. Similarly, for each $(j, n) \in \Omega_1$, Eq. (2.11) is also a stronger condition than Eq. (2.8) and its equivalent Eq. (2.6). Hereafter, for any given ν , the system of equations defined by Eqs. (2.10) and (2.11) for all $(j, n) \in \Omega_1$ is referred to as the first basic form of the *a* scheme. According to the above observation, any solution to this form automatically satisfies the conservation conditions represented by Eqs. (2.5) and (2.6).

For any given $(j, n) \in \Omega_1$, Eqs. (2.10) and (2.11) form a pair of linear equations for the unknowns u_j^n and $(u_{\bar{x}})_j^n$ if the expressions on the right sides are treated as known source terms. It can be shown that, for any given ν , the unique solution to this system is given by

$$u_{j}^{n} = \frac{1}{2} \Big\{ (1-\nu) \left[u - (1+\nu)u_{\bar{x}} \right]_{j+1}^{n-1} + (1+\nu) \left[u + (1-\nu)u_{\bar{x}} \right]_{j-1}^{n-1} \Big\}, \qquad (j,n) \in \Omega_{1}$$

$$(2.12)$$

and

$$(u_{\bar{x}})_{j}^{n} = \frac{1}{2} \Big\{ [u - (1+\nu)u_{\bar{x}}]_{j+1}^{n-1} - [u + (1-\nu)u_{\bar{x}}]_{j-1}^{n-1} \Big\}, \qquad (j,n) \in \Omega_{1}$$

$$(2.13)$$

In other words, for any given ν and any $(j, n) \in \Omega_1$, Eqs. (2.10) and (2.11) imply Eqs. (2.12) and (2.13), and vice versa. Because u_j^n and $(u_{\bar{x}})_j^n$ can be explicitly evaluated in terms of $u_{j\pm 1}^{n-1}$ and $(u_{\bar{x}})_{j\pm 1}^{n-1}$ using Eqs. (2.12) and (2.13), hereafter, for any given ν , the system of equations defined by these equations for all $(j, n) \in \Omega_1$ is referred to as the *forward* marching form of the *a* scheme. Obviously a solution to the forward marching form must also be a solution to the first basic form and vice versa.

Next, by (i) replacing the indices j and n in Eq. (2.10) with j-1 and n+1, respectively, and (ii) using the fact that $(j,n) \in \Omega_1 \Leftrightarrow (j+1,n-1) \in \Omega_1 \Leftrightarrow (j-1,n+1) \in \Omega_1$ (hereafter the symbol \Leftrightarrow is used as the shorthand for "if and only if"), one can show that, for any given ν , the system of equations defined by Eq. (2.10) for all $(j,n) \in \Omega_1$ is identical to that defined by

$$\left[u - (1+\nu)u_{\bar{x}}\right]_{j}^{n} = \left[u + (1+\nu)u_{\bar{x}}\right]_{j-1}^{n+1}, \qquad (j,n) \in \Omega_{1}$$
(2.14)

for all $(j,n) \in \Omega_1$. Similarly by (i) replacing the indices j and n in Eq. (2.11) with j+1 and n+1, respectively, and (ii) using the fact that $(j,n) \in \Omega_1 \Leftrightarrow (j-1,n-1) \in \Omega_1 \Leftrightarrow (j+1,n+1) \in \Omega_1$, one can show that, for any given ν , the system of equations defined by Eq. (2.11) for all $(j,n) \in \Omega_1$ is identical to that defined by

$$\left[u + (1-\nu)u_{\bar{x}}\right]_{j}^{n} = \left[u - (1-\nu)u_{\bar{x}}\right]_{j+1}^{n+1}, \qquad (j,n) \in \Omega_{1}$$
(2.15)

for all $(j,n) \in \Omega_1$. Hereafter, for any given ν , the system of equations defined by Eqs. (2.14) and (2.15) for all $(j,n) \in \Omega_1$ is referred to as the second basic form of the *a* scheme. Obviously the first and the second basic forms are simply different representations of the same system of equations.

For any given $(j, n) \in \Omega_1$, Eqs. (2.14) and (2.15) form a pair of linear equations for the unknowns u_j^n and $(u_{\bar{x}})_j^n$ if the expressions on the right sides are treated as known source terms. It can be shown that, for any given ν , the unique solution to this system is given by

$$u_{j}^{n} = \frac{1}{2} \Big\{ (1+\nu) \left[u - (1-\nu)u_{\bar{x}} \right]_{j+1}^{n+1} + (1-\nu) \left[u + (1+\nu)u_{\bar{x}} \right]_{j-1}^{n+1} \Big\}, \qquad (j,n) \in \Omega_{1}$$
(2.16)

and

$$(u_{\bar{x}})_{j}^{n} = \frac{1}{2} \Big\{ [u - (1 - \nu)u_{\bar{x}}]_{j+1}^{n+1} - [u + (1 + \nu)u_{\bar{x}}]_{j-1}^{n+1} \Big\}, \qquad (j, n) \in \Omega_{1}$$

$$(2.17)$$

In other words, for any given ν and any $(j, n) \in \Omega_1$, Eqs. (2.14) and (2.15) imply Eqs. (2.16) and (2.17), and vice versa. Because u_j^n and $(u_{\bar{x}})_j^n$ can be explicitly evaluated in terms of $u_{j\pm 1}^{n+1}$ and $(u_{\bar{x}})_{j\pm 1}^{n+1}$ using Eqs. (2.16) and (2.17), hereafter, for any given ν , the system of equations defined by these equations for all $(j, n) \in \Omega_1$ will be referred to as the backward marching form of the *a* scheme. Obviously a solution to the backward marching form and vice versa.

The above developments are summarized and further elucidated in the following remarks:

- (a) According to the above discussions, among the four forms of the *a* scheme defined above, any one implies each of other three and vice versa. Because of this equivalency, hereafter the same essential conditions represented by any one of the above four forms will be referred to simply as the *a* scheme.
- (b) Because any solution to the first basic form of the *a* scheme automatically satisfies the conservation conditions Eqs. (2.5) and (2.6), it follows from the remarks made in item (a) that any solution to any other form also satisfies Eqs. (2.5) and (2.6).
- (c) Each component equation of the first or second basic form represents an *implicit* relation involving the mesh variables at two diagonally opposite neighboring mesh points, i.e., each "basic" stencil of the a scheme is formed by two neighboring mesh points. On the other hand, each component equation of the forward or backward marching form represents an explicit relation involving the mesh variables at three neighboring mesh points, i.e., each "marching" stencil of the a scheme is formed by three neighboring mesh points.
- (d) Because (i) the vector \vec{h}^* at any surface element lying on any interface separating two neighboring BCEs is evaluated using the information from a single SE, and (ii) the unit outward normal vector on the surface element pointing outward from one of these two neighboring BCEs is exactly the negative of that pointing outward from another BCE, one concludes that the flux leaving one of these BCEs through the interface is the negative of that leaving another BCE through the same interface. Due to this interface flux cancelation, the local conservation relations Eqs. (2.5) and (2.6) lead to a global flux conservation relation, i.e., the total flux of \vec{h}^* leaving the boundary of any space-time region that is the union of any combination of BCEs vanishes. In particular, because CE(j, n) is the union of $CE_{-}(j, n)$ and $CE_{+}(j, n)$,

$$\oint_{S(CE(j,n))} \vec{h}^* \cdot d\vec{s} = 0, \qquad (j,n) \in \Omega_1$$
(2.18)

must follow from Eqs. (2.5) and (2.6). In fact, it can be shown that Eq. (2.18) is equivalent to Eq. (2.12). Also it can be shown that the conservation condition over the union of $CE_+(j-1, n+1)$ and $CE_-(j+1, n+1)$ is equivalent to Eq. (2.16) (see Figs. 2(f)-(h)).

- (e) As shown in [5], the two amplification factors of the *a* scheme are identical to those of the leapfrog scheme. As a result, the *a* scheme is non-dissipative and it is stable if $|\nu| < 1$. (see the additional discussions given in Sec. 3).
- (f) For the dissipative extensions [5] of the non-dissipative forward marching form of the *a* scheme, only the less stringent local flux conservation condition Eq. (2.18) is imposed. Because CE(j, n), by definition, is a CCE, it follows that the solution to such an extension satisfies the following less stringent global flux conservation relation: the total flux of \vec{h}^* leaving the boundary of any space-time region that is the union of any combination of CCEs vanishes. Moreover, because Eq. (2.18) is equivalent to Eq. (2.12), for each of these extensions, u_j^n is still evaluated using Eq. (2.12) while $(u_{\bar{x}})_j^n$ is evaluated using an equation different from Eq. (2.13).

Next we will show that, in a sense to be defined shortly, any solution of the *a* scheme automatically satisfies the classical leapfrog scheme. Consider any $(j, n + 1) \in \Omega_1$. Then because $(j, n + 1) \in \Omega_1 \Leftrightarrow (j + 1, n) \in \Omega_1 \Leftrightarrow (j - 1, n) \in \Omega_1 \Leftrightarrow (j, n + 1) \in \Omega_1$, Eqs. (2.12), (2.13), (2.16), and (2.17) imply that

$$u_{j}^{n+1} = \frac{1}{2} \Big\{ (1-\nu) \left[u - (1+\nu)u_{\bar{x}} \right]_{j+1}^{n} + (1+\nu) \left[u + (1-\nu)u_{\bar{x}} \right]_{j-1}^{n} \Big\}, \qquad (j,n+1) \in \Omega_{1}$$

$$(2.19)$$

$$(u_{\bar{x}})_{j}^{n+1} = \frac{1}{2} \Big\{ [u - (1+\nu)u_{\bar{x}}]_{j+1}^{n} - [u + (1-\nu)u_{\bar{x}}]_{j-1}^{n} \Big\}, \qquad (j, n+1) \in \Omega_{1}$$
(2.20)

$$u_{j}^{n-1} = \frac{1}{2} \Big\{ (1+\nu) \left[u - (1-\nu)u_{\bar{x}} \right]_{j+1}^{n} + (1-\nu) \left[u + (1+\nu)u_{\bar{x}} \right]_{j-1}^{n} \Big\}, \qquad (j,n-1) \in \Omega_{1}$$
(2.21)

and

$$(u_{\bar{x}})_{j}^{n-1} = \frac{1}{2} \Big\{ \left[u - (1-\nu)u_{\bar{x}} \right]_{j+1}^{n} - \left[u + (1+\nu)u_{\bar{x}} \right]_{j-1}^{n} \Big\}, \qquad (j,n-1) \in \Omega_{1}$$
(2.22)

respectively. By subtracting Eqs. (2.21) and (2.22) from Eqs. (2.19) and (2.20), respectively, and using the definition $\nu = a\Delta t/\Delta x$, one has two leapfrog schemes in which the mesh variables u_j^n and $(u_{\bar{x}})_j^n$ are decoupled, i.e.,

$$\frac{u_j^{n+1} - u_j^{n-1}}{2\Delta t} + a \frac{u_{j+1}^n - u_{j-1}^n}{2\Delta x} = 0, \qquad (j, n+1) \in \Omega_1$$
(2.23)

and

$$\frac{(u_{\bar{x}})_{j}^{n+1} - (u_{\bar{x}})_{j}^{n-1}}{2\Delta t} + a \frac{(u_{\bar{x}})_{j+1}^{n} - (u_{\bar{x}})_{j-1}^{n}}{2\Delta x} = 0, \qquad (j, n+1) \in \Omega_{1}$$
(2.24)

Hereafter, the system of equations defined by Eqs. (2.23) and (2.24) over all $(j, n + 1) \in \Omega_1$ will be referred to as the leapfrog form of the *a* scheme. Note that: (i) the *a* scheme implies the leapfrog form but not vice versa; and (ii) given the initial data at two consecutive time levels, the leapfrog form can be used for both forward and backward time marching.

Let u_j^0 and $(u_{\bar{x}})_j^0$, $j = \pm 1, \pm 3, \ldots$, be given. Then Eqs. (2.12) and (2.13) can be used to define uniquely a set of u_j^n and $(u_{\bar{x}})_j^n$ where $(j,n) \in \Omega_1$ and $n = 1, 2, 3, \ldots$ On the other hand, with the aid of (i) the given initial data u_j^0 and $(u_{\bar{x}})_j^0$, $j = \pm 1, \pm 3, \ldots$, and (ii) the values of u_j^1 and $(u_{\bar{x}})_j^1$, $j = 0, \pm 2, \pm 4, \ldots$, determined above, the leapfrog schemes Eqs. (2.23) and (2.24) can be used to define uniquely a new set of u_j^n and $(u_{\bar{x}})_j^n$ where $(j,n) \in \Omega_1$ and $n = 2, 3, 4, \ldots$. According to the result established in the last paragraph, for each $(j,n) \in \Omega_1$ where $n = 2, 3, 4, \ldots$, the values of u_j^n and $(u_{\bar{x}})_j^n$ in the new set, respectively, should be identical to those in the set defined using the forward marching form of the *a* scheme. This conclusion has been verified in numerical experiments using periodic initial data (refer to the code listed in the appendix). This section is concluded with the following remarks:

- (a) Because, at each $(j, n) \in \Omega_1$, the *a* scheme is formed by two coupled equations involving two *independent* mesh variables u_j^n and $(u_{\bar{x}})_j^n$, it is consistent with a pair of partial differential equations (PDEs) with one of them being Eq. (1.1) [1,11].
- (b) The leapfrog scheme is a two-way marching scheme, i.e., given the data at any two consecutive time levels, Eq. (2.23) can be used for both forward and backward time marching.

(c) The leapfrog scheme Eq. (2.23) can be derived using a finite-difference [p.100, 73] or a finite-volume approach. In fact, for any $(j, n) \in \Omega_1$, Eq. (2.23) can be cast into the local conservation form

$$\oint_{S(FV(j+1,n))} \vec{h}^* \cdot d\vec{s} = 0, \qquad (j+1,n) \in \Omega_1$$
(2.25)

where (i) $\overline{FV}(j+1,n)$ is the region ABCD depicted in Fig. 3; and (ii) the average flux vectors \vec{h}^* at $\overline{AB}, \overline{BC}, \overline{CD}$, and \overline{DA} are taking to be $(au_j^{n+1}, u_j^{n+1}), (au_{j-1}^n, u_{j-1}^n), (au_j^{n-1}, u_j^{n-1})$, and (au_{j+1}^n, u_{j+1}^n) , respectively. Thus, for the leapfrog scheme, hereafter FV(j+1,n) is referred to as the conservation element (CE) assigned to the mesh point (j+1,n).

(d) Let (i)

$$\Omega_{11} \stackrel{\text{def}}{=} \{(j,n) | (j,n) \in \Omega_1 \text{ and } n = \pm 1, \pm 3, \ldots\}$$
(2.26)

(ii)

$$\Omega_{12} \stackrel{\text{def}}{=} \{(j,n) | (j,n) \in \Omega_1 \text{ and } n = 0, \pm 2, \pm 4, \ldots\}$$
(2.27)

and (iii) Σ_{11} (Σ_{12}) $\stackrel{\text{def}}{=}$ the set of the CEs of the leapfrog scheme assigned to all $(j, n) \in \Omega_{11}$ (Ω_{12}). Then (i) $\Omega_1 = \Omega_{11} \cup \Omega_{12}$, and (ii) the CEs in Σ_{11} and Σ_{12} , separately, are non-overlapping and fill the entire space-time E_2 . Thus, by using Eq. (2.25) and the same argument used to establish the global flux conservation relation for the *a* scheme, one can establish two separate global flux conservation relations for the leapfrog scheme, i.e., the total flux of \vec{h}^* leaving the boundary of any space-time region that is the union of any combination of CEs $\in \Omega_{11}$ (Ω_{12}) vanishes.

- (e) The leapfrog scheme shares with the a scheme three key nontraditional features, i.e., they both are explicit two-way marching schemes, have space-time staggered stencils and their interface fluxes are evaluated without using any interpolation or extrapolation technique. However, due to its less sophisticated structure, it is much more difficult (if it is possible at all) to construct space-time flux-conserving dissipative extensions of the leapfrog scheme than those of the a scheme. Because (i) stable nonlinear simulations can only be achieved using dissipative extensions and (ii) a two level scheme is easier to handle than a three-level scheme, CESE development (which is based on the a scheme) is much simpler and more robust than that based on the leapfrog scheme.
- (f) By using Eq. (2.9), one can show that Eq. (2.24) is still valid if each $(u_{\bar{x}})_j^n$, $(j,n) \in \Omega_1$, is replaced by its mesh-size independent version $(u_x)_j^n$. Because the leapfrog scheme is second-order in accuracy for both space and time, one can infer from Eq. (2.23) and the mesh-size independent version of Eq. (2.24) that the *a* scheme is second-order in accuracy for both u_j^n and $(u_x)_j^n$. In fact, this conclusion was proved rigorously as Eqs. (6.32) and (6.33) in [1], and can also be verified numerically using the code listed in Appendix.
- (g) In the above, the *a* and leapfrog schemes are defined using only the mesh points $\in \Omega_1$. Independently, they can also be defined using only the mesh points $\in \Omega_2$ where

$$\Omega_2 \stackrel{\text{def}}{=} \{(j,n) | j, n = 0, \pm 1, \pm 2, \pm 3, \dots, \text{ and } (j+n) \text{ is an even integer} \}$$
(2.28)

For the current 1D case where a structured mesh is used, both the *a* scheme and the leapfrog scheme defined over Ω_1 are completely decoupled from those defined over Ω_2 . Thus, there is no practical reason to carry out computations using the two decoupled schemes simultaneously. Nevertheless, the leapfrog scheme is traditionally referred but unjustifiably to that formed by the two decoupled leapfrog schemes. Moreover, through a twisted logic, the leapfrog scheme is falsely blamed for its solution becoming decoupled after a long time marching.

To simplify mathematical manipulation, hereafter we will exclusively deal with the "dual" a scheme and the "dual" leapfrog scheme which, respectively, are formed from two decoupled a schemes and two decoupled leapfrog schemes. As such these dual schemes are defined over

$$\Omega \stackrel{\text{def}}{=} \Omega_1 \cup \Omega_2 = \{(j,n) | j, n = 0, \pm 1, \pm 2, \ldots\}$$
(2.29)

Moreover, from now on it is to be understood that (i) the *a* scheme and the leapfrog scheme refer to the dual schemes which are defined over Ω ; and (ii) the "dual" version of a previously defined system of equations will be identified using the same equation number of the original version with an extra symbol "d" being attached at the end.

3. von Neumann Analysis

As a preliminary to later developments, the results of the von Neumann analysis for several nondissipative (i.e., neutrally stable) solvers for Eq. (1.1) will be studied in this section. In particular, we will point out key properties shared by the amplification matrices (factors) of these schemes.

The Wendroff scheme [p.503, 72], i.e.,

$$(1+\nu)(u_{j+1}^{n+1}-u_j^n) + (1-\nu)(u_j^{n+1}-u_{j+1}^n) = 0, \qquad (j,n) \in \Omega$$
(3.1)

is a two-level and two-way marching implicit non-dissipative solver of Eq. (1.1). Let

$$u_j^n = [g(\nu, \theta)]^n e^{ij\theta}, \qquad (j, n) \in \Omega$$
(3.2)

be a solution to Eq. (3.1) where (i) $i \equiv \sqrt{-1}$, (ii) θ ($-\infty < \theta < \infty$) is a phase angle, and (iii) $g(\nu, \theta) \neq 0$) is a complex function of ν and θ (note: $[g(\nu, \theta)]^n$ is undefined for any n < 0 if $g(\nu, \theta) = 0$). By substituting Eq. (3.2) into Eq. (3.1), one has

$$\left[(1+\nu)(ge^{i\theta}-1) + (1-\nu)(g-e^{i\theta}) \right] g^n = 0, \qquad n = 0, \pm 1, \pm 2, \dots,$$
(3.3)

Because $g^0 = 1$, Eq. (3.3) \Leftrightarrow

$$\left[(1+\nu)e^{i\theta} + (1-\nu) \right] g = (1-\nu)e^{i\theta} + (1+\nu)$$
(3.4)

Dividing the expressions on both sides of Eq. (3.4) by $e^{i\theta/2}$ and using basic trigonometry, one has

$$g = g_w(\nu, \theta) \stackrel{\text{def}}{=} \frac{\cos(\theta/2) - i\nu\sin(\theta/2)}{\cos(\theta/2) + i\nu\sin(\theta/2)} \qquad (\cos(\theta/2) \pm i\nu\sin(\theta/2) \neq 0) \tag{3.5}$$

Note that: (i) $\cos(\theta/2) + i\nu\sin(\theta/2) = 0 \Leftrightarrow \cos(\theta/2) - i\nu\sin(\theta/2) = 0 \Leftrightarrow \nu = 0$ and $\theta = \pm \pi, \pm 3\pi, \pm 5\pi, \ldots$, i.e., the domain of $g_w(\nu, \theta)$ is

$$D(g_w) \stackrel{\text{def}}{=} \{(\nu, \theta) | \nu \neq 0 \text{ with any real } \theta, \text{ or } \nu = 0 \text{ with any real } \theta \neq \pm \pi, \pm 3\pi, \pm 5\pi, \ldots\}$$
(3.5a)

(ii) by definition, $g_w(\nu,\theta)$ is the amplification factor of the Wendroff scheme; and (iii) over $D(g_w)$, we have

$$g(\nu, -\theta) \cdot g(\nu, \theta) = 1 \tag{3.6}$$

and

$$\overline{g(\nu,\theta)} = g(\nu,-\theta) \tag{3.7}$$

if $g(\nu, \theta) = g_w(\nu, \theta)$. Here, for any complex number c, its complex conjugate is denoted by \overline{c} . Combining Eqs. (3.6) and (3.7), one concludes that, for all real θ , we have

$$|g(\nu,\theta)| = 1 \tag{3.8}$$

if $g(\nu, \theta) = g_w(\nu, \theta)$ and $\nu \neq 0$. Thus, practically, the Wendroff scheme is unconditionally neutrally stable.

At this juncture, note that the property Eq. (3.7) is a result of the fact that the Wendroff scheme is a linear solver of Eq. (1.1) which has real constant coefficients and a single mesh variable per mesh point. This can be seen by the following arguments: By taking the complex conjugate of Eq. (3.1), it is seen that the complex conjugate of any solution to the solver must also be a solution. Thus, if Eq. (3.2) is a solution, so is

$$u_j^n = \left[\overline{g(\nu,\theta)}\right]^n e^{-ij\theta}, \qquad (j,n) \in \Omega$$
(3.9)

Because (i) for any $(\nu, \theta) \in D(g_w)$, $g(\nu, \theta)$ is uniquely determined by the requirement that Eq. (3.2) is a solution to Eq. (3.1), and (ii) $(\nu, \theta) \in D(g_w) \Leftrightarrow (\nu, -\theta) \in D(g_w)$, a comparison between Eq. (3.2) and the equation resulting from replacing θ with $-\theta$ in Eq. (3.9) reveals that, for any $(\nu, \theta) \in D(g_w)$,

$$\overline{g(\nu, -\theta)} = g(\nu, \theta) \tag{3.7a}$$

Again because $(\nu, \theta) \in D(g_w) \Leftrightarrow (\nu, -\theta) \in D(g_w)$, Eqs. (3.7) and (3.7a) are equivalent. QED. As such, the property Eq. (3.7) is shared by any solver of Eq. (1.1) which shares the same characteristics of the Wendroff scheme defined above. Because this solver can even be a dissipative solvers such as the Lax scheme [p.97, 73] the key factor contributing to the neutral stability of the Wendroff scheme is Eq. (3.6) rather than Eq. (3.7).

Another two-level and two-way marching implicit non-dissipative solver of Eq. (1.1) is the Crank-Nicolson scheme [p.504, 72], i.e.,

$$u_{j}^{n+1} - u_{j}^{n} + \frac{\nu}{4} (u_{j+1}^{n+1} + u_{j+1}^{n} - u_{j-1}^{n+1} - u_{j-1}^{n}) = 0, \qquad (j,n) \in \Omega$$

$$(3.10)$$

Through a process similar to that presented above, it can be shown that the amplification factor for the Crank-Nicolson scheme is

$$g_{cn}(\nu,\theta) \stackrel{\text{def}}{=} \frac{1 - (i\nu/2)\sin\theta}{1 + (i\nu/2)\sin\theta}, \qquad -\infty < \nu, \theta < +\infty$$
(3.11)

It can be shown easily that, for any real ν and θ , Eqs. (3.6)–(3.8) are satisfied if $g(\nu, \theta) = g_{cn}(\nu, \theta)$. Thus the Crank-Nicolson scheme is unconditionally neutrally stable.

There is no classical two-level neutrally stable explicit solver of Eq. (1.1). In fact, among the classical schemes, the three-level leapfrog scheme is the only well-known neutrally stable explicit scheme. To study its amplification factors, first we will cast it into an equivalent two-level forward marching matrix form. As a preliminary, let

$$P \stackrel{\text{def}}{=} \begin{pmatrix} 0 & 1\\ 1 & 0 \end{pmatrix}, \quad \text{and} \quad H(\nu) \stackrel{\text{def}}{=} \begin{pmatrix} \nu & 0\\ 0 & 0 \end{pmatrix}$$
(3.12)

and

$$\vec{\phi}(j,n) \stackrel{\text{def}}{=} \begin{pmatrix} \phi_j^n \\ \hat{\phi}_j^n \end{pmatrix}, \qquad (j,n) \in \Omega$$
(3.13)

where ϕ_i^n and $\hat{\phi}_i^n$, $(j, n) \in \Omega$ are arbitrary real constants. Then (i)

$$P = P^{-1} (3.14)$$

where P^{-1} is the inverse of P; and (ii) the system of matrix equations

$$\vec{\phi}(j,n+1) = P \,\vec{\phi}(j,n) + H(\nu) \left[\vec{\phi}(j-1,n) - \vec{\phi}(j+1,n) \right], \qquad (j,n) \in \Omega \tag{3.15}$$

is equivalent to

$$\phi_j^{n+1} = \hat{\phi}_j^n + \nu \left[\phi_{j-1}^n - \phi_{j+1}^n \right], \qquad (j,n) \in \Omega$$
(3.16)

and

$$\hat{\phi}_j^{n+1} = \phi_j^n, \qquad (j,n) \in \Omega \tag{3.17}$$

From the above observation (ii), one concludes that Eqs. (3.13) and (3.15) are equivalent to

$$\vec{\phi}(j,n) = \begin{pmatrix} \phi_j^n \\ \phi_j^{n-1} \end{pmatrix}, \qquad (j,n) \in \Omega$$
(3.18)

and

$$\phi_j^{n+1} = \phi_j^{n-1} + \nu \left[\phi_{j-1}^n - \phi_{j+1}^n \right], \qquad (j,n) \in \Omega$$
(3.19)

By comparing Eq. (3.19) with Eq. (2.23d) and using Eq. (3.18), it is seen that Eq. (2.23d) is equivalent to Eq. (3.15) if ϕ_i^n is taken to be u_i^n , i.e., if

$$\vec{\phi}(j,n) \stackrel{\text{def}}{=} \begin{pmatrix} u_j^n \\ u_j^{n-1} \end{pmatrix}, \qquad (j,n) \in \Omega$$
(3.20)

Hereafter, assuming Eq. (3.20), Eq. (3.15) is referred to as the forward marching form of the leapfrog scheme.

For any real ν and θ , let $A(\nu, \theta)$ be a 2 × 2 nonsingular complex matrix function of ν and θ such that

$$\vec{\phi}(j,n) = e^{ij\theta} \left[A(\nu,\theta) \right]^n \vec{a}, \qquad (j,n) \in \Omega \tag{3.21}$$

is a solution to Eq. (3.15) for all possible complex constant 2×1 column matrices \vec{a} (note: $[A(\nu, \theta)]^n$ is undefined for any n < 0 if $A(\nu, \theta)$ is singular). By substituting Eq. (3.21) into Eq. (3.15), one has

$$\left[A(\nu,\theta) - P - H(\nu)(e^{-i\theta} - e^{i\theta})\right] \left[A(\nu,\theta)\right]^n \vec{a} = 0, \qquad n = 0, \pm 1, \pm 2, \dots$$
(3.22)

Because (i) $[A(\nu, \theta)]^0 = I$ where I is the 2 × 2 identity matrix, and (ii) \vec{a} can be any complex constant 2 × 1 column matrix, with the aid of Eq. (3.12), one concludes that Eq. (3.22) \Leftrightarrow

$$A(\nu,\theta) = P + H(\nu)(e^{-i\theta} - e^{i\theta}) = \begin{pmatrix} -2i\nu\sin\theta & 1\\ 1 & 0 \end{pmatrix}, \qquad -\infty < \nu, \theta < +\infty$$
(3.23)

According to Eq. (3.23), det $[A(\nu, \theta)] \equiv -1$. Thus $A(\nu, \theta)$ is indeed nonsingular over its domain. By definition, $A(\nu, \theta)$ is referred to as the amplification matrix of the leapfrog scheme with respect to the form Eq. (3.15). It can be shown easily that

$$A(\nu, -\theta)PA(\nu, \theta)P^{-1} = I, \qquad -\infty < \nu, \theta < +\infty \qquad (3.24)$$

and

$$\overline{A(\nu,\theta)} = A(\nu,-\theta), \qquad -\infty < \nu, \theta < +\infty$$
(3.25)

Here, for any matrix M, its complex conjugate is denoted by \overline{M} . Combining Eqs. (3.24) and (3.25), one has

$$\overline{A(\nu,\theta)} P A(\nu,\theta) P^{-1} = I, \qquad -\infty < \nu, \theta < +\infty$$
(3.26)

Eqs. (3.24)—(3.26) are the current counterparts to Eqs. (3.6)–(3.8), respectively.

By definition, the two eigenvalues of $A(\nu, \theta)$ are referred to as the amplification factors of the leapfrog scheme Eq. (2.23d). Let these factors be denoted by $\lambda_+(\nu, \theta)$ and $\lambda_-(\nu, \theta)$, respectively. Then the eigenvalues of $\overline{A(\nu, \theta)}$ are $\overline{\lambda_+(\nu, \theta)}$ and $\overline{\lambda_-(\nu, \theta)}$, respectively. On the other hand, because $PA(\nu, \theta)P^{-1}$ is similar to $A(\nu, \theta)$ (i.e., these two matrices are related by a similarity transformation), the eigenvalues of $PA(\nu, \theta)P^{-1}$ are also $\lambda_+(\nu, \theta)$ and $\lambda_-(\nu, \theta)$, respectively [76]. Moreover, we have

$$\det\left[\overline{A(\nu,\theta)}\right] \cdot \det\left[PA(\nu,\theta)P^{-1}\right] = \det(I) = 1, \qquad -\infty < \nu, \theta < +\infty \qquad (3.27)$$

which is a result of Eq. (3.26) and the matrix theorem: $det(AB) = det(A) \cdot det(B)$ for any $N \times N$ matrices A and B. By using the above observations and another matrix theorem, i.e., the determinant of a square matrix is equal to the product of the eigenvalues of the same matrix, one now arrives at the conclusion that

$$\overline{\lambda_{+}(\nu,\theta)} \cdot \overline{\lambda_{-}(\nu,\theta)} \cdot \lambda_{+}(\nu,\theta) \cdot \lambda_{-}(\nu,\theta) = 1, \qquad -\infty < \nu, \theta < +\infty$$

i.e.,

$$|\lambda_{+}(\nu,\theta)| \cdot |\lambda_{-}(\nu,\theta)| = 1, \qquad -\infty < \nu, \theta < +\infty$$
(3.28)

For any given ν , stability of the leapfrog scheme requires that

$$|\lambda_{+}(\nu,\theta)| \le 1 \quad \text{and} \quad |\lambda_{-}(\nu,\theta)| \le 1, \qquad -\infty < \theta < +\infty \tag{3.29}$$

Thus Eq. (3.28) implies that, for any given ν , the leapfrog scheme must be neutrally stable, i.e.,

$$|\lambda_{+}(\nu,\theta)| = |\lambda_{-}(\nu,\theta)| = 1, \qquad -\infty < \theta < +\infty$$
(3.30)

if it is stable. As such, Eq. (3.26) does not imply neutral stability of the leapfrog scheme. However, it does imply that the scheme can only be neutrally stable (i.e., non-dissipative) if it is stable. Here we have reached this conclusion without using the explicit form of $\lambda_+(\nu, \theta)$ and $\lambda_-(\nu, \theta)$, i.e.,

$$\lambda_{\pm}(\nu,\theta) = -i\nu\sin\theta \pm \sqrt{1 - \nu^2\sin^2\theta}$$
(3.31)

In fact, by using Eqs. (3.23) and (3.31) along with a rigorous definition of stability given in [64], it can be shown that the leapfrog scheme is (i) neutrally stable if $\nu^2 < 1$; (ii) linearly unstable when $\nu^2 = 1$; and (iii) exponentially unstable if $\nu^2 > 1$. Note that the linear instability at $\nu^2 = 1$ is due to the fact that $A(\nu, \theta)$ becomes defective when $\nu^2 = \sin^2 \theta = 1$ (see pp. 6-9 in [64]).

Note that, except for some simple 1D cases, explicit forms of amplifications factors generally are unavailable. However, as explain earlier, the matrix relation such as Eq. (3.26) may be used to draw important conclusions about possible neutral stability of a scheme even if no explicit amplification factors are available.

Next we will show that: (i) the leapfrog scheme Eq. (2.23d) can be cast into different equivalent twolevel matrix forms; and (ii) the amplification matrices associated with different matrix forms are related by similarity transformations and therefore they share the same eigenvalues, i.e., the same amplification factors.

Let

$$\vec{\phi}_{\pm}(j,n) \stackrel{\text{def}}{=} \begin{pmatrix} u_j^n \\ u_{j\pm 1}^{n-1} \end{pmatrix}, \qquad (j,n) \in \Omega$$
(3.32)

$$I_{+} \stackrel{\text{def}}{=} \begin{pmatrix} 1 & 0\\ 0 & 0 \end{pmatrix}, \qquad I_{-} \stackrel{\text{def}}{=} \begin{pmatrix} 0 & 0\\ 0 & 1 \end{pmatrix}$$
(3.33)

$$H_{+}(\nu) \stackrel{\text{def}}{=} \begin{pmatrix} \nu & 1\\ 0 & 0 \end{pmatrix}, \qquad H_{-}(\nu) \stackrel{\text{def}}{=} \begin{pmatrix} -\nu & 0\\ 1 & 0 \end{pmatrix}$$
(3.34)

and

$$R(\theta) \stackrel{\text{def}}{=} I_{+} + I_{-}e^{i\theta}, \qquad -\infty < \theta < +\infty$$
(3.35)

Eqs. (3.33) and (3.35) imply that

$$(I_{+})^{2} = I_{+}, \quad (I_{-})^{2} = I_{-}, \quad I_{-}I_{+} = I_{+}I_{-} = \mathbf{0}, \quad I_{-} + I_{+} = I$$
(3.36)

and

$$(R(\theta))^{-1} = R(-\theta), \qquad -\infty < \theta < +\infty \tag{3.37}$$

where **0** is the 2×2 null matrix. Moreover, by using Eqs. (3.20) and (3.32)–(3.34), one can shown that: (i)

$$\vec{\phi}_{\pm}(j,n) = I_{+}\vec{\phi}(j,n) + I_{-}\vec{\phi}(j\pm 1,n), \qquad (j,n) \in \Omega$$
(3.38)

and (ii) Eq. (2.23d) is equivalent to each of the following two forms:

$$\vec{\phi}_{+}(j,n+1) = H_{-}(\nu)\vec{\phi}_{+}(j+1,n) + H_{+}(\nu)\vec{\phi}_{+}(j-1,n), \qquad (j,n) \in \Omega$$
(3.39)

and

$$\vec{\phi}_{-}(j,n+1) = \left[H_{-}(\nu)\right]^{t} \vec{\phi}_{-}(j+1,n) + \left[H_{+}(\nu)\right]^{t} \vec{\phi}_{-}(j-1,n), \qquad (j,n) \in \Omega$$
(3.40)

where $[H_{\pm}(\nu)]^t$ is the transpose of $H_{\pm}(\nu)$.

Next, by substituting Eq. (3.21) into Eq. (3.38) and using Eq. (3.35), one concludes that Eq. (3.21) can be cast into the following equivalent forms:

$$\vec{\phi}_{\pm}(j,n) = e^{ij\theta} R(\pm\theta) \left[A(\nu,\theta) \right]^n \vec{a}, \qquad (j,n) \in \Omega$$
(3.41)

According to Eqs. (3.37), $R(\mp\theta)R(\pm\theta) = I$. Thus Eq. (3.41) can be recast as

$$\vec{\phi}_{\pm}(j,n) = e^{ij\theta} \left[A_{\pm}(\nu,\theta) \right]^n \vec{a}_{\pm}, \qquad (j,n) \in \Omega$$
(3.42)

where

$$A_{\pm}(\nu,\theta) \stackrel{\text{def}}{=} R(\pm\theta)A(\nu,\theta)R(\mp\theta) = R(\pm\theta)A(\nu,\theta)\left[R(\pm\theta)\right]^{-1}$$
(3.43)

and

$$\vec{a}_{\pm} \stackrel{\text{def}}{=} R(\pm\theta)\vec{a} \tag{3.44}$$

Note that: (i) Eq. (3.21) is a solution to Eq. (3.15) for all possible complex constant 2×1 column matrices $\vec{a} \Leftrightarrow$ Eq. (3.23); (ii) Eqs. (3.15), (3.39), and (3.40) are equivalent forms of the same leapfrog scheme Eq. (2.23d), and (iii) non-singularity of $R(\pm\theta)$ implies that \vec{a}_{\pm} can be any complex constant 2×1 column matrix just like \vec{a} . As such, a comparison between Eqs. (3.21) and (3.42) reveals that $A_{\pm}(\nu, \theta)$ defined by Eqs. (3.23), (3.35), and (3.43), i.e.,

$$A_{+}(\nu,\theta) = \begin{pmatrix} -2i\nu\sin\theta & e^{-i\theta} \\ e^{i\theta} & 0 \end{pmatrix} \text{ and } A_{-}(\nu,\theta) = \begin{pmatrix} -2i\nu\sin\theta & e^{i\theta} \\ e^{-i\theta} & 0 \end{pmatrix}, \quad -\infty < \nu,\theta < +\infty$$
(3.45)

must be the unique solutions to Eqs. (3.39) and (3.40), respectively. This fact can also be verified directly by substituting Eqs. (3.42) into Eqs. (3.39) and (3.40), respectively. Thus $A_+(\nu,\theta)$ and $A_-(\nu,\theta)$ defined by Eq. (3.45) are the amplification matrices of the leapfrog scheme with respect to the forms Eqs. (3.39) and (3.40), respectively. Moreover, (i) because $A(\nu,\theta)$, $A_+(\nu,\theta)$, and $A_-(\nu,\theta)$ are related by similarity transformations Eq. (3.43), they have the same eigenvalues (i.e., amplification factors) $\lambda_+(\nu,\theta)$ and $\lambda_-(\nu,\theta)$; and (ii) by using Eqs. (3.45), one can show that Eqs. (3.24)–(3.26) are still valid if $A(\nu, \pm \theta)$ is replaced by $A_+(\nu, \pm \theta)$ or $A_-(\nu, \pm \theta)$.

Next we consider the a scheme. Let

$$\vec{q}(j,n) \stackrel{\text{def}}{=} \begin{pmatrix} u_j^n \\ (u_{\bar{x}})_j^n \end{pmatrix}, \qquad (j,n) \in \Omega$$
(3.46)

and

$$Q_{+}(\nu) \stackrel{\text{def}}{=} \frac{1}{2} \begin{pmatrix} 1+\nu & 1-\nu^{2} \\ -1 & -(1-\nu) \end{pmatrix}, \qquad Q_{-}(\nu) \stackrel{\text{def}}{=} \frac{1}{2} \begin{pmatrix} 1-\nu & -(1-\nu^{2}) \\ 1 & -(1+\nu) \end{pmatrix}$$
(3.47)

Then the forward marching form Eqs. (2.12d) and (2.13d) of the *a* scheme can be cast into the matrix form:

$$\vec{q}(j,n) = Q_{-}(\nu)\vec{q}(j+1,n-1) + Q_{+}(\nu)\vec{q}(j-1,n-1), \qquad (j,n) \in \Omega$$
(3.48)

Let $G(\nu, \theta)$ be a 2 × 2 nonsingular complex matrix function of ν and θ such that

$$\vec{q}(j,n) = e^{ij\theta} \left[G(\nu,\theta) \right]^n \vec{b}, \qquad (j,n) \in \Omega$$
(3.49)

is a solution to Eq. (3.48) for all possible complex constant 2×1 column matrices \vec{b} . By substituting Eq. (3.49) into Eq. (3.48), one has

$$\left[G(\nu,\theta) - e^{i\theta}Q_{-}(\nu) - e^{-i\theta}Q_{+}(\nu)\right] \left[G(\nu,\theta)\right]^{n} \vec{b} = 0, \qquad n = 0, \pm 1, \pm 2, \dots$$
(3.50)

Because (i) $[G(\nu, \theta)]^0 = I$, and (ii) \vec{b} can be any complex constant 2×1 column matrix, with the aid of Eq. (3.47), one concludes that Eq. (3.50) \Leftrightarrow

$$G(\nu,\theta) = e^{i\theta}Q_{-}(\nu) + e^{-i\theta}Q_{+}(\nu) = \begin{pmatrix} \cos\theta - i\nu\sin\theta & -i(1-\nu^{2})\sin\theta\\ i\sin\theta & -(\cos\theta + i\nu\sin\theta) \end{pmatrix}, \quad -\infty < \nu, \theta < +\infty \quad (3.51)$$

According to Eq. (3.51), det $[G(\nu, \theta)] \equiv -1$. Thus $G(\nu, \theta)$ is indeed nonsingular over its domain. By definition, $G(\nu, \theta)$ is referred to as the amplification matrix of the forward marching form of the *a* scheme. It can be shown that the eigenvalues of $G(\nu, \theta)$ are $\lambda_+(\nu, \theta)$ and $\lambda_-(\nu, \theta)$ defined in Eq. (3.31), i.e., the amplification factors of the forward marching form of the *a* scheme are identical to those of the leapfrog scheme.

Next let

$$U \stackrel{\text{def}}{=} \begin{pmatrix} 1 & 0\\ 0 & -1 \end{pmatrix} \tag{3.52}$$

and observe that

$$U = U^{-1} (3.53)$$

Thus Eq. (3.51) implies that

$$G(\nu, -\theta)UG(\nu, \theta)U^{-1} = I, \qquad -\infty < \nu, \theta < +\infty \qquad (3.54)$$

and

$$\overline{G(\nu,\theta)} = G(\nu,-\theta), \qquad -\infty < \nu, \theta < +\infty$$
(3.55)

Combining Eqs. (3.54) and (3.55), one has

$$\overline{G(\nu,\theta)} UG(\nu,\theta) U^{-1} = I, \qquad -\infty < \nu, \theta < +\infty$$
(3.56)

Eqs. (3.54)–(3.56) are the current counterparts to Eqs. (3.24)–(3.26), respectively.

Eqs. (3.26) and (3.56) are identical in their forms. Thus, without using the explicit forms of $\lambda_+(\nu,\theta)$ and $\lambda_-(\nu,\theta)$, the same argument that was given following Eq. (3.26) can be invoked to show that, for any given ν , the forward marching form of the *a* scheme must be neutrally stable if it is stable. In fact, by using Eqs. (3.51) and (3.31) along with a rigorous definition of stability given in [64], it can be shown that the forward marching form of the *a* scheme is (i) neutrally stable if $\nu^2 < 1$; (ii) linearly unstable when $\nu^2 = 1$; and (iii) exponentially unstable if $\nu^2 > 1$. Note that the linear instability at $\nu^2 = 1$ is due to the fact that $G(\nu, \theta)$ becomes defective when $\nu^2 = \sin^2 \theta = 1$.

At this juncture, note that Eqs. (3.25) and (3.55), like Eq. (3.7), follow directly from a rather common property that Eqs. (3.15) and (3.48) are linear homogeneous systems of equations with real constant coefficients. Thus, one concludes that Eqs. (3.6), (3.24), and (3.54) are the deciding contributing factors to the non-dissipatedness of the Wendroff, Crank-Nicolson, leapfrog and a schemes. In Sec. 4, we will show that these latter equations are the natural results of a unique space-time invariance property shared by the above non-dissipative schemes. To pave the way, this section is ended with the following remarks:

(a) The leapfrog scheme Eq. (2.23d) can also be cast into a two-level backward marching matrix form, i.e.,

$$\vec{\psi}(j,n) = P\vec{\psi}(j,n+1) + H(\nu) \left[\vec{\psi}(j+1,n+1) - \vec{\psi}(j-1,n+1) \right], \qquad (j,n) \in \Omega$$
(3.57)

where

$$\vec{\psi}(j,n) \stackrel{\text{def}}{=} \begin{pmatrix} u_j^{n-1} \\ u_j^n \end{pmatrix} = P \vec{\phi}(j,n), \qquad (j,n) \in \Omega$$
(3.58)

(b) The backward marching form Eqs. (2.16d) and (2.17d) of the *a* scheme can be cast into the matrix form:

$$\vec{q}(j,n) = \hat{Q}_{+}(\nu)\vec{q}(j+1,n+1) + \hat{Q}_{-}(\nu)\vec{q}(j-1,n+1), \qquad (j,n) \in \Omega$$
(3.59)

where

$$\hat{Q}_{+}(\nu) \stackrel{\text{def}}{=} \frac{1}{2} \begin{pmatrix} 1+\nu & -(1-\nu^{2})\\ 1 & -(1-\nu) \end{pmatrix} = UQ_{+}(\nu)U^{-1}$$
(3.60)

and

$$\hat{Q}_{-}(\nu) \stackrel{\text{def}}{=} \frac{1}{2} \begin{pmatrix} 1-\nu & 1-\nu^2\\ -1 & -(1+\nu) \end{pmatrix} = UQ_{-}(\nu)U^{-1}$$
(3.61)

4. Space-time inversion invariance and non-dissipatedness

Note that Eq. (1.1) is equivalent to

$$\frac{\partial u}{\partial t'} + a \frac{\partial u}{\partial x'} = 0 \tag{4.1}$$

where

$$x' \stackrel{\text{def}}{=} 2x_c - x \quad \text{and} \quad t' \stackrel{\text{def}}{=} 2t_c - t$$

$$(4.2)$$

with x_c and t_c being any pair of given real constants. Thus Eq. (1.1) is mapped into the same equation under the mapping

$$(x,t) \leftrightarrow (x',t') \tag{4.3}$$

Because Eq. (4.2) $\Leftrightarrow x + x' = 2x_c$ and $t + t' = 2t_c$, the transformation defined in Eq. (4.2) represents a space-time inversion (i.e., a spatial reflection followed by a time reversal) with respect to the point (x_c, t_c) . As such Eq. (1.1) is said to possess the space-time inversion (STI) invariance.

As a result of the above invariance property, solution to Eq. (1.1) also possesses a similar invariant property. Let

$$u = u_o(x, t) \tag{4.4}$$

be a solution to Eq. (1.1). Then because (i) $u = u_o(x,t)$ is a solution to Eq. (1.1) $\Leftrightarrow u = u_o(x',t')$ is a solution to Eq. (4.1), and (ii) Eqs. (1.1) and (4.1) are equivalent if x' and t' are related to x and t by Eq. (4.2), one concludes that

$$u = u_o(2x_c - x, 2t_c - t) \tag{4.5}$$

must also be a solution of Eq. (1.1). In fact, the general solution to Eq. (1.1) is given by

$$u = F(x - at) \tag{4.6}$$

where F(s) is an arbitrary differentiable function of s. It is easy to see that $u = F((2x_c - x) - a(2t_c - t))$ is also a solution to Eq. (1.1)

Numerical schemes generally are constructed without considering the invariant properties of the physical equations they model. Thus numerical solutions generally do not possess the same invariant properties of physical solutions. As an example, the general solution Eq. (4.6) represents non-dissipative data propagation along the characteristic lines defined by dx/dt = a. However, numerical solutions generated by dissipative analogies of Eq. (1.1) are dissipative. Using the numerical analogies of Eq. (1.1) defined earlier as examples, it will be shown in this section that non-dissipatedness of a scheme is deeply related to its STI invariance property.

Let j_c and n_c denote any pair of given fixed integers. Then the mapping

$$(j,n) \leftrightarrow (2j_c - j, 2n_c - n), \qquad (j,n) \in \Omega$$

$$(4.7)$$

represents a space-time inversion mapping of mesh points $(j, n) \in \Omega$ with respect to (j_c, n_c) . As an example, under the mapping Eq. (4.7) with $j_c = n_c = 0$, points A, B, C, and D depicted in Fig. 4 map onto points

A', B', C', and D', respectively, and vice versa. Thus a system of equations, such as Eq. (3.1), is said to be STI invariant if the system maps onto itself under the one-to-one mapping

$$u_j^n \leftrightarrow u_{2j_c-j}^{2n_c-n}, \qquad (j,n) \in \Omega \tag{4.8}$$

In other words, a STI invariant system is a system which will transform back to the original system if, for each $(j,n) \in \Omega$, u_j^n is replaced by $u_{2j_c-j}^{2n_c-n}$ where j_c and n_c are any pair of given fixed integers.

Let $j' \stackrel{\text{def}}{=} j - j_c$ and $n' \stackrel{\text{def}}{=} n - n_c$. Then (i) $j = j_c$ and $n = n_c \Leftrightarrow j' = n' = 0$ and (ii) $(j, n) \in \Omega$ $\Leftrightarrow (j', n') \in \Omega$. As a result, without any loss of generality, in the following developments we can and will consider only the special case of Eq. (4.8) with $j_c = n_c = 0$, i.e.,

$$u_j^n \leftrightarrow u_{-j}^{-n}, \qquad (j,n) \in \Omega \tag{4.9}$$

First we shall establish the STI invariance of the Wendroff scheme. Under the mapping Eq. (4.9), Eq. (3.1) is mapped onto

$$(1+\nu)\left(u_{-(j+1)}^{-(n+1)}-u_{-j}^{-n}\right)+(1-\nu)\left(u_{-j}^{-(n+1)}-u_{-(j+1)}^{-n}\right)=0,\qquad(j,n)\in\Omega$$
(4.10)

(note: Eq. (4.10) is not the equation that we would obtain from Eq. (3.1) by simply replacing the symbols "j" and "n" in it with -j and -n, respectively). Let

$$j^* \stackrel{\text{def}}{=} -(j+1) \quad \text{and} \quad n^* \stackrel{\text{def}}{=} -(n+1), \qquad (j,n) \in \Omega$$
 (4.11)

Then, with the aid of Eq. (4.11) and the fact that $(j^*, n^*) \in \Omega \Leftrightarrow (j, n) \in \Omega$, Eq. (4.10) can be rearranged as

$$(1+\nu)\left(u_{j^*+1}^{n^*+1}-u_{j^*}^{n^*}\right)+(1-\nu)\left(u_{j^*}^{n^*+1}-u_{j^*+1}^{n^*}\right)=0,\qquad (j^*,n^*)\in\Omega$$
(4.12)

By comparing Eq. (4.12) with Eq. (3.1), one can see that the system of equations defined by Eq. (4.12) (and therefore that defined by Eq. (4.10)) is identical to that defined by Eq. (3.1). QED.

To gain a deeper insight about STI invariance, consider the two component equations of Eq. (3.1) with (j,n) = (1,1) and (j,n) = (-2,-2). They are

$$(1+\nu)(u_2^2 - u_1^1) + (1-\nu)(u_1^2 - u_2^1) = 0$$
(4.13)

and

$$(1+\nu)(u_{-2}^{-2}-u_{-1}^{-1}) + (1-\nu)(u_{-1}^{-2}-u_{-2}^{-1}) = 0$$
(4.14)

respectively. Obviously Eq. (4.14) is the image of Eq. (4.13) under the mapping Eq. (4.9) and vice versa. This represents a concrete example of the fact that the image of a component equation of Eq. (3.1) under the mapping Eq. (4.9) is also a component equation of Eq. (3.1), and vice versa.

Moreover, (i) the mesh points involved in Eq. (4.13) are points A, B, C, and D depicted in Fig. 4 while those involved in Eq. (4.14) are points A', B', C', and D'; and (ii) under the mapping Eq. (4.7) with $j_c = n_c = 0$, i.e.,

$$(j,n) \leftrightarrow (-j,-n), \qquad (j,n) \in \Omega$$

$$(4.15)$$

points A', B', C', and D' are the images of A, B, C, and D, respectively, and vice versa. Because, for a linear constant-coefficient solver of Eq. (1.1) with one mesh variable and one equation per mesh point, the stencil of all its component equations have the same configuration, the above observation implies that such a scheme cannot be STI invariant unless it meets the requirement that its stencil configuration is unchanged under the space-time inversion mapping Eq. (4.9). Obviously this requirement is met by the non-dissipative Wendroff, Crank-Nicolson, and leapfrog schemes.

On the other hand, any two-level explicit linear constant-coefficient (forward marching) solver of Eq. (1.1) with one mesh variable and one equation per mesh point can never meet the above requirement. By its explicit nature, the stencil of such a scheme can contain only one point at the upper time level. Whereas stability and other considerations demand that the stencil contains at least two points at the lower time level. As such, the configuration of its stencil will change under the mapping Eq. (4.15). In turn, this implies that such a scheme cannot be STI invariant. In view of the strong tie to be established between STI invariance and non-dissipatedness, this explains why none of such two-level explicit schemes is non-dissipative.

Next we will establish a relation between STI invariance and non-dissipatedness. Let $s(j, n), (j, n) \in \Omega$, be a function of (j, n) such that

$$u_j^n = s(j, n), \qquad (j, n) \in \Omega \tag{4.16}$$

is a solution to Eq. (3.1). Then, by substituting Eq. (4.16) into Eq. (3.1), one obtains the system of identities:

$$(1+\nu)\left(s(j+1,n+1)-s(j,n)\right) + (1-\nu)\left(s(j,n+1)-s(j+1,n)\right) \equiv 0, \qquad (j,n) \in \Omega \tag{4.17}$$

On the other hand, because Eq. (4.10) \Leftrightarrow Eq. (3.1), by substituting Eq. (4.16) into Eq. (4.10), one concludes that the system of identities

$$(1+\nu)\left(s(-(j+1),-(n+1))-s(-j,-n)\right)+(1-\nu)\left(s(-j,-(n+1))-s(-(j+1),-n)\right) \equiv 0, \quad (j,n) \in \Omega$$
(4.18)

is identical to that defined in Eq. (4.17). As a concrete example, the component identities in Eq. (4.17) with (j,n) = (1,1) and (j,n) = (-2,-2) are

$$(1+\nu)(s(2,2)-s(1,1)) + (1-\nu)(s(1,2)-s(2,1)) \equiv 0$$
(4.19)

and

$$(1+\nu)\left(s(-2,-2)-s(-1,-1)\right) + (1-\nu)\left(s(-1,-2)-s(-2,-1)\right) \equiv 0 \tag{4.20}$$

respectively. Whereas the component identities in Eq. (4.18) with (j,n) = (1,1) and (j,n) = (-2,-2) are Eqs. (4.20) and (4.19), respectively.

Moreover, a direct comparison of Eqs. (3.1) and (4.18) reveals that

$$u_j^n = s(-j, -n), \qquad (j, n) \in \Omega \tag{4.21}$$

represents another solution to the system of equations Eq. (3.1), i.e., Eq. (4.16) is a solution to Eq. (3.1) \Leftrightarrow Eq. (4.21) is a solution to Eq. (3.1). As an example, by substituting Eq. (4.16) into Eq. (4.13) and (4.14), one has Eqs. (4.19) and (4.20), respectively. Whereas, by substituting Eq. (4.21) into Eqs. (4.13) and (4.14), one has Eqs. (4.20) and (4.19), respectively. In the following, the key property Eq. (3.6) of the Wendroff scheme will be derived using the fact just established above without using the explicit form of $g_w(\nu, \theta)$ given in Eq. (3.5).

Let Eq. (3.2) be a solution to Eq. (3.1) for all $(\nu, \theta) \in D(g_w)$. Then $g(\nu, \theta)$ must take the unique form defined in Eq. (3.5). Moreover, the fact established in the last paragraph implies that, for all $(\nu, \theta) \in D(g_w)$,

$$u_j^n = [g(\nu,\theta)]^{-n} e^{-ij\theta} \equiv \left[(g(\nu,\theta))^{-1} \right]^n e^{-ij\theta}, \qquad (j,n) \in \Omega$$

$$(4.22)$$

must also be a solution to Eq. (3.1). Because $(\nu, \theta) \in D(g_w) \Leftrightarrow (\nu, -\theta) \in D(g_w)$, by replacing θ in Eq. (4.22) with $-\theta$, one concludes that, for all $(\nu, \theta) \in D(g_w)$,

$$u_j^n = \left[(g(\nu, -\theta))^{-1} \right]^n e^{ij\theta}, \qquad (j, n) \in \Omega$$

$$(4.23)$$

must also be a solution of Eq. (3.1). By comparing Eq. (3.2) and (4.23) and recalling the uniqueness of $g(\nu, \theta)$, one concludes that $g(\nu, \theta) = (g(\nu, -\theta))^{-1}$, i.e., Eq. (3.6). QED.

Using arguments similar to those just presented, one can easily show that the Crank-Nicolson scheme is also STI invariant and possesses all other properties established above for the Wendroff scheme. In particular, it can be shown that the fact that $g(\nu, \theta) = g_{cn}(\nu, \theta)$ satisfies Eq. (3.6) is a result of its STI invariance.

Similarly, one can easily establish STI invariance for the leapfrog scheme Eq. (2.23d) and show that Eq. (4.16) is a solution to Eq. (2.23d) \Leftrightarrow Eq. (4.21) is a solution to the same equation. However, as will be shown later, it is trickier to establish the key relation Eq. (3.24).

As a preliminary, first we offer the following remarks:

(a) Let Eq. (4.16) be a solution to Eq. (2.23d). Then Eq. (3.20) implies that

$$\vec{\phi}(j,n) = \begin{pmatrix} s(j,n)\\ s(j,n-1) \end{pmatrix}, \qquad (j,n) \in \Omega$$
(4.24)

is a solution to Eq. (3.15), an equivalent form of Eq. (2.23d). Moreover, because Eq. (4.16) is a solution to Eq. (2.23d) \Leftrightarrow Eq. (4.21) is a solution to Eq. (2.23d), one concludes that

$$\vec{\phi}(j,n) = \begin{pmatrix} s(-j,-n) \\ s(-j,1-n) \end{pmatrix} \equiv P \begin{pmatrix} s(-j,1-n) \\ s(-j,(1-n)-1) \end{pmatrix}, \quad (j,n) \in \Omega$$
(4.25)

must also be a solution to Eq. (3.15).

(b) Let j_o and n_o be arbitrary given fixed integers. Then $(j + j_o, n + n_o) \in \Omega \Leftrightarrow (j, n) \in \Omega$. Thus, by direct substitution, one can show that, for any real ν and θ , Eq. (3.21) is a solution to Eq. (3.15) \Leftrightarrow

$$\vec{\phi}(j,n) = e^{i(j+j_o)\theta} \left[A(\nu,\theta) \right]^{n+n_o} \vec{a}, \qquad (j,n) \in \Omega$$
(4.26)

is a solution to the same equation.

For any real ν and θ , let Eq. (3.21) be a solution to Eq. (3.15). Then, as was shown earlier, $A(\nu, \theta)$ must be in the unique form defined in Eq. (3.23). Also we can assume that:

$$\binom{s(j,n)}{s(j,n-1)} \equiv e^{ij\theta} [A(\nu,\theta)]^n \vec{a}, \qquad (j,n) \in \Omega$$
(4.27)

By replacing the indices j and n in Eq. (4.27) with -j and 1-n, respectively and using the fact that $(j,n) \in \Omega \Leftrightarrow (-j,1-n) \in \Omega$, one concludes that Eq. (4.27) \Leftrightarrow

$$\binom{s(-j,1-n)}{s(-j,(1-n)-1)} \equiv e^{-ij\theta} [A(\nu,\theta)]^{1-n} \vec{a}, \qquad (j,n) \in \Omega$$
(4.28)

By using Eq. (4.28) and the above remark (a), one concludes that, for any real ν and θ ,

$$\vec{\phi}(j,n) = Pe^{-ij\theta} [A(\nu,\theta)]^{1-n} \vec{a} \equiv e^{-ij\theta} P[A(\nu,\theta)]^{1-n} \vec{a}, \qquad (j,n) \in \Omega$$

$$(4.29)$$

must also be a solution to Eq. (3.15).

To cast Eq. (4.29) into another form, let

$$\hat{A}(\nu,\theta) \stackrel{\text{def}}{=} PA(\nu,\theta)P^{-1}, \qquad -\infty < \nu, \theta < +\infty$$
(4.30)

Then, with the aid of the relation

$$[PA(\nu,\theta)P^{-1}]^{-1} \equiv P[A(\nu,\theta)]^{-1}P^{-1}, \qquad -\infty < \nu, \theta < +\infty$$
(4.31)

one can show that

$$P[A(\nu,\theta)]^{1-n} = \left[\hat{A}(\nu,\theta)\right]^{1-n} P, \qquad n = 0, \pm 1, \pm 2, \dots; -\infty < \nu, \theta < +\infty$$
(4.32)

By using Eq. (4.32), Eq. (4.29) can be expressed as

$$\vec{\phi}(j,n) = e^{-ij\theta} \left[\hat{A}(\nu,\theta) \right]^{1-n} P\vec{a}, \qquad (j,n) \in \Omega$$
(4.33)

Then, by replacing θ in Eq. (4.33) with $-\theta$, it is seen that, for any real ν and θ ,

$$\vec{\phi}(j,n) = e^{ij\theta} \left[\hat{A}(\nu,-\theta) \right]^{1-n} P\vec{a}, \qquad (j,n) \in \Omega$$
(4.34)

must be a solution to Eq. (3.15). In turn, by using the above remark (b), One concludes that

$$\vec{\phi}(j,n) = e^{ij\theta} \left[\hat{A}(\nu,-\theta) \right]^{-n} P \vec{a} \equiv e^{ij\theta} \left[(\hat{A}(\nu,-\theta))^{-1} \right]^n P \vec{a}, \qquad (j,n) \in \Omega$$

$$(4.35)$$

must be a solution to Eq. (3.15). Because P is nonsingular, $P\vec{a}$ can be any complex constant 2×1 column matrix just like \vec{a} . Thus, by (i) comparing Eq. (4.35) with Eq. (3.21), (ii) using Eq. (4.30), and (iii) recalling the uniqueness of $A(\nu, \theta)$, one has

$$A(\nu,\theta) = \left[PA(\nu,-\theta)P^{-1} \right]^{-1} \equiv P[A(\nu,-\theta)]^{-1}P^{-1}, \qquad -\infty < \nu, \theta < +\infty$$
(4.36)

which, by using Eq. (3.14), can be shown to be equivalent to Eq. (3.24). QED.

Next, we shall define and establish STI invariance for the *a* scheme. Note that: (i) $\partial u/\partial x \leftrightarrow -\partial u/\partial x$ under the mapping $x \leftrightarrow -x$; and (ii) $(u_x)_j^n$ is the numerical analogy of the value of $\partial u/\partial x$ at the mesh point (j, n). Because of the above observations and the definition Eq. (2.9), the *a* scheme is said to be STI invariant if and only if the associated system of equations maps onto itself under the one-to-one mapping

$$\begin{pmatrix} u_j^n \\ (u_{\bar{x}})_j^n \end{pmatrix} \leftrightarrow \begin{pmatrix} u_{-j}^{-n} \\ -(u_{\bar{x}})_{-j}^{-n} \end{pmatrix}, \qquad (j,n) \in \Omega$$

$$(4.37)$$

By using Eqs. (3.46) and (3.52), Eq. (4.37) can be expressed as

$$\vec{q}(j,n) \leftrightarrow U\vec{q}(-j,-n), \qquad (j,n) \in \Omega$$

$$(4.38)$$

Under the mapping Eq. (4.38), the forward marching matrix form Eq. (3.48) is mapped onto

$$U\vec{q}(-j,-n) = Q_{-}(\nu)U\vec{q}(-j-1,-n+1) + Q_{+}(\nu)U\vec{q}(-j+1,-n+1), \qquad (j,n) \in \Omega$$
(4.39)

Let Eq. (4.39) be multiplied from left by the nonsingular matrix U. Then, with the aid of Eqs. (3.53), (3.60) and (3.61), one concludes that Eq. (4.39) is equivalent to

$$\vec{q}(-j,-n) = \hat{Q}_{+}(\nu)\vec{q}(-j+1,-n+1) + \hat{Q}_{-}(\nu)\vec{q}(-j-1,-n+1), \qquad (j,n) \in \Omega \qquad (4.40)$$

Moreover, because (i) $(j,n) \in \Omega \Leftrightarrow (-j,-n) \in \Omega$, and (ii) by replacing the indices j and n with -j and -n, respectively, Eq. (3.59) will turn into Eq. (4.40), one concludes that the system of equations defined by Eq. (4.40) is identical to that defined by Eq. (3.59), another equivalent form of the a scheme. Thus the a scheme is STI invariant. QED.

Next, we will establish Eq. (3.54) from the STI invariant property of the *a* scheme. For any real ν and θ , let Eq. (3.49) be a solution to Eq. (3.48). Then the STI invariance of the *a* scheme and Eq. (4.38) imply that, for any real ν and θ ,

$$\vec{q}(j,n) = Ue^{-ij\theta} \left[G(\nu,\theta) \right]^{-n} \vec{b} \equiv e^{-ij\theta} U \left[G(\nu,\theta) \right]^{-n} \vec{b}, \qquad (j,n) \in \Omega$$

$$(4.41)$$

must also be a solution to Eq. (3.48). By using a line of arguments similar to that used to obtain Eq. (4.36) from Eqs. (3.21) and (4.29), Eq. (3.49) and (4.41) can be used to show that

$$G(\nu, \theta) = \left[UG(\nu, -\theta)U^{-1} \right]^{-1} \equiv U[G(\nu, -\theta)]^{-1}U^{-1}, \qquad -\infty < \nu, \theta < +\infty$$
(4.42)

By using Eq. (3.53), it can be shown that Eq. (4.42) is equivalent to Eq. (3.54). QED.

This section is concluded with the following remarks (see Fig. 5):

- (a) Let (j, n) = (2, 2). Then (j, n) is point A. According to Eqs. (2.10d), (2.11d), (2.14d), and (2.15d), the basic stencils of the a scheme which involve point A are formed by the following four pairs of mesh points:
 (i) A and B, (ii) A and C, (iii) A and D, and A and E. The forward marching relations Eqs. (2.12d) and (2.13d) are derived using the basic relations involving the mesh variables of pairs (iii) and (iv), while the backward marching relations Eqs. (2.16d) and (2.17d) are derived using those involving the mesh variables of pairs (i) and (ii).
- (b) The images of points A, B, C, and D under the mapping Eq. (4.15) are points A', B', C', and D', respectively. Obviously, the configuration of the image of any stencil referred to in the above item (a) is identical to that of the original stencil.
- (c) From the observations given above, it becomes clear that a two-level explicit solver of Eq. (1.1) cannot be STI invariant unless it has at least two independent mesh variables assigned to each mesh point.

5. Conclusions and Discussions

A thorough and rigorous discussion of the core ideas and the core *a* scheme of the CESE method has been presented. These simple core ideas provide the CESE method a foundation which is solid in physics and yet simple in mathematics. In fact, it was clearly demonstrated that all the enabling and simplifying features of the CESE method are rooted in three key ideas, i.e., (i) conservation laws be enforced in their natural space-time unity forms; (ii) the simplest stencil be used; and (iii) a solver be built from a non-dissipative core scheme.

Moreover, it has been shown that the *a* scheme possesses some rather intriguing properties such as: (i) its two independent mesh variables u_j^n and $(u_{\bar{x}})_j^n$ separately satisfy two decoupled three-level leapfrog schemes Eqs. (2.23d) and (2.24d), and (ii) it shares with the leapfrog scheme the same amplification factors, even though the *a* scheme and the leapfrog scheme have completely different origins and structures. These properties are tributes to the power of beautiful and deep physical ideas underlying its development.

In addition, we also establish rigorously the deep relation between STI (i.e., PI) invariance and nondissipatedness. It represents a good example of universal applicability of a fundamental physics idea.

Perhaps the biggest surprise that occurred during the CESE development is the realization that a twolevel explicit solver cannot be STI invariant if, corresponding to one physical conservation law, it has only one mesh variable and one equation per mesh point. It implies strongly that a discrete system may behave fundamentally different from a continuous system.

References

- 1. S.C. Chang and W.M. To, A New Numerical Framework for Solving Conservation Laws–The Method of Space-Time Conservation Element and Solution Element, NASA TM 104495, August 1991.
- S.C. Chang, On An Origin of Numerical Diffusion: Violation of Invariance under Space-Time Inversion, in Proceedings, 23rd Conference on Modeling and simulation, April 30-May 1, 1992, Pittsburgh, PA, USA, edited by W.G. Vogt and M.H. Mickle, Part 5, p. 2727. Also published as NASA TM 105776.
- 3. S.C. Chang and W.M. To, A brief description of a new numerical framework for solving conservation laws—The method of space-time conservation element and solution element, in *Proceedings of the Thirteenth International Conference on Numerical Methods in Fluid Dynamics, Rome, Italy, 1992*, edited by M. Napolitano and F. Sabetta, Lecture Notes in Physics 414, (Springer-Verlag, New York/Berlin, 1992), p. 396.
- 4. S.C. Chang, X.Y. Wang, and C.Y. Chow, The method of Space-Time Conservation Element and Solution Element–Application to One-Dimensional and Two-Dimensional Time-Marching Flow Problems, AIAA

Paper 95-1754-CP, appears in A Collection of Technical Papers, Part 2, pp. 1258–1291, 12th AIAA CFD Conference, June 19-22, 1995, San Diego, California, Also published as NASA TM 106915 (1995).

- S.C. Chang, The method of space-time conservation element and solution Element—A new approach for solving the Navier-Stokes and Euler equations, J. Comput. Phys., 119, 295 (1995).
- 6. S.C. Chang, S.T. Yu, A. Himansu, X.Y. Wang, C.Y. Chow, and C.Y. Loh, The method of space-time conservation element and solution element—A new paradigm for numerical solution of conservation laws, in *Computational Fluid Dynamics Review 1998* edited by M.M. Hafez and K. Oshima (World Scientific, Singapore), Vol. 1, p. 206.
- T. Molls and F. Molls, Space-Time Conservation Method Applied to Saint Venant Equations, J. of Hydraulic Engr., 124(5), 501 (1998).
- C. Zoppou and S. Roberts, Space-Time Conservation Method Applied to Saint Venant Equations: A Discussion, J. of Hydraulic Engr., 125(8), 891 (1999).
- S.C. Chang, X.Y. Wang, and C.Y. Chow, The space-time conservation element and solution element method: A new high-resolution and genuinely multidimensional paradigm for solving conservation laws, J. Comput. Phys., 156, 89 (1999).
- X.Y. Wang, and S.C. Chang, A 2D non-splitting unstructured triangular mesh Euler solver based on the space-time conservation element and solution element method, *Computational Fluid Dynamics Journal*, 8(2), 309 (1999).
- 11. S.C. Chang, X.Y. Wang and W.M. To, Application of the space-time conservation element and solution element method to one-dimensional convection-diffusion problems, *J. Comput. Phys.*, **165**, 189 (2000).
- 12. J. Qin, S.T. Yu, Z.C. Zhang, and M.C. Lai, Direct Calculations of Cavitating Flows by the Space-Time CE/SE Method, J. Fuels & Lubricants, SAE Transc., 108(4), 1720 (2000).
- 13. C.Y. Loh, L.S. Hultgren and S.C. Chang, Wave computation in compressible flow using the space-time conservation element and solution element method, *AIAA J.*, **39(5)**, 794 (2001).
- Z.C. Zhang, S.T. Yu, and S.C. Chang, A Space-Time Conservation Element and Solution Element Method for Solving the Two- and Three-Dimensional Unsteady Euler Equations Using Quadrilateral and Hexahedral Meshes, J. Comput. Phys., 175, 168 (2002).
- 15. K.B.M.Q. Zaman, M.D. Dahl, T.J. Bencic, and C.Y. Loh, Investigation of A 'Transonic Resonance' with Convergent-Divergent Nozzles, J. Fluid Mech., 463, 313 (2002).
- 16. C.Y. Loh and K.B.M.Q. Zaman, Numerical Investigation of 'Transonic Resonance' with A Convergent-Divergent Nozzle, AIAA J., 40(12), 2393 (2002).
- 17. S. Motz, A. Mitrovic, and E.-D. Gilles, Comparison of Numerical Methods for the Simulation of Dispersed Phase Systems, *Chemical Engineering Science*, **57**, 4329 (2002).
- S. Cioc and T.G. Keith, Application of the CE/SE Method to One-Dimensional Flow in Fluid Film Bearings, STLE Tribology Transactions, 45, 167 (2002).
- 19. S. Cioc and T.G. Keith, Application of the CE/SE Method to Two-Dimensional Flow in Fluid Film Bearings, International J. of Numer. Methods for Heat & Fluid Flow, **13(2)**, 216 (2003).
- S. Cioc, F. Dimofte, T.G. Keith, and D.P. Fleming, Computation of Pressurized Gas Bearings Using the CE/SE Method, STLE Tribology Transactions, 46(1), 128 (2003).
- S. Cioc, F. Dimofte, and T.G. Keith, Application of the CE/SE Method to Wave Journal Bearings, STLE Tribology Transactions, 46(2), 179 (2003).
- 22. A. Ayasoufi and T.G. Keith, Application of the Conservation Element and Solution Element Method in Numerical Modeling of Heat Conduction with Melting and/or Freezing, International J. of Numer. Methods for Heat & Fluid Flow, 13(4), 448 (2003).
- A. Ayasoufi and T.G. Keith, Application of the Conservation Element and Solution Element Method in Numerical Modeling of Axisymmetric Heat Conduction with Melting and/or Freezing, JSME International J. Series B, 47(1), 115 (2004).
- A. Ayasoufi and T.G. Keith, Application of the Conservation Element and Solution Element Method in Numerical Modeling of Three-dimensional Heat Conduction with Melting and/or Freezing, Transactions of the ASME, J. of Heat Transfer, 126(6), 937 (2004).

- Y.I. Lim, S.C. Chang, and S.B. Jorgensen, A Novel Partial Differential Algebraic Equation (PDAE) Solver: Iterative Space-Time Conservation Element/Solution Element (CE/SE) Method, Computers and Chemical Engineering, 28, 1309 (2004)
- 26. Y.I. Lim and S.B. Jorgensen, A Fast and Accurate Numerical Method for Solving Simulated Moving Bed (SMB) Chromatographic Separation Problems, *Chemical Engineering Science*, **59**, 1931 (2004).
- 27. Y.I. Lim, An Optimization Strategy for Nonlinear Simulated Moving Bed Chromatography: Multi-level Optimization Procedure (MLOP), Korea J. Chem. Eng., 21(4), 836 (2004).
- 28. C.K. Kim, S.T. John Yu, and Z.C. Zhang, Cavity Flow in Scramjet Engine by the Space-Time Conservation Element and Solution Element Method, AIAA J., 42(5), 912 (2004).
- 29. M. Zhang, S.T. John Yu, S.C. Lin, S.C. Chang, and I. Blankson, Solving Magnetohydrodynamic Equations Without Special Treatment for Divergence-Free Magnetic Field, *AIAA J.*, **42(12)**, 2605 (2004).
- 30. K.S. Im, M.C. Lai, S.T. John Yu, and Robert R. Matheson, Jr., Simulation of Spray Transfer Process in Electrostatic Rotary Bell Sprayer, ASME J. of Fluid Engineering, **126(3)**, 449 (2004).
- S. Jerez, J.V. Romero, and M.D. Rosello, A Semi-Implicit Space-Time CE-SE Method to Improve Mass Conservation through Tapered Ducts in Internal Combustion Engines, *Math. and Computer Modeling*, 40, 941 (2004).
- S.C. Chang, Y. Wu, V. Yang, and X.Y. Wang, Local Time Stepping Procedures for the Space-Time Conservation Element and Solution Element Method, International J. Comput. Fluid Dynamics, 19(5), 359 (2005).
- 33. Y.I. Lim, S.B. Jorgensen, and I.H. Kim, Computer-Aided Model Analysis for Ionic Strength-Dependent Effective Charge of Protein in Ion-Exchange Chromatography, Bio-Chem. Eng. J., **25(2)**, 125 (2005).
- 34. T.I. Tseng and R.J. Yang, Simulation of the Mach Reflection in Supersonic Flows by the CE/SE Method, Shock Waves, 14(4), 307 (2005).
- B. Wang, H. He, and S.-T.J. Yu, Direct Calculation of Wave Implosion for Detonation Initiation, AIAA J, 43(10), 2157 (2005).
- 36. T.I. Tseng and R.J. Yang, Numerical Simulation of Vorticity Production in Shock Diffraction, accepted for publication in AIAA J.
- M. Zhang, S.-T. Yu, S.C.H. Lin, S.C. Chang, and I. Blankson, Solving the MHD Equations By the Space-Time Conservation Element and Solution Element Method, J. Comput. Phys., 214, 599 (2006).
- 38. S. Qamar and G. Warnecke, A Space-Time Conservation Method for Hyperbolic Systems with Stiff and Non Stiff Source Terms, Commun. Comput. Phys., 1(3), 449 (2006).
- X.Y. Wang, C.Y. Chow, and S.C.Chang, Numerical Simulation of Flows Caused by Shock-Body Interaction, AIAA Paper 96-2004 (1996).
- 40. C.Y. Loh, L.S. Hultgren and S.C. Chang, Vortex Dynamics Simulation in Aeroacoustics by the Space-Time Conservation Element and Solution Element Method, AIAA Paper 99-0359 (1999)
- 41. X.Y. Wang, S.C. Chang and P.C.E. Jorgenson, Accuracy Study of the Space-Time CE/SE Method for Computational Aeroacoustics Problems Involving Shock Waves, AIAA Paper 2000-0474 (2000).
- 42. C.Y. Loh, L.S. Hultgren, S.C. Chang and P.C.E. Jorgenson, Noise Computation of a Supersonic Shock-Containing Axisymmetric Jet by the CE/SE Method, AIAA Paper 2000-0475 (2000).
- 43. C.Y. Loh, X.Y. Wang, S.C. Chang, and P.C.E. Jorgenson, Computation of Feedback Aeroacoustic System by the CE/SE Method, in Proceedings of the First International Conference on Computational Fluid Dynamics, Kyoto, Japan, 10-14 July, 2000, edited by N. Satofuka, (Springer-Verlag Berlin Heidelberg 2001), p. 555.
- 44. C.Y. Loh, L.S. Hultgren and P.C.E. Jorgenson, Near Field Screech Noise Computation for An Underexpanded Supersonic Jet by the CE/SE Method, AIAA Paper 2001-2252 (2001).
- 45. X.Y. Wang, S.C. Chang, and P.C.E. Jorgenson, Numerical Simulation of Aeroacoustic Field in a 2D Cascade Involving a Downstream Moving Grid Using the Space-Time CE/SE method, in *Proceedings of* the First International Conference on Computational Fluid Dynamics, Kyoto, Japan, 10-14 July, 2000, edited by N. Satofuka, (Springer-Verlag Berlin Heidelberg 2001), p. 543.
- 46. X.Y. Wang, S.C. Chang, A. Himansu, and P.C.E. Jorgenson, *Gust Acoustic Response of A Single Airfoil Using the Space-Time CE/SE Method*, AIAA Paper 2002-0801 (2002).

- 47. S.T. Yu and S.C. Chang, Treatments of Stiff Source Terms in Conservation Laws by the Method of Space-Time Conservation Element and Solution Element, AIAA Paper 97-0435 (1997).
- 48. S.T. Yu and S.C. Chang, Applications of the Space-Time Conservation Element / Solution Element Method to Unsteady Chemically Reactive Flows," AIAA Paper 97-2099, in A Collection of Technical Papers, 13th AIAA CFD Conference, June 29-July 2, 1997, Snowmass, CO.
- 49. S.T. Yu, S.C. Chang, P.C.E. Jorgenson, S.J. Park and M.C. Lai, "Treating Stiff Source Terms in Conservation Laws by the Space-Time Conservation Element and Solution Element Method," in Proceedings of the 16th International Conference on Numerical Method in Fluid Dynamics, Arcachon, France, 6-10 July, 1998, edited by C.H. Bruneau, (Springer-Verlag Berlin Heidelberg 1998), p. 433.
- X.Y. Wang and S.C. Chang, A 3D structured/unstructured Euler solver based on the space-time conservation element and solution element method, in A Collection of Technical Papers, 14th AIAA CFD Conference, June 28–July 1, 1999, Norfolk, Virginia, AIAA Paper 99-3278.
- 51. N.S. Liu and K.H. Chen, Flux: An Alternative Flow Solver for the National Combustion Code, AIAA Paper 99-1079.
- 52. G. Cook, High Accuracy Capture of Curved Shock Front Using the Method of Conservation Element and Solution Element, AIAA Paper 99-1008.
- 53. S.C. Chang, Y. Wu, X.Y. Wang, and V. Yang, Local Mesh Refinement in the Space-Time CE/SE Method, in Proceedings of the First International Conference on Computational Fluid Dynamics, Kyoto, Japan, 10-14 July, 2000, edited by N. Satofuka, (Springer-Verlag Berlin Heidelberg 2001), p. 61.
- 54. S.C. Chang, Z.C. Zhang, S.T. John Yu, and P.C.E. Jorgenson, A Unified Wall Boundary Treatment for Viscous and Inviscid Flows in the CE/SE Method, in *Proceedings of the First International Conference* on Computational Fluid Dynamics, Kyoto, Japan, 10-14 July, 2000, edited by N. Satofuka, (Springer-Verlag Berlin Heidelberg 2001), p. 671.
- 55. Z.C. Zhang, S.T. John Yu, S.C. Chang, and P.C.E. Jorgenson, Calculations of Low-Mach-Number Viscous Flows without Preconditioning by the Space-Time CE/SE method, in *Proceedings of the First International Conference on Computational Fluid Dynamics, Kyoto, Japan, 10-14 July, 2000*, edited by N. Satofuka, (Springer-Verlag Berlin Heidelberg 2001), p. 127.
- 56. A. Himansu, P.C.E. Jorgenson, X.Y. Wang, and S.C. Chang, Parallel CE/SE Computational via Domain Decomposition, in Proceedings of the First International Conference on Computational Fluid Dynamics, Kyoto, Japan, 10-14 July, 2000, edited by N. Satofuka, (Springer-Verlag Berlin Heidelberg 2001), p. 423.
- 57. Y. Wu, V. Yang, and S.C. Chang, Space-Time Method for Chemically Reacting Flows with Detailed Kinetics, in Proceedings of the First International Conference on Computational Fluid Dynamics, Kyoto, Japan, 10-14 July, 2000, edited by N. Satofuka, (Springer-Verlag Berlin Heidelberg 2001), p. 207.
- 58. I.S. Chang, Unsteady Rocket Nozzle Flows, AIAA Paper 2002-3884.
- 59. S.C. Chang, Courant Number Insensitive CE/SE Schemes, AIAA Paper 2002-3890 (2002).
- 60. I.S. Chang, Unsteady Underexpanded Jet Flows, AIAA Paper 2003-3885.
- 61. S.C. Chang and X.Y. Wang, Multidimensional Courant Number Insensitive CE/SE Euler Solvers for Applications Involving Highly Nonuniform Meshes, AIAA Paper 2003-5280.
- 62. B.S. Venkatachari, G.C. Cheng, and S.C. Chang, Development of A Transient Viscous Flow Solver Based on Conservation Element-Solution Element Framework, AIAA Paper 2004-3413.
- 63. B.S. Venkatachari, G.C. Cheng, and S.C. Chang, Courant Number Insensitive Transient Viscous Flow Solver Based on CE/SE Framework, AIAA Paper 2005-00931.
- 64. S.C. Chang, Explicit von Neumann Stability Conditions for the c-τ Scheme—A Basic Scheme in the Development of the CE-SE Courant Number Insensitive Schemes, NASA TM 2005-213627, April 2005.
- 65. J.C. Yen and D.A. Wagner, Computational Aeroacoustics Using a Simplified Courant Number Insensitive CE/SE Method, AIAA Paper 2005-2820.
- I.S. Chang, C.L. Chang, and S.C. Chang, Unsteady Navier-Stokes Rocket Nozzle Flows, AIAA Paper 2005-4353.
- S.C. Chang, Courant Number and Mach Number Insensitive CE/SE Euler Solvers, AIAA Paper 2005-4355

- 68. S.C. Chang, A. Himansu, C.Y. Loh, X.Y. Wang, and S.T. Yu, Robust and Simple Non-Reflecting Boundary Conditions for the Euler Equations–A New Approach Based on the Space-Time CE/SE Method, in Proceedings, NSF-CBMS Regional Research Conference on Mathematical Methods in Nonlinear Wave Propagation, North Carolina A&T State University, Greensboro, North Carolina, May 15-19, 2005, edited by D.P. Clemence and G. Tang, p. 155-190, Vol. 379 in Contemporary Mathematics, American Mathematical Society (2005).
- I.S. Chang, C.L. Chang, and S.C. Chang, 3D Unsteady Navier-Stokes Rocket Nozzle Flows, AIAA Paper 2006-4775.
- 70. C.L. Chang, Time-accurate, Unstructured-Mesh Navier-Stokes Computations with the Space-time CESE Method, AIAA Paper 2006-4780.
- 71. Other CE/SE references are posted on: http://www.grc.nasa.gov/www/microbus.
- 72. L. Lapidus and G.F. Pinder, Numerical Solution of Partial Differential Equations in Science and Engineering, John Wiley & Sons Inc., 1982.
- 73. D.A. Anderson, J.C. Tannehill and R.H. Pletcher, *Computational Fluid Mechanics and Heat Transfer*, McGraw-Hill, New York, NY, 1984.
- 74. J.P. Thomas and P.L. Roe, Development of Non-Dissipative Numerical Schemes for Computational Aeroacoustics, AIAA Paper 93-3382-CP.
- 75. P.L. Roe, Linear Bicharacteristic Scheme without Dissipation, ICASE Report No. 94-65, July 1994.
- 76. R.A. Horn and C.R. Johnson, Matrix Analysis, Cambridge University Press, 1985.

```
APPENDIX
```

```
implicit real*8(a-h,o-z)
      parameter (nxd=2000)
      dimension u(nxd), un(nxd), ux(nxd), uxn(nxd), vo(nxd), v(nxd),
                vn(nxd), vxo(nxd), vx(nxd), vxn(nxd)
С
      Program ''lfa.for''--a combined dual ''a'' and leapfrog solver
С
      for the pure advection equation. The computation is carried out
С
      assuming a sine-wave initial data and periodic boundary
С
      conditions. The sine-wave is of unit wavelength. It can be shown
С
      that both exact and numerical solutions must be spatially
С
      periodic with unit wavelength too.
С
С
      u, un, ux, uxn---arraies associated with the $a$ scheme.
С
      vo, v, vn, vxo, vx, vxn---arraies associated with the leapfrog
С
      scheme.
С
С
С
      ux, uxn, vxo, vx, and vxn represent the numerical analogues of
      normalized spatial derivatives during time marching. However,
С
      the output contains the non-normalized values.
С
С
      it = no. of time-marching steps.
С
      k = no. of spatial intervals per unit length.
С
      cn = Courant number.
С
      a = the advection speed.
С
С
      it = 1000
      k = 101
      cn = 0.5d0
      a = 1.d0
С
      dx = 1.d0/dfloat(k)
      dt = cn*dx/a
      hdx = dx/2.d0
      t = dt*dfloat(it)
      k1 = k + 1
      k2 = k + 2
      pi = 3.1415926535897932d0
      tp = pi*2.d0
      pdx = pi*dx
      cns = (1.d0 - cn^{*}2)/2.d0
      cnp = (1.d0 + cn)/2.d0
      cnm = (1.d0 - cn)/2.d0
С
      open (unit=8,file='for008')
      write (8,10) it,k,dt
      write (8,20) a,cn
      write (8,30) t
      do 100 j = 1, k2
      tpx = tp*dfloat(j-1)*dx
      u(j) = dsin(tpx)
      ux(j) = pdx*dcos(tpx)
      v(j) = u(j)
      vx(j) = ux(j)
```

C C

```
100
     continue
      do 400 i = 1,it
     do 200 j = 2,k1
      un(j) = cnm^{*}u(j+1) + cnp^{*}u(j-1) + cns^{*}(ux(j-1) - ux(j+1))
      uxn(j) = (u(j+1) - u(j-1))/2.d0 - cnp*ux(j+1) - cnm*ux(j-1)
      if (i.eq.1) goto 150
      vn(j) = vo(j) - cn^{*}(v(j+1) - v(j-1))
      vxn(j) = vxo(j) - cn^*(vx(j+1) - vx(j-1))
      goto 200
150
     vn(j) = un(j)
     vxn(j) = uxn(j)
200
     continue
     do 250 j = 2,k1
     vo(j) = v(j)
     vxo(j) = vx(j)
250
     continue
     do 300 j = 2, k1
     u(j) = un(j)
     ux(j) = uxn(j)
     v(j) = vn(j)
     vx(j) = vxn(j)
300
     continue
     u(k2) = u(2)
     ux(k2) = ux(2)
     v(k2) = v(2)
     vx(k2) = vx(2)
     u(1) = u(k1)
     ux(1) = ux(k1)
     v(1) = v(k1)
     vx(1) = vx(k1)
400
     continue
     tpat = tp*a*t
     do 500 j = 1, k1
     x = dfloat(j-1)*dx
     tpx = tp*x
     ue = dsin(tpx-tpat)
     uxe = tp*dcos(tpx-tpat)
     eu = u(j) - ue
     ux(j) = ux(j)/hdx
     eux = ux(j) - uxe
     ev = v(j) - ue
     vx(j) = vx(j)/hdx
     evx = vx(j) - uxe
     write (8,40)
     write (8,50) x,ue,uxe
     write (8,60) u(j), eu, ux(j), eux
     write (8,70) v(j), ev, vx(j), evx
500
     continue
     close (unit=8)
10
     format (' it =',i8,' k =',i8,' dt =',g14.7)
20
      format (' a =',g14.7,' CFL =',g14.7)
30
      format (' t = ', g14.7)
      40
      format (' x =',g14.7,' ue =',g14.7,' uxe =',g14.7)
50
      format (' u =',g14.7,' eu =',g14.7,' ux =',g14.7,' eux =',g14.7)
60
      format (' v =',g14.7,' ev =',g14.7,' vx =',g14.7,' evx =',g14.7)
70
      stop
      end
```

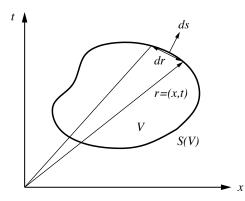


Figure 1.—A surface element on the boundary S(V) of an arbitrary space-time volume V.

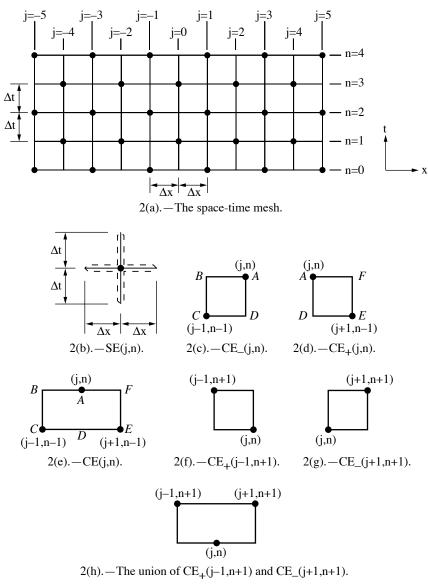


Figure 2.—The SEs, BCEs, and CCEs.

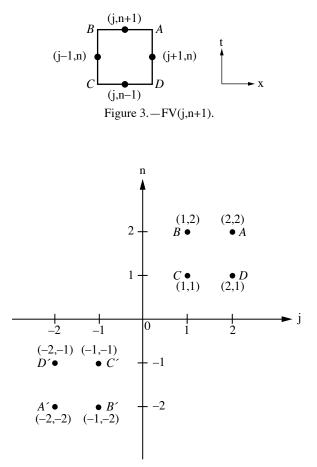


Figure 4.—The stencil of Wendroff scheme and its STI image.

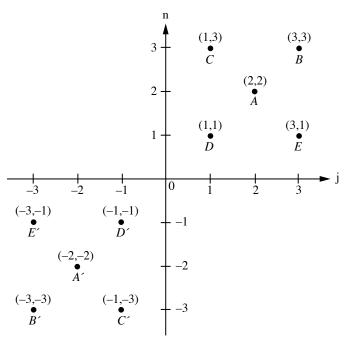


Figure 5.—The basic stencils of the *a* scheme and their STI images.

REPORT DOCUMENTATION PAGE

Form Approved OMB No. 0704-0188

Public reporting burden for this collection of information is estimated to average 1 hour per response, including the time for reviewing instructions, searching existing data sources, gathering and maintaining the data needed, and completing and reviewing the collection of information. Send comments regarding this burden estimate or any other aspect of this collection of information, including suggestions for reducing this burden, to Washington Headquarters Services, Directorate for Information Operations and Reports, 1215 Jefferson Davis Highway, Suite 1204, Arlington, VA 22202-4302, and to the Office of Management and Budget, Paperwork Reduction Project (0704-0188), Washington, DC 20503.			
1. AGENCY USE ONLY (Leave blank)			
0		echnical Memorandum	
4. TITLE AND SUBTITLE 5. FUN			5. FUNDING NUMBERS
On Space-Time Inversion Invariance and its Relation to Non-Dissipatedness of a CESE Core Scheme			WBS 599489.02.07.03.01
6. AUTHOR(S)			W DS 399489.02.07.03.01
Sin-Chung Chang			
7. PERFORMING ORGANIZATION NAME(S) AND ADDRESS(ES)			8. PERFORMING ORGANIZATION
National Aeronautics and Space Administration			REPORT NUMBER
John H. Glenn Research Center at Lewis Field			E-15663
Cleveland, Ohio 44135–3191			E-13003
9. SPONSORING/MONITORING AGENCY NAME(S) AND ADDRESS(ES) 10. 1			10. SPONSORING/MONITORING
			AGENCY REPORT NUMBER
National Aeronautics and Space Administration			
Washington, DC 20546-0001			NASA TM-2006-214385
			AIAA-2006-4779
11. SUPPLEMENTARY NOTES			
Prepared for the 42nd Joint Propulsion Conference and Exhibit cosponsored by the AIAA, ASME, SAE, and ASEE, Sacramento, California, July 9–12, 2006. Responsible person, Sin-Chung Chang, organization code RTS, 216–433–5874.			
12a. DISTRIBUTION/AVAILABILITY STATEMENT 12I			12b. DISTRIBUTION CODE
Unclassified - Unlimited Subject Categories: 34, 64, and 67			
Available electronically at <u>http://gltrs.grc.nasa.gov</u>			
This publication is available from the NASA Center for AeroSpace Information, 301–621–0390.			
13. ABSTRACT (Maximum 200 words)			
The core motivating ideas of the space-time CESE method are clearly presented and critically analyzed. It is explained why these ideas result in all the simplifying and enabling features of the CESE method. A thorough discussion of the <i>a</i> scheme, a two-level non-dissipative CESE solver of a simple advection equation with two independent mesh variables and two equations per mesh point is also presented. It is shown that the scheme possesses some rather intriguing properties such as: (i) its two independent mesh variables separately satisfy two decoupled three-level leapfrog schemes and (ii) it shares with the leapfrog scheme the same amplification factors, even though the <i>a</i> scheme and the leapfrog scheme have completely different origins and structures. It is also explained why the leapfrog scheme is not as robust as the <i>a</i> scheme. The amplification factors/matrices of several non-dissipative schemes are carefully studied and the key properties that contribute to their non-dissipative schemes and show that their non-dissipatedness is a result of their STI invariance.			
14. SUBJECT TERMS			15. NUMBER OF PAGES 34
CESE; Space-time invariance			16. PRICE CODE
OF REPORT	18. SECURITY CLASSIFICATION OF THIS PAGE	19. SECURITY CLASSIFICA OF ABSTRACT	ATION 20. LIMITATION OF ABSTRACT
Unclassified	Unclassified	Unclassified	
NSN 7540-01-280-5500			Standard Form 298 (Rev. 2-89)