

# Evaluation of the use of *Olivella minuta* (Gastropoda, Olividae) and *Hastula cinerea* (Gastropoda, Terebridae) as TBT sentinels for sandy coastal habitats

Marcelo Petracco · Rita Monteiro Camargo · Thayana Amorim Berenguel · Noelle C. L. Patrício de Arruda · Lygia A. del Matto · Lílian Lund Amado · Thais Navajas Corbisier · Ítalo Braga Castro · Alexander Turra

Received: 5 January 2015 / Accepted: 1 June 2015 © Springer International Publishing Switzerland 2015

Abstract Tributyltin (TBT) contamination is still recorded in the environment even after its ban in antifouling paints. Since most biomonitors of TBT contamination, through imposex evaluation, are hard-bottom gastropods, the identification of soft-bottom sentinels has become useful for regions where rocky shores and coral reefs are absent. Thus, an evaluation of *Olivella minuta* and *Hastula cinerea* as monitors of TBT contamination was performed in two sandy beaches located under influence area of São Sebastião harbor (São Paulo state,

M. Petracco · R. M. Camargo · T. A. Berenguel · N. C. L. P. de Arruda · L. A. del Matto · T. N. Corbisier · A. Turra

Departamento Oceanografia Biológica, Instituto Oceanográfico, Universidade de São Paulo (USP). Praça do Oceanográfico, 191, Cidade Universitária, São Paulo, SP, Brazil CEP 05508-120

### L. L. Amado

### Í. B. Castro (🖂)

Brazil), where previous and simultaneous studies have reported environmental contamination by TBT. In addition, the imposex occurrence in H. cinerea was assessed in an area with low marine traffic (Una beach), also located in São Paulo State. A moderate imposex incidence in O. minuta was detected in Pernambuco (% I= 9.36, RPLI=4.49 and RPLI<sub>stand</sub>=4.27) and Barequeçaba (% I=2.42, RPLI=0.36 and RPLI<sub>stand</sub>= 0.81) beaches, indicating TBT contamination. In contrast, more severe levels of imposex were recorded for H. cinerea in Una beach (% I=12.45) and mainly in Barequeçaba beach (% I=98.92, RPLI=26.65). Our results suggest that O. minuta and H. cinerea have good potential as biomonitors for TBT based on their wide geographical distribution, common occurrence in different coastal sediment habitats, easy collection, and association with TBT-contaminated sediments.

**Keywords** Imposex · Macrofauna · Olividae · Terebridae · São Sebastião Harbor · Brazil

# Introduction

In the early 1980s, tributyltin (TBT) exposure was related with female masculinization in neogastropods mollusks (Matthiessen and Gibbs 1998). Since then, this imposex phenomenon has been recorded for around 250 species of marine gastropods worldwide (Titley-O'Neal et al. 2011), impacting community structure and ecosystem functioning (Depledge and Billinghurst 1999). In

M. Petracco

Programa de Pós-Graduação em Ecologia, Universidade Federal do Pará (UFPA), Faculdade de Oceanografia, Instituto de Geociências (UFPA), Rua Augusto Corrêa, 1, Guamá, Belém, Pará, Brazil CEP 66075-110

Programa de Pós-Graduação em Ecologia Aquática e Pesca, Instituto de Ciências Biológicas, Universidade Federal do Pará (UFPA), Rua Augusto Corrêa, 1, Guamá, Belém, Pará, Brazil CEP 66075-110

Departamento Ciências do Mar, Universidade Federal de São Paulo (UNIFESP), Av. Almirante Saldanha da Gama, 89, Ponta da Praia, Santos, SP, Brazil CEP 11030-400 e-mail: italobraga@gmail.com

this context, due to the strong dose-dependent relationship with TBT exposure, imposex has been globally used as a biomarker of contamination by TBT (Matthiessen and Gibbs 1998). Nowadays, this compound is reported as one of the most concerning pollutants in aquatic coastal systems since levels detected in the environment have the same magnitude order of those causing deleterious effects on biota (Meador et al. 2011). Even after the implementation of national and international regulatory actions (banning its use as antifouling paint biocide) in the last decade, TBT and/or imposex levels have still been detected in several South American coastal areas (Bigatti et al. 2009; Santos et al. 2009; Toste et al. 2011; Castro and Fillmann 2012). Sant'Anna et al. (2014) reported high amounts of TBT in hermit crab tissues along the Brazilian coast, which is an evidence of recent contamination (Sant'Anna et al. 2012). These results indicate that TBT pollution is an environmental problem still far from being solved, at least in developing Latin American countries (Castro et al. 2012a).

In South America, imposex and TBT environmental levels (surface sediments and biota samples) have been detected in Argentina (Penchaszadeh et al. 2001; Bigatti et al. 2009; Penchaszadeh et al. 2009; Arrighetti and Penchaszadeh 2010), Venezuela (Paz-Villarraga et al. 2015), Ecuador (Castro et al. 2012b), and Peru (Castro and Fillmann 2012). On the Brazilian coast, particularly in recent years, imposex associated to TBT has been reported in the southern (Castro et al. 2012a), southeastern (Fernandez et al. 2005; Quadros et al. 2009; Costa et al. 2009; Cardoso et al. 2009; Borges et al. 2013), and northeastern regions (Camillo et al. 2004; Castro et al. 2004; 2005; Castro et al. 2007a, b; Fernandez et al. 2007; Castro et al. 2008; Lima-Verde et al. 2010; Azevedo et al. 2012). However, most of these studies have focused on rocky-shore species such as Stramonita haemastoma, Stramonita rustica, Thais deltoidea, Leucozonia nassa, Leucozonia ocelata, Cymatium parthenopeum, Voluta ebraea, Pisania auritula, among others (Castro et al. 2012a). Thus, the use of imposex incidence in gastropods as a biomarker of TBT contamination has been often influenced by the occurrence and distribution of hard bottoms in studied coastal areas (Azevedo et al. 2012), thus hindering more general spatial evaluations. Hence, the use of soft-bottom organisms that could be obtained on sandy beaches would be highly suitable to monitor TBT pollution in coastal areas where hard bottoms are absent.

Olividae and Terebridae species are among the major representatives of sandy beach gastropods (Amaral et al. 2003; Denadai et al. 2005). The olivid Olivella minuta and the terebrid Hastula cinerea have wide geographical distribution along the Western Atlantic coast (Rios 1994; Simone 2009), where they inhabit coastal environments, including exposed and sheltered sandy beaches and estuaries (Amaral et al. 2003; Guisla et al. 2004; Denadai et al. 2005; Araújo and Rocha-Barreira 2012; Petracco et al. 2014). Olivid and terebrid species were previously reported as having developed imposex, including Amalda australis (Stewart et al. 1992), Olivancillaria vesica (Caetano and Absalão 2002), Olivancillaria deshayesiana (Teso and Penchaszadeh 2009), and Olivella biplicata (Jenner 1979), Terebra dislocata, Terebra protexta, and Duplicaria spectabilis (Shi et al. 2005). However, there are no records or assessment of imposex on O. minuta and H. cinerea.

Sandy beaches from São Sebastião Channel, northern coast of São Paulo State, and particularly from Pernambuco and Barequecaba beaches are under the influence area of the São Sebastião Harbor, where previous (Godoi et al. 2003) as well as recent and simultaneous studies by our research group have detected high TBT concentrations in surface sediments and biota (Sant'Anna et al. 2014). Imposex incidence on the muricid Stramonita haemastoma has already been detected in Pernambuco and Barequeçaba beaches (Turra et al., unpublished data), indicating a higher contamination in the former. The presence of O. minuta in Pernambuco and Barequeçaba beaches and the co-occurrence of H. cinerea in the latter provides an opportunity to evaluate the development of imposex in these gastropods for the first time and their use as sentinel of TBT contamination in coastal zones dominated by soft bottoms. In addition to the assessment of imposex in H. cinerea in Barequeçaba beach, an area recognized as TBT contaminated, a population of this terebridae sampled previously on Una beach, located in the area with low marine nautical traffic (Jureia-Itatins Ecological Station, southern coast of São Paulo state) was evaluated. In this context, we tested the hypothesis that both species exhibit imposex on beaches of the Canal of São Sebastião, and that imposex incidence differs between beaches for O. minuta (Pernambuco>Barequecaba) and H. cinerea (Barequeçaba>Una).

# Material and methods

## Study areas

São Sebastião Channel is located in the northern coast of São Paulo state. This area is subject to multiple impacts induced by intense urbanization, touristic activities, and intense ship/boat traffic (harbor terminals and several marinas) (Amaral et al. 2010). Additionally, the access to São Sebastião Harbor (SSH) is performed through this channel, leading to several environmental disturbances such as antifouling biocides inputs, oil spills, and dredging (Amaral et al. 2003). Pernambuco (23° 48' 54" S, 45° 24' 26" W) and Barequeçaba (23° 49' 43" S, 45° 26' 02" W) beaches border the São Sebastião Channel and are situated near SSH (apart ca. <1.0 and 6.0 km, respectively) (Fig. 1a). Both are sheltered beaches (sensu McLachlan 1980), have gentle slopes, and sediments composed by fine and very fine sand with low and moderate organic-matter content (~0.75 % Barequeçaba; ~2 % Pernambuco) (Nucci et al. 2001; Amaral et al. 2003; Denadai et al. 2005; Petracco et al. 2014).

Una ( $24^{\circ} 27'$  S;  $47^{\circ} 06'$  W) is an exposed beach (sensu McLachlan 1980) situated in the Jureia-Itatins Ecological Station (JIES), in southern São Paulo state, southeastern Brazil (Fig. 1b). The JIES is located in the valley of the Ribeira de Iguape, covering an area of 80,000 ha, in which human access is restricted to a few residents and researchers (Marques and Duleba 2004). In contrast to São Sebastião Channel, this area has a low marine nautical traffic. The sampling area is situated in the northern segment of the beach, with a dissipative morphodynamic state and gentle profile, with sands ranging from fine to very fine, and very low organic-matter content (~0.5 %).

## Sampling

In São Sebastião Channel's beaches, samples of *O. minuta* (Barequeçaba and Pernambuco) and *H. cinerea* (only Barequeçaba) were taken monthly during spring low tides, from November 2009 through October 2010. Five transects perpendicular to the waterline were established randomly within a segment of 100 m on each beach. On Una beach (Jureia-Itatins Ecological Station), *H. cinerea* samples were obtained monthly during spring low tides from December 2003 through November 2004. Six fixed transects were

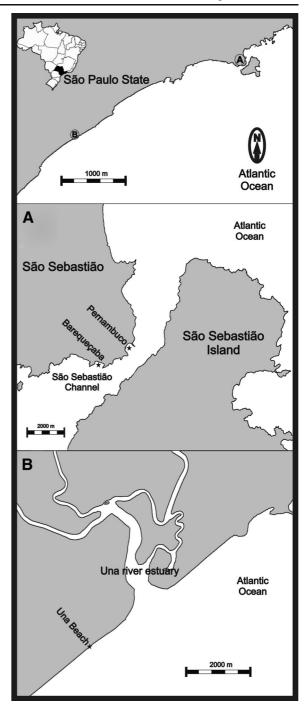


Fig. 1 Study area and location of Pernambuco and Barequeçaba beaches (a) and Una beach (b)

sampled from the base of the foredunes to the waterline. On the three above-mentioned beaches, the sediment was sampled in quadrats (50 cm on a side) and at a depth of 10 cm. The samples were sieved through a 1.0mm mesh, and the gastropods retained were preserved in 70 % ethanol.

#### Laboratory procedures

For each O. minuta population (Pernambuco and Barequecaba beaches), a subsample of 500 individuals obtained randomly from the total individuals sampled was used to assess the biometrics and imposex parameters. For H. cinerea populations, all individuals sampled were used in the analysis. In the laboratory, the shell length (SL) of O. minuta and H. cinerea was measured using, respectively, a stereoscopic microscope with an ocular micrometer and a caliper. During this step, juveniles (O. minuta: SL<5 mm; H. cinerea: SL< 22 mm) and organisms with no visible sexual characteristics were discarded from analysis. Thus, the sample used was comprised of 91 and 300 adult individuals of O. minuta and H. cinerea respectively. Subsequently, the shells were gently broken for the analyses of soft tissues, and the gender identification was performed based on the presence or absence of seminal vesicle (males and females, respectively) (Fig. 2a-d). For both O. minuta populations, penis length (PL) of 30 randomly selected males and all imposexed females were measured (Fig. 2e) under a stereoscopic microscope with an ocular micrometer. For H. cinerea, the PL was determinate only for the Barequeçaba population (Fig. 2f-h) because imposex affected females from Una showed only vestigial penis. In this case, the PL of all males and imposexed females was measured using the same procedure describe for O. minuta. The vas deferens characters were not used to assess the imposex due to the difficulty to visualize this structure accurately in both species.

# Data analysis

#### O. minuta

The imposex levels of *O. minuta* were assessed and compared between Pernambuco and Barequeçaba beaches initially using two traditional indices: the imposex percentage (% *I*), which was calculated as the proportion of imposexed females affected compared to the total number of females in the sample and the

relative penis length index (RPLI) obtained by Eq. (1) (Gibbs et al. 1987).

$$RPLI = \left[\frac{\text{mean female PL}}{\text{mean male PL}}\right] \times 100 \tag{1}$$

The occurrence of a statistical relationship between shell length (SL) and penis length (PL) was investigated by an exponential regression. Afterwards, an independent *t* test was performed to compare shell sizes between organisms from Pernambuco and Barequeçaba beaches. Thus, considering that there is a significant correlation between PL and SL in *O. minuta*, and that the studied populations presented different sizes (see results), a SL standardized RPLI<sub>stand</sub> (Eq. 2) was calculated according to Castro and Fillmann (2012).

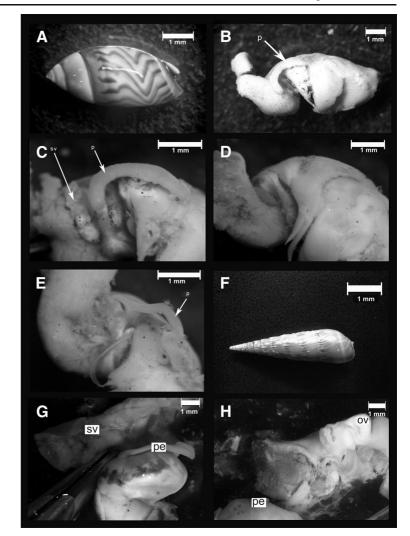
$$RPLI_{stand} = \left[\frac{\text{mean female PL/mean female SL}}{\text{mean male PL/mean male SL}}\right] \times 100$$
(2)

Finally, in order to verify the sex ratio alterations in the studied *O. minuta* populations a chi-square test ( $\chi^2$ ) with Yates correction for continuity (Zar 1999) was used. Prior to the statistical analyses, the normality and homogeneity of data (SL and PL) were verified using Shapiro-Wilk and Levene tests, respectively. All statistical analyses were performed using Statistica<sup>®</sup> (version 12.0 (Statsoft)) with a significance level of 0.05.

#### H. cinerea

For *H. cinerea*, the imposex percentage (% *I*) was calculated for both populations, while the RPLI was estimated only for the Barequeçaba population, since the penis length of males and imposexed females were not determined to the Una population. According to Gibbs and Bryan (1987), the early imposex stages can be adequately expressed as the percentage of females bearing a penis. As already mentioned, females from Una presented trace penis and in low frequency, characterizing an early imposex stages. An independent *t* test was performed to compare shell sizes of males and females on Barequeçaba Beach. Given the absence of differences in shell size (see results), the common relative penis length index (RPLI: Eq. 1) was used for this population. The sex ratio of *H. cinerea* populations

**Fig. 2** Olivella minuta: **a** shell; **b** soft parts of a male with penis indicated (*p*); **c** detail of the penis (*p*) and the seminal vesicle (*sv*) of a male; **d** soft parts of a female without imposex (absence of seminal vesicle); **e** detail of the penis of an imposex affected female. *Hastula cinerea*: **f** shell; **g** detail of the penis (*p*) and the seminal vesicle (*sv*) of a male; **h** detail of the oviduct (*ov*) and the penis (*p*) of an imposex affected female

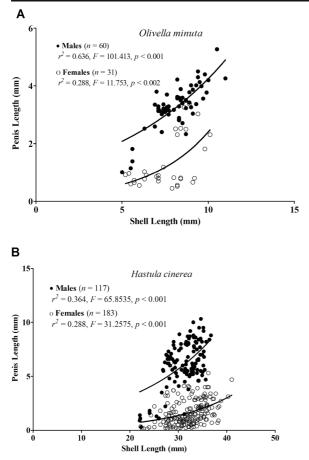


was also compared using a chi-square test  $(\chi^2)$  with Yates correction for continuity.

## **Results and discussions**

*O. minuta* individuals obtained on Pernambuco beach were distributed in 35 juveniles, 292 females, and 173 males. For the samples from Barequeçaba Beach, 254 were females, 246 males, and no juveniles were found. The penis length in males and females considering pooled *O. minuta* populations proved to be dependent on shell size (Fig. 3). The PL and SL values were pooled by gender since the slope of the relationships between these variables were not different between males (*t* test:

 $t_{1,56}=0.10, p>0.05$ ) or females (t test:  $t_{1,27}=0.49$ , p > 0.05). The relatively lower regression coefficient  $(r^2)$  for females was due to the low imposex levels observed in the study areas, since PL in imposexed females is TBT dependent and not SL dependent (see below). Additionally, significant variations were also detected between O. minuta shell sizes (t test;  $t_{1,185}$ = -4.12, p < 0.001) from Pernambuco and Barequeçaba. The RPLI considers biometric parameters that may be influenced by differences in organism sizes (Galante-Oliveira et al. 2010). Therefore, in the present study, RPLI values were standardized by SL to reduce bias, and allow comparison between imposex parameters obtained for Peranambuco and Barequeçaba (Table 1). Similar situations were previously reported for the muricids Bolinus brandaris from Ria Formosa



**Fig. 3** Exponential regression between shell length and penis length for **a** males  $(y=0.7046e^{0.1854x})$  and females  $(y=0.1918e^{0.2267x})$  of *O. minuta* from Pernambuco and Barequeçaba beaches, and for **b** males  $(y=0.2917e^{0.0403x})$  and females  $(y=0.0645e^{0.0140x})$  of *H. cinerea* from Barequeçaba beach

(Algarve, southern Portugal) (Vasconcelos et al. 2011) and *Thais chocolata* from Peru (Castro and Fillmann 2012). These studies suggest that the assessment of imposex spatial variations should include robust and reliable indices, such as standardized RPLI.

TBT concentrations in environmental samples are frequently well correlated with RPLI values (Galante-Oliveira et al. 2006) and also SL standardized data (Castro and Fillmann 2012). The RPLI is an imposex parameter that roughly balances the penis sizes of males and females at each site, being less affected by interindividual variability than by vas deferens sequence index (VDSI) (Stroben et al. 1992). Thus, relative penis indices have been confirmed to be more responsive to TBT contamination than VDSI. This stems partially from the use of adult specimens, which are known to be scarcely susceptible to change of VDSI stages (Quintela et al. 2000). As the observation of vas deferens characters in *O. minuta* and *H. cinerea* was not possible in the present study, no vas deferens sequence index (VDSI) was calculated. However, as previously mentioned, not using the VDSI did not impair the evaluation of the viability of *O. minuta* and *H. cinerea* as a sentinel of TBT contamination.

Higher imposex levels in O. minuta were observed on Pernambuco (% I=9.36, RPLI=4.49 and RPLI<sub>stand</sub>= 4.27) than on Barequeçaba (% I=2.42, RPLI=0.36 and RPLI<sub>stand</sub>=0.81) (Table 1). In fact, Pernambuco beach is located in the vicinity of the São Sebastião harbor (<1.0 km) (Fig. 1a) where a recent study detected TBT concentrations of up to 105 ng Sn  $g^{-1}$  in surface sediments. The very sheltered conditions on Pernambuco Beach in the inner part of Aracá Bay, combined with the higher proportion of silt and organic matter, probably also led to a higher adsorption and longer residence time of TBT in the sediments than on Barequeçaba (Langston and Pope 1995; Pinochet et al. 2009; Sant'Anna et al. 2014). The lower imposex levels on Barequecaba beach, located farther (ca. 6.0 km) from SSH and from local marinas suggest a gradient of TBT contamination related to ship and/or boat activities. Our research group has recently detected a higher imposex percentage for the muricid Stramonita haemastoma on Pernambuco beach than on Barequeçaba beach (Turra et al., unpublished data), indicating a lower contamination in the latter and showing a similar trend observed in present study. Similar findings have been frequently reported in several coastal areas, always pointing out harbors and/or marinas as hotspots of TBT contamination (Titley-O'Neal et al. 2011).

H. cinerea individuals obtained on Barequecaba and Una beaches were distributed, respectively, in 95 juveniles, 186 females, and 117 males, and 828 juveniles, 199 females, and 181 males. As verified for O. minuta, penis length of males and females of H. cinerea in the Barequecaba population was exponentially and significantly related to shell size (Fig. 3b). The shell length, however, did not differ between sexes (t test;  $t_{1,301}$ = 1.52, p > 0.05). Supporting the hypothesis of this study, the imposex percentage of H. cinerea on Barequeçaba (% I=98.92) was higher than on Una beach (% I=12.45)(Table 1). Given the low marine nautical traffic in the vicinity of Jureia-Itatins Ecological Station (JIES), the occurrence of imposex in this H. cinerea population is initially unexpected, although moderate. Nevertheless, Sant'Anna et al. (2014) recently showed high TBT

Table 1	Mean shell length and penis length of males and females,				
imposex	percentage (% imposex), relative penis length index				
(RPLI),	relative penis length index standardized (RPLIstand), of				

*O. minuta* (Pernambuco and Barequeçaba beaches) and *H. cinerea* (Barequeçaba and Una beaches). Note: on Una beach, the penis length and the RPLI of *H. cinerea* were not obtained

Imposex indicator/species/beaches	Olivella minuta		Hastula cinerea	
	Pernambuco	Barequeçaba	Barequeçaba	Una
Male shell length (mm)	7.38 (±1.01)	8.95 (±0.86)	31.91 (±3.95)	_
Female shell length (mm)	7.77 (±1.30)	6.92 (±1.63)	31.27 (±3.95)	_
Male penis length (mm)	2.86 (±0.81)	4.04 (±0.64)	6.21 (±2.07)	_
Female penis length (mm)	$0.13 \pm (0.98)$	0.03 (±0.71)	1.68 (±1.18)	_
% imposex	9.36	2.42	98.92	12.45
RPLI	4.49	0.36	26.65	_
RPLI <sub>stand</sub>	4.27	0.81	_	-

contamination in surface sediments from several estuaries of the Brazilian coast, including Iguape estuary, where high TBT concentration (200 ng Sn g<sup>-1</sup>) was detected on the mouth of the Ribeira de Iguape River. Despite the distance between the Iguape estuary and Una beach (~35 km), this TBT source can be responsible by the development of imposex in this *H. cinerea* population.

The imposex incidence in gastropods is TBT dependent (Matthiessen and Gibbs 1998) but also related to environmental concentrations (Gibbs 2009), exposure pathway (Lima and Castro 2006; Rossato et al. 2014), exposure time (Fernandez et al. 2007), and species sensibility (Castro et al. 2012c). Thus, different species can develop different imposex stages, even in similar exposure conditions (Bech 1999). The simultaneous sampling of *H. cinerea* and *O. minuta* species on Barequeçaba beach, where they coexist in the same intertidal zone, allow for an adequate comparison in the TBT sensitivity between these species. The higher levels of imposex in H. cinerea on Barequeçaba beach (% I=98.92; RPLI=26.65) than in both O. minuta populations studied indicates that H. cinerea is much more TBT-sensitive than O. minuta. In fact, H. cinerea seems to be a very TBT-sensitive species since the imposex percentage was also higher than the detected for the muricid Stramonita haemastoma, a species widely used as TBT biomonitor on Barequeçaba beach (% I=~45 %) and close to that estimated for S. haemastoma on Pernambuco beach (% I=~95 %) (Turra et al., unpublished data). Regarding the use of O. minuta and H. cinerea as TBT biomonitor species, both show advantages and disadvantages. On one hand, H. cinerea has the advantage of greater sensitivity to exposure to TBT than O. minuta; on the other hand, there are no records of H. cinerea on exposed beaches with reflective morphodynamic state, unlike O. minuta. In addition, despite the general scarcity of information on the ecology of *H. cinerea* (Petracco 2008), the occurrence of this terebridae has been frequently recorded in sandy environments (e.g., Rios 1994; Trueman and Brown 1992), particularly on sandy beaches. Therefore, although this gastropod can also inhabit estuarine sandy beaches (Petracco, personal observation), its occurrence seems to be more restricted than O. minuta. In fact, besides the frequent occurrence in sheltered, and in reflective and dissipative exposed sandy beaches (Denadai et al. 2005; Petracco et al. 2014; Rocha-Barreira et al. 2005), O. minuta is also frequently recorded in tidal flats and estuaries (e.g., Boehs et al. 2004; Rolemberg et al. 2008).

The sex ratio of *O. minuta* (Pernambuco F:M= 1.71:1, Barequeçaba F:M=1.03:1) and *H. cinerea* (Barequeçaba F:M=1.59:1, Una F:M=1.10:1) differed between beaches ( $\chi^2$  test= 6.05 and 5.21, p < 0.05, respectively). In this context, although some studies have found that imposex can lead to a decrease of female proportion in some gastropod populations due to premature female mortality (Gibbs and Bryan 1987; Evans 1999), the higher proportion of females of *O. minuta* and *H. cinerea* in areas with lower imposex levels indicate that this TBT effect on the females of the populations studied is highly unlikely. These differences in the sex ratios between the populations of both species probably result from some differences in population structure features, such as across-shore distribution,

and size structure. For instance, the lower proportion of females on Barequeçaba than on Pernambuco is probably related to the different spatial distributions of O. minuta on these beaches (Petracco et al. 2014). While on Pernambuco beach all size classes of O. minuta occurred in the intertidal zone, on Barequecaba, a sharp size stratified across-shore distribution occurred (Petracco et al. 2014). The smaller shell size of females than males on Barequeçaba (t test;  $t_{1,498}=2.31$ , p<0.05) associated with the size stratified distribution may have led to a lower proportion of females in the O. minuta population on Barequeçaba than on Pernambuco. On the other hand, since females of H. cinerea reached larger size than males on Barequeçaba (see Fig. 3b) and Una (Petracco 2008) and that H. cinerea presents a larger size on Barequeçaba (40 mm) than on Una Beach (31 mm), the sex ratio displaced to the females on Barequeçaba can derive from these differences in the size structure between the populations.

After the recent national and international restrictions to the use of antifouling TBT-based paints (Borges et al. 2013), imposex recovery and reductions in TBT environmental levels have been observed in some areas in the Brazilian coast (Fernandez 2006; Castro et al. 2012d). However, antifouling TBT-based paints are still sold in Brazil (Toste et al. 2011), which may be contributing to recent TBT inputs. In addition, previous studies demonstrated high TBT contamination in surface sediments from São Sebastião Harbor (Godoi et al. 2003; Sant'Anna et al. 2014). Hence, the imposex occurrence in H. cinerea and O. minuta in São Sebastião Channel reported in the present study may be due to fresh TBT inputs near the study area and/or to the high persistence of TBT in the sediment layers (Choi et al. 2010). Therefore, based on imposex incidence in O. minuta and H. cinerea, it was not possible to determine if the TBT contamination observed in the present study is recent or not. However, TBT contamination in São Sebastião Channel and Jureia-Itatins Ecological Station must be monitored by further studies on the imposex incidence in O. minuta and H. cinerea populations to verify the effectiveness of international and local TBT restrictions in these areas.

Considering the wide geographical distribution (Rios 1994; Simone 2009), high abundance, ease of collection, and the ability to develop imposex, *O. minuta* and *H. cinerea* fulfill all requirements for a suitable sentinel of coastal contamination by TBT. In addition, their occurrence in different unconsolidated coastal environments, including sandy beaches (sheltered and exposed) and estuaries (mainly *O. minuta*) (Denadai et al. 2005; Petracco

2008; Petracco et al. 2014), has potential to fill current gaps in biomonitoring studies of the TBT pollution in South American areas. This finding is especially important since soft-bottom coastal environments restrict the occurrence of typical TBT biomonitor species.

In summary, the present study points out moderate and high imposex incidence, respectively in O. minuta and H. cinerea from São Sebastião Channel, indicating TBT contamination in the area, which was confirmed (in the case of Pernambuco beach) by chemical determinations of TBT in surface sediments. For O. minuta populations, the imposex levels were higher on Pernambuco than on Barequecaba, suggesting a gradient of TBT contamination, whose sources are probably harbors and marinas located in the northern part of São Sebastião channel. The imposex incidence in *H. cinerea* on Una beach, located in an area with low marine nautical traffic, probably results from TBT contamination from the Iguape estuary and reinforces the need for assessing TBT contamination on both marine and estuary environments. In the perspective of a more suitable TBT sentinel of soft bottoms, H. cinerea has the advantage of being a more TBTsensitive species than O. minuta, although the latter seems to occur in a wider range of coastal environments. In addition, the results obtained here can act as a useful baseline for the assessment of future trends in TBT contamination in the area, contributing to verify the effectiveness of restrictive regulations on the use of TBT-based antifouling paints.

Acknowledgments This paper is part of the Doctoral and Postdoctoral of M. Petracco, and of the undergraduate scientific initiation of N.C.L.P. Arruda and L.A. del Matto at Instituto Oceanográfico da Universidade de São Paulo (IOUSP). We wish to express our gratitude to all participants in the field work and to Estação Ecológica Juréia-Itatins and CEBIMar (USP) for their logistic assistance. The authors thank Dr. Luiz Ricardo L. Simone for assisting in the gender identification of *Olivella minuta* and *Hastula cinerea*. M. Petracco thanks "Fundação de Amparo e Desenvolvimento da Pesquisa (FADESP) e Pró-Reitoria de Pesquisa e Pós-Graduação (PROPESP)/UFPA" for providing the financial support for the English revision. This study was supported by Fundação de Amparo à Pesquisa do Estado de São Paulo, FAPESP (Processes. No. 2008/11053-0; 2009/17585-6).

### References

Amaral, A. C., Denadai, M. R., Turra, A., & Rizzo, A. E. (2003). Intertidal macrofauna in Brazilian subtropical tide-dominated sandy beaches. *Journal of Coastal Research*, 19, 446–455.

- Amaral, A. C., Migotto, A. E., Turra, A., & Schaeffer-Novelli, Y. (2010). Araça: biodiversidade, impactos e ameaças. *Biota Neotropica*, 10, 219–264.
- Araújo, P. H. V., & Rocha-Barreira, C. A. (2012). Population dynamic and secondary production of *olivella minuta* (Gastropoda, Olividae) on sandy beach in Northeastern Brazil. *Amici Molluscarum*, 20, 7–15.
- Arrighetti, F., & Penchaszadeh, P. E. (2010). Gametogenesis, seasonal reproduction and imposex of *Adelomelon beckii* (Neogastropoda: Volutidae) in Mar del Plata, Argentina. *Aquatic Biology*, 9, 63–75.
- Azevedo, D., Rocha-Barreira, C. A., Matthews-Cascon, H., & Castro, I. B. (2012). *Pugilina morio* L., a New imposex exhibitor from South American estuarine environments: approach for a non-lethal method to evaluate imposex. *Bulletin* of Environmental Contamination and Toxicology, 89, 786– 792.
- Bech, M. (1999). Sensitivity of different gastropod to tributyltin contamination. *Phuket Marine Biological Center Special Publication*, 19, 1–6.
- Bigatti, G., Primost, M. A., Cledón, M., Averbuj, A., Theobald, N., Gerwinski, W., et al. (2009). Biomonitoring of TBT contamination and imposex incidence along 4700 km of Argentinean shoreline (SW Atlantic: From 38S to 54S). *Marine Pollution Bulletin, 58*, 695–701.
- Boehs, G., Monteiro Absher, T., & Da Cruz-Kaled, A. (2004). Composition and distribution of benthic mollusks on intertidal flats on Paranaguá Bay (Paraná, Brazil). *Scientia Marina*, 68(4).
- Borges, C. L. L., Fernandez, M. A. S., Castro, İ. B., & Fillmann, G. (2013). Organotin pollution from pleasure craft at Paraty, a tourist area of Southeastern Brazil: amelioration or interference? *Brazilian Journal of Oceanography*, 61, 177–186.
- Caetano, C. H. S., & Absalão, R. S. (2002). Imposex in Olivancillaria vesica vesica (Gmelin) (Gastropoda, Olividae) from a Southeastern Brazilian sandy beach. *Revista Brasileira de Zoologia*, 19, 215–218.
- Camillo, E., Quadros, J., Castro, I. B., & Fernandez, M. A. S. (2004). Imposex in *Thais rustica* (Mollusca:Neogastropoda) (Lamarck, 1822) as an indicator of organotin compounds pollution at Maceió coast (Northeastern Brazil). *Brazilian Journal of Oceanography*, 52, 101–105.
- Cardoso, R. S., Caetano, C. H. S., & Cabrini, T. M. B. (2009). Biphallia in imposexed females of marine gastropods: new record for *Nassarius vibex* from Brazil. *Brazilian Journal of Biology*, 69, 223–224.
- Castro, Í. B., & Fillmann, G. (2012). High tributyltin and imposex levels in the commercial muricid *Thais chocolata* from two Peruvian harbor areas. *Environmental Toxicology and Chemistry*, 31, 955–960.
- Castro, Í. B., Meirelles, C. A., Pinheiro, J. C. L., Matthews-Cascon, H., Rocha-Barreira, C. A. (2005) The increasing incidence of imposex in *Stramonita haemastoma* (Mollusca: Gastropoda: Muricidae) after the establishment of the Pecém Harbor, Ceará State, Northeast Brazil. Thalassas (Santiago de Compostela), Vigo, Espanha, 21, 71-75.
- Castro, I. B., Meirelles, C. A. O., Matthews-Cascon, H., & Fernandez, M. A. S. (2004). *Thais (Stramonita) rustica* (Lamarck, 1822) (Mollusca: Gastropoda: Thaididae), a potential bioindicator of contamination by organotin Northeast Brazil. *Brazilian Journal of Oceanography*, 52, 135–139.

- Castro, I. B., Lima, A. F. A., Braga, A. R. C., & Rocha-Barreira, C. A. (2007a). Imposex in two Muricid Species (Mollusca: Gastropoda) from the Northeastern Brazilian Coast. *Journal* of the Brazilian Society of Ecotoxicology, 2, 81–91.
- Castro, I. B., Alves de Lima, A. F., Rocha-Barreira, C. A., & Braga, A. R. C. (2007b). Imposex in two Muricid Species (Mollusca: Gastropoda) from the Northeastern Brazilian Coast. *Journal of* the Brazilian Society of Ecotoxicology, 2, 81–91.
- Castro, I. B., de Meirelles, C. A. O., Matthews-Cascon, H., Rocha-Barreira, C. D., Penchaszadeh, P., & Bigatti, G. (2008). Imposex in endemic volutid from Northeast Brazil (Mollusca: Gastropoda). *Brazilian Archives of Biology and Technology*, 51, 1065–1069.
- Castro, I. B., Perina, F., & Fillmann, G. (2012a). Organotin contamination in South American coastal areas. *Environmental Monitoring and Assessment, 184*, 1781–1799.
- Castro, I. B., Arroyo, M., Costa, P., & Fillmann, G. (2012b). Butyltin compounds and imposex levels in Ecuador. Archives of Environmental Contamination and Toxicology, 62, 68–77.
- Castro, I. B., Rocha-Barreira, C. A., Fernandez, M. A., & Bigatti, G. (2012c). Transplant bioassay induces different imposex responses in two species of the genus Stramonita. *Marine Biology Research*, 8, 397–404.
- Castro, Í. B., Rossato, M., & Fillmann, G. (2012d). Imposex reduction and residual butyltin contamination in Southern Brazilian harbors. *Environmental Toxicology and Chemistry*, 31, 947–954.
- Choi, M., Moon, H. B., Yu, J., Eom, J. Y., & Choi, H. G. (2010). Temporal trend of butyltins in seawater, sediments, and mussels from Busan harbor of Korea between 2002 and 2007: tracking the effectiveness of tributylin regulation. *Archives of Environmental Contamination and Toxicology*, 58, 394–402.
- Costa, M. B., Otegui, M. B. T., Barbeiro, D. C., & Fernandez, M. A. (2009). Cymatium parthenopeum parthenopeum (Von salis, 1793) (Mesogastropoda: Ranellidae): a new bioindicator of organotin compounds contamination? Journal of the Brazilian Society of Ecotoxicology, 3, 65–69.
- Denadai, M. R., Amaral, A. C. Z., & Turra, A. (2005). Structure of molluscan assemblages in sheltered intertidal unconsolidated environments. *Brazilian Archives of Biology and Technology*, 48, 825–839.
- Depledge, M. H., & Billinghurst, Z. (1999). Ecological significance of endocrine disruption in marine invertebrates. *Marine Pollution Bulletin*, 39, 32–38.
- Evans, S. M. (1999). TBT or not TBT?: that is the question. *Biofouling*, 14, 117–129.
- Fernandez, M. A. (2006). Brazilian experience on TBT pollution: lessons for future studies. *Journal of Coastal Research, SI 39*, 1336–1339.
- Fernandez, M. A., de L R Wagener, A., Limaverde, A. M., Scofield, A. M., Pinheiro, A. L., & Rodrigues, E. (2005). Imposex and surface sediment speciation: a combined approach to evaluate organotin contamination in Guanabara Bay, Rio de Janeiro, Brazil. *Marine Environmental Research*, 59, 435–452.
- Fernandez, M. A., Lima-Verde, A. M., Wagener, A.L.R., Scofield, A. L., & Coutinho, R. (2007). Stramonita haemastoma as a bioindicator for organotin contamination in coastal nvironments. Marine Environmental Research, 64, 384–398.
- Galante-Oliveira, S., Langston, W. J., Burt, G. R., Pereira, M. E., & Barroso, C. M. (2006). Imposex and organotin body

Environ Monit Assess

burden in the dog-whelk (*Nucella lapillus* L.) along the Portuguese coast. *Applied Organometallic Chemistry*, 20, 1–4.

- Galante-Oliveira, S., Oliveira, I., Santos, J. A., de Lourdes Pereira, M., Pacheco, M., & Barroso, C. M. (2010). Factors affecting RPSI in imposex monitoring studies using *Nucella lapillus* (L.) as bioindicator. *Journal of Environmental Monitoring*, *12*, 1055–1063.
- Gibbs, P. E. (2009). Long-term tributyltin (TBT)-induced sterilization of neogastropods: persistence of effects in *Ocenebra erinacea* over 20 years in the vicinity of Falmouth (Cornwall, UK). Journal of the Marine Biological Association of the United Kingdom, 89, 135–138.
- Gibbs, P. E., & Bryan, G. M. (1987). TBT paints and demise of the dog-whelk Nucella lapillus (Gastropoda). Journal of the Marine Biological Association of the United Kingdom, 68, 1482–1487.
- Gibbs, P. E., Bryan, G. M., Pascoe, P. L., & Burt, G. R. (1987). The use of dog-whelk *Nucella lapillus*, as an indicator of tributyltin (TBT) contamination. *Journal of the Marine Biological Association of the United Kingdom*, 67, 507–523.
- Godoi, A. F. L., Montone, R. C., & Santiago-Silva, M. (2003). Determination of butyltin compounds in surface sediments from the Sao Paulo State coast (Brazil) by gas chromatography-pulsed flame photometric detection. *Journal of Chromatographya*, 985, 205–210.
- Guisla, B., Theresinha, M. A., & Andrea, C. K. (2004). Composition and distribution of benthic molluses on intertidal flats of Paranaguá Bay (Paraná, Brazil). *Scientia Marina*, 68, 537–543.
- Jenner, M. G. (1979). Pseudohermaphroditism in *Ilyanassa* obsoleta (Mollusca: Neogastropoda). Science, 205, 1407– 1409.
- Langston, W. J., & Pope, N. D. (1995). Determinants of TBT adsorption and desorption in estuarine sediments. *Marine Pollution Bulletin*, 31, 32–43.
- Lima, A. F. A., Castro, I. B., & Rocha. (2006). Imposex induction in *Stramonita haemastoma floridana* (Conrad, 1837) (Mollusca: Gastropoda: Muricidae) submitted to an organotin contaminated diet. *Brazilian Journal of Oceanography*, 24, 85–90.
- Lima-Verde, F. B., Castro, I. B., & Rocha-Barreira, C. (2010). Imposex occurrence in *Nassarius vibex* from South America: a potential bioindicator in estuarine environments. *Marine Biodiversity Records*, 3, e30.
- Marques, O. A. V., & Duleba, W. (2004). Estação Ecológica Juréia Itatins: ambiente físico, flora e fauna. Ribeirão Preto: Holos.
- Matthiessen, P., & Gibbs, P. E. (1998). Critical appraisal of the evidence for tributyltin-mediated endocrine disruption in mollusks. *Environmental Toxicology and Chemistry*, 17, 37–43.
- McLachlan, A. (1980). The definition of sandy beaches in relation to exposure: a simple system. *South African Journal of Science*, 76, 137–138.
- Meador, J. P., Sommers, F. C., Cooper, K. A., & Yanagida, G. (2011). Tributyltin and the obesogen metabolic syndrome in a salmonid. *Environmental Research*, 111, 50–56.
- Nucci, P. R., Turra, A., & Morgado, E. H. (2001). Diversity and distribution of crustaceans from 13 sheltered sandy beaches along São Sebastião Channel, south-eastern Brazil. *Journal*

Springer

of the Marine Biological Association of the United Kingdom, 81(03), 475–484.

- Paz-Villarraga, C. A., Castro, Í. B., Miloslavich, P., & Fillmann, G. (2015). Venezuelan Caribbean Sea under the threat of TBT. *Chemosphere*, 119, 704–710.
- Penchaszadeh, P. E., Averbuj, A., & Cledon, M. (2001). Imposex in gastropods from Argentina (South-Western Atlantic). *Marine Pollution Bulletin*, 42, 790–791.
- Penchaszadeh, P., Antelo, C., Zabala, S., & Bigatti, G. (2009). Reproduction and imposex in the edible snail *Adelomelon ancilla* from northern Patagonia, Argentina. *Marine Biology*, 156, 1929–1939.
- Petracco, M. (2008). Produção secundária da macrofauna bentônica da zona entremarés no segmento norte da praia do Una, litoral sul do estado de São Paulo. (PhD Thesis). Universidade de São Paulo, Brazil.
- Petracco, M., Camargo, R. M., Tardelli, D. T., & Turra, A. (2014). Population biology of the gastropod *Olivella minuta* (Gastropoda, Olividae) on two sheltered beaches in southeastern Brazil. *Estuarine, Coastal and Shelf Science, 150*, 149–156.
- Pinochet, H., Tessini, C., Bravo, M., Quiroz, W., & De Gregori, I. (2009). Butyltin compounds and their relation with organic matter in marine sediments from San Vicente Bay, Chile. *Environmental Monitoring and Assessment*, 155, 341–353.
- Quadros, J. P., Camillo, E., Pinheiro, F., & Fernandez, M. A. S. (2009). Imposex as an indicator of organotin pollution at Rio de Janeiro South coast: Sepetiba and Ilha Grande bays. *Thalassas*, 25, 19–30.
- Quintela, M., Barreiro, R., & Ruiz, J. M. (2000). The use of *Nucella lapillus* (L.) transplanted in cages to monitor tributyltin (TBT) pollution. *Science of the Total Environment*, 247, 227–237.
- Rios, E. C. (1994). *Seashells of Brazil*. Rio Grande: Editora da Fundação Universidade do Rio Grande.
- Rocha-Barreira, C. A., Hijo, C. A. G., Fernandes, D. A. O., Silva, H. L., Vidal, J. M. A., & Rodrigues, L. A. (2005). Levantamento da macroinfauna bentônica de ambientes inconsolidados do estado do Ceará: faixa entremarés de praias arenosas. Programa Ecológico e Econômico da Zona Costeira do Estado do Ceará.
- Rolemberg, K. F., de Almeida Rocha-Barreira, C., & Arzabe, C. (2008). Caracterização do macrozoobentos nas áreas sob a influência da carcinicultura no entornodo estuário do rio Camurupim, Piauí, Brasil. Arquivos de ciências do mar, 41(1).
- Rossato, M., Castro, I. B., & Pinho, G. L. L. (2014). Imposex in Stramonita haemastoma: a preliminary comparison between waterborne and dietborne exposure. Ecotoxicology and Environmental Contamination, 9(1), 87–92.
- Sant'Anna, B. S., Santos, D. M., Marchi, M. R. R., Zara, F. J., & Turra, A. (2014). Surface-sediment and hermit-crab contamination by butyltins in Southeastern Atlantic estuaries after ban of TBT-based antifouling paints. *Environmental Science* and Pollution Research, 21(10), 6516–6524.
- Sant'Anna, B. S., Marchi, M. R. R., Zara, F. J., & Turra, A. (2012). Effects of tributyltin exposure in hermit crabs: *Clibanarius* vittatus as a model. *Environmental Toxicology and Chemistry*, 31(3), 632–638.
- Santos, D. M., Araújo, I. P., Machado, E. C., Carvalho-Filho, M. A. S., Fernandez, M. A., Marchi, M. R. R., & Godoi, A. F.

(2009). Organotin compounds in the Paranaguá estuarine complex, Paraná, Brazil: evaluation of biological effects, surface sediment, and suspended particulate matter. *Marine Pollution Bulletin*, *58*, 1926–1931.

- Shi, H. H., Huang, C. J., Zhu, X. S., Yu, X. J., & Xie, W. Y. (2005). Generalized system of imposex and reproductive failure in female gastropods of coastal waters of mainland China. *Marine Ecology Progress Series*, 304, 179–189.
- Simone, L. R. L. (2009). Comparative morphology among representatives of main taxa of Scaphopoda and basal protobranch Bivalvia (Mollusca). *Papéis Avulsos de Zoologia (São Paulo)*, 49(32), 405–457.
- Stewart, C., Demora, S. J., Jones, M. R. L., & Miller, M. C. (1992). Imposex in New-Zealand Neogastropods. *Marine Pollution Bulletin*, 24, 204–209.
- Stroben, E., Oehlmann, J., & Fioroni, P. (1992). The morphological expression of imposex in *Hinia reticulata* (Gastropoda, Buccinidae) - A potential indicator of tributyltin pollution. *Marine Biology*, 113, 625–636.
- Teso, S. V., & Penchaszadeh, P. E. (2009). Beach filling and imposex in *Olivancillaria deshayesiana* (Mollusca:

Gastropoda: Olividae) from the coast of Mar del Plata, Argentina. *Journal of the Marine Biological Association of the United Kingdom*, 89, 557–562.

- Titley-O'Neal, C. P., Munkittrick, K. R., & MacDonald, B. A. (2011). The effects of organotin on female gastropods. *Journal of Environmental Monitoring*, 13, 2360–2388.
- Toste, R., Fernandez, M. A., de Pessoa, I., Parahyba, M. A., & Dore, M. P. (2011). Organotin pollution at Arraial do Cabo, Rio de Janeiro State, Brazil: increasing levels after the TBT ban. *Brazilian Journal of Oceanography*, 59, 111–117.
- Trueman, E. R., & Brown, A. C. (1992). The burrowing habit of marine gastropods. In J.H.S. Blaxter and A.J. Southward (Ed.), *Advances in Marine Biology* (Vol. Volume 28, pp. 389–431). San Diego: Academic Press.
- Vasconcelos, P., Moura, P., Barroso, C., & Gaspar, M. (2011). Size matters: importance of penis length variation on reproduction studies and imposex monitoring in *Bolinus brandaris* (Gastropoda: Muricidae). *Hydrobiologia*, 661, 363–375.
- Zar, J. H. (1999). *Biostatistical analysis*. New Jersey: Prentice-Hall.