NKWD\_PSCDR2\_Q1\_081412 Case 2012-00072 Response to Q1 Witness: Bragg

Q1. Refer to Northern District's Petition, Exhibit K, "Statement of Income-Proforma Year Ended December 21, 2011," and Exhibit N, "Summary of Revenue Requirements Test Year 2011." In its pro forma income statement, Northern District reports operation and maintenance expenses of \$23,456,708, but pro forma operating expenses in it revenue requirement calculation total \$23,410,193. Provide a detailed reconciliation for the differing amounts.

A1. The difference is \$46,515 that was not included in the revenue requirement calculations due to the fact these were expenses were incurred in 2011 and were Miscellaneous Nonutility Expenses but were included in the pro forma to tie out to the \$23,003,045 O&M Expenses reported in the 2011 audit. The exclusion was accomplished in the attached work papers from Gannett Fleming by reducing two accounts highlighted by \$46,515 resulting in a net \$407,148 in pro forma increases. None of these expenses were included in pro forma adjustments for 2012.

	Reconciliati	ion of Schedule K	and N	
		• • • • • • • • •		
	Exhibit K Data	Gannett Fleming Work Papers	Difference	Explanation
O&M Expenses 2011	\$23,003,045	\$23,003,045	<b>\$</b> 0	an a
Pro Forma Adjustments		· · ·		• · · · · · · · · · · · · · · · · · · ·
Salaries (Less Capitalized)	\$158,618	\$158,618	\$0	
Health	\$168,387	\$121,872	\$46,515	Red. 2011 Expense Highlighted
Life & Disability	(\$96)	(\$96)	\$0	• ••• • •••
Dental	(\$48)		\$0	
Pension	\$126,802	\$126,802	<u>\$0</u> \$0	· · ·
Totals	\$453,663	\$407,148	\$46,515	• •

## NORTHERN KENTUCKY WATER DISTRICT STATEMENT OF INCOME-PROFORMA YEAR ENDED DECEMBER 31, 2011

	Proforma December 31, 2011		Application of Exhibits A & N		Extension After Application of Exhibits
Operating Revenues	\$ 44,471,055	\$	-	\$	44,471,055
Operating Expenses					
Operating and Maintenance Expense	23,003,045		453,663	1	23,456,708
Depreciation Expense	9,498,005				9,498,005
Total Operating Expenses	32,501,050		453,663		32,954,713
Net Operating Income	11,970,005		(453,663)		11,516,342
Nonoperating Income (Expenses)					
Investment Income	811,145		-		811,145
Miscellaneous Nonoperating Income	(239,673)		-		(239,673)
Interest on Long-term Debt	(7,746,446)		-		(7,746,446)
Amortization of Debt Discout and Expense	(702,930)		-		(702,930)
Gain/(Loss) on disposition of assets	(35,597)		·····	2 2	(35,597)
Net Nonoperating Income (Expenses)	(7,913,501)	8			(7,913,501)
Income Before Contributions	4,056,504		(453,663)	4	3,602,841
Capital Contributions	2,861,766		-		2,861,766
Changes in Net Assets	\$ 6,918,270	\$_	(453,663)	\$	6,464,607

See Summary of Significant Assumptions and Accountants' Report

NKWD\_APP\_ExK\_062912 Case 2012-00072 Exhibit K Witness: Sparrow

.

#### NORTHERN KENTUCKY WATER DISTRICT NOTES TO THE PROFORMA FINANCIAL STATEMENTS As of December 31, 2011

# NOTE 1 – SUMMARY OF SIGNIFICANT ASSUMPTIONS UNDERLYING THE PROFORMA

The December 31, 2011 proforma financial information is based upon actual income and expenses for the year ended December 31, 2011 and financial information extracted from Exhibit A and Exhibit N, stated on a proforma basis.

Operating and maintenance expense was adjusted for the twelve months ended December 31, 2011 for the following costs:

Salaries	\$	187,035
Less Capitalized		(28,417)
Employee Insurance		
Health		168,387
Life & Disability Insurance		(96)
Dental Insurance		(48)
Pension	-	126,802
	\$	453,663

	NORTHERN KENTUCKY WATER DISTR	ICT - TRIAL BALANCES AND ADJU	STMENTS	
		2011 Test Year Revenue Requirments	Test Year Adjustments	Total Pro Forma Revenue Requirements
601-2100-025	Source of Supply General	4,214,15		4,214.15
601-3100-001	Labor Ops FTTP	590,055.73	13,739.16	603,794.89
601-3100-002	Labor - TMTP	211,312.77	4,920.32	216,233.09
601-3100-003	Labor - Laboratory	406,507.08	9,465.32	415,972.40
601-3100-029	Labor-Memorial Pkwy. Treatment Plant	225,656.92	5,254.31	230,911.23
601-3102-001	Labor-Security FTTP	18,873.67	439.46	19,313.13
601-3103-002	Labor-Facilities Worker- TMTP		-	-
601-3103-029	Labor - Facilities Worker - MPTP		-	-
601-4100-001	Labor Maint FTTP	254,042.81	5,915.26 1,493.08	259,958.07 65,616.40
601-4100-002	Labor Maint TMTP	64,123.32 260,484.42	6,065.25	266,549.67
601-4100-020 601-4100-029	Labor - Instrumentation Labor - Maint MPTP	56,949.54	1,326.04	58,275.58
601-4400-029	Sick Leave- Maint- FTTP	(4,088.20)	1,020.01	(4,088.20)
601-5101-030	Operations Labor - Engineering	402,010.68	9,360.62	411,371.30
601-5101-031	Operations Labor - Distribution	31,892.49	742.60	32,635.09
601-5101-033	Labor - Flushing	68,810.11	1,602.21	70,412.32
601-5102-030	Clerk Labor - Engineering	82,770.19	1,927.26	84,697.45
601-5102-031	Clerk Labor - Distribution	41,092.73	956.82	42,049.55
601-5103-030	Engineering Supervisor	332,636.99	7,745.29	340,382.28
601-6100-025	Labor - General	484,345.55	11,277.75	495,623.30
601-6101-031	Dist. Labor - Vehicle Maint.	65,778.08	1,531.61	67,309.69
601-6104-031	Dist, Labor - Maint. Supervision	242,325.75	5,642.44	247,968.19
601-6106-031	Dist, Labor - Maint. Of Mains	1,260,931.61	29,360.18	1,290,291.79
601-6107-031	Dist. Labor - Maint. Of Services	186,360.51	4,339.31	190,699.82
601-6109-031	Dist. Labor - Maint. Of Hydrants	74,651.44	1,738.22	76,389.66 90,504.95
601-7101-050	Meter Readers Labor	88,445.54	2,059.41 12,625.95	554,872.56
601-7101-051	Field Service Labor	542,246.61 548,918.77	12,781.31	561,700.08
601-7101-052	Labor - Courier	32,082.40	747.02	32,829.42
601-7101-055 601-7101-056	Labor - Counter Labor - Meter Shop	238,862.84	5,561.81	244,424.65
601-7103-050	Labor - Field Service	200,002.01	0,001101	-
601-8000-079	Gross Payroll Clearing Account			-
601-8100-072	Executive Mgt.Labor	414,651.24		414,651.24
601-8100-074	Bookkeeping/Accounting Labor	119,747.71		119,747.71
601-8100-076	Board of Comm Monthly Fee	36,000.00		36,000.00
601-8100-078	Labor - HR/Information Systems	446,856.12		446,856.12
601-8100-079	Labor - Bottling			· · · · · ·
601-8101-078	Labor - Supervision Detainee's	20,979.08		20,979.08
604-3300-001	Pension - FTTP	95,687.58		95,687.58
604-3300-002	Pension - TMTP	22,336.85		22,336.85 68,456.86
604-3300-003	Pension - Laboratory	68,456.86 61,452.87		61,452.87
604-3300-029	Pension - Ops MPTP 400 & 457 Matching Program	01,432.07		011102.01
604-3301-001 604-3301-002	400 & 457 Matching Program			-
604-3301-003	401 & 457 Matching Program			
604-3301-029	401 & 457 Matiching Program			
604-3400-001	Health Insurance - FTTP	156,324.92		156,324.92
604-3400-002	Health Insurance - TMTP	40,190.06		40,190.06
604-3400-003	Health Insurance - Laboratory	93,803.53		93,803.53
604-3400-029	Health Ins Ops MPTP	106,502.19		106,502.19
604-3500-001	Education/Rec FTTP	9,770.33		9,770.33
604-3500-002	Education/Rec TMTP	445.00		445.00 994.72
604-3500-003	Education/Rec Laboratory	994.72		1,130.00
604-3500-029	Education/Rec - Ops MPTP	1,130.00 (180.27)		(180.27)
604-3700-001	Misc. Benefits - FTTP	(180.27)		(180.27)
604-3700-003 604-4300-020	Misc. Benefits - Laboratory Pension - Instrumentation	46,449.80		46,449.80
604-4301-020	401 & 457 Matching Program			
604-4400-020	Health Ins - Instrumentation	69,032.22		69,032.22
604-4500-020	Education/Rec FTTP	3,046.00		3,046.00
604-4500-020	Education/Rec Instrumentation	1,019.75		1,019.75
604-4700-020	Misc. Benefits - Instrumentation	(180.27)		(180.27)
604-5300-030	Pension Cost - Engineering	200,736.85		200,736.85
604-5300-031	Pension Cost - Distribution	345,835.92		345,835.92
604-5301-030	401 & 457 Matching Program			
604-5400-030	Health Ins Engineering	286,655.16		286,655.16
604-5500-030	Education/Rec Engineering	4,893.47		4,893.47
604-5700-030	Misc. Benefits - Engineering	(180.27)		(180.27)

		2011 Test Year Revenue Requirments	Test Year Adjustments	Total Pro Forma Revenue Requirements
604-5700-031	Misc. Benefits - Distribution	(180.27)		(180.27)
604-5701-031 604-6300-025	Pension Cost - Pumping Stations	144,514.99		144,514.99
604-6301-025		000 000 10		
604-6400-025 604-6400-031		222,399.13 611,159.05		222,399.13 611,159.05
604-6500-025		2,520.62		2,520.62
604-6500-031		3,529.68		3,529.68
604-7300-050		16,127.93		16,127.93
604-7300-051	Pension - Field Service	93,386.62		93,386.62
604-7300-052		103,911.73	126,801.70	230,713.43
604-7300-055		5,655.42		5,655.42
604-7300-056	Pension - Meter Shop 401 & 457 Matching Program	42,954.11		42,954.11
604-7301-050 604-7301-051	401 & 457 Matching Program			
604-7301-052	401 & 457 Matching Program			1.1
604-7301-056	401 & 457 Matching Program			4
604-7400-050	Health Ins Meter Reading	17,544.28		17,544.28
604-7400-051	Health Ins Field Service	117,113.65		117,113.65
604-7400-052	Health Ins Account Service	170,230.68	168,387.46	338,618.14
604-7400-055	Health Insurance - Courier	18,943.76		18,943.76
604-7400-056 604-7500-050	Health Insurance - Meter Shop Education/Rec Meter Reading	80,136.13		80,136.13
604-7500-051	Education/Rec Field Service	140.40		140.40
604-7500-052	Education/Rec Account Service	5,380.76		5,380.76
604-7500-056	Education/Recreation - Meter Shop	550.00		550.00
604-7700-051	Misc. Benefits - Field Service	(180.27)		(180.27)
604-7700-052	Misc. Benefits - Account Service	(180.27)		(180.27)
604-8000-079	Dental Benefits Clearing Account		(48.39)	(48.39)
604-8300-072	Pension - Executive Mgt.	64,555.71		64,555.71
604-8300-074 604-8300-078	Pension - BK/Accting Pension - HR/Info Systems	21,045.94		21,045.94 79,437.30
604-8301-072	401 & 457 Matching Program	79,437.30		19,431.30
604-8301-074	401 & 457 Matching Program			
604-8301-078	401 & 457 Matching Program			
604-8400-072	Health Ins Executive Mgt.	17,934.18		17,934.18
604-8400-074	Health Ins BK/Acct.	59,609.26		59,609.26
604-8400-076	Health Ins Board of Comm.	46,215.48	(46,215.48)	the sector
604-8400-078	Health Ins - HR/Info Systems	100,705.60		100,705.60
604-8500-072 604-8500-074	Education/Rec Executive Mgt. Education/Rec- Accounting	16,508.48 1,361.70		16,508.48 1,361.70
604-8500-076	Education/Rec Board of Comm.	12,188.74		12,188.74
604-8500-078	Education/Rec HR-Info Systems	1,607.42		1,607.42
604-8700-072	Misc. Benefits - Executive Mgt.	12,298.27		12,298.27
604-8700-074	Misc. Benefits - BK/Acct.	(134.30)		(134.30)
604-8700-076	Misc. Benefits - Board of Comm.	299.53	(299.53)	
604-8700-078	Miscellaneous Benefits - HR/Info Systems	3,218.13		3,218.13
604-8700-079 615-1000-015	Misc. Benefits - District Electric Cost - Licking Station	(4,321.74) 63,106.93		(4,321.74) 63,106.93
615-1000-026	Electric Cost - Ohio River Station	563,886.70		563,886.70
615-1000-101	Electric Cost Source of Supply - Newport	60,388.17		60,388.17
615-3000-001	Electric Cost - FTTP	108,156,99		108,156.99
615-3000-002	Electric Cost - TMTP	14,407.22		14,407.22
615-3000-029	Electric Service- MPTP	86,434.21		86,434.21
615-5000-005	Electric Cost - Bristow Rd Station	14,215.71		14,215.71
615-5000-006	Electric Cost- Bromley Station	30,230.27		30,230.27
615-5000-008 615-5000-009	Electric Cost - Dudley Pike Station Electric Cost - Hands Pike Station	290,442.22 14,163.78		290,442.22 14,163.78
615-5000-010	Electric Cost Carothers Rd Station	26,411.98		26,411.98
615-5000-011	Electric Cost - Latonia Station	14,599.67		14,599.67
615-5000-012	Electric Cost-W.Covington Station	4,154.33		4,154.33
615-5000-014	Electric Cost-TMTP Station	392,788.60		392,788.60
615-5000-016	Electric Cost - WaterWorks PS	29,889.08		29,889.08
615-5000-017	Electric Cost - Richardson Road Station	121,116.93		121,116.93
615-5000-018	Electric Cost - Ripple Creek Station	22,733.86		22,733.86
615-5000-024	Electric Cost - US27 Station	211,264.80		211,264.80
615-5000-025 615-5000-027	Electric Cost Pumping - General Electric Cost - Storage Tanks	1,827.01 22,278.84		1,827.01 22,278.84
		the part of the pa		EL,610.04

		2011 Test Year Revenue Reguliments	Test Year Adjustments	Total Pro Forma Revenue Requirements
615-8000-085	Utilities - Central Facility	136,355.25		136,355.25
616-3000-001	Gas bill - 700 Alexandria Pike	35,171.66		35,171.66
616-3000-002	Gas Cost - TMTP	21,905.28		21,905.28
616-3000-029 616-5000-010	Gas Cost MPTP Gas Cost- Carothers Rd- 16th St	45,355.02 2,139.56		45,355.02 2,139,56
616-5000-011	Gas charges for 3316 Latonia	807,83		807.83
616-5000-016	Gas Cost - WaterWorks Station	901.44		901.44
618-3000-001	Chemicals - FTTP	1,497,526.26		1,497,526.26
618-3000-002	Chemicals - TMTP	231,860.69		231,860.69
618-3000-022	Chemicals - Sludge	7,065.73		7,065.73
618-3000-029	Chemicals MPTP	123,046.32		123,046.32
620-2000-101	Materials & Supplies -Maint SOS Newport Materials & Supplies - FTTP	7.63		7.63
620-3000-001 620-3000-002	Materials & Supplies - TMTP	3,867.63		3,867.63
620-3000-003	Materials & Supplies - Laboratory	123,004.91		123,004.91
620-3000-020	Materials & Supplies - Instrumentation	23,961.69		23,961.69
620-3000-022	Materials & Supplies - Sludge	54,006.32		54,006.32
620-3000-029	Material & Supplies - Ops MPTP			
620-3001-001	Office Supplies-FTTP	8,232.35		8,232.35 129.95
620-3001-029	Office Supplies- MPTP Safety Supplies- Ops-FTTP	129.95 2,604.61		2,604.61
620-3002-001 620-3002-002	Uniforms- TMTP	2,004.01		2,004.01
620-3002-002	Postage & Shipping Lab	39.83		39.83
620-3002-029	Safety Supplies Ops- MPTP	413.52		413.52
620-3006-003	Safety supplies- Lab	129.60		129.60
620-4000-001	Materials & Supplies - FTTP	72,758.71		72,758.71
620-4000-002	Materials & Supplies - TMTP	20,126.84 58,088.18		20,126.84
620-4000-020	Materials & Supplies - Instrumentation	16,810.62		58,088.18 16,810.62
620-4000-029 620-4001-001	Materials & Supplies - Maint. MPTP Materials & Supplies Building Maint.	5,088.61		5,088.61
620-4001-002	Materials & Supplies Building Maint TMTP	2,334.34		2,334.34
620-4001-029	Materials & Supplies - Building MPTP	3,563.45		3,563.45
620-4002-001	Housekeeping Supplies-FTTP			-
620-4003-001	Safety Supplies- Maint-FTTP	4,399.33		4,399.33
620-4003-029	Safety Supplies-Maint- MPTP	(444.17)		(444.17)
620-5001-025 620-5001-030	Safety Supplies- Pumping Materlals & Supplies - Engineering	14,033.88		14,033.88
620-5001-031	Office Supplies-Distribution	12,065.54		12,065.54
620-5002-030	Materials & Supplies - Shop & Tools, Eng.	4,150.09		4,150.09
620-5002-031	Materials & Supplies - Shop & Tools, Dist.	55,264.56		55,264.56
620-5003-030	Materials & Supplies - Safety, Engineering	3,276.72		3,276.72
620-5003-031	Safety Supplies- Distribution	27,438.47		27,438.47 133,509.58
620-6000-025	Materials & Supplies Pumping - Maint.	133,509.58		100,009.00
620-6000-029 620-6001-025	Materials & supplies MPTP Pumping Materials & Supplies Oil & Lubrication	12,291.92		12,291.92
620-6001-031	Materials & Supplies - Dist.,Structure & Imprv.	3,165.63		3,165.63
620-6002-031	Materials & Supplies - Dist. Maint of Mains	433,779.74		433,779.74
620-6003-025	Generator maintenance and fuel	17,857.76		17,857.76
620-6003-031	Materials & Supplies - Dist. Services	309,216.53		309,216.53
620-6004-031	Materials & Supplies - Dist. Meters	832.99		832.99 90,401.78
620-6005-031	Materials & Supplies - Dist. Hydrants	90,401.78 6,126.02		6.126.02
620-6006-031 620-6009-031	Materials & Supplies - Dist. Misc. Plant Inventory Adjustment	(60,546.48)		(60,546.48)
620-6502-033	Materials & Supplies-Flusing	(		-
620-7001-051	Materials & Supplies - Field Service	3,031.83		3,031.83
620-7001-052	Office Supplies- Account Service	21,799.79		21,799.79
620-7001-056	Material & Supplies - Office	-		•
620-7002-050	Materials/Supplies - Shop & Tools M/R	E 208.28		- 
620-7002-051	Materials & Supplies-Shop &Tools Field Service Postage- Account Service	5,208.38 137,645.46		5,208.38 137,645.46
620-7002-052 620-7002-056	Materials & Supplies - Shops & Tools	47,166.84		47,166.84
620-7003-051	Safety Supplies- Field Service	2,742.07		2,742.07
620-7003-056	Safety - Meter Shop	1,760.48		1,760.48
620-7004-050	Safety Supplies- Meter Reading	189.95		189.95
620-7004-056	Water Haul Facilities Maint.	3,006.31		3,006.31
620-8000-072	Office Supplies- Executive Mgt	5,638.18 6,267.17		5,638.18 6,267.17
620-8000-074 620-8000-078	Materials/Supplies - BK/Acct. Materials & Supplies - HR/Info Systems	10,320.77		10,320.77
020-0000-070	Materiais a Supplies - In Mino Systems	10,020.77		

		2011 Test Year Revenue Requirments	Test Year Adjustments	Totel Pro Forma Revenue Requirements
620-8000-079	Materials & Supplies Adm.	3,272.71		3,272.71
620-8000-075	Materials & Supplies - Central facility	25,131.54		25,131.54
620-8001-074	Materials & Supplies - Network/Computers			
620-8001-078	Computer Supplies	12,124.26		12,124.26
620-8001-079	Dues & subscriptions-District Materials & Supplies Safety	6,799.64 10,212.34		6,799.64 10,212.34
620-8002-078 620-8003-078	Materials and Supplies Safety Materials and Supplies for Grounds	115.13		115.13
620-8003-079	Materials & Supplies - Promotion			-
620-8005-079	Materials & Supplies- Bottling			-
631-3000-029	Contractual Services Eng. Ops MPTP	0.11171		-
631-5000-030	Contractual Eng Engineering	9,144.71		9,144.71
631-6000-031 631-8000-072	Contractual Eng Distribution Contractual Serv's - Engineering			
632-8000-074	Contract Service Accounting/Audit - Accting/BK	23,125.00		23,125.00
633-3000-001	Legal Contractual Services - FTTP	2,137.50		2,137.50
633-5000-030	Contractual Legal - Engineering	12,262.58		12,262.58
633-7000-050	Contractual Legal - Customer Service	1,795.50		1,795.50
633-7000-052 633-7000-054	Contractual Legal - Account Service Legal Fees- Ops			
633-8000-072	Contractual Serv's - Legal			•
633-8000-078	Legal Fees- Ops	3,676.00		3,676.00
633-8000-079	Contractual Services - Legal	91,890.03		91,890.03
634-8000-078	Contract Mgt. Fees - Surveys	6,402.86		6,402.86
634-8000-079	Contract Mgt. Fee- Asset Mgt Study Contractual Service - SOS	70,431.46 1,392.84		70,431.46 1,392.84
635-1000-025 635-1000-026	Contractual Service - 303	1,045.69		1,045.69
635-2000-026	Contractual Services - Ohio River Station			
635-2000-025	Contractual Service - SOS	766.63		766.63
635-3000-022	Other Contractual Serv Sludge FTTP	74,261.29		74,261.29
635-3001-001	Other Contractual Serv FTTP	20,344.99		20,344.99 23,737.66
635-3001-002 635-3001-003	Other Contractual Serv TMTP Other Contractual Serv Laboratory	23,737.66 54,869.57		54,869.57
635-3001-022	Other Contractual Service-Sludge TMTP	78,649.70		78,649.70
635-3001-029	Contractual Services Other- Ops MPTP	6,105.95		6,105.95
635-3002-001	Snow Removal-FTTP	7,833.21		7,833.21
635-3002-002	Snow Removal- TMTP	7,480.05 16,727.82		7,480.05 16,727.82
635-3003-001 635-3003-002	Grounds Keeping-FTTP Grounds Keeping- TMTP	17,207.90		17,207.90
635-3003-022	TMTP Discharge to Sanitary	.,,		-
635-3004-029	Contract Services - Phone Lines MPTP	22,903.56		22,903.56
635-3005-029	Contractual Services - MPTP	16,727.89		16,727.89
635-3006-029	Snow Renoval MPTP	7,851.12 49,867.43		7,851.12 49,867.43
635-4000-001 635-4000-002	Other Contractual Serv FTTP Other Contractual Serv TMTP	34,861.53		34,861.53
635-4000-003	Other Contractual Serv Laboratory	4,671.62		4,671.62
635-4000-020	Contract Serv. Other - Instrumentation	10,905.75		10,905.75
635-4000-027	Contractual Services-Reservoir Cleaning	68,816.16		68,816.16
635-4000-029	Contractual Services Other- Maint, MPTP	39,493.47 511.00		39,493.47 511.00
635-4001-029 635-5000-025	Contractual Services-Safety - Maint MPTP Contractual Other - Pumping Other	15,226.50		15,226.50
635-5001-030	Contractual Other - Eng. Operations	2,288.33		2,288.33
635-5001-031	Contractual Other - Dist. Operations	12,599.86		12,599.86
635-5002-030	Contractual Other - Eng. Communications	12,161.09		12,161.09
635-5002-031	Contractual Other - Dist. Communications	3,302.87		3,302.87
635-5003-025	Grounds Keeping- Pumping Contractual Expense - Utilities	23,595.00 4,442.65		23,595.00 4,442.65
635-5003-030 635-5003-031	Contractual Other - Dist. Utilities	900.49		900.49
635-6000-006	Contractual Other - Bromlely Station	3,645.41		3,645.41
635-6000-008	Contractual Other - Dudley Pike Station	1,610.18		1,610.18
635-6000-009	Contractual Other - Hands Pike Station	846.43		846.43
635-6000-011	Contractual Other - Latonia Station	688.75 688.75		688.75 688.75
635-6000-012 635-6000-016	Contractual Other - W. Covington Station Contractual Other - WaterWorks PS	676.39		676.39
635-6000-017	Contractual Other - Richardson Road Station	766.52		766.52
635-6000-024	Contractual Other - US27 Station	1,161.24		1,161.24
635-6000-025	Contractual Other - Pumping Other	131,397.86		131,397.86
635-6000-027	Contractual Other - Water Towers	849.66 283,480.49		849.66 283,480.49
635-6001-027	Water Tower Painting Write Off	200,400.49		200,400.43

.

		2011 Test Year Revenue Requirments	Test Year Adjustments	Total Pro Forma Revenue Requirements
635-6001-030	Contractual Other - Eng., Maintenance	1,916.71		1,916.71
635-6001-031	Contractual Other - Distr., Maint. Of Misc. Plant	5,274.50		5,274.50
635-6002-031	Contractual Other - Distr., Ground Maint.	1,002.50		1,002.50
635-6004-031	Contractual Other - Distr., Maint of Mains	418,173.69		418,173.69
635-6005-031	Contractual Other - Maint. of Services	81,685.19		81,685.19
635-6008-031	Contractual Other - Distr., Maint. Of Misc. Plant	674.16		674.16
635-6009-031 635-6010-031	Contractual Other - Blow-Off Charges Contract Services Fill Stations	202,048.32 3,975.00		202,048.32 3,975.00
635-7001-050	Contract Service Other - Meter Reading	16,102.77		16,102.77
635-7001-051	Contractual Other - Communication Field Serv	6,629.40		6,629.40
635-7001-052	Contract Serv- Bill Printing/Mailing	41,848.96		41,848.96
635-7001-056	Contract Services - Other	7,316.26		7,316.26
635-7002-052	Contractual Other - Communications Account Serv.	133.40		133.40
635-7002-054	Contractual Other - Collections	18,546.95		18,546.95
635-7003-054	Contractual Other - Utilities	2,989.50		2,989.50
635-7005-052	Contractural Service-Temps	13,079.62		13,079.62
635-7007-052 635-7008-052	Contractural services-CIS programming Contractural services- Lockbox processing	6,835.30 43,834.36		6,835.30 43,834.36
635-7009-052	Contractual Services - Credit Card Processing Fee	115,868.72		115,868.72
635-7010-054	Communications - Customer Service	5,525.10		5,525.10
635-7011-052	Contractual Services - E Pay	23,200.64		23,200.64
635-8000-072	Contractual Other - Executive Mgt.			-
635-8000-074	Contractual Other - BK/Accting	6,846.55		6,846.55
635-8000-078	Contract Expenses - HR/Info Systems	188,184.79		188,184,79
635-8000-079	Contractual Other - Misc.	94,077.82		94,077.82
635-8000-085	Contract Services - Central Facility	54,070.35		54,070.35
635-8001-078 635-8002-078	Contract Service - Computer Equipment Contract Expenses - Safety	335,483.58 7,973.75		335,483.58 7,973.75
635-8002-079	Damages	56,150.37		56,150.37
635-8003-025	Contract Services Admin - Grounds keeping	001100.01		-
635-8003-079	Contract Serv- Admin- Grounds keeping	18,275.74		18,275.74
642-6000-031	Rental Exp., Distribution	4,874.00		4,874.00
642-8000-072	Rental Exp - Administration	1,500.00		1,500.00
650-3000-001	Transportation Exp - FTTP	29,117.52		29,117.52
650-3000-003	Transportation Exp - Laboratory	5,905.80		5,905.80
650-3000-020	Transportation Exp - Instrumentation	18,166.13		18,166.13
650-3000-029 650-4000-002	Transportation Expense - Ops MPTP Transportation Exp - TMTP	1,864.89		1,864.89
650-5000-025	Transportation Exp Pumping	16,419.98		16,419.98
650-5001-030	Trans. Exp Eng. Auto Gas & Oil	34,580.79		34,580.79
650-5003-030	Trans Exp Eng. Vehicle Maint. Supplies	106.98		106.98
650-6001-031	Trans Exp Distr., Auto Gas & Oil	174,402.41		174,402.41
650-6002-031	Trans Exp Distr., Vehicle Maint. Contractors	140,630.56		140,630.56
650-6003-031	Trans Exp Distr., Vehicle Maint. Supplies	53,329.07		53,329.07
650-6004-031	Trans Exp Distr., Gas & Oil Ttr/Comprsor	24,141.60		24,141.60
650-6005-031	Trans Exp Distr., Tractor/Compressor Maint. Trans Exp Distr., Ttr/Comprsor Maint. Supplies	140.00 2,172.52		140.00 2,172.52
650-6006-031 650-7001-050	Trans Exp Gas & Oil Meter Readers	8,475.23		8,475.23
650-7001-051	Auto Gas & Oil Field Serv. Newport	77,958.30		77,958.30
650-7001-055	Auto Gas and Oil- Courier	4,332.20		4,332.20
650-7001-056	Auto Gas & Oil - Meter Shop	12,527.65		12,527.65
650-7003-051	Trans Exp - Field Service, Supplies	52.76		52.76
650-8000-072	Transportation Exp - Executive Mgt.	4,921.63		4,921.63
650-8000-074	Transportation Exp - Bookkeeping/Accounting	169.62		169.62
650-8000-078	Transportation Expenses	3,124.92		3,124.92
656-3000-001 656-3000-002	Auto Insurance - FTTP Auto Insurance TMTP	3,498.00 318.00		3,498.00 318.00
656-3000-002	Auto Insurance- Laboratory	636.00		636.00
656-3000-029	Auto Insurance-MPTP	954.00		954.00
656-5000-025	Auto Insurance-Pumping	1,908.00		1,908.00
656-5000-030	Auto Insurance - Engineering	3,816.00		3,816.00
656-5000-031	Auto Insurance-Distribution	12,402.12		12,402.12
656-5000-056	Auto Insurance - Meter Shop			-
656-7000-050	Auto Insurance-Meter Reading	2,226.00		2,226.00
656-7000-051	Auto Insurance-Field Service	3,816.00		3,816.00
656-7000-055 656-7000-056	Auto Insurance - Courier Insurance - Auto Meter Shop	318.00 1,272.00		318.00 1,272.00
000-1000-000		1,212.00		1,212.00

		2011 Test Year Revenue Requirments	Test Year Adjustments	Total Pro Forma Revenue Requirements
656-8000-078	Auto Insurance-HR/Info/Safety	636.00		636.00
656-8000-079	Auto Insurance- Admin	954.00		954.00
657-3000-001	General Liability Insurance FTTP	44,299.08		44,299.08
657-3000-002	Insurance General Liability - TMTP	30,668.64		30,668.64
657-3000-020	Insurance Workers Comp - Instrumentation			-
657-3000-029	General Liability Insurance-MPTP	34,076.28		34,076.28
657-5000-025	General Liability Insurance-Pumping	44,299.08		44,299.08
657-5000-030	General Liablility Insurance- Engineering	68,152.44		68,152.44
657-5000-031	General Liability Insurance-Distribution	71,278.07		71,278.07
657-7000-054	General Liability Insurance-Cust Service	31,236.59		31,236.59
657-8000-079 658-3000-001	General Liability Insurance-Admin Workers Comp Insurance-FTTP	6,823.23 8,303.84		6,823.23 8,303.84
658-3000-002	Workers Comp Insurance TMTP	2,085.23	(95.57)	1,989.66
658-3000-003	Workers Comp Insurance-Laboratory	2,083.23	(33.37)	2,980.12
658-3000-020	Workers Comp Insurance-Instrumentation	2,237.25		2,237.25
658-3000-029	Workers Comp Insurance- MPTP	2,532.70		2,532.70
658-5000-025	Workers comp Insurance-Pumping	2,980.12		2,980.12
658-5001-030	Workers Comp Insurance-Engineering	8,054.08		8,054.08
658-5001-031	Workers Comp Insurance-Distribution	17,082.22		17,082.22
658-7000-050	Workers Comp Insurance-Meter Reading	2,220.03		2,220.03
658-7000-051	Workers Comp Insurance-Field Service	4,266.53		4,266.53
658-7000-052	Workers Comp Insurance-Acct Serv	7,150.54		7,150.54
658-7000-055	Workers Comp Insurance - Courler	447.48		447.48
658-7000-056	Insurance - Workers Comp.	1,798.42		1,798.42
658-8000-072	Workers Comp Insurance Executive Mgt	1,046.94		1,046.94
658-8000-074	Workers Comp Insurance-Accting	1,637.77		1,637.77
658-8000-078 659-3000-001	Workers Comp Insurance- HR/Info/Safety Pollution Insurance-FTTP	3,723.01		3,723.01
659-8000-076	Insurance Expense - Public Officials	43,288.69 37,513.86		43,288.69 37,513.86
659-8000-079	Insurance-Officials	28,717.89		28,717.89
660-8000-079	Advertising Expense	15,912.67		15,912.67
667-8000-080	PSC Expense Rate Case	39,672.96		39,672.96
667-8000-081	PSC Annual Assessment Fee	65,926.75		65,926.75
670-7000-054	Bad Debt Expense	506,851.19		506,851.19
675-3002-001	Uniforms-FTTP	2,199.80		2,199.80
675-3002-002	Uniforms- TMTP	688.47		688.47
675-3002-003	Uniforms-Laboratory	542.12		542.12
675-3002-020	Uniforms-Instrumentation	482.23		482.23
675-3002-029	Uniforms MPTP	808.63		808.63
675-5000-030	Miscellaneous Exp Engineering	52.58		52.58
675-5001-030	Uniforms- Engineering	3,394.82		3,394.82
675-5002-027	Uniforms - Pumping	4,155.38		4,155.38
675-6001-031 675-7001-052	Uniforms - Distribution Misc. Exp - Account Service	9,884.48 317.95		9,884.48 317,95
675-7002-050	Uniforms - Meter Readers	623.19		623.19
675-7002-051	Uniforms - Field Service	2,464.85		2,464.85
675-7002-055	Uniforms - Courier	72.13		72.13
675-7002-056	Uniforms - Meter Shop	1,307.67		1,307.67
675-7003-052	Uniforms - Account Service	1,443.20		1,443.20
675-8000-072	Misc. Exp -Executive Mgt.	(7.15)		(7.15)
675-8000-074	Misc. Exp - Bookkeeping/Accounting	(94.45)		(94.45)
675-8000-076	Misc Exp - BOC	2,407.27		2,407.27
675-8000-078	Misc Exp - HR/Info Systems	3,222.34		3,222.34
675-8000-079	Miscellaneous Expense - Other	29,462.64		29,462.64
675-8000-085	Miscellaneous - Central Facility	45.00		45.00
675-8101-078	Detainee Supplies & Misc	7,581.41		7,581.41
699-3000-001	Taxes Other Than Income Taxes (Fica) - FTTP	41,675.52		41,675.52
699-3000-002	Taxes Other Than Income Taxes (Fica) - TMTP	14,931.50		14,931.50
699-3000-003 699-3000-029	Taxes Other Than Income Taxes - Lab FICA-Ops MPTP	28,615.91 14,820.86		28,615.91 14,820.86
699-4000-001	Taxes Other Than Income Taxes - FTTP	17,670.47		17,670.47
				11,010,17

699-4000-002       Taxes Other Than Income Taxes - TMTP       4,307.47         699-4000-020       Taxes Other Than Income Taxes - Inst.       19,527.92         699-4000-029       FICA - MPTP       5,152.40         699-5000-030       FICA Engineering       80,016.62         699-5000-031       FICA Taxes -Flushing       4,616.93         699-6000-025       Taxes Other Than Income Taxes - Pumping       33,022.56         699-6000-031       Taxes Other Than Income Taxes - Distribution       133,130.47         699-7000-050       Taxes Other Than Income Taxes (FICA) - Meter Reading       6,406.88         699-7000-051       Taxes Other Than Income Taxes(FICA) - Acct. Serv.       39,065.68         699-7000-052       Taxes Other Than Income Taxes(FICA) - Acct. Serv.       39,065.68         699-7000-055       FICA Taxes - Courier       2,065.31         699-7000-056       FICA - Meter Shop       16,399.03         699-8000-072       Taxes Other Than Income Taxes(FICA) - Accting       8,099.79         699-8000-074       Taxes Other Than Income Taxes(FICA) - Accting       8,099.79         699-8000-074       Taxes Other Than Income Taxes(FICA) - BOC       2,332.80         699-8000-076       Taxes Other Than Income Taxes (FICA) - BOC       2,332.80         699-8000-078       FICA Taxes - HR/Info Sys			2011 Test Year Revenue Requirments	Test Year Adjustments	Total Pro Forma Revenue Requirements
699-4000-029         FICA - MPTP         5,152.40           699-5000-030         FICA Engineering         80,016.62           699-5000-033         FICA Taxes-Flushing         4,616.93           699-6000-025         Taxes Other Than Income Taxes - Pumping         33,022.56           699-6000-031         Taxes Other Than Income Taxes - Distribution         133,130.47           699-7000-050         Taxes Other Than Income Taxes(FICA) - Meter Reading         6,406.88           699-7000-051         Taxes Other Than Income Taxes(FICA) - Field Svc.         38,230.59           699-7000-052         Taxes Other Than Income Taxes(FICA) - Acct. Serv.         39,065.68           699-7000-055         FICA Taxes - Courier         2,065.31           699-7000-056         FICA - Meter Shop         16,399.03           699-8000-072         Taxes Other Than Income Taxes(FICA) - Exc Mgt.         21,506.19           699-8000-074         Taxes Other Than Income Taxes(FICA) - Accting         8,099.79           699-8000-074         Taxes Other Than Income Taxes(FICA) - BOC         2,332.80           699-8000-078         FICA Taxes - HR/Info Systems         33,276.54	699-4000-002	Taxes Other Than Income Taxes - TMTP	4.307.47		4,307.47
699-5000-030         FICA Engineering         80,016.62           699-5000-033         FICA Taxes-Flushing         4,616.93           699-6000-025         Taxes Other Than Income Taxes - Pumping         33,022.56           699-6000-031         Taxes Other Than Income Taxes - Distribution         133,130.47           699-6000-051         Taxes Other Than Income Taxes (FICA) - Meter Reading         6,406.88           699-7000-051         Taxes Other Than Income Taxes(FICA) - Meter Reading         6,406.88           699-7000-052         Taxes Other Than Income Taxes(FICA) - Field Svc.         38,230.59           699-7000-052         Taxes Other Than Income Taxe(FICA) - Acct. Serv.         39,065.68           699-7000-055         FICA Taxes - Courier         2,065.31           699-7000-056         FICA - Meter Shop         16,399.03           699-8000-072         Taxes Other Than Income Taxes(FICA) - Exc Mgt.         21,506.19           699-8000-074         Taxes Other Than Income Taxes(FICA) - Accting         8,099.79           699-8000-074         Taxes Other Than Income Taxes(FICA) - BOC         2,332.80           699-8000-076         Taxes Other Than Income Taxes(FICA) - BOC         2,332.80           699-8000-078         FICA Taxes - HR/Info Systems         33,276.54	699-4000-020	Taxes Other Than Income Taxes - Inst.	19,527.92		19,527.92
699-5000-033         FICA Taxes-Flushing         4,616.93           699-6000-025         Taxes Other Than Income Taxes - Pumping         33,022.56           699-6000-031         Taxes Other Than Income Taxes - Distribution         133,130.47           699-7000-050         Taxes Other Than Income Taxes - Distribution         133,130.47           699-7000-051         Taxes Other Than Income Taxes(FICA) - Meter Reading         6,406.88           699-7000-051         Taxes Other Than Income Taxes(FICA) - Meter Reading         6,406.88           699-7000-052         Taxes Other Than Income Taxes(FICA) - Acct. Serv.         39,065.68           699-7000-055         FICA Taxes - Courier         2,065.31           699-7000-056         FICA - Meter Shop         16,399.03           699-8000-072         Taxes Other Than Income Taxes(FICA) - Exc Mgt.         21,506.19           699-8000-074         Taxes Other Than Income Taxes(FICA) - Accting         8,099.79           699-8000-074         Taxes Other Than Income Taxes(FICA) - BOC         2,332.80           699-8000-078         FICA Taxes - HR/Info Systems         33,276.54	699-4000-029	FICA - MPTP	5,152.40		5,152.40
699-600-025         Taxes Other Than Income Taxes - Pumping         33,022.56           699-6000-031         Taxes Other Than Income Taxes - Distribution         133,130.47           699-7000-050         Taxes Other Than Income Taxes(FICA) - Meter Reading         6,406.88           699-7000-051         Taxes Other Than Income Taxes(FICA) - Meter Reading         6,406.88           699-7000-051         Taxes Other Than Income Taxes(FICA) - Field Svc.         38,230.59           699-7000-052         Taxes Other Than Income Tax(FICA) - Acct. Serv.         39,065.68           699-7000-055         FICA Taxes - Courier         2,065.31           699-7000-056         FICA - Meter Shop         16,399.03           699-8000-072         Taxes Other Than Income Taxes(FICA) - Exc Mgt.         21,506.19           699-8000-074         Taxes Other Than Income Taxes(FICA) - Accting         8,099.79           699-8000-074         Taxes Other Than Income Taxes(FICA) - BOC         2,332.80           699-8000-078         FICA Taxes - HR/Info Systems         33,276.54	699-5000-030	FICA Engineering	80,016.62		80,016.62
699-6000-031         Taxes Olher Than Income Taxes - Distribution         133,130.47           699-7000-050         Taxes Other Than Income Taxes(FICA) - Meter Reading         6,406.88           699-7000-051         Taxes Other Than Income Taxes(FICA) - Field Svc.         38,230.59           699-7000-052         Taxes Other Than Income Taxes(FICA) - Acct. Serv.         39,065.68           699-7000-055         FICA Taxes - Courier         2,065.31           699-7000-056         FICA - Meter Shop         16,399.03           699-8000-072         Taxes Other Than Income Taxes(FICA) - Exc Mgt.         21,506.19           699-8000-074         Taxes Other Than Income Taxes(FICA) - Accting         8,099.79           699-8000-076         Taxes Other Than Income Taxes(FICA) - BOC         2,32.80           699-8000-078         FICA Taxes - HR/Info Systems         33,276.54	699-5000-033	FICA Taxes-Flushing	4,616.93		4,616.93
699-7000-050         Taxes Other Than Income Taxes(FICA) - Meter Reading         6,406.88           699-7000-051         Taxes Other Than Income Taxes(FICA) - Field Svc.         38,230.59           699-7000-052         Taxes Other Than Income Taxes(FICA) - Acct. Serv.         39,065.68           699-7000-055         FICA Taxes - Courier         2,065.31           699-7000-056         FICA - Meter Shop         16,399.03           699-8000-072         Taxes Other Than Income Taxes(FICA) - Exc Mgt.         21,506.19           699-8000-074         Taxes Other Than Income Taxes(FICA) - Accting         8,099.79           699-8000-074         Taxes Other Than Income Taxes(FICA) - BOC         2,322.80           699-8000-078         FICA Taxes - HR/Info Systems         33,276.54	699-6000-025	Taxes Other Than Income Taxes - Pumping	33,022.56		33,022.56
699-7000-051         Taxes Other Than Income Taxes(FICA) - Field Svc.         38,230.59           699-7000-052         Taxes Other Than Income Tax(FICA) - Acct. Serv.         39,065.68           699-7000-055         FICA Taxes - Courier         2,065.31           699-7000-056         FICA - Meter Shop         16,399.03           699-8000-072         Taxes Other Than Income Taxes(FICA) - Exc Mgt.         21,506.19           699-8000-074         Taxes Other Than Income Taxes(FICA) - Accting         8,099.79           699-8000-076         Taxes Other Than Income Taxes(FICA) - BOC         2,322.80           699-8000-078         FICA Taxes - HR/Info Systems         33,276.54	699-6000-031	Taxes Other Than Income Taxes - Distribution	133,130.47		133,130.47
699-7000-052         Taxes Other Than Income Tax(FICA) - Acct. Serv.         39,065,68           699-7000-055         FICA Taxes - Courier         2,065,31           699-7000-056         FICA - Meter Shop         16,399,03           699-8000-072         Taxes Other Than Income Taxes(FICA) - Exc Mgt.         21,506,19           699-8000-074         Taxes Other Than Income Taxes(FICA) - Accting         8,099,79           699-8000-076         Taxes Other Than Income Taxes(FICA) - BOC         2,322.80           699-8000-078         FICA Taxes - HR/Info Systems         33,276.54	699-7000-050	Taxes Other Than Income Taxes(FICA) - Meter Reading	6,406.88		6,406.88
699-7000-055         FICA Taxes - Courier         2,065.31           699-7000-056         FICA - Meter Shop         16,399.03           699-8000-072         Taxes Other Than Income Taxes(FICA) - Exc Mgt.         21,506.19           699-8000-074         Taxes Other Than Income Taxes(FICA) - Accting         8,099.79           699-8000-076         Taxes Other Than Income Taxes(FICA) - BOC         2,32.80           699-8000-076         FICA Taxes - HR/Info Systems         33,276.54	699-7000-051	Taxes Other Than Income Taxes(FICA) - Field Svc.	38,230.59		38,230.59
699-7000-056         FICA - Meter Shop         16,399.03           699-8000-072         Taxes Other Than Income Taxes(FICA) - Exc Mgt.         21,506.19           699-8000-074         Taxes Other Than Income Taxes(FICA) - Accting         8,099.79           699-8000-076         Taxes Other Than Income Taxes(FICA) - BOC         2,332.80           699-8000-078         FICA Taxes - HR/Info Systems         33,276.54	699-7000-052	Taxes Other Than Income Tax(FICA) - Acct. Serv.	39,065.68		39,065.68
699-8000-072         Taxes Other Than Income Taxes(FICA) - Exc Mgt.         21,506.19           699-8000-074         Taxes Other Than Income Taxes(FICA) - Accting         8,099.79           699-8000-076         Taxes Other Than Income Taxes(FICA) - BOC         2,332.80           699-8000-078         FICA Taxes - HR/Info Systems         33,276.54	699-7000-055	FICA Taxes - Courier	2,065.31		2,065.31
699-8000-074         Taxes Other Than Income Taxes(FICA) - Accting         8,099.79           699-8000-076         Taxes Other Than Income Taxes(FICA) - BOC         2,332.80           699-8000-078         FICA Taxes - HR/Info Systems         33,276.54	699-7000-056	FICA - Meter Shop	16,399.03		16,399.03
699-8000-076         Taxes Other Than Income Taxes(FICA) - BOC         2,332.80           699-8000-078         FICA Taxes - HR/Info Systems         33,276.54	699-8000-072	Taxes Other Than Income Taxes(FICA) - Exc Mgt.	21,506.19		21,506.19
699-8000-078 FICA Taxes - HR/Info Systems 33,276.54	699-8000-074	Taxes Other Than Income Taxes(FICA) - Accting	8,099.79		8,099.79
	699-8000-076	Taxes Other Than Income Taxes(FICA) - BOC	2,332.80		2,332.80
699-8000-079 Taxes Other than Income Taxes - Bottlers	699-8000-078	FICA Taxes - HR/Info Systems	33,276.54		33,276.54
	699-8000-079	Taxes Other than Income Taxes - Bottlers			
23,003,045.25 407,148.24 23			23,003,045.25	407.148.24	23,410,193.49

- Refer to Northern District's Petition, Exhibit N, "Summary of Revenue Requirements Test Year 2011," and Schedule K. Northern District has determined its "Net Revenue Requirement" as \$51,897,003 and its Petition requests an increase in revenues of \$3,400,000.
  - a) State, for each phase of the phase-in period, the amount of the requested rate increase.
  - b) Northern District reports on Schedule K Billing Analysis Revenues from Present Rates of \$48,650,077. Subtracting this amount from the New Revenue Requirement of \$51,897,003 results in an increase of \$3,246,926, which is \$153,074 less than the requested revenue. Provide a detailed explanation of the differing amounts.
  - c) Northern District reports Other Operating Revenues of \$3,692,515 on Schedule K, but only \$3,331,763 of Other Operating Revenues in its Revenue Requirement calculation. Reconcile the differing amounts.

## **RESPONSE**:

a) The \$3.4 million increase in the Petition was a rounded amount. The actual proposed increase is \$3,322,367, as shown on Schedule A, page 5 of Exhibit N.

The phase-in increases are as follows:

Step 1 Rates -	\$1,690,766
Step 2 Rates -	1,631,601

Total Increase - \$<u>3,322,367</u>

- b) Please refer to Schedule A on page 5 of Exhibit N. The total cost of service in column 2 is \$55,667,350. Revenues under present rates in column 4 is \$52,342,592, which would require an increase of \$3,324,758. The proposed rates produce an increase of \$3,322,367, which is slightly less (\$2,391) than the required increase.
- c) See below for reconciliation of Other Operating Revenues:

Summary of Other Operating Revenue:

Penalties	\$740,506
Turn On Fees	361,625
Rent	533,666
Lab Test Fees	28,439
Material Sold	93,387
Bulk Sales	77,832
Sub-District Surcharge	626,901
Interest Earnings	811,145
Miscellaneous Revenue	58,262
	3,331,763
Boone Florence Settlement	438,584
Total Other Revenues - Exhibit N, page 5, Column 2	3,770,347
Less Bulk Water Sales	(77,832)
Other Operating Revenues - Schedule K	\$3,692,515

NKWD\_PSCDR2\_Q3\_081412 Case 2012-00072 Response to Q3 Witness: Bragg

Q3. Refer to Northern District's Petition, Exhibits N and C. In its revenue requirement calculation, Northern District reports Other Operating Revenues of \$3,331,763. Provide a schedule that lists each revenue included in this total and reconcile any difference between these amounts to those listed in Exhibit C at page 27.

AQ3: See attached schedule.

Question 3		
Exhibit N Schedule B		
Total Other Water Revenues		\$3,770,347
Less: Boone Florence Settlement		(\$438,584)
(Accounted for in separate line)		
Other Operating Revenues		\$3,331,763
Exhibit C Page 27	·	
Forfeited Discounts		\$740,506
Rents		\$533,666
Items in Miscellaneous Revenue		
From Exhibit N		
Meter Tests	\$565	
Water Sales Misc Hydrants	\$30,695	
Returned Check Charge	\$7,960	
Income-Miscellaneous	\$5,978	
Commission Sales Tax	\$7,924	
Miscellaneous income	\$5,140	
Miscellaneous Revenue Exhibit N	\$58,262	
Miscellaneous Items Exhibit C		
Meter Tests**	\$565	
Turn On Fees	\$361,626	
Returned Check Charge**	\$7,960	
(** Included in Exhibit N Misc.)		
	\$370,151	\$370,151
Difference (Items incl, in Ex. C to Misc N.)	\$49,737	
Total Other Water Revenues Exhibit C		\$1,644,323
Items in Exhibit N not incl. in Misc . Exhibit C		
(Accounted for in Different Areas in Ex. C)		
Difference in Misc.		\$49,737
Test Fees		\$28,439
Material Sold		\$93,387
Sub District Revenue		\$626,900
Bulk Sales		\$77,832
Interest Earnings		\$811,145
Exhibit C Reconciled Other Water Revenues		\$3,331,763

4) Refer to Northern District's Petition, Exhibit N, "Summary of Revenue Requirements Test Year 2011." In calculating its revenue requirement, Northern District uses an annual debt service of \$18,965,960. Provide a detailed schedules showing how Northern District calculated this amount.

## **RESPONSE**:

The annual debt service used in the filing is the 3 year average of projected debt service.

	2012	2013	2014	3-Year Average
Projected Debt service	\$16,716,628	19,522,776	20,658,475	\$18,965,960

NKWD\_PSCDR2\_Q5\_081412 Case 2012-00072 Response to Question 5 Witness: Bragg

Q5. Refer to Northern District's Petition, Exhibit C, page 28; Northern District's Response to Commission Staff's First Request for information, Item 9.

Q5a. In its 2011 Annual Report, Northern District reports total salaries and wages expense of \$7,850,529, but determined that in 2011 its salaries and wages was \$7,688,194, a difference of \$162,335. Provide a detailed explanation for the differing amounts.

Q5b. Northern District proposes increase its 2011 Salaries and wages expense by \$158,618 to reflect pro forma level of \$7,846,812. Given that its 2011 operating expenses includes salaries and wages of \$7,850,529, explain why operating expenses would not be decreased by \$3,717.

Q5c. In its 2011 Annual Report, Northern District reports employee pension and benefits expense of \$3,702,231 but determined that in 2011 its pension and benefits expense was \$3,466,708, a difference of \$235,523. Provide a detailed explanation of the differing amounts.

Q5d. Northern District proposes to increase its 2011 employee pension and benefits expense by \$295,045 to reflect the pro forma level of \$3,761,753. Given that its 2011 operating expenses include employee pension and benefits of \$3,702,231, explain why operating expenses would not be increased by \$59,522.

Q5e. Using the 2012 pro forma salaries and wages expense totaling \$7,846,812, calculated Northern District's pro forma payroll tax expense and compare this amount to the payroll tax expense reported in the 2011 Annual Report of \$564,872.

Q5f. The Kentucky Retirement Systems Board of Trustees increased the employer retirement contribution rate to 19.5 percent on July 1, 2012. Calculate the effect of the July 1, 2012 retirement rate on Northern District's pro forma employee pension and benefits expense. This response should include all work papers and state all assumptions used in the calculation

A5a: See attached schedule

A5b: Our calculation was based on \$7,846,812 because we do not know nor can we measure the potential payouts discussed in the attached schedule in Q5a that would have an effect on the final general ledger numbers for 2012.

A5c: See attached schedule.

A5d: Our calculation was based on \$3,466,708 because we do not know nor can we measure the potential payouts discussed in the attached schedule in Q5a that would have an effect on the final general ledger numbers for 2012.

A5e: The pro forma expense for 2012 calculates to \$614,292 compared to \$564,872 in 2011.

A5f: Our original calculation was produced by using a blended contribution rate of 18.96% for half year and 19.55% for the other half. A blended rate of 19.26% was used, arrived at by adding 18.96 and 19.55 and dividing by two. The 18.96% was for fiscal year 2011-2012 and 19.55% is for fiscal year 2012-2013. See First Data Request

Schedule Response To Data Request Two	
Question 5a 2012-00072	
Annual Report Amount	\$7,850,529
First Data Request Item 9	\$7,688,194
Difference	\$162,335
Detail of Differences	
First Data Request Item 9	\$7,688,194
Included in G/L and Annual Report	
Not in Item 9	
Payout of Accrued PTO for terminating employees	\$55,457
Current Employee One Week Unused PTO Buy Back	\$66,788
Increase in Accrued Payoll Year end 2010 to 2011	
General Ledger 242-0014-000	\$15,084
Third Party Sick Pay for Short Term Disability	\$14,829
Miscellaneous Taxable Benefit	\$14,500
Decrease in Accrued Vacation/Sick Year End 2010 to 2011	(\$44,154)
Miscellaneous Capitalized Payroll	\$39,831
Sum of Differences	\$162,335
Reconciled Balance	\$7,850,529

Schedule Response To Data	
Question 5c 2012-0	0072
From 12/31/12 TB	
604-3500-001	\$9,770
604-3500-002	\$445
604-3500-003	\$995
604-3500-029	\$1,130
604-3700-001	(\$180)
604-3700-003	(\$180)
604-4500-001	\$3,046
604-4500-020	\$1,020
604-4700-020	(\$180)
604-5500-030	\$4,893
604-5700-030	(\$180)
604-5700-031	(\$180)
604-6500-025	\$2,521
604-6500-031	\$3,530
604-7500-051	\$140
604-7500-052	\$5,381
604-7500-056	\$550
604-7700-051	(\$180)
604-7700-052	(\$180)
604-8500-072	\$16,508
604-8500-074	\$1,362
604-8500-076	\$12,189
604-8500-078	\$1,607
604-8700-072	\$12,298
604-8700-074	(\$134)
604-8700-076	\$300
604-8700-078	\$3,218
604-8700-079	(\$4,322)
Other Items not in 8a spreadsheet	\$75,187
Self Insurance Dental Costs	\$94,463
Misc. Non Utility Expenses in G/L	\$65,873
Total Difference	\$235,523

NKWD\_PSCDR2\_Q6\_081412 Case 2012-00072 Response to Question 6 Witness: Bragg

#### Q6. Refer to Northern District's Petition Exhibit O.

Q6a. For each project listed, provide the anticipated completion date and the project's estimated effect on depreciation expense. Provide all workpapers and state all assumptions used to derive the response. Q6b. State whether Northern District proposes to adjust its 2011 depreciation expense to reflect the inclusion of the depreciation from the capital projects listed in its response to Item6(a). Explain

A6a: See the attached schedule

A6b: The projects marked in the column Closed and Included in 2011 Depreciation were previously closed and are part of the \$9,296,885 depreciation expense of 12/31/2011. We are not proposing reflecting the inclusion of depreciation expense for any of the other projects because we do not know with certainty the date in service or the final cost.

	5	Schedule Response	to Data Reque	st Two	·······	·····		1
			6 2012-00072					1
							Closed	
			Fixed		Estimated	Estimated	& Incl.	
	Project	Estimated Total	Asset Account	NARUC Whole	Date in	Annual	in 2011	Project
Project	G/L No.	Cost	No.	Life (Years)	Service	Depreciation	Depr.	Category
FTTP GAC Post Filtration	184-0447	\$27,233,000	304	37.50	Winter 2012	\$726,213.33		UM
TMTP Basin Repair	184-0457	\$500,000		37.50	??????	\$13,333.33		UM
AA Highway E Alexandria to Enzweiler	184-0633.	\$974,300		62.50	Fall 2012	\$15,588.80		DD
KY 547 from US 27 to Riley Road	184-0632	\$374,200		62.50	10/19/2011	\$5,987.20		
KY 547 from main St to AA Highway	184-0146	\$777,000		62.50	Summer 2013			
Dudley Discharge Redundancy Ph 2	184-0643	\$960,000		62.50	12/7/2011	\$12,432.00 \$15,360.00		DD
Dudley Discharge Redundancy Ph 2 Dudley Discharge Redundancy Ph 3	184-0676	\$945,000		62.50	12/7/2011	\$15,380.00		DD DD
Observatory & Overlook Newport	184-0640	\$330,000		62.50	6/21/2011	\$15,120.00		
Route 8 Silvergrove	184-0640	\$330,000		62.50	Summer 2013			Al
	184-0703	\$972,000		62.50	7/21/2011	\$15,552.00 \$1,760.00		Âl
Dixie Highway W. Pike St	184-0693	\$1,235,000		62.50	Fall 2012			Al
Ft. Wright 2010 WMR	184-0699	\$1,235,000		62.50	8/3/2011	\$19,760.00 \$4,960.00		Al
Walnut & Lindsey Dayton				62.50			X	Al
Liberty & Hamlet	184-0695	\$350,000			5/21/2012	\$5,600.00		Al
Sterling Avenue Ft Thomas	184-0683	\$110,000		62.50 62.50	4/26/2011	\$1,760.00 \$2,560.00		Âl
Arbor Court Independence	184-0685	\$160,000		62.50	11/5/2010 Fall 2012	\$2,560.00		Al
Pleasant Ridge Avenue Ft Mitchell	184-0701	\$130,000						Â
Meadow Lane Alexandria	184-0687	\$85,000		62.50	10/29/2010	\$1,360.00		Al
Silver Avenue Ft Mitchell	184-0689	\$135,000		62.50	2/10/2012	\$2,160.00		
Geisen Avenue Lakeside Park	184-0686	\$77,000		62.50	1/11/2011	\$1,232.00		Al
Melbourne Ave Melbourne	184-0694	\$75,000		62.50	2/7/2011	\$1,200.00		AJ
East Walnut Avenue Southgate	184-0688	\$62,450		62.50	7/26/2011	\$999.20	<u>X</u>	Ā
Rose Terrace Crestview Hills	184-0690	\$5,330		62.50	7/26/2010	\$85.28		Al
Burnet Ridge Ft. Thomas	184-0696	\$115,000		62.50	4/19/2011	\$1,840.00	X	AI
East Second St Silver Grove	184-0698	\$75,947		62.50	7/22/2011	\$1,215.15	X	Al
Dudley Road Reconstruction	184-0702	\$488,730		62.50 62.50	Spring 2013	\$7,819.68		Al
Catalpa & Chestnut Independence	184-0704	\$200,000			1/10/2012	\$3,200.00		Al
Audubon Road/Park Drive Interconnect	184-0705	\$35,217		62.50 62.50	4/19/2011	\$563.47	X	Al
Eastern Avenue Eismere	184-0706 184-0707	\$95,000			Fall 2012	\$1,520.00		Al
Overlook Drive Ft Thomas		\$96,282		62.50	8/3/2011	\$1,540.51		Al
Central Row Elsmere	184-0708	\$19,615		62.50 62.50	5/29/2012 4/23/2012	\$313.84 \$2,720.00		Al
Buckner/Capitol Elsmere	184-0709	\$170,000			8/10/2011	\$2,720.00		Al
Flintrock Lane Independence	184-0710	\$95,000		62.50 62.50	4/5/2012	\$1,520.00		Al
Herman Street Covington	184-0713	\$300,000						Al
Lincoln Avenue Melbourne	184-0711	\$75,000		62.50 30.00	1/4/2012 Winter 2012	\$1,200.00		Al
PLC Replacement TMTP Filters	184-0463	\$250,000				\$8,333.33		Al
Alexandria Street Project Engineering	184-0714	\$21,945 \$235,000		62.50 62.50	Spring 2013	\$351.12 \$3,760.00		Al
Deverill Street Ludlow	184-0716 184-0712			62.50	Spring 2013 4/19/2012	\$3,760.00		Al
Summit Drive WMR Fort Mitchell		\$82,000		62.50	4/19/2012 Summer 2013	\$1,312.00		
Latonia & West Southern Covington	184-0715	<u>φ340,000</u>	331	02.30	Summer 2013	φ0,020.00		Al
	·····					Unfunded Mandate		ions
				1	Ai -	Aging Infrastructure	e	

. . . . <del>.</del> .

NKWD\_PSCDR2\_Q7\_081412 Case 2012-00072 Response to Q7 Witness: Bragg

Q7. Refer to Northern District's Petition, Exhibit G, and to Appendix B of the Commission's Order of November 21, 2007 in Case No. 2006-00398.

Q7a. (1). State whether Northern District is currently depreciating the Asset Group 309-0001-000, Assets 27-30, 32, and 31358 over a 49-year life.

(2). State whether the Commission established a depreciable life of 62.5 years for these assets in Case No. 2006-00398.

(3). If the current depreciable life that Northern District is using for these assets differs from the established in Case No. 2006-00398, state the reasons for the difference.

- Q7b. (1)In Groups 310-0001-000 and 310-0003-000, there are three backup generators listed with depreciable lives of 12, 20, and 25 years. Explain why the generators have differing depreciable lives.
- Q7c. (1). State whether Northern District is currently depreciating most of the assets in Groups 330-0001-000 and 330-0003-000 over a 29-year life.]

(2). State whether the Commission established a depreciable life or 45 years for these assets in Case No. 2006-00398.

(3). If the current depreciable life that Northern District is using for these assets differ from that were established in Case No. 2006-00398, state the reasons for the difference.

AQ7a(1): Yes, these assets were placed in service prior to 12/31/04 and were depreciated previously at 99 years as opposed to the 62.5 NARUC whole life. The District used the remaining life from Schedule B for 2.041% recovery thus a rounded life of 29 years was used to achieve this percentage.

AQ7a(2): Whole life in Appendix A is the NARUC 62.5 years. Any new supply main will be set at 62.5 years.

AQ7a(3): The District is following the remaining life in Schedule B.

AQ7b: Assets 7947 and 7948 have been changed to a life of 25 years. They were inadvertently entered with the incorrect useful life.

AQ7c(1): These are all assets in service prior to 12/31/04 that were depreciated at a longer life than the 45 years prescribed by NARUC rates. Appendix B was used for depreciation over remaining life at

3.476% rounded to a 29 year life. Asset 31433 placed in service in 2008 was set at the 45 year NARUC whole life.

AQ7c(2): Whole life 45 years, remaining life 3.476%.

AQ7c(3): All of these assets were placed in service prior to 12/31/04, so remaining life was applied to make up for the depreciation at a much lower rate in previous years due to the longer useful life.

## NKWD Northern Kentucky Water District 61-1311695 **Tax Depreciation Projection Report** FYE: 12/31/2012

Activity: Asset #: Description: Date In Service: Miscellaneous Unit 1 7948 Backup Generator - US27 12/31/10 Tax Salvage Value Tax ITC Тах Tax Tax Тах Cost Convention Amount Period Method 216,891.32 0.00 0.00 25.0 Straight Line Monthly

Fiscal Yr End	Bus Pct	Tax CY Sec 179 Expense	Tax CY Bonus Ded	Tax Depr Basis	Tax Depr Deduction	Tax End Depr
*Prior		0.00	0.00	216,891.32	10,844.57	10,844.57
12/31/2012	100.00	0.00	0.00	216,891.32	8,675.65	19,520.22
12/31/2012	100.00	0.00	0.00	216,891.32	8,675.65	28,195.87
12/31/2013	100.00	0.00	0.00	216,891.32	8,675.65	36,871.52
12/31/2015	100.00	0.00	0.00	216,891.32	8,675.65	45,547.17
12/31/2015	100.00	0.00	0.00	216,891.32	8,675.65	54,222.82
12/31/2017	100.00	0.00	0.00	216,891.32	8,675.65	62,898.47
12/31/2018	100.00	0.00	0.00	216,891.32		71,574.12
12/31/2018	100.00	0.00	0.00	216,891.32	8,675.65 8,675.65	80,249.77
12/31/2020	100.00		0.00			
		0.00		216,891.32	8,675.65	88,925.42
12/31/2021	100.00	0.00	0.00	216,891.32	8,675.65	97,601.07
12/31/2022	100.00	0.00	0.00	216,891.32	8,675.65	106,276.72
12/31/2023	100.00	0.00	0.00	216,891.32	8,675.65	114,952.37
12/31/2024	100.00	0.00	0.00	216,891.32	8,675.65	123,628.02
12/31/2025	100.00	0.00	0.00	216,891.32	8,675.65	132,303.67
12/31/2026	100.00	0.00	0.00	216,891.32	8,675.65	140,979.32
12/31/2027	100.00	0.00	0.00	216,891.32	8,675.65	149,654.97
12/31/2028	100.00	0.00	0.00	216,891.32	8,675.65	158,330.62
12/31/2029	100.00	0.00	0.00	216,891.32	8,675.65	167,006.27
12/31/2030	100.00	0.00	0.00	216,891.32	8,675.65	175,681.92
12/31/2031	100.00	0.00	0.00	216,891.32	8,675.65	184,357.57
12/31/2032	100.00	0.00	0.00	216,891.32	8,675.65	193,033.22
12/31/2033	100.00	0.00	0.00	216,891.32	8,675.65	201,708.87
12/31/2034	100.00	0.00	0.00	216,891.32	8,675.65	210,384.52
12/31/2035	100.00	0.00	0,00	216,891.32	6,506.80	216,891.32
		0.00	0.00		216,891.32	

\* Prior fiscal year end information is summarized because prior depreciation taken does not equal system computed amount.

# NKWD Northern Kentucky Water District 61-1311695 **Tax Depreciation Projection Report** FYE: 12/31/2012

Activity: Asset #: Description:

Date In Service:

Miscellaneous Unit 1 7947. Backup Generator ORPS 12/31/10

Tax	Tax Salvage	Tax ITC	Tax	Tax	Tax
Cost	Value	Amount	<u>Period</u>	Method	<u>Convention</u>
1,847,853.60	0.00	0.00	25.0	Straight Line	Monthly

	Fiscal Yr End	Bus Pct	Tax CY Sec <u>179 Expense</u>	Tax CY Bonus Ded	Tax Depr Basis	Tax Depr Deduction	Tax End Depr
	*Prior		0.00	0.00	1,847,853.60	123,190.24	123,190.24
	12/31/2012	100.00	0.00	0.00	1,847,853.60	73,914.14	197,104.38
	12/31/2012	100.00	0.00	0.00	1,847,853.60	73,914.14	271,018.52
	12/31/2014	100.00	0.00	0.00	1,847,853.60	73,914.14	344,932.66
	12/31/2015	100.00	0.00	0.00	1,847,853.60	73,914.14	418,846.80
	12/31/2016	100.00	0.00	0.00	1,847,853.60	73,914.14	492,760.94
	12/31/2017	100.00	0.00	0.00	1,847,853.60	73,914.14	566,675.08
	12/31/2018	100.00	0.00	0.00	1,847,853.60	73,914.14	640,589,22
•	12/31/2019	100.00	0.00	0.00	1,847,853.60	73,914.14	714,503.36
	12/31/2020	100.00	0.00	0.00	1,847,853.60	73,914.14	788,417.50
•	12/31/2021	100.00	0.00	0.00		73,914.14	862,331.64
	12/31/2022	100.00	0.00		1,847,853.60		
				0.00	1,847,853.60	73,914.14	936,245.78
	12/31/2023	100.00	0.00	0.00	1,847,853.60	73,914.14	1,010,159.92
	12/31/2024	100.00	0.00	0.00	1,847,853.60	73,914.14	1,084,074.06
	12/31/2025	100.00	0.00	0.00	1,847,853.60	73,914.14	1,157,988.20
	12/31/2026	100.00	0.00	0.00	1,847,853.60	73,914.14	1,231,902.34
	12/31/2027	100.00	0.00	0.00	1,847,853.60	73,914.14	1,305,816.48
	12/31/2028	100.00	0.00	0.00	1,847,853.60	73,914.14	1,379,730.62
	12/31/2029	100.00	0.00	0.00	1,847,853.60	73,914.14	1,453,644.76
	12/31/2030	100.00	0.00	0.00	1,847,853.60	73,914.14	1,527,558.90
	12/31/2031	100.00	0.00	0.00	1,847,853.60	73,914.14	1,601,473.04
	12/31/2032	100.00	0.00	0.00	1,847,853.60	73,914.14	1,675,387.18
	12/31/2033	100.00	0.00	0.00	1,847,853.60	73,914.14	1,749,301.32
	12/31/2034	100.00	0.00	0.00	1,847,853.60	73,914.14	1,823,215.46
	12/31/2035	100.00	0.00	0.00	1,847,853.60	24,638.14	1,847,853.60
			0.00	0.00		1,847,853.60	

\* Prior fiscal year end information is summarized because prior depreciation taken does not equal system computed amount.

NKWD\_PSCDR2\_Q8\_081412 Case 2012-00072 Response to Q8 Witness: Bragg

Q8. Refer to Northern District's Petition, Exhibit J, page 29. The 1985 General Bond Resolution (as amended November 17, 1987) requires Northern District's "net annual income and revenues, as adjusted, be equal to at least one and twenty hundredths (1.2) times the maximum debt service." Q8a. Using the guidelines of the 1985 General Bond Resolution as amended, calculate Northern District's debt service coverage in Year One and Year Two if Northern District is not granted its requested increases. Provide all workpapers and state all assumptions used in the calculation. Q8b. Provide a detailed calculation showing that, in Year One of Northern District's phase-in approach, its requested revenue requirement is in compliance with the 1985 General Bond Resolution as amended. Provide all workpapers and state all assumptions used in the calculation. Q8c. Provide a detailed calculation showing that, in Year Two of Northern District's phase-in approach, its requested revenue requirement is in compliance with the 1985 General Bond Resolution as amended. Provide all workpapers and state all assumptions used in the calculation. Q8c. Provide a detailed calculation showing that, in Year Two of Northern District's phase-in approach, its requested revenue requirement is in compliance with the 1985 General Bond Resolution as amended. Provide all workpapers and state all assumptions used in the calculation.

AQ8a: See attached schedule

AQ8b: See Attached Schedule

AQ8c: See Attached Schedule

## Support Q8a

	Year One	Year Two
Revenue As Adjusted	\$48,000,000.00	\$48,000,000.00
Less: Operating Expenses	<u>\$23,410,193.00</u>	<u>\$23,878,396.86</u>
Net Operating Income before debt service	\$24,589,807.00	\$24,121,603.14
Maximum Principal & Interest	\$20,661,038.00	\$20,661,038.00
Coverage Ratio	1.19	1.17

Assumptions:

O&M expenses escalate by 2% annually

## Support Q8b

	Year One
Revenue As Adjusted	\$49,661,184.00
Less: Operating Expenses	<u>\$23,410,193.00</u>
Net Operating Income before debt service	\$26,250,991.00
Maximum Principal & Interest	\$20,661,038.00
Coverage Ratio	1.27

Assumptions:

.

O&M expenses escalate by 2% annually Revenues increased by \$1,661,184 Year One

## Support Q8c

	Year Two
Revenue As Adjusted	\$51,322,368.00
Less: Operating Expenses	<u>\$23,878,397.00</u>
Net Operating Income before debt service	\$27,443,971.00
Maximum Principal & Interest	\$20,661,038.00
Coverage Ratio	1.33

Assumptions:

O&M expenses escalate by 2% annually Fully Implemented Revenue Increase

- Refer to Northern District's Petition, Exhibit N, "Summary of Revenue Requirements Test Year 2011," and Case No. 2010-00094, Northern District's Response to Commission Staff's Second Information Request, Item 5.
  - a. State whether the Operating Expenses used to calculate the Coverage Ratios in Item 5 include Depreciation Expense.
  - b. Debt Service Coverage ("DSC") included in the Revenue Requirement shown on Exhibit N is equal to 20 percent of the Debt Service Requirements. State whether Northern District is required to maintain a DSC of 20 percent. If yes, identify and provide a copy of the source of this requirement.
  - c. Table I compares Northern District's calculation of its Total Revenue Requirement as shown in Exhibit N and the same calculation after removing the DSC component. Also shown below is the calculation of the DSC ratios after removing Depreciation Expense. This method follows the approach that Northern District used in its Response to Item 5. A DSC ratio of 149 percent occurs when the DSC component is removed from the revenue requirement. This ratio exceeds the 120 percent requirement of Northern District's bond agreements. Explain why it is reasonable for Northern District to include DSC in the calculation of its revenue requirement. This explanation should also provide justification for the resulting 169 percent DSC ration.

## RESPONSE:

- a. No.
- b. Debt Service Coverage ("DSC") included in the Revenue Requirement is equal to 20 percent of the debt service requirements.
- c. The bond resolution requires income and revenues as adjusted to be 1.2 times the net income and revenues as adjusted. The debt service requirement for this calculation used a three year average where the possible bond issue from this case does not have a major impact for the first couple of years. A five year average presents a more stringent debt service requirement. The District also faces some challenges in the Operations and Maintenance expense area beginning in 2013. The carbon used in the Advanced Filtration process

(Granular Activated Carbon) will be on schedule to be replenished or replaced at a significant cost estimated at approximately \$2 million.

NKWD\_PSCDR2\_Q10\_081412 Case 2012-00072 Response to Q10 Witness: Buhrlage

Q10. Refer to Northern District's Response to Commission Staff's First Request for information, Item 11.

Q10a. For those positions that are listed as vacant, state the reason(s) why the position is vacant and whether Northern District intends to fill the positions.

Q10b. State the current status of Northern District's efforts to fill the vacant positions.

Q10c. State whether any of the costs associated with the former employees are included in the pro forma operating expenses. Explain

AQ10a: In reference to the list provided to Commission Staff's First Data Request for information, Item 11, the only vacant position is the Lab Tech, Dave Abdon, termination date 07/31/10.

AQ10b: As stated in the Commission Staff's First Request for Information, an advertisement for an upgraded position (Lab Analyst) was published on 05/27/12. Seven candidates were interviewed in June 2012. An additional four to six candidates will be interviewed in August, 2012. It is anticipated that an offer will be made by or before September 30, 2012.

A10c: The only costs included in the pro forma adjustments are those associated with positions that have been replaced.

NKWD\_DR2\_Q11\_081412 Case 2012-00072 Response to Q11 Witness: Bragg

Q11. At page 5 of his Pre-filed Testimony, Jack Bragg states that Northern District has "[r]educed operating costs from those approved in the District's 2010 rate case." List each cost that has been reduced and describe the cost saving measure that Northern District implemented to achieve that cost savings.

AQ11: The District has been very conscious of costs, being good stewards of the assets, and in general being very austere. The entire employee population understands that the performance of the District is contingent on everyone doing more with less. The area that has particularly been reviewed very carefully is the personnel area. Each time an employee separates from the District we engage in a discussion and analysis to determine if we need to replace that individual or do we have the capacity to complete the tasks with the personnel we have in place. As a result, many employees have taken on additional duties and have allowed us to reduce our employee numbers and the resulting costs. We have also been very frugal in our relations with vendors and suppliers to get the most out of the items and services we must acquire to operate the District. Attached is a schedule detailing the differences between the cost of service for the 2009 test year as compared to the 2011 test year.

Q	uestion 11 2012	00072		
		Costof	Cost of	
·	Account	Cost of Service 2009	Service 2011	Increase
Operations an Maintenance Expenses	Account	Service 2009	Service 2011	(Decrease
Operations an Maintenance Expenses				
Source of Supply				
Operations				
Purchased Power	615.1	\$760,271	\$687,382	(\$72,8
Contractual Services	635.1	\$2,405	\$4,214	\$1,8
General Expense	620.1	\$0	\$3,205	\$3,2
Total Operations		\$762,676	\$694,801	(\$67,8
Maintenance		<u> </u>		
Materials & Supplies	620.2	\$3,312	\$0	(\$3,3
Contractual Services	635.2	\$7,095	\$0	(\$7,0
Total Operations		\$10,407	\$0	(\$10,4
Total Source of Supply		\$773,083	\$694,801	(\$78,2
Water Treatment				
Operations				
Labor	601.3	\$1,243,463	\$1,070,252	(\$173,2
Labor-lab	601.3	\$433,779	\$415,972	(\$17,8
Purchased Power	615.3	\$201,253	\$208,998	\$7,7
Gas	616.3	\$126,539	\$102,432	(\$24,1
Chemicals	618.3	\$1,857,067	\$1,859,499	\$2,4
Materials and Supplies	620.3	\$199,637	\$216,398	\$16,7
Contractual Services engineering	631.3	\$16,380	\$0	(\$16,3
Contractual Services	633.3	\$1,397	\$2,138	\$7
Contractual Services Sludge	635.3	\$128,086	\$152,911	\$24,8
Contractual Services Laboratory	635.3	\$56,571	\$54,870	(\$1,7
Contractual Services Other	635.3	\$182,252	\$146,920	(\$35,3
Transportation Expense	650.3	\$48,568	\$55,054	\$6,4
Total Operations		\$4,494,992	\$4,285,444	(\$209,5
Maintenance				
Labor	601.4	\$756,822	\$650,400	(\$106,4
Materials and Supplies	620.4	\$191,117	\$183,170	(\$7,9
Contractual Services Other	635.4	\$304,397	\$209,127	(\$95,2
Transportation Expense	650.4	\$94	\$0	(\$
Total Maintenance		\$1,252,430	\$1,042,697	(\$209,7
Total Water Treatment		\$5,747,422	\$5,328,141	(\$419,2

Schedule Response to Data Request Two Question 11 2012-00072				
	Account	Service 2009	Service 2011	(Decrease)
Transmission and Distribution				
Operations				
Labor	601.5	\$813,921	\$981,548	\$167,627
Purchased Power	615.5	\$1,266,476	\$1,196,540	(\$69,936
Gas	616.5	\$3,373	\$3,849	\$476
Materails & Supplies	620.5	\$127,498	\$115,785	(\$11,713
Contractual Services Engineering	631.5	\$6,345	\$9,145	\$2,800
Contractual Services	633.5	\$19,921	\$12,263	(\$7,658
Contractual Services-Other	635.5	\$59,138	\$74,517	\$15,379
Transportation Expense	650.5	\$42,011	\$51,108	\$9,097
Total Operations		\$2,338,683	\$2,444,755	\$106,072
Maintenance				
Labor	601.6	\$657,015	\$810,901	\$153,886
Labor-Mains	601.6	\$1,450,899	\$1,290,292	(\$160,607
Labor-Services	601.6	\$242,983	\$190,700	(\$52,283)
Labor-Hydrants	601.6	\$74,017	\$76,390	\$2,373
Materials & Supplies Mains	620.6	\$524,742	\$433,780	(\$90,962
Materials & Supplies Services	620.6	\$294,899	\$309,217	\$14,318
Materials & Supplies Meters	620.6	\$317	\$833	\$516
Materials & Supplies Hydrants	620.6	\$86,168	\$90,402	\$4,234
Materials & Supplies	620.6	\$19,921	\$112,404	\$92,483
Contractual Services-Engineering	631.6	\$3,134	\$0	(\$3,134
Contractual Services-Other	635.6	\$365,828	\$356,373	(\$9,455
Water Tower Painting Write Off	635.6	\$370,176	\$283,480	(\$86,696
Contractual Services-Water Tower	635.6	\$1,829	\$850	(\$979
Contractual Services-Mains	635.6	\$306,867	\$418,174	\$111,307
Contractual Services-Services	635.6	\$114,547	\$81,685	(\$32,862
Rental	642.6	\$750	\$4,874	\$4,124
Transportation Expenses	650.6	\$269,589	\$394,816	\$125,227
Total Maintenance		\$4,783,681	\$4,855,171	\$71,490
Total Transmission and Distribution		\$7,122,364	\$7,299,926	\$177,562
				<u></u>

,

	estion 11 2012-	a Request Two 00072	·,	
		Cost of	Cost of	Increase
	Account	Service 2009	Service 2011	(Decrease)
Customer Accounting				
Labor Meter Reading	601.7	\$55,924	\$90,505	\$34,581
Labor Meter Meter Shop	601.7	\$190,954	\$244,425	\$53,471
Labor Meter Field Services	601.7	\$667,526	\$554,873	(\$112,653
Labor Account Services	601.7	\$715,179	\$561,700	(\$153,479
Labor Courier	601.7	\$31,837	\$32,829	\$992
Materials & Supplies	620.7	\$80,802	\$84,906	\$4,104
Postage	620.7	\$49,486	\$137,645	\$88,159
Contractual Services Account Services	633.7	\$2,508	\$1,796	(\$712
Legal Fees	633.7	\$45	\$0	(\$45
Contractual Services Meter Reading	635.7	\$3,162	\$16,103	\$12,941
Contractual Service Bill Print /Mailing	635.7	\$175,502	\$41,849	(\$133,653
Contractual Service Collections	635.7	\$11,167	\$41,881	\$30,714
Contractual Service Credit Card Processing	635.7	\$105,254	\$115,869	\$10,615
Contractual Service Lockbox Processing	635.7	\$33,424	\$43,834	\$10,410
Contractual Service Other	635.7	\$67,704	\$42,375	(\$25,329
Transportation Expense	650.7	\$90,893	\$103,346	\$12,453
Total Customer Accounting		\$2,281,367	\$2,113,936	(\$167,431
Administration & General				
Labor	601.8	\$1,134,186	\$1,038,234	(\$95,952
Employee Benefits	604.0	\$3,773,335	\$3,946,768	\$173,433
Utilities	615.8	\$161,417	\$136,355	(\$25,062
Materials & Supplies	620.8	\$171,817	\$79,882	(\$91,935
Contractual Services-Engineering	631.8	\$126,833	\$0	(\$126,833
Contractual Services-Accounting/Audit	632.8	\$28,255	\$23,125	(\$5,130
Legal Fees	633.8	\$142,184	\$95,566	(\$46,618
Contractual Fees	634.8	\$70,691	\$76,834	\$6,143
Contractual Fees-HR/Info Systems	635.8	\$200,547	\$188,185	(\$12,362
Contractual Systems	635.8	\$596,884	\$572,878	(\$24,006
Transportation Expense	650.8	\$6,971	\$8,216	\$1,245
Vehicle Insurance	656.0	\$34,280	\$32,754	(\$1,526
General Liability Insurance	657.0	\$250,390	\$330,833	\$80,443
Workers Comp Insurance	658.0	\$73,911	\$68,451	(\$5,460
Other Insurance	659.0	\$124,307	\$109,520	(\$14,787
Advertising Expense	660.0	\$19,969	\$15,913	(\$4,056
PSC Rate Case Expense	667.0	\$122,618	\$39,673	(\$82,945
Bad Debt Expense	670.0	\$649,060	\$506,851	(\$142,209
Miscellaneous Expense	675.0	\$203,290	\$72,555	(\$130,735
Total Administrative & General	070.0	\$7,890,945	\$7,342,593	(\$548,352
Total Operation & Maintenance Expense		\$23,815,181	\$22,779,397	(\$1,035,784

NKWD\_PSCDR2\_Q12\_081412 Case 2012-00072 Response to Q12 Witness: Harrison/Bragg

Q12. On page 8 of his Direct Testimony, Richard Harrison provides a breakdown of the construction projects from the five year construction program that was provided in Case No. 2010-00094. Using the categories that Mr. Harrison provided in his testimony, categorize each project listed in Exhibit O as "Mandated and Unfunded EPA Regulations," "Aging Infrastructure," or "Distribution System Deficiencies."

A12. Response attached

	PSC	1								1	
Domo	Ref.		PROJECT	Previous	Funding thru	WMR_	Total Cost 2012	FUNDING	Certificate of Need	Project	Dreiget Statue
Page #	No.		FROJECT	Funding	SRF Loan	Breakdown	Rate Case	FUNDING	Certificate of Need	Category	Project Status
#	INO.	194 0447	FTTP Post -Filtration GAC - Advanced Treatment Construction Year 2010	£0.707.000			644 000 000	DAN ORA	0040 00000	1.15.4	
1	111	104-0447	FTTP Post -Filtration GAC - SRF Loan - Number 4	\$2,767,000	<b>00 000 000</b>		\$11,233,000		2010-00038	UM	Under Construction
'	111				\$8,000,000			SRF Loan	2010-00038	UM	Under Construction
2	136	194 0457	FTTP Post -Filtration GAC - SRF Loan - Number 5 TMTP Adv. Treatment and Sedimentation Basin Repair - Add. Engineerin	64 000 000	\$8,000,000		<b>6500.000</b>	SRF Loan	2010-00038	UM	Under Construction
3	58b		AA Highway from E. Alexandria Pike to Enzweiller Road (PH 4b)	\$1,833,000				BAN 2011 BAN 2011		UM	Project on hold
4	 77a		Ky. 547 (Main Street) from U.S. 27 to Riley Road (Phase 3) - Unfunded						Ord. Course of Bus.	DD	Complete
5	77b							BAN 2011	Ord. Course of Bus.	DD	Complete
	79b		Ky. 547, (Riley Rd) from Main St. to AA Hwy./Nelson Rd (Ph. 5) Unfunded Dudley Discharge Redundancy Imp. Ph. 2 - 36" Interconnect					BAN 2011			Bid Fall 2012
6	790							BAN 2011	2010-00351	DD	Complete
	790	104-0070	Dudley Discharge Redundancy Imp. Ph. 3 - Centerview Interconnect					BAN 2011	2010-00351	DD	Complete
		184-0640	Year 2010 Water Main Replacement Program			0000 000	\$3,500,000			Al	
		184-0703	Observatory & Overlook, Newport			\$330,000		BAN 2011	Ord. Course of Bus.	AI	Complete
			Route 8, Silvergrove			\$972,000		BAN 2011	Ord. Course of Bus.	AI	Under Design
		184-0693	Dixie Highway/W. Pike Street (Grays Peak)			\$110,000		BAN 2011		AI	Complete
7	124	184-0699	Ft. Wright 2010 WMR			0000 000		BAN 2011	Ord. Course of Bus.	AI	Under Construction
			Cumberland, Crittendon, Basswood			\$360,000		BAN 2011	Ord. Course of Bus.	Al	Under Construction
			Henry Clay, Fayette, Highland, Ridgemont			\$665,000		BAN 2011		Al	Under Construction
		104 0000	E. Henry Clay and Christine Ct.			\$210,000		BAN 2011	Ord. Course of Bus.	AI	Under Construction
		184-0692	Walnut & Lindsey Street, Dayton			\$310,000		BAN 2011		Al	Complete
		184-0695	Liberty & Hamlet Streets, Newport			\$350,000		BAN 2011		AI	Complete
			Year 2010 Coordinated Roadway Imp./Water Main Replacement				\$2,500,000	BAN 2011	Ord. Course of Bus.	Al	
		184-0683	Sterling Avenue, Ft. Thomas			\$110,000		BAN 2011	Ord. Course of Bus.	Al	Complete
		184-0685	Arbor Court, Independence			\$160,000		BAN 2011	Ord. Course of Bus.	Al	Complete
		184-0701	Pleasant Ridge Ave., Ft. Mitchell			\$130,000		BAN 2011	Ord. Course of Bus.	Al	Under Design
		184-0687	Meadow Lane, Alexandia			\$85,000		BAN 2011		AI	Complete
		184-0689	Silver Ave. Ft. Mitchell			\$135,000		BAN 2011	Ord. Course of Bus.	Al	Complete
		184-0686	Geisen Avenue, Lakeside Park			\$77,000		BAN 2011	Ord. Course of Bus.	Al	Complete
		184-0694	Melbourne Ave., Melbourne			\$75,000		BAN 2011	Ord. Course of Bus.	AI	Complete
		184-0688	East Walnut Ave., Southgate			\$62,450		BAN 2011	Ord. Course of Bus.	Al	Complete
		184-0690	Rose Terrace, Crestview Hills			\$5,330		BAN 2011	Ord. Course of Bus.	Al	Complete
8	130	184-0696	Burnet Ridge, Ft. Thomas			\$115,000		BAN 2011	Ord. Course of Bus.	AI	Complete
		184-0698	East Second St., Silvergrove			\$75,947		BAN 2011	Ord. Course of Bus.	Al	Complete
		184-0702	Dudley Road Reconstruction (Winding Trails - Madision Pike)			\$488,730		BAN 2011	Ord. Course of Bus.	AI	Under Design
		184-0704	Catalpa & Chestnut, Independence			\$200,000		BAN 2011	Ord. Course of Bus.	AI	Complete
		184-0705	Audubon Road/Park Drive Interconnect Project			\$35,217		BAN 2011	Ord. Course of Bus.	AI	Complete
		184-0706	Eastern Ave Elsmere			\$95,000		BAN 2011	Ord. Course of Bus.	AI	Complete
		184-0707	Overlook Drive - Ft. Thomas			\$96,282		BAN 2011	Ord. Course of Bus.	Al	Complete
		184-0708	Central Row - Elsmere			\$19,615		BAN 2011	Ord. Course of Bus.	Al	Complete
		184-0709	Buckner/Capitol - Elsmere			\$170,000		BAN 2011	Ord. Course of Bus.	AI	Complete
		184-0710	Flintlock Lane - Independence			\$95,000		BAN 2011	Ord. Course of Bus.	AI	Complete
		184-0713	Herman Street - Covington			\$300,000	······································	BAN 2011	Ord. Course of Bus.	Al	Complete
	199	184-0711	Lincoln Ave Melbourne PLC Replacement for TMTP Filters (new project)			\$75,000	<b>\$050,000</b>	BAN 2011			Complete
9	199	184-0463					\$250,000		Ord. Course of Bus.		Under Construction
10	146	494 0764	Year 2011 Water Main Replacement Program			#04 C 47	\$400,000	BAN 2011	Ord. Course of Bus.	AI	Hadaa Caasta utikaa
10	140	184-0714 184-0716	Alexandria Street Project - engineering only			\$21,945 \$235,000		BAN 2011	Ord. Course of Bus.		Under Construction
			Deverill Street - Ludlow			\$235,000	PD 500 000	BAN 2011	Ord. Course of Bus.		Under Design
11	148		Year 2011 Coordinated Roadway Imp./Water Main Replacement			#00.000	\$2,500,000		Ord. Course of Bus.	AI	Under Design
''	140	184-0712	Summit Drive WMR Project - Fort Mitchell Latonia & West Southern Ave - Covington			\$82,000		BAN 2011	Ord. Course of Bus.	Al	Under Design
		184-0/15				\$345,000		BAN 2011	Ord. Course of Bus.		Under Design
			Totals for BAN 2011	SA 600 000	\$16 000 000		\$24.913.500				

Totals for BAN 2011 \$4,600,000 \$16,000,000

\$24,913,500

Rate Case Amount

\$40,913,500

\$27,733,000 UM - Unfunded Mandates/Regulations

AI - Aging Infrastructure DD - Distribution Deficiencies

\$9,150,000 <u>\$4,030,500</u> \$40,913,500

NKWD\_PSCDR2\_Q13\_081412 Case 2012-00072 Response to Q13 Witness: Bragg

Q13. Refer to Northern District's Petition, Exhibit C, page 28. Northern District reports in Account 631, Contractual Services – Engineering, a balance of \$120,906. List each expenditure included in this expense account and provide a detailed description of that expenditure and all invoices related to that expenditure.

A13. Requested information attached.

Question	13 Support				
Data Request 2 Case 2012-00072					
Exhibit C		······			
Contractual Services-Engineering	633	\$120,906			
General Ledger Detail	-	· · · · · · · · · · · · · · · · · · ·			
Contractual Service Engineering	631-5000-030	\$9,145			
Legal Services FTTP	633-3000-001	\$2,138			
Contractual Legal-Engineering	633-5000-030	\$12,263			
Contractual Legal-Customer Service	633-7000-050	\$1,795			
Contractual Legal-Ops	633-8000-078	\$3,675			
Contractual Services Legal	633-8000-079	\$91,890			
Total		\$120,906			

		Question 13 Support Data Request 2 Case 2012-			
	631-5000-030				
	······································		-	Invoice	
Trans. Date	Reference/Description	Vendor	Amount	Number	Invoice Reference
01/04/11	Recording Easements	Kenton County Clerk	\$13.00	voucher request	See Attached
	Recording Easements	Kenton County Clerk	\$26.00	voucher request	See Attached
02/21/11	Consulting Services	Viox & Viox	\$895.00	11-47	See Attached
04/28/11	Locating Services	Blood Hound Services	\$270.00	24156	See Attached
05/01/11	Consulting Services	Thelen & Associates	\$754.51	70440	See Attached
05/31/11	Recording Easements	Kenton County Clerk	\$72.00	voucher request	See Attached
05/31/11	Recording Easements	Kenton County Clerk	\$46.00		
06/14/11	void transaction	Kenton County Clerk	(\$46.00)		
06/14/11	Recording Easements	Kenton County Clerk	\$23.00	voucher request	See Attached
06/17/11	Recording Easements	Kenton County Clerk	\$23.00	voucher request	See Attached
07/29/11	Copies of Deeds	Campbell County Clerk	\$1.25	voucher request	See Attached
08/15/11	Recording Easements	Campbell County Clerk	\$115.00	visa statement	See Attached
09/16/11	Consulting Services	Viox & Viox	\$5,080.00	11-340	See Attached
11/15/11	Recording Easements	Kenton County Clerk	\$52.00	voucher request	See Attached
11/30/11	Copies of Deeds	Campbell County Clerk	\$2.25	voucher request	See Attached
11/30/11	Recording Easements	Campbell County Clerk	\$94.00	visa statement	See Attached
12/27/11	Recording Spider Lines	Campbell County Clerk	\$44.00	visa statement	See Attached
12/30/11	Consulting Services	Thelen & Associates	\$1,679.70	71116	See Attached
		Total	\$9,144.71		

NKWSD/VR-006	NORTHERN KENTUCKY V	VATER SERVICE DIS	
	Voucher County Clerk Madison Pike	REQUEST	REC'D JAN 05 REC'D DATE January 4, 2011
CITY _ Indepen	dence STATEKy	ZIP	AMOUNT
	Charges for recording paseme "Rease give check to stave procrim		# 13.00
DISTRIBUTION :	5	0 0 0	== ₱  3,00
ACCOUNT 63-50	000-D30 AMT. # 13.00	TOTAL	<u> </u>
ACCOUNT	AMT	גם	ATE PD
ACCOUNT	AMT	CI	(, NO
ACCOUNT	AMT	- V(	
ACCOUNT	AMT	APPROVED BY	2 2 Aller

ENTD JAN 0 7 ENT'D

**VOUCHER** # VENDOR # AMT ACCT # AMT ACCT# AWT ACCT ACCT#\_\_\_\_\_AMT P.O. MATCHED TO INVOICE VOICE 04994 RR MATCHED TO IN PE-CALCIII, ATE INVENCE PAID JAN 07 PAID

NKWSD/VR-006 NO	RTHE <u>RN K</u> ENTUCKY	WATER SERVICE DIST	
NAME _ Kenton County (	lerk	ER REQUEST	REC'D JAN 05 REC'D DATE <u>January 4, 2011</u>
STREET 303 Court 54	reet		
CITY Lowington	STATE	ZIP _4[0]1	AMOUNT
DESCRIPTION <u>Charge</u>	STATE Ky . & for recording of	easements.	#26,00
Rense A	ive check to Stave Br	ering in maineering Dep	te."
DISTRIBUTION :	1		
ACCOUNT <u>63-5000-030</u>	AMT. <u>#26.00</u>	TOTAL	$\nabla \partial (\partial ($
ACCOUNT	AMT		
ACCOUNT	AMT	<b>CK.</b>	NO.
ACCOUNT	AMT.	vor	B
ACCOUNT	АМТ.	APPROVED BY:	Jan Mitter
	<del>مەر</del> بىر		

ENTD, JAN 0 7 ENT'D	
VENDOR # CAN OB VOUCHER #	
ACCT # AMT	
ACCT# 1 AMA AS AMT	
ACCT # 131 500 100 ANT alertu	
ACCT # AMT	
P.O. MATCHED TO INVOICE	
RR MATCHED TO INVOICE	J
RE-CALCULATE INVOLCE	0114995
	NUM
	W 0. 1

PAID JAN 0 7 PAID

$d^{(2)} \rightarrow 1^{(2)}$					at en tre		
	Л	V			Invoice		
VIOX&	/ <u> </u>	JA		DATE	INVOICE #		
Civil Engineers, Surveyors, and La 466 Erlanger Road • Erlanger, Ke	-			2/21/2011	11-47		
Ph (859) 727-3293 • Fax (859) 727-845	52 • www.	vioxinc.com					
DILL 10       February 1, 2         NORTHERN KY WATER DISTRICT       Finance charg         P.O. BOX 18640       Charges will 1         2835 CRESCENT SPRINGS       date on the in				erdue invoices created after ary 1, 2007 will be subject to e charges of 1 1/2% per month. es will begin to incur 45 days from the			
ATTN: JOHN SCHEBEN		MasterCard	and Visa for yo r office to pay to	our convenier	1ce.		
L	Vio	ox Code 1	Viox Code		TERMS		
· · · · · · · · · · · · · · · · · · ·					Net 30		
DESCRIPTION			HOURS	RATE	AMOUNT		
ENIOR ENGINEER, PRINCIPAL ESIGNER, NON P.E. LERICAL		EIVED	- 2	130.00	260.00		
En (021-500,020	NGINEER	8 2011 ING DEPT. VENDOI ACCT # ACCT # ACCT #	# / j 0.00. 1031.57110.03	85.00 40.00 AR 0 1 voucher Amt Amt Amt Amt Oice Oice	595.00 40.00 2011 # # # #		
En 1031-500,030	S S S S S S S S S S S S S S S S S S S	8 2011 ING DEPT. VENDON ACCT # ACCT # ACCT # P.O. MA RR MA RE-CAL	1 ENT'D M # / 0.00	40.00 AR 0 1 2 / voucher amt / amt	595.00 40.00 2011		

l

£.

		1 21	d Hound, Inc.		În	voice
			ace Utility Engineering tricks Place, Suite B	D	ate	Invoice #
			nsburg, IN 46112	4/28	8/2011	24156
-			88-858-9830	<u> </u>	Du	e Date
Г	Bill To		7		5/2	8/2011
	Vorthern Kentucky Wat 835 Crescent Springs I				512	
E	Arlanger, <del>KY</del> -41018 Attn: Jeff Schuchter			P.O. #	/ JOB #	
Serviced	ltom				Data	
Serviced	Item	3485 Valley Plaza Pkwy.,	Description	Qty	Rate	Amount
4/28/2011	Tier 3-CIN		(EM locating, GPR) (hourly rate, 1 hr	min) 1.5	180.00	270.00
		a weak signal back to Val 14'-7" closer to the valves signal across the road. I it starting were the EM equi the front of the property. settings trying to get a good Knowing my approximate what I believe were good hooked to the hydrant on the main up the east side of the had me mark several depti was all they needed and I. was only asked to hook to mentioned. NFD MA Vender Number: Approval: Dete: SAAN Acct $#: (631-50)$ Amount: # 2-70,	- Other (FNDO) ACCT # ACCT # 200-030 ACCT # 00 to be paid ACCT # P.O. MA	eiver were not get a g passes bg east across to 24' the results. y marked urren then I ted a 20" s one and he said that o note that I r lines R # J/O D/ BJ 5/// J/J BJ 5/// J/J ATCHED TO INV	VOUCH AMT AMT AMT	PLEI
	Terms	1.5 % monthly Service cha	rea after 20 days FRMA			\$270.00
	Net 30			yments/Credit		\$0.00
L		1	Ba	alance Due	(	\$270.00

BLOOD HOUND, INC. strives to provide quality and accurate locating services to all of its custofields, but dif A V O O 2011 to the nature of privately owned underground facilities, BLOOD HOUND, INC. will not be held liable for any damaged facilities. All customers are advised that they are required to follow their state's One-Call-Law before beginning excavation! BLOOD HOUND, INC will not guarantee the longevity of utility markings, due to activities on site that may destroy, or otherwise alter, the markings that were placed on the ground by BLOOD HOUND, INC. If the marks have been altered or destroyed, it is advised that the customer contact BLOOD HOUND, INC for remarkings.

If the customer fails to pay the balance in full by the due date, the customer shall be obligated to pay reasonable interest, and shall be responsible for all collection agency fees, attorney fees, court costs, and any other collection costs that BLOOD HOUND, INC. incurs. TAX ID # 36-4496838



<u>Offices</u> Erlanger, Kentucky Lexington, Kentucky Cincinnati, Ohio Dayton, Ohio

# INVOICE

CLIENT	Northern KY Water District 2835 Crescent Springs Rd.	INVOICE NO	70440
	P.O. Box 18640 Erlanger, KY 41018-0640	DATE	05/01/11
	Attn: Mr. John Scheben	CLIENT ORDER NO	)
PROJECT	Consulting Services Tecumseh Lane Water Main	OUR ORDER NO	2974-110270
	Kenton County, KY	TERMS	Net 30 days

#### Invoice Period 04/19/11 to 05/01/11

. 5

. w.

ITEM	QUANTITY	DESCRIPTION		UNIT PRICE	UNIT	EXTENSION
256 287	5.25 1.75	Principal Reg. Professional Geotechr Services of Stenographer/Word Proces	-	\$130.00 \$32.75	Hour Hour	\$682.50 \$57.31
	21	ENTO MAY 19 2011	Total Engineering	\$.70	Mile	\$739.81 \$14.70
		to M	Invoice Total	<b>\$</b> .70	MIIC	\$754.51
		T #AMT T #AMT T #AMT T #AMT MATCHED TO INVOICE ATCHED TO INVOICE ATCHED TO INVOICE MAY :	Thank You <b>EIVED</b> <b>1 6</b> 2011 RING DEPT. Under Hundler Date 5 (B) Apple of a f Apple of a f A	THE OP DR Seven H: 631-500 H: 631-500 H: 631-500 H: 631-500		www.

NKWSD/VR-006	NORTHERN KENTUCKY W	ATER SERVICE DISTRICT	et and a second and a
NAME <u>Kentow Cou</u> STREET <u>547</u> 2	nty Clerk	REQUEST	5/31/2011
CITY Independen	rce STATE Ky. Charages for recording of e		<b>AMOUNT</b> # 7,2.00
DISTRIBUTION :	"Please give check to Steve 030 AMT. # 72.00	Brouring " TOTAL	# 72.00
ACCOUNT	амтамтамтамтамт.	(du 33) DATE PD. CK. NO	
ACCOUNT	AMT	VOU. NO. APPROVED BY:	Le Soluten

ento JUN 01 2011	
VENDOR # LIADS VOUCHER #	
ACCT #AMTAMTA	
ACCT # AMT ACCT # AMT P.O. MATCHED TO INVOICE	
RE-CALCULATE INVOICE	1
	<b> </b>
PAID JUN 0 9 2011	

.

NKWSD/VR-006	NORTHERN KENTUCKY	WATER SERVICE DISTR	
NAME <u>Kentow</u> C STREET <u>5472</u>	minty Clerk	R REQUEST	DATE <u>6/14/11</u>
CITY Undepend	ense STATE Charges for recording		<b>AMOUNT</b> # 23,00
	il Da	· · · · · · · · · · · · · · · · · · ·	
distribution : $\frac{1}{(\beta_1^2)-500}$	" <u>Please give where to S</u> -030 AMT. <u># 23,00</u>	TOTAL	\$23,00
ACCOUNT	AMT		PD
ACCOUNT	AMT	CK. 1 VOU.	NO
	AMT	APPROVED BY:	Jan Ethelen

ENT'D JUN 1 6 2011
Darpho Jul
VENDOR # ////// VOUCHER #
ACCT # AMT
ACCT # Laborat 44 AMT - 32 Am
ACCT # 13/3/11/00/AMT 32.00
ACCT # AMIT
P.O. MATCHED TO INVOICE
RR MATCHED TO INVOICE
RE-CALCULATE INVOICE

PAID JUN 1 7 2011 CALL 066672

NKWSD/VR-006	NORTHERN KENTL	ICKY WATER SER	VICE DISTRICT	······································
11-4-10	V	OUCHER REQUEST		
NAME Kenton Con			DATE	5/31/2011
STREET 303 Court	Street			
CITY Covington	STATE	Ky ZIP	41011	AMOUNT
DESCRIPTION(	Charges for recordin	of experiments.		# 46.00
	) V	0 0		- <u>12 AD</u>
				20,00
	"Plense give check to	Star Broering "	1	
DISTRIBUTION :	0			
ACCOUNT <u>631-500</u>	030 AMT. #46.0	D TO	<b>TAL</b>	23,00
ACCOUNT	AMT		DATE PD	<i></i>
ACCOUNT	AMT	4	(AB) CK. NO	
ACCOUNT	AMT	الفي يارين. مانية	VOU. NO	
ACCOUNT	AMT	AP	PPROVED BY:	. Sebelen

## ENT'D JUN 1 6 2011

ENTO JUN **VOUCHER**# VENDOR # ACCT # ACCT # ACCT # AMT amt 23.00 MT ACCT # \_\_\_\_\_\_AMT P.O. MATCHED TO INVOICE VOICE **RR MATCHED RE-CALCULATE INVOICE** PAID JUN 0 3 2011 PAID JUN 17 """ CASE 066673

# Northern Kentucky Water District Petty Cash Report - Erlanger Office Vendor # PCM-002

Jul-11         ENT® AU3 6 1 2011           Cash Base         \$233.00	
Cash Base \$233.00 VENDOR # VOUCHER #	
Cash on Hand \$90.99 ACCT #AMTAMTA	
ACCT# ANT 19200	
TOTAL REIMBURSEMENT \$142.01 ACCT #AWTRECD JUL	<b>29</b> 2011
ACCT # // AMT	
Breakdown of Expenses: receipts attached) P.O. MATCHED TO INVOICE	
RR MATCHED TO INVOICE	
Account Number Amount RE-CALCULATE INVOICE	Total
650-700-050-180 Chris Lawson - Reimbursement for Vehicle Gas - Visalia Mkt.	
450 - 102 1050 \$52.76 doesn't accept VISA	
TOTAL650-709-050-130	\$52.76
631-5000-030 \$1.25 Greg Napier - Copies of Deeds@ Campbell Co. Courthouse	
TOTAL 631-5000-030	\$1.25
604-5500-030 \$20.00 Kyle Ryan & Jeff Schuchter - KSPE Monthly Mtg. at SD1	
604-5500-030	
\$10.00 Amy Kramer - Parking at Univ. of Cinti. For UC/EPA Seminar	
604-5500-030 Richard Harrison - Parking - NKY Chamber Congress Project	
\$3.00 Press Conference	
604-5500-030 \$6.00 Debbie Kircher - Parking at AWWA Conference	
604-5500-030 \$10.00 Amy Kramer - Parking - 2011 KY/TN WPC	
TOTAL 604-5500-030	\$49.00
604-6500-031 \$6.00 Rocky Hensley - Parking at AWWA Conference	
604-6500-031 \$12.00 Willy Mueller - Parking - 2011 KY/TN WPC	
604-6500-031 \$6.00 Bill McGrath - Parking - 2011 KY/TN WPC	
604-6500-031 \$12.00 Don Gibson - Parking - 2011 KY/TN WPC	
TOTAL 604-6500-031	\$36.00
650-8000-074 \$3.00 Tracy Hehman - Parking - 2011 KY/TN WPC	
650-8000-074	\$3.00
TOTAL REIMBURSEMENT	<u>\$142.01</u>

2

Submitted by: Colleen Medert Date: July 29, 2011

PAID AUG 0 2 2011

V067103

PETTY CASH 25 To. FOR. NAMON (Qb) ( M CHARGE TO ACCOUNT \_631-5000-030 Delibic Kircher SIGNED L .... Universal 03009 1201 7/19. DATE .

47 15-7	300-0002-3608		\$0.00	\$115.00	\$0.00		\$115.00
Post Date	Trans Date	Reference Number	Transaction	Description		VCN	Amount
08-14 06-15	06-13 06-13	24275391184900015019957 24275391165061164010559		OUNTY CLERK #3 NE OUNTY CLERKS #4 N			23.00 92.00
				······································			

.

ı

	NZ			Invoice
VIOX&VIC	入		DATE	INVOICE #
Civil Engineers, Surveyors, and Landscape / 466 Erlanger Road • Erlanger, Kentucky 410			9/16/201	1 11-340
Ph (859) 727-3293 • Fax (859) 727-8452 • www.vl BILL TO NORTHERN KY WATER DISTRICT P.O. BOX 18640 2835 CRESCENT SPRINGS RD. ERLANGER, KY 41018-0640 ATTN: JOHN SCHEBEN, JR.	REC SEP	CEIVED 292011 ERING DEPT.		Find us on Facebook
	[	Viox Cod	e	TERMS
	[			Net 30
DESCRIPTION		HOURS	RATE	AMOUNT
Kenton and Campbell County, including: WORK ORDER NO. 9 (AS PROPOSAL STATES FROM AUG 2011) PROJECTS INCLUDE: * RECONNAISSANCE SERVICES * PLANS TO SCALE TO SKETCH PRELIMINARY DESIGN ESTIMATE * PREPARE ESTIMATES * PREPARE ESTIMATES WINDOW W	FOR ENTD vendor acct # acct # acct #	TCHED TO IN ICHED TO IN ICHED TO IN CULATE INV PAID OC	VOUCHE AMT AMT AWT AMT VOICE VOICE	) 510.00 ) 3,625.00
Late Fees of 1 1/2 % per month will be added to the balance of unpaid invoic incur 45 days after date on invoice. For your convenience we accept Visa a Call (859)727-3293 today to make your payment by credit car	es. Fees begin nd Mastercard.			\$5,080.00

salla e

Thank you for your business! We appreciate prompt payments.

NKWSD/VR-00	6

## NORTHERN KENTLICKY WATER SERVICE DISTRICT

	Vou	CHER REQUEST		Gase-AccountsD
NAME Kenton County (			DATE	11-15-2011
STREET <u>5472 Modison</u>	n fike			
CITY Independence	STATE	ZIP <u>41051</u>		AMOUNT
CITY <u>Independence</u> DESCRIPTION	ps for recording of	various easements.		# 52.00
	<i></i>			
				·
<u> </u>	re give check to Stev	e Broering in Engineerin	¥	
DISTRIBUTION :	0	U U TOTAL	U	#52.00
ACCOUNT <u>(63(-500)-030</u>				
	AMT			
			VOU. NO.	<u></u>
ACCOUNT	_ AMT			- Sha
	- ****	F4110012	<u> </u>	
			лана Истори	
	en e		1.	s).
		BUTIN MALI	പ ക എലെക	
		VENDOR # LAN VOUC	162011	
		ACCT #AMT		- -
		ACCT # 3/ 5/ 03 AMT	<u>-52.10</u>	— — —
		ACCT #AMT P.O. MATCHED TO INVOICE	M	<del>4</del> —
		RR MATCHED TO INVOICE RE-CALCULATE INVOICE		<del></del>
			# 9A11	
		PAID NOV 1	(	
		V 06826	0	

## Northern Kentucky Water District Petty Cash Report - Erlanger Office Vendor # PCM-002 Nov-11

Cash Base Cash on Hand	\$233.00 \$208.75

TOTAL REIMBURSEMENT

Breakdown of Expenses: receipts attached)

Account Number	Amount		Total
604-5500-030	\$20.00	Kyle Ryan & Jeff Schuchter - Nov. NKSPE Monthly Mtg.	
TOTAL 604-5500-030			\$20.00
604-8700-072	\$2.00		
TOTAL 604-8700-072			\$2.00
631-5000-030	\$2.25		
TOTAL 631-5000-030			\$2.25
	ENI		
TOTAL XXX-XXXX-XXX			\$0.00
TOTAL REIMBURSEMENT			<u>\$24.25</u>

<u>\$24.25</u>

Submitted by: Colleen Medert Date: November 30, 2011

ACCT ACCT# D TO INVOICE FR MATCHED TO INVOICE SE-CALCULATE INVOICE

PAID DEC 0 2 2011 V 0 684/4

	FOR Copies OF Property DEFOS	
	FOR RECORDing SpiDER Lines on 11/28/11.	
	(Reinbursing Steve Broering for out of -pocket	
<b></b>	CHARGE TO ACCOUNT 631-5000-030	
	DATE (1/30/11 Driversal 03009	
	DATE ((/30/1/ 03009	

AMY I XXXX	KRAMER XXXX-XXXX-289	7	CREDITS \$0.00	PURCHASES \$94.00	CASH ADV \$0.00	TOTAL ACT	VITY 84.00
Post Date	Trans Date	Reference Number	Transactio	n Description	······	VCN	Amount
 11-22 11-22		24275391325900015629058 24275391325900011800018		COUNTY CLERK #3 8 COUNTY CLERKS #4			23.00 71.00

.

.

			XXX XXXX 1436	·		
	CRE		75,000.00	CASH ADVANCE BALANCE	.00	
	8	RENT BALANCE	5,468.15	MINIMUM PAYMENT DUE	5,468.15	
		LABLE CREDIT	69,531.85	PAYMENT DUE DATE	01-21-12	
	0 - 000848					
	24783610					
				· · ·		
		C(C	R RORATE ACCOUNT	АСТІЧТУ		
	ERN KY WAT	TER SERVICE DIST	RPORATE ACCOUNT	TOTAL CORPORATE ACTIN \$1,217.61		
XXX-X		TER SERVICE DIST	RPORATE ACCOUNT	TOTAL CORPORATE ACTI		
XXX-X ost ate	XXX-XXX-	TER SERVICE DIST 1436		TOTAL CORPORATE ACTI	8 CR	
XXX-X ost ate	XXX-XXX- Trans Date	IFER SERVICE DIST 1438 Reference Number 7432895135000000000810	Transaction Description	TOTAL CORPORATE ACTI \$1,217.6	3 CR Amount	
ost ate	XXX-XXX- Trans Date	IFER SERVICE DIST 1438 Reference Number 7432895135000000000810	Transaction Description PAYMENT RECEIVED - THANK YOU	TOTAL CORPORATE ACTI \$1,217.6	3 CR Amount	
XXX-X ost ate 2-16 1	XXX-XXX- Trans Date	TER SERVICE DIST 1438 Reference Number 7432895135000000000810 INDI	Transaction Description PAYMENT RECEIVED - THANK YOU	TOTAL CORPORATE ACTI \$1,217.61 R ACTIVITY CASH ADV TOTAL ACTIV	3° CR Amount 1,217.68 PY	
OHN SC	(XXX-XXXX- Trans Date 12-18 CHEBEN	TER SERVICE DIST 1438 Reference Number 7432895135000000000810 INDI	Transaction Description PAYMENT RECEIVED - THANK YOU VIDUAL CARDHOLDE EDITS PURCHASES	TOTAL CORPORATE ACTI \$1,217.61 R ACTIVITY CASH ADV TOTAL ACTIV	3°CR Amount 1,217.68 PY	

Ż	1.		and the same and the				
		- Smarthank					mittance Copy Page 1 of 1
		LEIVASSOCIATES, IN	·			www.t	thelenassoc.com
	Ś	Geotechnical • Testing Engine • 1398 Cox Avenue, Erlanger, Kentucky	eers y 41018-1002 / 859-746-9400 / Fax 859-74	16-9408	·	Lex C	<u>Offices</u> anger, Kentucky ington, Kentucky incinnati, Ohio Dayton, Ohio
			INVOICE				
CL	lent	N. KY Water District P. O. Box 18640 Erlanger, KY 41018-0640		OICE NO	71116 08/21		
		Attn: Mr. Richard Harris	••	ENT ORDER N			
PF	OJECT	Consulting Services		R ORDER NO	2282-	010777	
		Slope Mon., Tay.Mill Trea Taylor Mill, KY	D SEP 2 2 2011	RMS	Net 3	0 days	i
			$C \lambda \zeta \zeta$	ce Peri	od 03/	09/09	to 08/21/11
ITEM	QUANT	ITY DESC	CRIPTION		NIT PRICE		EXTENSION
213 256 258	1 8.75 5.25	Slope Inclinometer Rental Principal Reg. Professional Services of Senior Technic	-		\$160.00 \$140.00 \$50.00	Day Hour Hour	\$160.00 \$1,225.00 \$262.50
	46	Mileage Th <u>Elef</u> - 2 von AMT TH TOT DISTOCIANT TH TOT DISTOCIANT TH B31-5000-03 GMT MATCHED TO INVOICE MATCHED TO INVOICE MATCHED TO INVOICE Nendor Number: THE I Approval: MA Dete: 9/15/201 Acct #: 184-0457 BAN 2011 Amount = #1, 679.70 \$	$     \mathbf{T} = \frac{1}{1679, 70} = \text{Total} \\     \mathbf{T} = \frac{1}{160000000000000000000000000000000000$	ring uch C	\$.70	Mile	\$1,647.50 \$32.20 \$1,679.70

			P	K
				8358 9/201
	Northern & Kentucky	trict		
	Journal Entry			
	12/30/2011	······································		
		<u> </u>		
		<u> </u>		
Account Description	Account Number	Dr.	Cr.	
Reclass thelen & Associates invoice				
71116 8/21/11	631-5000-030	1,679.70		
per amy kramer this was not to be	184-0457-000		1,679.70	
charged to the project				
		·····		
		· · ·		
Tatal		<u>¢4 070 70</u>	64 070 70	
Total		\$1,679.70	\$1,679.70	
	· · · ·		·····	
Prepared & Entered by	ТН			
JE#	12/20/2011			
Entry Date	12/30/2011	l		

	Question 13 Support						
Data Request 2 Case 2012-0072							
	633-3000-001				·		
				Invoice			
Trans. Date	Reference/Description	Vendor	Amount	Number	Invoice Reference		
12/01/11	Water Quality & Production Consulting	Hemmer Pangburn Defrank PLLC	\$1,377.50	48533	See Question 14 example a		
12/01/11	Water Quality & Production Consulting	Hemmer Pangburn Defrank PLLC	\$427.50	49316	See Question 14 example b		
12/01/11	Water Quality & Production Consulting	Hemmer Pangburn Defrank PLLC	\$332.50	49334	See Question 14 example c		
		Total	\$2,137.50				

	Question 13 Support								
		Data Request 2 Case 2012-00	J72						
	633-5000-030								
				Invoice					
Trans. Date	Reference/Description	Vendor	Amount	Number	Invoice Reference				
00/04/14		Livehee DCC John N	0005.00						
02/01/11	General Consulting	Hughes, PSC,. John N.	\$225.00	1500					
12/01/11	Engineering & Distribution Consulting	Hemmer Pangburn Defrank PLLC	\$2,864.50	48522	See Question 14 example d				
12/01/11	Engineering & Distribution Consulting	Hemmer Pangburn Defrank PLLC	\$99.92	48528	See Question 14 example e				
12/01/11	Engineering & Distribution Consulting	Hemmer Pangburn Defrank PLLC	\$1,385.81	48536	See Question 14 example f				
12/01/11	Engineering & Distribution Consulting	Hemmer Pangburn Defrank PLLC	\$586.09	49317	See Question 14 example g				
12/01/11	Engineering & Distribution Consulting	Hemmer Pangburn Defrank PLLC	\$1,554.32	49323	See Question 14 example h				
12/01/11	Engineering & Distribution Consulting	Hemmer Pangburn Defrank PLLC	\$1,089.37	49328	See Question 14 example i				
12/01/11	Engineering & Distribution Consulting	Hemmer Pangburn Defrank PLLC	\$1,027.45	49335	See Question 14 example j				
12/01/11	Engineering & Distribution Consulting	Hemmer Pangburn Defrank PLLC	\$276.76	50027	See Question 14 example k				
12/01/11	Engineering & Distribution Consulting	Hemmer Pangburn Defrank PLLC	\$891.25	50032	See Question 14 example I				
12/01/11	Engineering & Distribution Consulting	Hemmer Pangburn Defrank PLLC	\$898.25	50036	See Question 14 example m				
12/01/11	Engineering & Distribution Consulting	Hemmer Pangburn Defrank PLLC	\$1,363.86	50101	See Question 14 example n				
· · · · · · · · · · · · · · · · ·					· · · · · · · · · · · · · · · · · · ·				
		Total	\$12,262.58						

**.** .

.

Attorney at Law 124 West Todd St. Frankfort, KY 40601

Invoice submitted to: Northern Kentucky Water District 2835 Crescent Springs Rd. Box 18640 Attn: Jack Bragg Erlanger, KY 41018-0640

February 01, 2011

Invoice #1500

17 I ...

**Professional Services** 

ī

٩

	Hrs/Rate	Amount
12/21/2010 Tele. RL re: BAB issues, PSC order (2); review case record; tele. PSC re: BABs; review PSC order; draft response to order	2.75 300.00/hr	825.00
12/22/2010 Tele. RL re: BAB issues (3), draft letter re: BAB issues; motion to vacate order; conference PSC re: BAB order	3.33 300.00/hr	1,000.00
12/26/2010 Review case record, hearing video re: BAB notice, message RL re: BABs	1.67 300.00/hr	500.00
12/27/2010 Tele. RL re: BABs (2) しょ 〇ぷ	0.92 300.00/hr	275.00
12/28/2010 Tele. AG re: BABs (2); message RL Our 70	0.42 300.00/hr	125.00
1/5/2011 Tele. RL, RH re: BABs, PSC issues; tele. AG re: same	1.58 300.00/hr	475.00
1/6/2011 Tele. RL PSC issues; tele. AG re: same oc. To	0.33 300.00/hr	100.00
1/7/2011 Tele. RL PSC rate order	0.75 300.00/hr	225.00
1/8/2011 Research PSC rate order issues عبر ح	1.50 300.00/hr	450.00
1/10/2011 Research options for rehearing/appeal of PSC rate order issues; research expense item disallowance	3.25 300.00/hr	975.00
1/11/2011 Research for $ANT$ VENDOR # $\frac{1}{1000}$ AMT $\frac{1000000}{100000}$ ACCT # $\frac{1000000}{100000}$ ACCT # $\frac{1000000}{100000}$ ACCT # $\frac{1000000}{1000000}$ ACCT # $\frac{10000000}{10000000}$	1.83 300.00/hr	550.00
RE-CALCULATE INVOICE 502 227 7270 CLBUAD PAID MAR 1 1 2011	<u></u>	

Northern Kentucky Water District

1 6

۰.

•.1

Hrs/Rate Amount 0400 2.17 650.00 1/13/2011 Tele. RL re: rehearing of PSC rate order; research KCWD/NKWD cases 300.00/hr 1991-2010 1/14/2011 Research KCWD/NKWD cases 1991-2010 review for rate issues, expense 1.75 525.00 dissallowance 300.00/hr avo 5.42 1,625.00 1/17/2011 Rehearing issues and research or TO 300.00/hr 1/18/2011 Draft rehearing petition; response to RL; re: KCWD/NKWD rate issues 3.17 950.00 300.00/hr 50 リエ 1/20/2011 Prepare/file supplemental response to sub G per PSC staff request 0.75 225.00 300.00/hr 1/21/2011 Research NKYTP limited intervention and rehearing/appeal rights 1.33 400.00 300.00/hr 2.00 600.00 1/24/2011 Draft motion to reject NKYTP rehearing petition on + 300.00/hr 1/27/2011 Tele. RL re: rate case issues; revise rehearing petition 6- 07 0.83 250.00 300.00/hr 02 03 1.17 1/28/2011 Research expense issues for RL 350.00 300.00/hr 36.92 \$11,075.00 For professional services rendered \$11,075.00 **Balance due** ATT C 10,850 186-0007-000 633-5000-030

225 11075

Page 2

. . ..

	· · · · ·	Question 13 Suppo	rt		
		Data Request 2 Case 201	2-0072		
	633-7000-050				· · · · · · · · · · · · · · · · · · ·
			· · · ·	Invoice	
Trans. Date	<b>Reference/Description</b>	Vendor	Amount	Number	Invoice Reference
					· · · · · · · · · · · · · · · · · · ·
12/01/11	Customer Service Consulting	Hemmer Pangburn Defrank PLLC	\$190.00	49318	See Question 14 example o
12/01/11	Customer Service Consulting	Hemmer Pangburn Defrank PLLC	\$190.00	49324	See Question 14 example p
12/01/11	Customer Service Consulting	Hemmer Pangburn Defrank PLLC	\$285.00	49329	See Question 14 example q
12/01/11	Customer Service Consulting	Hemmer Pangburn Defrank PLLC	\$522.50	49336	See Question 14 example r
12/01/11	Customer Service Consulting	Hemmer Pangburn Defrank PLLC	\$608.00	50033	See Question 14 example s
		Тс	tal \$1,795.50		

		Question 13 Suppor	t		
		Data Request 2 Case 2012	2-0072		· · ·
	633-8000-078				
				Invoice	
Trans. Date	Reference/Description	Vendor	Amount	Number	Invoice Reference
12/01/11	Human Resource Consulting	Hemmer Pangburn Defrank PLLC	\$807.50	· · · ·	See Question 14 example t
12/01/11	Human Resource Consulting	Hemmer Pangburn Defrank PLLC	\$285.00		See Question 14 example u
12/01/11	Human Resource Consulting	Hemmer Pangburn Defrank PLLC	\$522.50		See Question 14 example v
12/01/11	Human Resource Consulting	Hemmer Pangburn Defrank PLLC	\$570.00		See Question 14 example w
12/01/11	Human Resource Consulting	Hemmer Pangburn Defrank PLLC	\$665.00		See Question 14 example x
12/01/11	Human Resource Consulting	Hemmer Pangburn Defrank PLLC	\$598.50		See Question 14 example y
12/01/11	Human Resource Consulting	Hemmer Pangburn Defrank PLLC	\$237.50		See Question 14 example z
12/31/11	Reclass Journal Entry		(\$10.00)		

		Data Request 2 Case 2012	2-0072		
	633-8000-079				
				Invoice	
rans. Date	Reference/Description	Vendor	Amount	Number	Invoice Reference
01/20/11	General Labor & Consulting	Frost Brown Todd LLC	\$95.00	10660122	See Attached
03/22/11	General Labor & Consulting	Frost Brown Todd LLC	\$368.90	10672265	See Attached
03/31/11	Professional Services for Audit	Graydon Head & Ritchey LLP	\$225.00	355058	See Attached
04/05/11	General Legal Services	Hughes. PSC., John N.	\$4,173.00	33111	See Question 14 example a
04/21/11	General Labor & Consulting	Frost Brown Todd LLC	\$238.90	10677808	See Question 14 example a
05/10/11	General Legal Services	Hughes. PSC., John N.	\$10,056.50	43011	
06/16/11	General Labor & Consulting	Frost Brown Todd LLC			See Question 14 example a
07/05/11	General Legal Services	Hughes. PSC., John N.	\$133.00 \$2,676.00	10687882 53011	See Attached
07/05/11	General Legal Services	Hughes. PSC., John N.		73011	See Question 14 example a
08/10/11	General Legal Services	Frost Brown Todd LLC	\$1,194.00 \$282.00	10700170	See Question 14 example a See Attached
09/20/11	General Labor & Consulting	Frost Brown Todd LLC	\$282.00	10705526	
10/07/11	General Legal Services	Hughes. PSC., John N.	\$675.00		See Question 14 example a
10/07/11	General Legal Services General Labor & Consulting	Frost Brown Todd LLC		93011	See Question 14 example a
12/01/11	· · · · · · · · · · · · · · · · · · ·		\$1,932.50	10712303	See Question 14 example a
12/01/11		Hemmer Pangburn Defrank PLLC	\$589.25	48523	
	General Consulting	Total	\$3,503.50 <b>\$4,092.75</b>	48525	Soo Question 14 avamal-
10/01/11	Administration			405.07	See Question 14 example a
12/01/11	Administration	Hemmer Pangburn Defrank PLLC	\$2,147.00	48527	· · · · · · · · · · · · · · · · · · ·
	General Consulting		\$3,500.00	48526	One Ownertier 11
10/04/44		Total	\$5,647.00	40504	See Question 14 example a
12/01/11	General Consulting	Hemmer Pangburn Defrank PLLC	\$3,500.00	48531	
	Litigation		\$616.25	48530	
	Administration		\$3,321.25	48532	
10/01/11	Conorol Conoviting	Total	\$7,437.50	40505	See Question 14 example a
12/01/11	General Consulting	Hemmer Pangburn Defrank PLLC	\$3,500.00	48535	· · · · · · · · · · · · · · · · · · ·
	Litigation	<u> </u>	\$725.00	48534	
40/04/14 4		Total	\$4,225.00		See Question 14 example a
12/01/11	General Consulting	Hemmer Pangburn Defrank PLLC	\$3,500.00	49315	
· ··	Administration		\$527.50	49321	
	Litigation		\$1,572.50	48320	
10/0/11/1		Total	\$5,600.00		See Question 14 example a
12/01/11	General Consulting	Hemmer Pangburn Defrank PLLC	\$3,500.00	49322	
	Litigation		\$3,072.75	49325	
	Administration		\$2,712.50	49326	
1010 (1)		Total	\$9,285.25		See Question 14 example a
12/01/11	General Consulting	Hemmer Pangburn Defrank PLLC	\$3,500.00	49327	· · · · · · · · · · · · · · · · · · ·
	Administration		\$2,279.02	49332	······································
	Litigation		\$557.75	49331	· · · · · · · · · · · · · · · · · · ·
		Total	\$6,336.77		See Question 14 example a
12/01/11	Litigation	Hemmer Pangburn Defrank PLLC	\$398.75	49338	
	General Consulting		\$3,500.00	49333	

	Administration		\$1,976.00	49339	
		Total	\$5,874.75		See Question 14 example ao
12/01/11	General Consulting	Hemmer Pangburn Defrank PLLC	\$3,500.00	50026	
	Litigation		\$72.50	50029	
	Administration		\$4,227.50	50030	· · · · ·
		Total	\$7,800.00		See Question 14 example ap
12/01/11	General Consulting	Hemmer Pangburn Defrank PLLC	\$3,500.00	50031	
	Litigation		\$688.75	50034	
	Administration		\$1,083.00	50098	
		Total	\$5,271.75		See Question 14 example aq
12/01/11	Litigation	Hemmer Pangburn Defrank PLLC	\$580.00	50038	
	General Consulting		\$3,511.41	50035	
		Total	\$4,091.41		See Question 14 example ar
12/01/11	Litigation	Hemmer Pangburn Defrank PLLC	\$73.50	50102	
	Administration		\$95.00	50099	
	General Consulting		\$3,500.00	50100	
		Total	\$3,668.50		See Question 14 example as
		Grand Total	\$91,890.03		



P.O. Box 5716 Cincinnati, OH 45201-5716 (513) 651-6800 Facsimile (513) 651-6981 www.frostbrowntodd.com

Northern Kentucky Water Service District ATTN: Ron Lovan 2835 Cescent Springs Road P. O. Box 18640 Erlanger, KY 41018-640 FED. ID# 61-0722001 January 20, 2011 Invoice # 10660122 Account # 0008168.0566797

**REGARDING:** General Labor and Consulting

For Professional Services Rendered Through December 31, 2010	\$95.00
Other Charges Through December 31, 2010	\$0.00

### TOTAL THIS INVOICE

Øa <u> 7</u>33 2/2/11 8000-079

ENT'D FEB 0 4 2011 OUCHER # VENDOR # AMT ACCT # ACCT # ACCT # AMT ACCT # P.O. MATCHED TO INVOICE RR MATCHED TO INVOICE RE-CALCULATE INVOICE ť₩ PAID FEB 0 4 2011

THANK YOU PAYMENT APPRECIATED WITHIN 30 DAYS PLEASE INCLUDE YOUR INVOICE NUMBER ON CHECK

\$95.00

January 20, 2011 General Labor and Consulting Account # 0008168.0566797 Invoice # 10660122

### **ITEMIZED SERVICES**

P ...

DATE	DESCRIPTION	TMKR	HOURS	AMOUNT
12/10/10	Research court records for information on case filed by L. White against SD1; conference with R. Hudson regarding the same	AMM	0.30	57.00
12/28/10	Gather and review complaint filed by Blanton; conferences with R. Hudson regarding the same	AMM	0.20	38.00
<u></u>	TOTAL	<u></u>	0.50	\$ 95.00



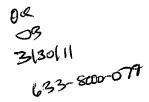
P.O. Box 5716 Cincinnati, OH 45201-5716 (513) 651-6800 Facsimile (513) 651-6981 www.frostbrowntodd.com

Northern Kentucky Water Service District ATTN: Ron Lovan 2835 Cescent Springs Road P. O. Box 18640 Erlanger, KY 41018-640 FED. ID# 61-0722001 March 22, 2011 Invoice # 10672265 Account # 0008168.0504895

**REGARDING:** Audit Letter

For Professional Services Rendered Through February 28, 2011 Other Charges Through February 28, 2011

## TOTAL THIS INVOICE



ENT'D APR 01 2011 VENDOR # VOUCHER # ACCT# AMT ACCT# AMIT ACCT # AMIT ACCT# AMT F.O. MATCHED TO INVOICE NR MATCHED TO INVOICE RE-CALCULATE INVOICE PAID APR 01 2011

THANK YOU PAYMENT APPRECIATED WITHIN 30 DAYS PLEASE INCLUDE YOUR INVOICE NUMBER ON CHECK **\$368.90** 

\$368.00

\$0.90

March 22, 2011 Audit Letter Account # 0008168.0504895 Invoice # 10672265

### **ITEMIZED SERVICES**

ء بر ا

DATE	DESCRIPTION	TMKR	HOURS	RATE	AMOUNT
02/28/11	Review request for audit letter response; Draft inquiry e-mail for response to audit letter request; Prepare draft response letter.	JFK	1.60	230.00	368.00
<u> </u>	TOTAL	·····	1.60	,	368.00
	SUMMARIZED COSTS	5			
DESCRIP	TION	(	QTY 1	PER UNIT	TOTAL
Reproduct	ions		6.00	0.15	0.90
TOTAL					\$ 0.90

TOTAL COSTS\$0.90

# **GRAYDON HEAD**

LEGAL COUNSELISINCE 1871

**INVOICE 355058** 

1

March 31, 2011

Please remit payments to: Graydon Head & Ritchey LLP Attn: Accounts Receivable P.O. Box 6464 Cincinnati, Ohio 45201-6464 513/621-6464 Employer's ID: 31-0565234

For Professional Services Rendered Through February 28, 2011 In Connection With The Following Matter -

### **Governmental Affairs**

**Invoice Total** 

02/02/11	KLD	0.40	32.00	Receive and review audit letter; log in request; review prior audit letter.
02/18/11	KLD	0.60	48.00	Review prior audit letter; prepare checklists and folders; prepare and send attorney audit e-mails.
02/22/11 02/25/11	RLR KLD	0.30 0.80	81.00 64.00	Review and sign audit letter Emails to and from Rick Robinson; fee request to Joy Murphy; receive and review fees; revise audit letter with same

Northern Kentucky Water District

Attn: Ron Lovan P.O. Box 18640 Erlanger KY 41018-0640

### **Professional Services**

\$\_\_\_\_\_\_225.00

225.00

<u>INITIALS</u>	NAME	RANK	RATE	<u>HOURS</u>
RLR	Robinson, Richard L.	Attorney	\$ 270.00	0.30
KLD	Druffel, Kirby L.	Paralegal	80.00	1.80
KLD	Druffel, Kirby L.	Paralegal	80.00	

Expenses may have been incurred on your behalf for which the firm has not yet been billed. Any such expenses will be billed to you on the next invoice.

ENT'D	APR	08	2011
where the state with			

If you have any questions regarding this Invoice No. 355058, or would like to receive future invoices via e-mail, please contact Sam Gough at (513) 629-2735 or sgough@graydon.com.

VENDOR # <u>IAN</u> VOUCHER # ACCT # AMT	633-8000-079
ACCT #AMTAMTA	
RR MATCHED TO INVOICE RE-CALCULATE INVOICE PAID APR 08	045934 2011



P.O. Box 5716 Cincinnati, OH 45201-5716 (513) 651-6800 Facsimile (513) 651-6981 www.frostbrowntodd.com

Northern Kentucky Water Service District ATTN: Ron Lovan 2835 Cescent Springs Road P. O. Box 18640 Erlanger, KY 41018-640 FED. ID# 61-0722001 April 21, 2011 Invoice # 10677808 Account # 0008168.0504895

**REGARDING:** Audit Letter

For Professional Services Rendered Through March 31, 2011	\$235.00
Other Charges Through March 31, 2011	\$3.90
TOTAL THIS INVOICE	<u>\$238.90</u>

ENT'D MAY 06 2011

VOUCHER # VENDOR # AMT ACCT# AMT ACCT # MT ACCT# ANT ACCT # P.O. MATCHED TO INVOICE RR MATCHED TO INVOICE Deu194 **RE-CALCULATE INVOICE** PAID MAY 0 6 2011

B ĠС 51111

THANK YOU PAYMENT APPRECIATED WITHIN 30 DAYS PLEASE INCLUDE YOUR INVOICE NUMBER ON CHECK

633-8000-079

April 21, 2011 Audit Letter Account # 0008168.0504895 Invoice # 10677808

۰.

4

### **ITEMIZED SERVICES**

4

DATE	DESCRIPTION	TMKR	HOURS	RATE	AMOUNT
03/01/11	Review response from R. Hudson for inclusion in response to audit letter request; Revise draft of response letter to include response from R. Hudson.	JFK	0.50	235.00	117.50
03/01/11	Responded to audit request made by District.	RDH	0.30	235.00	70.50
03/02/11	Draft e-mail correspondence to P. Schworer re update to previously reported matter for current response to audit letter request.	JFK	0.20	235.00	47.00
	TOTAL	· · ·	1.00		235.00

### SUMMARIZED COSTS

DESCRIPTION	QTY	PER UNIT	TOTAL
Reproductions	6.00	0.15	0.90
Faxes	4.00	0.75	3.00
TOTAL	₩1₩ <del>1,,,,,,,,,,,,,,,,,,,,,,,,,,,,,,,,,,</del>		\$ 3.90

1

TOTAL COSTS

<u>\$3.90</u>



P.O. Box 5716 Cincinnati, OH 45201-5716 (513) 651-6800 Facsimile (513) 651-6981 www.frostbrowntodd.com

Northern Kentucky Water Service District ATTN: Ron Lovan 2835 Cescent Springs Road P. O. Box 18640 Erlanger, KY 41018-640 FED. ID# 61-07220/1 June 16, 2011 Invoice # 10687882 Account # 0008168.0566797

1945C

θ

**REGARDING: General Labor and Consulting** 

For Professional Services Rendered Through May 31, 2011 Other Charges Through May 31, 2011

### TOTAL THIS INVOICE

0 00 633- 8000-019

ENT'D JUN 2 4 2011

VOUCHER # VENDOR # AMT ACCT # AMT ACCT # MT ACCT AMIT ACCT # P.O. MATCHED TO INVOICE RR MATCHED TO INVOICE **RE-CALCULATE INVOICE** PAID JUN 2 5 2011 066724

THANK YOU PAYMENT APPRECIATED WITHIN 30 DAYS PLEASE INCLUDE YOUR INVOICE NUMBER ON CHECK

\$133.00

\$133.00

\$0.00

June 16, 2011 General Labor and Consulting Account # 0008168.0566797 Invoice # 10687882

ť

1 1

### **ITEMIZED SERVICES**

.

А

DATE		TMKR	HOURS	AMOUNT
05/06/11	Status conference with Jack Bragg and Mike Westerfield to review progress on remediation and concur that the status report should be submitted to the state with a recommendation that the work is complete.	PJS	0.30	57.00
05/30/11	Review draft report, provide comments to Westech.	PJS	0.40	76.00
			0.70	\$133.00

,



P.O. Box 5716 Cincinnati, OH 45201-5716 (513) 651-6800 Facsimile (513) 651-6981 www.frostbrowntodd.com

Northern Kentucky Water Service District ATTN: Ron Lovan 2835 Cescent Springs Road P. O. Box 18640 Erlanger, KY 41018-640

FED. ID# 61-0722001 August 18, 2011 Invoice # 10700170 Account # 0008168.0566797

**REGARDING:** General Labor and Consulting

For Professional Services Rendered Through July 31, 2011 \$282.00 Other Charges Through July 31, 2011 \$0.00 \$282.00

### TOTAL THIS INVOICE

OF OB 8124111 633-8000-014

ENT'D AUG 2 5 2011

X DI	
VENDOR # 1001	VOUCHER #
ACCT #	_AMT
ACCT# /	AMT
ACCT # 133 8/10 01	TANT _282.00
ACCT #	_AMT
P.O. MATCHED TO INV	
<b>RR MATCHED TO INV</b>	OICE
<b>RE-CALCULATE INVO</b>	

PAID AUG 2 6 2011 1067394

THANK YOU PAYMENT APPRECIATED WITHIN 30 DAYS PLEASE INCLUDE YOUR INVOICE NUMBER ON CHECK

August 18, 2011 General Labor and Consulting Account # 0008168.0566797 Invoice # 10700170

### **ITEMIZED SERVICES**

e .

<u>.</u>^

4

DATE		TMKR	HOURS	AMOUNT
07/26/11	Correspondence with B. Burhlage re employee handbook.	RDH	0.10	23.50
07/28/11	Reviewed arbitration analysis and correspondence with client re same; correspondence with client re personnel policies and review of same.	RDH	0.30	70.50
07/29/11	Conference with client re personnel policies and arbitration clause.	RDH	0.80	188.00
			1.20	\$282.00

System: 8/3/2012 2:23 User Date: 8/3/2012 * Voided Journal Entry	HISTORY DETAIL I	Water District NQUIRY REPORT FOR 2011 neral Ledger	Page: 1 User ID: JB	
Account: 631-5000-030	Contractual	Eng Engineering		
Ranges: From: Date First Source Document First Currency ID First Sorted By: Transaction Date	To: First First Account Bala	ance: \$9,144.71		
Trx Date Jrnl No. Source Do	oc Audit Code Reference	Currency ID	Debit	Credit
1/4/2011         229,597         PMTRX           1/4/2011         229,598         PMTRX           2/21/2011         232,274         PMTRX           4/28/2011         235,119         PMTRX           4/28/2011         235,119         PMTRX           5/1/2011         236,375         PMTRX           5/31/2011         236,376         PMTRX           6/14/2011         237,156         PMTRX           6/14/2011         237,157         PMTRX           6/17/2011         239,169         PMTRX           7/29/2011         239,169         PMTRX           8/15/2011         239,911         GJ           9/16/2011         242,349         PMTRX           11/15/2011         244,814         PMTRX           11/30/2011         245,637         GJ           12/27/2011         246,836         GJ           12/30/2011         247,410         GJ		ts ices es nents nents / ck 066834 jects ts ck068440 8707 DEC	\$13.00 \$26.00 \$895.00 \$270.00 \$754.51 \$72.00 \$46.00 \$23.00 \$1.25 \$115.00 \$5,080.00 \$5,080.00 \$2.25 \$94.00 \$44.00 \$1,679.70	\$46.00

Total Transactions:

18

Totals:

\_\_\_\_\_ . \$9,190.71

\_\_\_\_\_

\$46.00

* Voided Journal Entry Account: 633-3000-001 Ranges: From: To: Date First First Source Document First First Currency ID First First Sorted By: Transaction Date Account Balance: \$2,137.50 Trx Date Jrnl No. Source Doc Audit Code Reference Currency ID Debit Cree 12/1/2011 245,656 PMTRX GLTRX00031157 March 2011 Legal Svs \$1,377.50 12/1/2011 245,660 PMTRX GLTRX00031157 April 2011 Legal Svs \$427.50 12/1/2011 245,660 PMTRX GLTRX00031157 July 2011 Legal Svs \$332.50	System: 8/3/2012 2:24:46 PM User Date: 8/3/2012	N Ky Water District HISTORY DETAIL INQUIRY REPORT FOR 201 General Ledger	Page: 11 User ID:	1 JB
Ranges:From:To:DateFirstFirstSource DocumentFirstCurrency IDFirstSorted By:Transaction DateAccount Balance:\$2,137.50Trx DateJrnl No. Source Doc Audit CodeReferenceCurrency ID12/1/2011245,656 PMTRXGLTRX00031157March 2011Legal Svs\$1,377.5012/1/2011245,660 PMTRXGLTRX00031157July 2011Legal Svs\$332.50	* Voided Journal Entry	General heager		
DateFirstFirstSource DocumentFirstFirstCurrency IDFirstFirstSorted By: Transaction DateAccount Balance: \$2,137.50Trx DateJrnl No. Source Doc Audit CodeReferenceCurrency IDDebitCreence12/1/2011245,656 PMTRXGLTRX00031157 March 2011 Legal Svs\$1,377.5012/1/2011245,657 PMTRXGLTRX00031157 April 2011 Legal Svs\$427.5012/1/2011245,660 PMTRXGLTRX00031157 July 2011 Legal Svs\$332.50	Account: 633-3000-001	Legal Contractual Services - FTTF	P	
Trx Date         Jrnl No. Source Doc Audit Code         Reference         Currency ID         Debit         Creation           12/1/2011         245,656 PMTRX         GLTRX00031157 March 2011 Legal Svs         \$1,377.50           12/1/2011         245,657 PMTRX         GLTRX00031157 April 2011 Legal Svs         \$427.50           12/1/2011         245,660 PMTRX         GLTRX00031157 July 2011 Legal Svs         \$332.50	Date First Source Document First Currency ID First	First First First		
12/1/2011       245,656 PMTRX       GLTRX00031157 March 2011 Legal Svs       \$1,377.50         12/1/2011       245,657 PMTRX       GLTRX00031157 April 2011 Legal Svs       \$427.50         12/1/2011       245,660 PMTRX       GLTRX00031157 July 2011 Legal Svs       \$332.50	Sorted By: Transaction Date	Account Balance: \$2,137.50		
12/1/2011         245,657         PMTRX         GLTRX00031157         April 2011         Legal Svs         \$427.50           12/1/2011         245,660         PMTRX         GLTRX00031157         July 2011         Legal Svs         \$332.50	Trx Date Jrnl No. Source Doc Audit Code	Reference Currency	ID Debit	Credit
	12/1/2011 245,657 PMTRX GLTRX00031157	April 2011 Legal Svs	\$427.50	
Total Transactions: 3 Total St	Total Transactions, 2	Totals:	\$2,137.50	\$0.00

. .

System: 8/3/2012 2:25: User Date: 8/3/2012	38 PM N Ky Water D: HISTORY DETAIL INQUIRY RI	EPORT FOR 2011	Page: 1 User ID: JB	
* Voided Journal Entry	General Leo	ager		
Account: 633-5000-030	Contractual Legal -	Engineering		
Ranges: From: Date First Source Document First Currency ID First	To: First First First			
Sorted By: Transaction Date	Account Balance: \$1	12,262.58		
Trx Date Jrnl No. Source Do	c Audit Code Reference	Currency ID	Debit	Credit
2/1/2011 232,644 PMTRX 12/1/2011 245,653 PMTRX 12/1/2011 245,654 PMTRX 12/1/2011 245,656 PMTRX 12/1/2011 245,656 PMTRX 12/1/2011 245,658 PMTRX 12/1/2011 245,659 PMTRX 12/1/2011 245,660 PMTRX 12/1/2011 245,661 PMTRX 12/1/2011 245,662 PMTRX 12/1/2011 245,663 PMTRX 12/1/2011 245,664 PMTRX	GLTRX00029430 Professional Services GLTRX00031157 December 2010 Legal Svs GLTRX00031157 January 2011 Legal Svs GLTRX00031157 March 2011 Legal Svs GLTRX00031157 April 2011 Legal Svs GLTRX00031157 May 2011 Legal Svs GLTRX00031157 July 2011 Legal Svs GLTRX00031157 August 2011 Legal Svs GLTRX00031157 September 2011 Legal Svs GLTRX00031157 October 2011 Legal Svs GLTRX00031157 November 2011 Legal Svs		\$225.00 \$2,864.50 \$99.92 \$1,385.81 \$586.09 \$1,554.32 \$1,089.37 \$1,027.45 \$276.76 \$891.25 \$898.25 \$1,363.86	
		 Totals:	\$12,262.58	\$0.00

i.

Total Transactions: 12

System: 8/3/2012 2:26:02 PM User Date: 8/3/2012	N Ky Water District HISTORY DETAIL INQUIRY REPORT H		Page: 1 User ID: JB
* Voided Journal Entry	General Ledger		
Account: 633-7000-050	Contractual Legal - Custon	er Service	
Ranges: From: Date First Source Document First Currency ID First Sorted By: Transaction Date	To: First First First Account Balance: \$1,795.5	0	· · · · ·
Trx Date Jrnl No. Source Doc Audit Code	Reference Cu	rrency ID	Debit Credit
12/1/2011         245,658         PMTRX         GLTRX00031           12/1/2011         245,659         PMTRX         GLTRX00031           12/1/2011         245,660         PMTRX         GLTRX00031	157 April 2011 Legal Svs 157 May 2011 Legal Svs 157 June 2011 Legal Svs 157 July 2011 Legal Svs 157 September 2011 Legal Svs	\$1: \$20 \$5:	90.00 90.00 85.00 22.50 08.00
Total Transactions: 5	Т	otals: \$1,79	95.50 \$0.00

System: 8/3/2012 3: User Date: 8/3/2012	5:04 PM · N Ky Water District HISTORY DETAIL INQUIRY REPORT FOR 2011 General Ledger	Page: 1 User ID: JB
* Voided Journal Entry		
Account: 633-8000-078	Legal Fees- Ops	
Ranges: From: Date First Source Document First Currency ID First	To: First First First	
Sorted By: Transaction Date	Account Balance: \$3,676.00	
Trx Date Jrnl No. Source	Doc Audit Code Reference Currency ID	Debit Credit
12/1/2011         245,653 PMTRX           12/1/2011         245,655 PMTRX           12/1/2011         245,657 PMTRX           12/1/2011         245,659 PMTRX           12/1/2011         245,659 PMTRX           12/1/2011         245,660 PMTRX           12/1/2011         245,661 PMTRX           12/1/2011         245,663 PMTRX           12/31/2011         248,274 GJ	GLTRX00031157 December 2010 Legal Svs GLTRX00031157 February 2011 Legal Svs GLTRX00031157 April 2011 Legal Svs GLTRX00031157 June 2011 Legal Svs GLTRX00031157 July 2011 Legal Svs GLTRX00031157 August 2011 Legal Svs GLTRX00031157 October 2011 Legal Svs GLTRX00031546 Reclass JE of Legal Fee	\$807.50 \$285.00 \$522.50 \$570.00 \$665.00 \$598.50 \$237.50 \$10.00
	Totals:	\$3,686.00 \$10.00

User Date:	8/3/2012	3:45:58 PM	HISTORY DETAIL INQUI	er District RY REPORT FOR 2 l Ledger	Page 011 User	: 1 ID: JB
* Voided Jou	Irnal Entry					
Account: 633	-8000-079		Contractual Ser	vices – Legal		
Ranges: Date	From: First		To: First			
Source Doc	ument First		First			
Currency I	D First		First			
Sorted By: T	ransaction D	Date	Account Balance	\$91,890.03		
Trx Date J	rnl No. Sour	ce Doc Audit Code	Reference	Currency	y ID Debit	Credit
 1/20/2011	230 933 PMTR	 X GLTRX00020	184 Consulting		\$95.00	
	233,649 PMTR		558 Audit Letter		\$368.90	
	233,987 PMTR		612 Professional services		\$225.00	
	234,564 PMTR		683 Professional Services		\$4,173.00	
	235,147 PMTR		763 Professional Services		\$238.90	
	236,924 PMTR		004 Professional Services		\$10,056.50	
	237,564 PMTR		090 General Labor & Consul	lting	\$133.00	
	238,763 PMTR		255 Professional Services	5	\$2,676.00	
	240,433 PMTR		460 Professional Services		\$1,194.00	
	240,372 PMTR		459 General Labor & Consul	lting	\$282.00	
	241,905 PMTR		666 General Labor & Consul		\$509.55	
	242,596 PMTR		764 Professional Services	5	\$675.00	
10/20/2011	243,639 PMTR	X GLTRX00030	890 General Labor & Consul	lting	\$1,932.50	
12/1/2011	245,653 PMTR	X GLTRX00031	157 December 2010 Legal Sv	/S	\$4,092.75	
12/1/2011	245,654 PMTR		157 January 2011 Legal Svs		\$5,647.00	
12/1/2011	245,655 PMTR	X GLTRX00031	157 February 2011 Legal Sv	/S	\$7,437.50	
	245,656 PMTR		157 March 2011 Legal Svs		\$4,225.00	
	245,657 PMTR		157 April 2011 Legal Svs		\$5,600.00	
	245,658 PMTR		157 May 2011 Legal Svs		\$9,285.25	
	245,659 PMTR		157 June 2011 Legal Svs		\$6,336.77	
	245,660 PMTR		157 July 2011 Legal Svs		\$5,874.75	
	245,661 PMTR		157 August 2011 Legal Svs		\$7,800.00	
	245,662 PMTR		157 September 2011 Legal S		\$5,271.75	
	245,663 PMTR		157 October 2011 Legal Svs		\$4,091.41	
12/1/2011	245,664 PMTR	X GLTRX00031	157 November 2011 Legal Sv	/S	\$3,668.50	
		05		Totals		\$0.00
Total Transa	ctions:	25				

.

NKWD\_PSCDR2\_Q14\_080112 Case 2012-00072 Response to Question 14 Witness: Bragg

Q14. Refer to Northern District's Response to Commission Staff's First Request for Information, Item 6. For each item listed in Table 2, provide a schedule listing the expenditure, a detailed description of the expenditure, and the account in which the expenditure is recorded. Provide all invoices related to the expenditure.

A14. Attached

## NKWD\_PSCDR2\_Q14\_081412 Case 2012-00072 Response Qustion 14 Witness: Bragg

	TRANS DATE	Journal No.	Vendor	Description	Account Number	Amount
а	12/1/2011	245,656	Hemmer Pangburn DeFrank PLLC	Water Quality & Production	633-3000-001	\$1,377.50
b	12/1/2011	245,657	Hemmer Pangburn DeFrank PLLC	Water Quality & Production	633-3000-001	\$427.50
С	12/1/2011	245,660	Hemmer Pangburn DeFrank PLLC	Water Quality & Production	633-3000-001	\$332.50
d	12/1/2011	245,653	Hemmer Pangburn DeFrank PLLC	Engineering & Distribution	633-5000-030	\$2,864.50
е	12/1/2011	245,654	Hemmer Pangburn DeFrank PLLC	Engineering & Distribution	633-5000-030	\$99.92
f	12/1/2011	245,656	Hemmer Pangburn DeFrank PLLC	Engineering & Distribution	633-5000-030	\$1,385.81
g	12/1/2011	245,657	Hemmer Pangburn DeFrank PLLC	Engineering & Distribution	633-5000-030	\$586.09
h	12/1/2011	245,658	Hemmer Pangburn DeFrank PLLC	Engineering & Distribution	633-5000-030	\$1,554.32
i	12/1/2011	245,659	Hemmer Pangburn DeFrank PLLC	Engineering & Distribution	633-5000-030	\$1,089.37
j	12/1/2011	245,660	Hemmer Pangburn DeFrank PLLC	Engineering & Distribution	633-5000-030	\$1,027.45
k	12/1/2011	245,661	Hemmer Pangburn DeFrank PLLC	Engineering & Distribution	633-5000-030	\$276.76
1	12/1/2011	245,662	Hemmer Pangburn DeFrank PLLC	Engineering & Distribution	633-5000-030	\$891.25
m	12/1/2011	245,663	Hemmer Pangburn DeFrank PLLC	Engineering & Distribution	633-5000-030	\$898.25
n	12/1/2011	245,664	Hemmer Pangburn DeFrank PLLC	Engineering & Distribution	633-5000-030	\$1,363.86
0	12/1/2011	245,657	Hemmer Pangburn DeFrank PLLC	Customer Service	633-7000-050	\$190.00
р	12/1/2011	245,658	Hemmer Pangburn DeFrank PLLC	Customer Service	633-7000-050	\$190.00
q	12/1/2011	245,659	Hemmer Pangburn DeFrank PLLC	Customer Service	633-7000-050	\$285.00
r	12/1/2011	245,660	Hemmer Pangburn DeFrank PLLC	Customer Service	633-7000-050	\$522.50
s	12/1/2011	245,662	Hemmer Pangburn DeFrank PLLC	Customer Service	633-7000-050	\$608.00
t	12/1/2011	245,653	Hemmer Pangburn DeFrank PLLC	Human Resources	633-8000-078	\$807.50
u	12/1/2011	245,655	Hemmer Pangburn DeFrank PLLC	Human Resources	. 633-8000-078	\$285.00
v	12/1/2011	245,657	Hemmer Pangburn DeFrank PLLC	Human Resources	633-8000-078	\$522.50
w	12/1/2011	245,659	Hemmer Pangburn DeFrank PLLC	Human Resources	633-8000-078	\$570.00
x	12/1/2011	245,660	Hemmer Pangburn DeFrank PLLC	Human Resources	633-8000-078	\$665.00
y	12/1/2011	245,661	Hemmer Pangburn DeFrank PLLC	Human Resources	633-8000-078	\$598.50
z	12/1/2011	245,663	Hughes, PSC John N.	Human Resources	633-8000-078	\$237.50
аа	4/5/2011	234,564	Hughes, PSC John N.	General Legal Services	633-8000-079	\$4,173.00
ab	5/10/2011	236,924	Hughes, PSC John N.	General Legal Services	633-8000-079	\$10,056.50
ас	7/5/2011	238,763	Hughes, PSC John N.	General Legal Services	633-8000-079	\$2,676.00
ad	8/10/2011	240,433	Hughes, PSC John N.	General Legal Services	633-8000-079	\$1,194.00
ае	9/20/2011	241,905	Frost Brown Todd LLC	General Legal Services	633-8000-079	\$509.55
af	10/7/2011	242,596	Hughes, PSC John N.	General Legal Services	633-8000-079	\$675.00

### NKWD\_PSCDR2\_Q14\_081412 Case 2012-00072 Response Qustion 14 Witness: Bragg

	TRANS DATE	Journal No.	Vendor	Description	Account Number	Amount
ag	10/20/2011	243,639	Frost Brown Todd LLC	General Legal Services	633-8000-079	\$1,932.50
ag ah	12/1/2011	245,653	Hemmer Pangburn DeFrank PLLC	Litigation	633-8000-079	\$589.25
				General Legal Services	633-8000-079	\$3,503.50
					total	\$4,092.75
ai	12/1/2011	245,654	Hemmer Pangburn DeFrank PLLC	Administration	633-8000-079	\$2,147.00
				General Legal Services	633-8000-079	\$3,500.00
					total	\$5,647.00
aj	12/1/2011	245,655	Hemmer Pangburn DeFrank PLLC	General Legal Services	633-8000-079	\$3,500.00
				Litigation	633-8000-079	\$616.25
				Administration	633-8000-079	\$3,321.25
					total	\$7,437.50
ak	12/1/2011	245,656	Hemmer Pangburn DeFrank PLLC	General Legal Services	633-8000-079	\$3,500.00
				Litigation	633-8000-079	\$725.00
					totai	\$4,225.00
al	12/1/2011	245,657	Hemmer Pangburn DeFrank PLLC	General Legal Services	633-8000-079	\$3,500.00
				Administration	633-8000-079	\$527.50
				Litigation	633-8000-079	\$1,572.50
					total	\$5,600.00
am	12/1/2011	245,658	Hemmer Pangburn DeFrank PLLC	General Legal Services	633-8000-079	\$3,500.00
				Litigation	633-8000-079	\$3,072.75
				Administration	633-8000-079	\$2,712.50
					total	\$9,285.25
an	12/1/2011	245,659	Hemmer Pangburn DeFrank PLLC	General Legal Services	633-8000-079	\$3,500.00
				Administration	633-8000-079	\$2,279.02
				Litigation	633-8000-079	\$557.75
					total	\$6,336.77
ао	12/1/2011	245,660	Hemmer Pangburn DeFrank PLLC	Litigation	633-8000-079	\$398.75
				General Legal Services	633-8000-079	\$3,500.00
				Administration	633-8000-079	\$1,976.00
					total	\$5,874.75
ар	12/1/2011	245,661	Hemmer Pangburn DeFrank PLLC	General Legal Services	633-8000-079	\$3,500.00
				Litigation	633-8000-079	\$72.50

### NKWD\_PSCDR2\_Q14\_081412 Case 2012-00072 Response Qustion 14 Witness: Bragg

	TRANS DATE	Journal No.	Vendor	Description	Account Number	Amount
				Administration	633-8000-079	\$4,227.50
					total	\$7,800.00
aq	12/1/2011	245,662	Hemmer Pangburn DeFrank PLLC	General Legal Services	633-8000-079	\$3,500.00
				Litigation	633-8000-079	\$688.75
				Administration	633-8000-079	\$1,083.00
					total	\$5,271.75
ar	12/1/2011	245,663	Hemmer Pangburn DeFrank PLLC	Litigation	633-8000-079	\$580.00
				General Legal Services	633-8000-079	\$3,511.41
					total –	\$4,091.41
as	12/1/2011	245,664	Hemmer Pangburn DeFrank PLLC	Litigation	633-8000-079	\$73.50
				Administration	633-8000-079	\$95.00
				General Legal Services	633-8000-079	\$3,500.00
					total	\$3,668.50

(859) 344-1188 Fax: (859) 578-3869 Tax I.D.# 61-1348045

Northern Kentucky Water District P.O. Box 18640 Erlanger, KY 41018-0640 Jack Bragg

April 25, 2011

In Reference To:Water Quality & Production Client #NKW01/GN002

Invoice #48533

Professional Services

		Hrs/Rate	<u>Amount</u>	
3/21/2011 BCD	Review and revisions to chemicals bid packet; email to B. Wulfeck regarding same.	1.25 190.00/hr	237.50	R74 P
BCD	Begin review and revisions to Taylor Mill Treatment Plant project documents.	190.00/hr	✓ 665.00	,
3/22/2011 BCD	Finalize review and revisions to TMTP bid packet documents; forward same to A. Kramer.	2.50 190.00/hr	475.00	fut p
Foi	professional services rendered	7.25	\$1,377.50	

item A

(859) 344-1188 Fax: (859) 578-3869 Tax I.D.# 61-1348045

#### Northern Kentucky Water District P.O. Box 18640 Erlanger, KY 41018-0640 Jack Bragg

August 19, 2011

In Reference To:Water Quality & Production Client #NKW01/GN002

Invoice #49316

Professional Services

- 4/4/2011 BCD Review proposed communication and resolution for Water State Revolving Fund action; draft proposed revisions to same; emails with A. Kramer regarding same.
- 4/20/2011 BCD Continue legal research on bidding preference issues for chemical bidders; telephone call to deputy general counsel for Kentucky Procurement regarding same; review summary of applicable preferences for chemical bidders; telephone calls and emails with B. Wulfeck regarding same.

For professional services rendered

Hrs/Rate	4	<u>Amount</u>	
0.75 190.00/hr		142.50	RNC
1.50 190.00/hr	$\checkmark$	/ 285.00	р74 Р

\$427.50

2.25

item B

(859) 344-1188 Fax: (859) 578-3869 Tax I.D.# 61-1348045

### Northern Kentucky Water District P.O. Box 18640 Erlanger, KY 41018-0640

Jack Bragg

August 22, 2011

### In Reference To:**Water Quality & Production** Client #NKW01/GN002

Invoice #49334

Professional Services

		<u>Hrs/Rate</u> Amount	
7/11/2011 BCD	Review UK confidentiality agreement; voicemail with A. Kramer regarding same.	0.25 / 47.50 47.50	<sup>k</sup> c
7/12/2011 BCD	Telephone calls and emails with A. Kramer regarding UK research project and confidentiality agreement; review and revision to agreement.	1.25 237.50 190.00/hr	
7/18/2011 BCD	Emails with UK representatives and A. Kramer regarding contract execution.	0.25	t"L
For	professional services rendered	1.75 <b>\$332.50</b>	

item C

#### **Hemmer DeFrank PLLC**

Suite 500 250 Grandview Drive Ft. Mitchell, KY 41017

(859) 344-1188 Fax: (859) 578-3869 Tax I.D.# 61-1348045

Northern Kentucky Water District Attn: Jack Bragg P.O. Box 18640 Erlanger, KY 41018-0640

April 22, 2011

### In Reference To:**Engineering & Distribution** Client #NKW01/GN003

Invoice #48522

Professional Services

		Hrs/Rate Amount
12/1/2010 BCD	Review City of Covington interlocal coop agreement; emails regarding same.	0.75 /142.50 R 24 190.00/hr
12/3/2010 BCD	Telephone calls and emails with S. Shepherd regarding Messer responses; review correspondence regarding same; review ATC response.	0.75 / 142.50 PA c 190.00/hr
12/7/2010 BCD	Review Malone and Newport easements; emails with J. Scheben regarding same.	0.25 / 47.50 RA 190.00/hr R
BCD	Emails and telephone calls with S. Shepherd regarding Steelman line, project payment bond and possible lien; review related contract documents and correspondence.	0.50
12/8/2010 BCD	Review site and title certificates for DWSRF project at Ripple Creek to Main Street; telephone calls and correspondence with S. Broering regarding same.	0.75 / 142.50 K 2 190.00/hr
12/9/2010 BCD	Revisions to certificate for DWSRF loan; prepare and execute original; forward to S. Shepherd.	0.50 95.00 RA 190.00/hr
12/14/2010 BCD	Review CH2M Hill draft report; emails regarding same.	0.25 × 47.50 × 2 190.00/hr
12/16/2010 BCD	Review Hill agreement related to code issue for concrete; emails regarding same.	0.50 / 95.00 RH 190.00/hr こ

4.

item d

Northern Kentucky Water District

## Page 2

÷ .

.

F

		-	Hrs/Rate	Amount	
12/17/2010	BCD	Emails and telephone calls regarding ATC testing; review and revisions to letters to Messer/BCI regarding work resumption and testing issues.	2.00 190.00/hr	J 380.00	RH
12/22/2010	TAL√	Research KY state manuals on eminent domain practices.	0.75 145.00/hr	108.75	R
	BCD	Telephone calls and emails with B. Kuper regarding Cory Drive easement; review vesting deed and KY SOS record; revisions to easement to reflect general partnership.	0.30 190.00/hr	57.00	ezt
12/23/2010	BCD	Review letter from N. Winnike regarding out of spec concrete.	0.25 190.00/hr	J 47.50	275
12/27/2010	TAL 🔨	Review Fort Mitchell and Independence ICAs and project agreements and compare with Elsmere draft submitted to AG; research KY state manuals regarding eminent domain.	0.75 145.00/hr	108.75	2)X C
	BCD	Finalize draft of memo to commissioners regarding concrete issue; emails and telephone calls regarding same.	2.75 190.00/hr	✓ 522.50	RAC
12/28/2010	BCD	Telephone calls and emails with R. Lovan and R. Harrison regarding concrete update; finalize memo regarding same.	0.50 190.00/hr	V 95.00	RA
12/29/2010	TAL~	Telephone call with Ryan Hallaran; Prepare Covington ICA for submittal to Attorney General.	0.25 145.00/hr	√ 36.25	RH
	BCD	Numerous telephone calls and emails with client regarding concrete issue, review and revisions to Messer correspondence related to same.	3.25 190.00/hr	.√617.50 ∕	r7t
12/30/2010	TAL 🗸	Review KY Eminent Domain Act.	0.25 145.00/hr	<b>√</b> 36.25	27
	BCD	Telephone calls and emails with S. Shepherd regarding latest low compression strength results.	0.25 190.00/hr	√ 47.50	PZ.
	Sub	total of charges		\$2,864.50	
	For	professional services rendered	15.55	\$2,864.50	

nemmer Derrank PLLC Suite 500 250 Grandview Drive Ft. Mitchell, KY 41017

(859) 344-1188 Fax: (859) 578-3869 Tax I.D.# 61-1348045

Northern Kentucky Water District Attn: Jack Bragg P.O. Box 18640 Erlanger, KY 41018-0640

April 22, 2011

In Reference To:**Engineering & Distribution** Client #NKW01/GN003

Invoice #48528

Additional Charges :

	Total costs advanced	\$99.92	
	Federal Express delivery to the Kentucky Secretary of State on 1/10/11.	6.64	pac
	Federal Express delivery to the Kentucky Secretary of State on 1/05/11.	6.64	lope
	Federal Express delivery to Office of The Attorney General on 1/04/11.	6.64	pre
	Costs advanced to the Kenton County Clerk for fees to record City of Covington Interlocal Cooperation Agreement per requirements of Interlocal Cooperation Act on 1/10/11.	40.00	RNA C
1/31/2011	Costs advanced to the Kenton County Clerk for fees to record City of Elsmere Interlocal Cooperation Agreement per requirements of Interlocal Cooperation Act on 1/10/11.	<b>40.00</b>	,
		Amount	

em e

riemmer verrank PLLC Suite 500 250 Grandview Drive Ft. Mitchell, KY 41017

(859) 344-1188 Fax: (859) 578-3869 Tax I.D.# 61-1348045

Northern Kentucky Water District Attn: Jack Bragg P.O. Box 18640 Erlanger, KY 41018-0640

April 25, 2011

### In Reference To: Engineering & Distribution Client #NKW01/GN003

Invoice #48536

**Professional Services** 

		Hrs/Rate Amount
3/1/2011 BCD	Telephone calls with B. Kuper and A. Ament regarding easement and dedication and acceptance of drives.	0.50 95.00 R 190.00/hr
3/2/2011 BCD	Review and revisions to Ridge Valley easement based on concerns raised by A. Ament; telephone calls and emails with B. Kuper regarding same.	0.75 142.50 CA 190.00/hr R
3/3/2011 TAL	Review and draft revisions to ICA base forms creating mirror agreements where District reimburses SD1 and vice versa.	1.25 / 181.25 Rt 145.00/hr
3/7/2011 TAL	Draft revisions to SD1 Interlocal Cooperation Agreement to provide alternate bidding and reimbursement procedures.	0.50 / 72.50 Rr <sup>4</sup> c. 145.00/hr
3/11/2011 BCD	Telephone call from B. Kuper regarding Ament easement; telephone call to A. Ament regarding same.	0.50 / 95.00 Pr
3/14/2011 BCD	Telephone call from J. Scheben regarding indemnity for Ament subdivision and injury on drive; telephone call from and telephone call to A. Ament regarding easement question.	0.50 95.00 By 190.00/hr R
3/15/2011 BCD	Telephone calls with B. Kuper regarding copper bid and procurement issue; review bid for insurance; perform legal research on same; telephone call to Kentucky Procurement Department.	1.00 190.00 P
3/16/2011 BCD	Telephone call from B. Kuper regarding easement language for owner concerned of impact on Medicaid planning; draft language for same; review deed to complete same.	0.50 $\sqrt{95.00}$ $R^{3}$ 190.00/hr R

.

item f

#### Northern Kentucky Water District Page 2 Hrs/Rate Amount 57.00 3/16/2011 BCD Telephone calls from A. Ament regarding liability protection under 0.30 190.00/hr easement. BCD Telephone call from and telephone call to City of Ft. Mitchell attorney: 0.25 47.50 email to John and Kyle regarding new Interlocal Coop agreements to 190.00/hr Ft. Mitchell. 3/21/2011 TAL 0.25 Review City of Fort Mitchell ICA and Project Agreement. 36.25 145.00/hr 3/22/2011 BCD Revisions to White Pine Villa backfill agreement; telephone calls and 0.50 95.00 emails with J. Scheben regarding same. 190.00/hr 3/28/2011 TAL Review and draft revisions to Fort Mitchell ICA from R. Ziegler. 0.25 36.25 145.00/hr BCD Emails with Ft. Mitchell City attorney and T. Lynch regarding Interlocal 0.25 190.00/hr Coop changes. 3/30/2011 TAL / Review and draft revisions to Garrard Street project agreement 0.50 72.50 pursuant to the Covington ICA; review revised Fort Mitchell ICA and 145.00/hr draft email to K. Ryan. Subtotal of charges \$1,358.25 For professional services rendered 7.80 \$1.358.25 Additional Charges : JB C 3/17/2011 Federal Express delivery to Hon. Ryan Halloran on 2/23/11. 6.89 Federal Express delivery to the N. KY Water District on 2/23/11. 6.89 L+C Federal Express delivery to Mr. Kyle Ryan on 3/01/11. 6.89 RAC Federal Express delivery to Steve Broering on 3/02/11. 6.89 **Total costs advanced** \$27.56 Total amount of this bill \$1,385.81

### Hemmer DeFrank PLLC Suite 500

250 Grandview Drive Ft. Mitchell, KY 41017

(859) 344-1188 Fax: (859) 578-3869 Tax I.D.# 61-1348045

Northern Kentucky Water District Attn: Jack Bragg P.O. Box 18640 Erlanger, KY 41018-0640

August 19, 2011

In Reference To:**Engineering & Distribution** Client #NKW01/GN003

Invoice #49317

**Professional Services** 

		/	Hrs/Rate	Amount	
4/6/2011	TAL√	/ Prepare Independence Interlocal Coop Agreement for submittal to KY Secretary of State.	0.25 145.00/hr	36.25	RHC
4/8/2011	TAL∨	Prepare Interlocal Coop Agreement between NKWD and City of Independence for recording at Kenton Co. Clerk's office.	0.25 145.00/hr	36.25	RAC
4/11/2011	TAL∖	Prepare Fort Mitchell and Edgewood Interlocal Coop Agreements for submittal to Attorney General.	0.25 145.00/hr	36.25	RA
4/12/2011	BCD	Emails with B. Kuper regarding preference statute and impact on billing statement bidders; research Louisiana bidding statutes.	0.25 190.00/hr	√ 47.50	RAP
4/18/2011	BCD	Telephone calls and emails with K. Ryan regarding Ft. Mitchell Silver Avenue apparent low bidder; review related specifications in bid packet; conference call regarding same.	0.75 190.00/hr	142.50	rnt P
4/19/2011	BCD	Review chemical bidder resident status; research related state preference laws; telephone call to Kentucky Procurement Office regarding same, include West Virginia preference.	0.75 190.00/hr	142.50	<sup>рж</sup> р
	BCD	Review City of Covington reimbursement agreement for milling and paving; emails with J. Broering regarding same.	0.25 190.00/hr	<b>47.50</b>	RIA
4/20/2011	TAL∨	Prepare final recorded Independence ICA for submittal to NKWD.	0.25 145.00/hr	J 36.25	RA
	Sub	total of charges		\$525.00	
		professional services rendered	3.00	\$525.00	

item g

Northern Kentucky Water District

~

- er (5

Additional Charges :

	Total amount of this bill		\$586.09
	Total costs advanced		\$61.09
	Federal Express delivery to Mr. Kyle Ryan on 04/20/11.	C	7.03
	Federal Express delivery to the Office of Attorney General on 04/11/11.	RHC	7.03
	Federal Express delivery to the Kentucky Secretary of State on 04/04/1	1. Ruc	√ 7.03
4/29/2011	Costs advanced to the Kenton County Clerk for fees to record an Interlo Agreement on 4/08/11.	ocal Cooperation RAC	40.00
			Amount

Remit Payment To: Hemmer DeFrank PLLC 250 Grandview Drive, Suite 500 Ft. Mitchell, Kentucky 41017 Page 2

e

(859) 344-1188 Fax: (859) 578-3869 Tax I.D.# 61-1348045

Northern Kentucky Water District Attn: Jack Bragg P.O. Box 18640 Erlanger, KY 41018-0640

August 19, 2011

In Reference To: Engineering & Distribution Client #NKW01/GN003

Invoice #49323

**Professional Services** 

		Hrs/Rate <u>Amount</u>
5/4/2011 BCD	Emails with J. Scheben regarding Barrington agreement revisions;	0.50
5/6/2011 BCD	Review and revisions to storm water and drainage easement for Barrington; emails and telephone calls with J. Scheben regarding same. $\ensuremath{\beta}$	1.00 190.00 190.00/hr
5/9/2011 BCD	Email and telephone call with B. Kuper regarding Caldwell easement; review same; discuss issues with minor guardians.	0.25 \/47.50 - 190.00/hr
5/11/2011 BCD	Telephone call from B. Kuper regarding Right of Entry agreements for $\mathcal{Q}^*$ water main project needing repair; review and revisions to agreements $\mathcal{L}$ related to same.	0.50
5/16/2011 TAL	Prepare Fort Mitchell and Edgewood ICAs for submittal to KY	0.25 √ 36.25 145.00/hr
5/19/2011 TAL	Prepare Fort Mitchell and Edgewood Interlocal Cooperation	0.25 / 36.25 145.00/hr
5/20/2011 BCD	Research conflict of interest matter related to District employees child working for consultant; email to R. Harrison regarding same; meeting with T. Lynch regarding further research on KY statutory prohibitions.	1.25 237.50 P14
BCD	Review Right of Entry document; provide alternate hold harmless Janguage to B. Kuper.	0.25 √ 47.50 ℓ <sup>+</sup> ↔ 190.00/hr
5/23/2011 TAL $^{ m \vee}$	/ Review and draft revisions to Eastern Ave. Project Agreement.	0.25 36.25 f <sup>y</sup> 145.00/hr

item h

Northern Kentucky Water District

1.,

z

	Hrs/Rat	<u>e Amount</u>	
5/25/2011 TAL $\sqrt{\text{Research materiality of deviations from bid specifications.}}$	1.7 145.0		r.vp
BCD Telephone call from attorney for Lang Enterprises regarding revision to easement; email regarding acceptable changes; email to J. Scheben regarding status.	is 0.5 190.0		RATE
5/27/2011 TAL Prepare Alexandria ICAs for submittal to KY Secretary of State.	0.2 145.0		KAC.
TAL $$ Research law regarding material deviations from bid requirements.	1.2 145.0		kur P
5/31/2011 TAL Draft research memo to B. Dunham regarding waiver of bid defects.	0.5 145.0	V	r r
Subtotal of charges		\$1,460.00	
For professional services rendered	8.7	5 <b>\$1,460.00</b>	
Additional Charges :			
5/31/2011 Costs advanced to the Kenton County Clerk for fees to record Interlocal Co Agreement between NKWD and City of Edgewood on 5/19/11.	operation R	tc √ 40.00	
Costs advanced to the Kenton County Clerk for fees to record Interlocal Co Agreement between NKWD and City of Fort Mitchell on 5/19/11.	operation	£7℃√ 40.00	
Federal Express delivery to the Office of Attorney General on 5/11/11.	¢	JHc √ 7.16	
Federal Express delivery to the Kentucky Secretary of State on 5/16/11.	1	€7.16	
Total costs advanced		\$94.32	
Total amount of this bill		\$1,554.32	

v

۰.

.

(859) 344-1188 Fax: (859) 578-3869 Tax I.D.# 61-1348045

Northern Kentucky Water District Attn: Jack Bragg P.O. Box 18640 Erlanger, KY 41018-0640

August 19, 2011

In Reference To:**Engineering & Distribution** Client #NKW01/GN003

Invoice #49328

**Professional Services** 

/	<u>Hrs/Rate</u> <u>Amount</u>
6/1/2011 TAL Prepare Interlocal Cooperation Agreement between District and City of Alexandria for recordation in Campbell County.	0.25 36.25 C 145.00/hr
6/3/2011 BCD Emails regarding Caldwell vesting deed; review same; discuss minor guardian issue.	0.25 47.50 Pr 190.00/hr
6/14/2011 BCD Review and revision to easements; execute as preparer; note and email to S. Broering regarding A. Clarkson interest.	0.50 95.00 <sup>(2)*</sup> <del>(2)</del> * <del>(2)</del> * <del>(2)*</del> <del>(2)*</del>
6/15/2011 TAL Review and draft revisions to Interlocal Coop Agreement with City of Newport.	0.25 36.25 (L+C 145.00/hr
6/16/2011 TAL $\sqrt{Research}$ fee title ownership of firehouse property.	0.25 36.25 <sup>1C°</sup> c 145.00/hr
6/21/2011 TAL Uraft revisions to water main easement with Ryland Heights Fire Dept.; review easement legal description and survey plat; draft Encroachment Agreement regarding owner's request to install swimming pool.	2.50 362.50 FFR 145.00/hr
6/28/2011 TAL Review original Water Supply Agreement; draft first amendment.	0.75 / 108.75 145.00/hr
BCD Telephone calls and emails with J. Scheben regarding encroachment agreement for fill and sign; revision to same.	0.75 / 142.50 P.72 190.00/hr
6/29/2011 TAL Research KY law regarding scope of prescriptive easements.	0.75 /108.75 月 145.00/hr 2

item 1

Northern Kentucky Water District			
6/29/2011 BCD Review and revision to Viox contingency agreement amendment; 0.25 email to J. Scheben regarding same. 190.00/h		<u>nount</u> 17.50	fit c
Subtotal of charges	\$1,02	21.25	
For professional services rendered 6.50	\$1,02	21.25	,
Additional Charges :			
6/15/2011 Costs advanced to the Campbell County Clerk for fees to record a Interlocal Cooperation Agreement between NKWD and the City of Alexandria on 6/02/11.	<u>ر</u> ،	34.00	64
6/21/2011 Federal Express delivery to Mr. Kyle Ryan on 5/27/11.	$\checkmark$	7.16	RNZ
Federal Express delivery to the Kentucky Secretary of State on 5/27/11.	$\checkmark$	7.16	R74c
6/30/2011 Federal Express delivery to Mr. Steve Broering on 6/14/11.	✓ .	12.60	PAC
Federal Express delivery to Mr. Kyle Ryan on 6/20/11.	V	7.20	RNC
Total costs advanced	\$6	68.12	
Total amount of this bill	\$1,08	89.37	

٠

•

1

,

-

11 h

(859) 344-1188 Fax: (859) 578-3869 Tax I.D.# 61-1348045

Northern Kentucky Water District Attn: Jack Bragg P.O. Box 18640 Erlanger, KY 41018-0640

August 22, 2011

In Reference To:**Engineering & Distribution** Client **#**NKW01/GN003

Invoice #49335

Professional Services

Amount Hrs/Rate 7/6/2011 BCD Telephone call from and telephone call to B. Kuper regarding Tuscany 0.50 95.00 easement; review same; advise not to include language regarding 190.00/hr Grantor's ability to use main for future development. 332.50 7/11/2011 BCD Review KIA grant agreement for Walton extension; telephone call to J. 1.75 J Scheben regarding same; review ancillary certificates; revisions to 190.00/hr Walton agreement; emails regarding same. 7/19/2011 BCD Review and revisions to encroachment agreement; emails and 0.50 95 00 meeting with G. Napier regarding extent and location of encroachment. 190.00/hr 7/21/2011 TAL  $\sqrt{\text{Research Interlocal Cooperation Act regarding recording in multiple}}$ 0.25 36.25 counties: email to K. Rvan and prepare Alexandria Interlocal Coop 145.00/hr Agreement for recording in Kenton County. 7/22/2011 BCD Review and revisions to encroachment agreement for Brentwood; 0.75 emails to G. Napier regarding same and additional considerations. 190.00/hr Emails and telephone calls with J. Scheben regarding Military Parkway 0.50 \ 7/25/2011 BCD license agreement; review license and related documents; perform 190.00/hr quick legal research on same. Review Brookstone plat: email and voicemail to G. Napier regarding 0.25 7/28/2011 BCD 190.00/hr legal description to use. BCD Telephone call from J. Scheben regarding temporary agreement for 0.75 Military Parkway access; review and revisions to same; emails 190.00/hr regarding same.

1 tem

Northern Kentucky Water District		Page	2
	<u>Hours</u>	Am	ount
Subtotal of charges		<u>\$98</u>	<u> 36.25</u>
For professional services rendered	5.25	\$98	36.25
Additional Charges :			
7/29/2011 Costs advanced to the Kenton County Clerk for fees to record Interlocal Cooperation Agreement between NKWD and City of Alexandria on 7/21/11.	RAC		34.00
7/31/2011 Federal Express delivery to Mr. Richard Harrison on 6/30/11.	p72	$\checkmark$	7.20
Total costs advanced		\$4	11.20
Total amount of this bill		\$1,02	27.45

· · · ·

.

.

e

(859) 344-1188 Fax: (859) 578-3869 Tax I.D.# 61-1348045

Northern Kentucky Water District Attn: Jack Bragg P.O. Box 18640 Erlanger, KY 41018-0640

November 22, 2011

In Reference To:**Engineering & Distribution** Client **#**NKW01/GN003

Invoice #50027

Professional Services

			Hrs/Rate	Amount	410
8/4/2011	TAL	Telephone call with B. Harthun; review certificate regarding project completion.	0.25 v 145.00/hr	36.25	KAC
8/8/2011	BCD	Emails with K. Ryan regarding Coomer Construction bad standing; review bid packet and secretary of state information regarding same; confirm bidder is sole proprietor with d/b/a assumed name.	0.25 190.00/hr	47.50	€Ę
8/19/2011	TAL	Prepare Newport Interlocal Cooperation Agreement for submittal to Attorney General's office.	0.25     √ 145.00/hr	36.25	
	BCD	Review and revisions to license for encroachment agreement on Military Parkway; email with J. Scheben regarding same.	0.50   ∨ 190.00/hr	95.00	RHE
8/29/2011	BCD	Review spider line agreement; execute and forward to G. Napier; emails regarding same.	0.25 / 190.00/hr	, 47.50	pri L
	Sub	ototal of charges		\$262.50	
	For	professional services rendered	1.50	\$262.50	
	Additi	onal Charges :			
8/23/2011	Feder	al Express delivery to Mr. Kyle Ryan on 8/05/11.		/ 7.13	¢
8/31/2011	Feder	al Express delivery to Hon. Ryan Halloran on 8/19/11.		7.13	S
	Tot	al costs advanced	-	\$14.26	

item K

Northern Kentucky Water District

Total amount of this bill

.

.

Page

2

(859) 344-1188 Fax: (859) 578-3869 Tax I.D.# 61-1348045

Northern Kentucky Water District Attn: Jack Bragg P.O. Box 18640 Erlanger, KY 41018-0640

November 22, 2011

In Reference To: Engineering & Distribution Client #NKW01/GN003

Invoice #50032

**Professional Services** 

Hrs/Rate Amount 1.25 9/7/2011 BCD Review Agreed Order for water main project approval rights; 237.50 telephone call to A. Kramer regarding proposed revisions; revisions to 190.00/hr Agreed Order, email same. 9/8/2011 BCD Telephone calls and meeting with S. Broering to execute drainage and 0.25 storm water easement for Barrington tank; review and execute 190.00/hr easement. 0.50 95.00 9/20/2011 BCD Review and revisions to Blood Hound utility marking agreement; 190.00/hr emails with K. Ryan regarding same. 9/21/2011 BCD Telephone call from A. Kramer regarding masonry problems. 0.25 190.00/hr 9/22/2011 BCD Emails with attorney from homeowner regarding release of 0.40 assessment; meeting with EJA regarding same; telephone call to J. 190.00/hr Scheben and email to G. Napier regarding same. BCD Review prior deeds and probate records for Hilda Hofstetter; prepare 0.60 190.00/hr proper grantor language for easement based on same; emails with B. Kuper regarding same. 9/26/2011 BCD Review and revisions to City of Walton agreement to address 0.50 extensions and laterals; telephone call to and emails with R. Harrison 190.00/hr regarding same.

item

Northern Kentuck	/ Water District	Pa	ige 2	
		Hrs/Rate	Amount	RNA
9/26/2011 EJA	Phone calls to and from Linda Schaffer with Keating, Meuthing & Klekamp relative to William and Gertrude Upton title examination and prior NKWD assessments for water services provided; conference with BCD regarding same.	0.25 145.00/hr	√ 36.25	-8,7
9/27/2011 BCD	Review Racke Spider Line Agreement; telephone call to J. Scheben regarding lack of marital status.	0.25 ∨ 190.00/hr	47.50	
9/28/2011 BCD	Review and execute spider line agreement for Tippenhauer Road; forward same to G. Napier.	0.25 ∨ 190.00/hr	47.50 /	P <sup>w</sup> C
9/29/2011 BCD	Emails with J. Scheben regarding exhibit to City of Walton amendment; review proposed exhibits.	0.25 190.00/hr	47.50	PX
Su	btotal of charges		\$891.25	
For	r professional services rendered	4.75	\$891.25	

.

Se . 1 . 15

#### Hemmer DeFrank PLLC Suite 500 250 Grandview Drive Ft. Mitchell, KY 41017

(859) 344-1188 Fax: (859) 578-3869 Tax I.D.# 61-1348045

## **Northern Kentucky Water District** Attn: Jack Bragg P.O. Box 18640 Erlanger, KY 41018-0640

November 22, 2011

## In Reference To: Engineering & Distribution Client #NKW01/GN003

Invoice #50036

## **Professional Services**

	Hrs/Rate	Amount	ait
10/11/2011 BCD Review revised version of Agreed Order on main test A. Kramer regarding same.	ing; emails with 0.25 190.00/hr	√ 47.50	<sup>10.</sup> 5
TAL Review project agreement for sidewalk replacement w	with City of Fort 0.25 145.00/hr	<b>√</b> 36.25	RHC
10/12/2011 TAL Prepare Newport Interlocal Coop Agreement for filing Secretary of State.	with KY 0.25 145.00/hr	<ul><li>✓ 36.25</li></ul>	RY
10/13/2011 BCD Emails with A. Kramer regarding company developmed developed software; perform legal research related to copyrights in source code and ability to share code wirights.	o underlying 190.00/hr	√332.50	RH C
10/17/2011 BCD Review interlocal co-op agreements executed by Atto sign preparation statement; meet with T. Lynch regard same.		<ul><li>✓ 47.50</li></ul>	R* S
TAL Prepare Newport Interlocal Coop. Agreement for filing County clerk.	g with Campbell 0.25 145.00/hr	$\sqrt{36.25}$	Rrc
10/24/2011 BCD Review City of Walton revisions; review original agree same; email to J. Scheben regarding same.	ements related to 0.50 190.00/hr	<b>V</b> 95.00	ft c
10/26/2011 BCD Email from and telephone call to G. Napier regarding agreement for Benge; begin review and revision to sa		√142.50	RAC
10/27/2011 BCD Telephone calls and emails with G. Napier regarding agreement; revisions to agreement based on same.	Spiderline 0.25 190.00/hr	√ 47.50	R <sup>W</sup> L

item M

Northern Kentucky Water District		Page	2
	Hours		ount
Subtotal of charges			<u>1.25</u>
For professional services rendered	4.50	\$82	1.25
Additional Charges :			
10/31/2011 Costs advanced to the Kenton County Clerk for fees to record Interlocal Coopera Agreement between NKWD and City of Newport on 10/17/11.	tion Q	A ~ / 4	0.00
Costs advanced to the Campbell County Clerk for fees to record Interlocal Coope Agreement between NKWD and City of Newport on 10/17/11.	ration	3	4.00
Costs advanced to the Campbell County Clerk for additional recording fees for re- of Newport Interlocal Cooperation Agreement on 10/21/11.	cording Cit	y fr	3.00
Total costs advanced		\$7	7.00
Total amount of this bill		\$89	8.25

.

.

,

.

#### Hemmer DeFrank PLLC Suite 500 250 Grandview Drive Ft. Mitchell, KY 41017

(859) 344-1188 Fax: (859) 578-3869 Tax I.D.# 61-1348045

# Northern Kentucky Water District Attn: Jack Bragg P.O. Box 18640 Erlanger, KY 41018-0640

December 02, 2011

## In Reference To: Engineering & Distribution Client #NKW01/GN003

Invoice #50101

**Professional Services** 

		Hrs/Rate	Amount	40
11/2/2011 BCD	Telephone calls and emails regarding double frontage lot with G. Napier; review documents and drawings regarding same.	0.75 190.00/hr	J 142.50	R.C
11/3/2011 BCD	Review and revision to double frontage agreement for Schlosser; emails regarding same.	0.75 190.00/hr	√142.50 √	P <sup>*</sup> c
11/14/2011 BCD	Telephone calls regarding assessment lien; research statute of limitations for such lien foreclosures.	0.50 190.00/hr	√ 95.00	RAR
11/15/2011 BCD	Telephone calls with title company regarding statute of limitations for water assessment lien.	0.40 190.00/hr	76.00	RHR
11/16/2011 BCD	Telephone call to and telephone call from C. Pangburn; email from and telephone call to G. Napier; perform legal research on prevailing wage issue related to bids below \$250k threshold; telephone call to Kentucky labor Cabinet regarding same.	2.25 190.00/hr	427.50	鹛
11/21/2011 BCD	Telephone call from and telephone call to S. Broering regarding recording requirements for spider line agreement; perform legal research regarding same.	0.75 190.00/hr	√142.50	pH C
11/22/2011 BCD	Telephone call to Campbell County Clerk regarding requirements for spider line agreement; email to same; follow up telephone calls with Clerk and S. Broering regarding same.	0.75 190.00/hr	√ 142.50	f t
11/28/2011 BCD	Review proposed non-disclosure agreement with ID Modeling; email to A. Kramer regarding necessary revisions.	0.30 190.00/hr	J <sub>57.00</sub>	P*C

. •

item n

Northern Kentucky	v Water District	· F	Page 2	
		Hrs/Rate	Amount	04
11/30/2011 TAL	Review Project Agreement for Silver Ave. Sidewalk and Water Main Extension.	0.25 145.00/hr	36.25	°C
BCD	Review proposed letter to Danis Construction; emails with J. Diering and R. Harrison regarding same; meeting with R. Harrison regarding spec. book.	0.50 190.00/hr	95.00	RN C
Su	btotal of charges		\$1,356.75	
For	r professional services rendered	7.20	\$1,356.75	
Additi	onal Charges :		~	
11/30/2011 Feder	al Express delivery to the Kentucky Secretary of State on 10/14/11.		7.11	C
Tot	al costs advanced		\$7.11	
Tot	al amount of this bill	<u></u>	\$1,363.86	$\checkmark$

.

Hemmer DeFrank PLLC Suite 500 250 Grandview Drive Ft. Mitchell, KY 41017

(859) 344-1188 Fax: (859) 578-3869 Tax I.D.# 61-1348045

Northern Kentucky Water District P.O. Box 18640 Erlanger, KY 41018-0640 Jack Bragg

August 19, 2011

In Reference To:**Customer Service** Client #NKW01/GN004

Invoice #49318

**Professional Services** 

	Hrs/Rate	<u>Amount</u>	•
4/4/2011 TAL $V$ Research rules of small claims court in Kenton and Campbell counties.	0.75 190.00/hr	142.50	JB C
4/5/2011 BCD Email to J. Stanton regarding small claims actions.	0.25 190.00/hr	47.50	OF C
For professional services rendered	1.00	\$190.00	

item o

(859) 344-1188 Fax: (859) 578-3869 Tax I.D.# 61-1348045

Northern Kentucky Water District P.O. Box 18640 Erlanger, KY 41018-0640 Jack Bragg

August 19, 2011

In Reference To:**Customer Service** Client #NKW01/GN004

Invoice #49324

Professional Services

		<u>Hrs/Rate</u>	Amount	0
5/12/2011 BCD	Telephone call from representatives of National regarding Badger Meter settlement; telephone call to C. Wetherall regarding same.	0.50 190.00/hr	95.00	P
5/27/2011 BCD	Emails regarding SD1 letter regarding shutoff for storm water non-payment; review letter regarding same; telephone call to J. Bragg and R. Lovan regarding same.	0.50 190.00/hr	95.00	JB S
Foi	professional services rendered	1.00	\$190.00	

item p

(859) 344-1188 Fax: (859) 578-3869 Tax I.D.# 61-1348045

Northern Kentucky Water District P.O. Box 18640 Erlanger, KY 41018-0640 Jack Bragg

August 19, 2011

In Reference To:**Customer Service** Client #NKW01/GN004

Invoice #49329

Professional Services

6/7/2011 BCD Telephone call from client regarding disconnect of Ludlow Bromley Y.C.; perform legal research regarding same; email summarizing same.

For professional services rendered

<u>Hrs/Rate</u> <u>Amount</u> 1.50 285.00 190.00/hr

1.50 \$285.00

item q

(859) 344-1188 Fax: (859) 578-3869 Tax I.D.# 61-1348045

Northern Kentucky Water District P.O. Box 18640 Erlanger, KY 41018-0640 Jack Bragg

August 22, 2011

In Reference To:Customer Service Client #NKW01/GN004

Invoice #49336

Professional Services

7/5/2011 BCD Review research from T. Lynch regarding ability to add curb-stop under prescriptive easement; voicemail to C. Wetherell regarding sąme.

7/7/2011 TAL Follow-up research on correlative rights of easement holders and landowners.

For professional services rendered

Hrs/Rate	Amount	
0.25 190.00/hr	47.50	TB C
2.50 190.00/hr	475.00	J.
2.75	\$522.50	

item r

(859) 344-1188 Fax: (859) 578-3869 Tax I.D.# 61-1348045

Northern Kentucky Water District P.O. Box 18640 Erlanger, KY 41018-0640 Jack Bragg

November 22, 2011

In Reference To:**Customer Service** Client #NKW01/GN004

Invoice #50033

**Professional Services** 

		<u>Hrs/Rate</u>	<u>\mount</u>	
9/14/2011 BCD	Email from J. Bragg regarding various collection questions; perform initial legal research regarding same; email to T. Lynch regarding same.	1.20 190.00/hr		
9/19/2011 TAL	Review KAR Regulations and NKWD Tariff regarding water utility termination of service.	0.50 190.00/hr 0.75 190.00/hr	95.00	<del></del> С
9/22/2011 TAL	Review KAR regulations and NKWD Tariff regarding rights to terminate service; telephone calls with PSC Consumer Services Division.			
9/26/2011 TAL	Review NKWD Tariff and KAR regulations regarding termination of water service for delinquent debt; draft memorandum regarding research results.	0.25 190.00/hr		
9/28/2011 TAL	Telephone call with G. Wuetcher of Public Service Commission; draft memorandum to B. Dunham.	0.50 190.00/hr	95.00	7B C
For	professional services rendered	3.20 \$	608.00	

item 5

## Hemmer DeFrank PLLC

Suite 500 250 Grandview Drive Ft. Mitchell, KY 41017

(859) 344-1188 Fax: (859) 578-3869 Tax I.D.# 61-1348045

Northern Kentucky Water District P.O. Box 18640 Erlanger, KY 41018-0640 Jack Bragg

April 22, 2011

In Reference To:**Human Resources** Client #NKW01/GN005

Invoice #48524

Professional Services

		Hrs/Rate	Amount	0
12/3/2010 BCD	Review Notice of Award for janitorial services; review bid packet to complete analysis; advise Bob of necessary revisions to Notice of Award and need to include general conditions.	0.75 190.00/hr	142.50	7 <b>P</b>
12/15/2010 BCD	Finalize initial review and revisions to employee handbook; email and telephone call to B. Buhrlage regarding same.	3.50 190.00/hr	665.00	7B A
Sul	ototal of charges	-	\$807.50	
For	professional services rendered	4.25	\$807.50	

Remit Payment To: Hemmer DeFrank PLLC 250 Grandview Drive, Suite 500 Ft. Mitchell, Kentucky 41017 item t

#### Hemmer DeFrank PLLC

Suite 500 250 Grandview Drive Ft. Mitchell, KY 41017

(859) 344-1188 Fax: (859) 578-3869 Tax I.D.# 61-1348045

Northern Kentucky Water District P.O. Box 18640 Erlanger, KY 41018-0640 Jack Bragg

April 22, 2011

In Reference To:Human Resources Client #NKW01/GN005

Invoice #48529

**Professional Services** 

		Hrs/Rate	Amount	/
2/9/2011 BCD	Telephone call from B. Buhrlage regarding FMLA request; perform research on eligibility to care for sibling; email to B. Buhrlage regarding same and advising same, to send written denial with explanation within five days of request.	1.50 190.00/hr	285.00 TB 14	
Sub	ototal of charges	-	\$285.00	
For	professional services rendered	1.50	\$285.00	

item u

(859) 344-1188 Fax: (859) 578-3869 Tax I.D.# 61-1348045

Northern Kentucky Water District P.O. Box 18640 Erlanger, KY 41018-0640 Jack Bragg

August 19, 2011

In Reference To:**Human Resources** Client #NKW01/GN005

Invoice #49319

Professional Services

		<u>Hrs/Rate</u>	<u>Amount</u>	
4/1/2011 BCD	Begin review of insurance consultant bid packet.	0.50 190.00/hr	95.00	P
4/4/2011 BCD	Review and revisions to RFQ packet for insurance brokers; telephone call to B. Buhrlage regarding same.	0.75 190.00/hr		P
4/5/2011 BCD	Email to B. Buhrlage regarding insurance brokerage RFQ.	0.25 190.00/hr	47.50	V
4/6/2011 BCD	Review and revisions to RFQ packet and consulting contract for insurance services; telephone calls and emails with B. Buhrlage regarding same.	1.25 190.00/hr	<u>_</u> 237.50	TB P
Sul	ototal of charges	-	\$522.50	
For	professional services rendered	2.75	\$522.50	

item V

(859) 344-1188 Fax: (859) 578-3869 Tax I.D.# 61-1348045

Northern Kentucky Water District P.O. Box 18640 Erlanger, KY 41018-0640 Jack Bragg

August 19, 2011

In Reference To:**Human Resources** Client #NKW01/GN005

Invoice #49330

**Professional Services** 

		Hrs/Rate	Amount	R
6/6/2011 BCD	Emails and telephone calls with B. Buhrlage and attorney's office for Marksberry garnishment; review garnishment for order.	0.50 190.00/hr	95.00	A A
6/7/2011 BCD	B. Buhrlage regarding same.	0.25 190.00/hr	47.50	UB A
BCD	Telephone calls with client regarding Kevin Carlisle matter; review $\mathcal{C}^{*}_{\mathcal{W}}$ correspondence regarding same.	0.50 190.00/hr	95.00	
6/10/2011 BCD	Telephone calls and emails with B. Buhrlage regarding Carlisle meeting and termination; review and revisions to termination notice and resignation.	( <sup>1</sup> 0.50 190.00/hr	95.00	
6/13/2011 BCD	Telephone call from B. Buhrlage regarding termination of employee; further review and revision to termination notice; attend at termination.	人 <sup>札</sup> 1.25 ド 190.00/hr	237.50	
Su	btotal of charges	-	\$570.00	
Fo	r professional services rendered	3.00	\$570.00	

item w

#### Hemmer DeFrank PLLC Suite 500

250 Grandview Drive Ft. Mitchell, KY 41017

(859) 344-1188 Fax: (859) 578-3869 Tax I.D.# 61-1348045

Northern Kentucky Water District P.O. Box 18640 Erlanger, KY 41018-0640 Jack Bragg

August 22, 2011

In Reference To:Human Resources Client #NKW01/GN005

Invoice #49337

## **Professional Services**

		Hrs/Rate	<u>Amount</u>	
7/7/2011 BCD	Finalize amendment to R. Lovan's employment contract; review original contract and prior amendment to complete same; email same to D. Collins and R. Lovan.	0.75 190.00/hr	142.50	JB H
	Revision to R. Lovan amendment to employment agreement.	0.25 190.00/hr	√ 47.50 √190.00	TB 17
7/20/2011 SRT~	Reviewed criteria considered by Northern Kentucky Water District as bearing on decision whether to include binding arbitration clause in employment agreements; email to B. Dunham addressing weight to be assigned to various factors	1.00 190.00/hr	<u>ر</u> 190.00	083 H
7/23/2011 BCD	Review and revisions to latest draft of employee handbook; email to B. Buhrlage regarding same.	1.50 190.00/hr	285.00	0B H
Sul	ototal of charges		\$665.00	
Foi	professional services rendered	3.50	\$665.00	

item x

(859) 344-1188 Fax: (859) 578-3869 Tax I.D.# 61-1348045

Northern Kentucky Water District P.O. Box 18640 Erlanger, KY 41018-0640 Jack Bragg

November 22, 2011

In Reference To:Human Resources Client #NKW01/GN005

Invoice #50028

Profe	ssional Services			Н
		Hrs/Rate	Amount	
8/7/2011 SRT	Prepared memorandum for B. Dunham regarding advantages and disadvantages of including mandatory arbitration in employment policy.	2.40 190.00/hr	456.00	
8/9/2011 BCD	Review and revision to memo regarding arbitration provisions in handbook; telephone calls and emails with Bob regarding same.	0.50 190.00/hr	95.00	75 H
BCD	Review and revision to PTO provision for handbook; telephone call from B. Buhrlage regarding same.	0.25 190.00/hr	J 47.50	TB 14
Su	btotal of charges		\$598.50	
Fo	r professional services rendered	3.15	\$598.50	

item y

#### Hemmer DeFrank PLLC Suite 500 250 Grandview Drive Ft. Mitchell, KY 41017

(859) 344-1188 Fax: (859) 578-3869 Tax I.D.# 61-1348045

Northern Kentucky Water District P.O. Box 18640 Erlanger, KY 41018-0640 Jack Bragg

November 22, 2011

In Reference To:Human Resources Client #NKW01/GN005

Invoice #50037

## **Professional Services**

		<u>Hrs/Rate</u>	Amount
10/25/2011 BCD	Telephone conference with insurance consultant regarding response to ad for RFPs; telephone call to and detailed voicemail to J. Bragg regarding same; review procurement guidelines regarding insurance services.	1.25 190.00/hr	√237.50 J <b>\$</b> ₽
Su	btotal of charges		\$237.50
For	r professional services rendered	1.25	\$237.50
Su	to ad for RFPs; telephone call to and detailed voicemail to J. Bragg regarding same; review procurement guidelines regarding insurance services.	190.00/hr	\$237.50

÷.,

item z

## STATEMENT OF ACCOUNT

ENT'D APR 2 0 2011

**P.O. MATCHED TO INVOICE** 

**RR MATCHED TO INVOICE** 

**RE-CALCULATE INVOICE** 

**VOUCHER**#

item aa

AMT

AMT AMT

AMT

4,73.00

John N. Hughes, PSC Attorney at Law 124 West Todd St. Frankfort, KY 40601

Invoice to: Northern Kentucky Water District % Jack Bragg Box 18640 Erlanger, KY 41018-0640

Date of Invoice: April 5, 2011 Invoice # 33111

	PAID AF	R 2 1 2011	ellusi
Date	Reference	Time (Hrs)	]
2/15/11	Review sub district orders re: PSC reporting requirements; draft response to RH re: reporting requirements, additional information for Annual Report	1.83	un OB
3/17	Tele. JB re: sub district information, BAN information for Annual Report revisions	.25	0< 08
3/18	Review Supreme Court order re: cross connections; message RL	.25	8- 00
3/21	Research cross connection tariff issues; draft revised tariff options	4.33	01 09
3/22	Draft cross connection tariff options	3.5	or so
3/24	Tele. RL re; cross connection tariff and potential legal issues; PSC rate order issues; Sanitation district cut-off tariff; draft additional cross connection tariff option	1.67	0~09
3/28	Review response to PSC re; monthly billing	.33	a or
3/29	Tele. Dave Koenig re: SD#1 tariff issues; tele RL, JB, RH re: PSC rate order meeting issues	1.75	0x 0g
Sub total		13.91 hrs @\$300.00 = \$4173.00	
Expenses		\$	
Total		\$ 4173.00	

VENDOR #

ACCT #

ACCT#\_

ACCT #/

ACCT #

\$33 - 8000 -079

4119/11

## STATEMENT OF ACCOUNT

·. 7

John N. Hughes, PSC Attorney at Law 124 West Todd St. Frankfort, KY 40601

Invoice to: Northern Kentucky Water District % Jack Bragg Box 18640 Erlanger, KY 41018-0640

'n in 0 9 2011 FNTD VOUCHER# VENDOR # AMT ACCT # AMT ACCT # ZMT АССТ # [ AIVIT -OU115588 ACCT # P.O. MATCHED TO INVOICE RR MATCHED TO INVOICE **RE-CALCULATE INVOICE** PAID JUN 11 2011

Date of Invoice: May 10, 2011 Invoice # 43011

Date	Reference	Time (Hrs)	
4/1	Conference w/PSC re: 2010-00094 issues	2.5	
4/5	Draft letter to PSC re: clarification of 2010-00094 issues; draft motion for extension to file cross connection tariff; prepare responses to AG re: TMTP ccn	2.33	
4/7	Responses to RL, RH re: cross connection issues; file letter w/PSC re: TMTP electronic filing deviation; Review TMPT ccn exhibits; message AK re: TMTP application; draft TMTP ccn application	5.67	
4/9	Tele. RL re: cross connection issues	.33	
4/11	Review revised TMTP exhibits; draft TMTP application; several messages AK re; TMTP; tele. PSC re; TMTP electronic filing;	4.83	
4/12	Review Open Records letter from Crestbrook; research Open records issues; prepare issues for Board meeting	2.16	
4/14	Tele. RL, RH, JB re; TMTP application and tariff issues; revise TMTP application	.67	
4/15	Research open records issues; cross connection issues	1.75	
4/18	Research cross connection tariff issues	.91	
4/19	Tele. David Koenig re; SD#1 tariff issues; tele BD re: open records issues	.33	c
4/20	Research filed tariff doctrine issues; open records; tariff enforcement/ liability	3.33	61

item ab

4/21	Board meeting	5.75	
4/22	Research PSC issues, litigation fees; settlement approval	1.25	
4/27	Tele. RL re: SD#1 issues; tele. RL, RH, JB re: SD#1 issues	.67	
4/28	Review Crestbrook demand letter; message RL	.16	
4/29	Tele. RL re: CC issues; tele. JB re: rate case issues; prepare and submit CC documents to BD	.59	
Sub total		33.23 hrs @\$300.00 = \$9969.00	
Expenses	Mileage Bd. Meeting	\$ 87.50	
Total		\$ 10,056.50	

2

3 F

۰.

010 08 6/9/11 633-8000-079

## STATEMENT OF ACCOUNT

John N. Hughes, PSC Attorney at Law 124 West Todd St. Frankfort, KY 40601

Invoice to: Northern Kentucky Water District % Jack Bragg Box 18640 Erlanger, KY 41018-0640

Date of Invoice: July 5, 2011 Invoice # 53011

ENT'D JUL 21 2011 hu III voucher # **VENDOR**# 1.000.# AMT ACCT# AMT ACCT # 433 4110 0 *19*амт AMT ACCT # P.O. MATCHED TO INVOICE **RR MATCHED TO INVOICE RE-CALCULATE INVOICE** 

	PAIB JUL	8 1 2011
Date	Reference	Time (Hrs)
5/9	Tele. RH re: tariff issues	.09
5/10	Tele. BK re: ccn filing requirements	.09
5/11	Review/revise confidential agreement; revise CC tariff,	2.91
	tele. RL re: tariff issues, tele. RL, RH re: tariff issues on	
5/12	Tele. JB re: CC tariff 64	.09
5/18	Tele. JB re: tariff issues	.25
5/19	Review TMTP exhibits, revise documents, draft ccn	1.33
	application, tele. JB, draft revised exhibits to AK	
5/25	Responses to AK re: MPTP, TMTP filings, tele. RH re:	1.5
	TMTP; draft ccn application	
6/1	Draft letter PSC re: 4/1 meeting, tele. RL re: SD #1,	.67
	PSC issues or L	
6/2	Revise letter re: PSC 4/1 meeting	.16
6/6	Prepare/file PSC letter	.33
6/7	Attend PSC regulation revision meeting re: ARF on	.67
6/28	Response to JB re: service line insurance en	.5
6/30	Prepare and file quarterly update re: monthly billing at	.33
Sub total		8.92 hrs @\$300.00
		= \$2676.00
Expenses		
Total		\$ 2676.00

item ac

633-800-079

Or JB 7121/11

## STATEMENT OF ACCOUNT

John N. Hughes, PSC Attorney at Law 124 West Todd St. Frankfort, KY 40601

% Jack Br Box 1864( Erlanger, l	Kentucky Water District         agg         0       VENDOR #         KY 41018-0640       ACCT #         voice: August 10, 2011       ACCT #         73011       P.O. MATCH	NFB AUG 2 8 2011 <u>Hul D</u> voucher # AMT <u>3 SMD M</u> ANT <u>ID M</u> ANT ED TO INVOICE <u>M</u>
Date	Reference RE-CALCUL	ATE INVOICE
7/1	Letter PSC re: April 1, 2011 conference memo	.5
7/5	Tele. RL, re: TMTP responses to PSC	.16
7/7	Tele, RL re: TMTP responses, draft cover letter, messages to JB	.91 PAID AUG 2 6 2011
7/8	TMTP responses, tele. RL, AK, review responses, exhibits	.83 /067406
7/12	Tele. PSC re: TMTP responses, prepare/file responses	.42
7/26	Tele. RL re: TMTP issues, tele. PSC	.33
7/28	Response to PSC re: TMTP vegetative roof issues	.33
7/29	Prepare/file 2010-0094 Final Financial report	.5
Sub total		3.98 hrs @\$300.00 =
		\$1194.00
Expenses		
Total		\$ 1194.00

O.C 5B 633-8000-079

item ad



P.O. Box 5716 Cincinnati, OH 45201-5716 (513) 651-6800 Facsimile (513) 651-6981 www.frostbrowntodd.com

Northern Kentucky Water Service District ATTN: Ron Lovan 2835 Cescent Springs Road P. O. Box 18640 Erlanger, KY 41018-640

FED, ID# 61-0722001 September 20, 2011 Invoice # 10705526 Account # 0008168.0566797

**REGARDING: General Labor and Consulting** 

For Professional Services Rendered Through August 31, 2011	\$480.00 <u>\$29.55</u>
TOTAL THIS INVOICE	<u>\$509.55</u>

MUL JB

ENT'B SEP 8 0 2011 - 6 U U **VOUCHER**# VENDOR #7 AMT ACCT # AMT ACCT # AVT ACCT #// AMT ACCT # P.O. MATCHED TO INVOICE RR MATCHED TO INVOICE **RE-CALCULATE INVOICE** 

9/2111

633- 8000-079

item ac

PAID SEP 2 9 2011

1067732

THANK YOU PAYMENT APPRECIATED WITHIN 30 DAYS PLEASE INCLUDE YOUR INVOICE NUMBER ON CHECK

September 20, 2011 General Labor and Consulting Account # 0008168.0566797 Invoice # 10705526

## **ITEMIZED SERVICES**

s · 4

DATE		TMKR	HOURS	AMOUNT
08/01/11	Reviewed personnel policies for compliance and final adoption; prepared arbitration analysis and transmitted to client.	RDH	0.50	117.50
08/02/11	Further review of personnel policies for final approval.	RDH	0.60	141.00
08/03/11	Further review of employee handbook; correspondence with B. Buhrlage re same.	RDH	0.70	164.50
08/05/11	Review correspondence from Westech regarding performance of computer modeling to simulate indoor air quality pathway.	PJS	0.30	57.00
		······································	2.10	\$480.00

## **ITEMIZED COSTS**

DATE		DESCRIPTION	AMOUNT
08/03/11	Meals	Meals - Frost Brown Todd LLC - Florence Lunches during meeting with R Lovan	13.65
	TOTAL		\$13.65

## SUMMARIZED COSTS

DESCRIPTION	QTY	PER UNIT	TOTAL	
Reproductions	106.00	0.15	15.90	
TOTAL			\$15.90	

TOTAL COSTS <u>\$29.55</u>

## STATEMENT OF ACCOUNT

John N. Hughes, PSC Attorney at Law 124 West Todd St. Frankfort, KY 40601

Invoice to: Northern Kentucky Water District % Jack Bragg Box 18640 Erlanger, KY 41018-0640

Date of Invoice: October 7, 2011 Invoice # 93011

Date	Reference	Time (Hrs)
8/3	Response to RL re: commissioner vacancy; response to PSC re: TMTP information; tele. RL re: TMTP issues	.91
8/4	Response to PSC re: TMTP	.33
8/5	Review TMTP order; tele. RL, RH	.42
9/1	Draft letter for RL re: TMTP status	.59
Sub total		2.25 hrs @\$300.00 = \$675.00
Expenses		
Total		\$ 675.00

GIR OB

10/13/11

ENTO DOT 1 9 2011 633- 8000 - 079 **VOUCHER**# **VENDOR**# ACCT # AMT ACCT # AMT Å. M°T ACCT # AMT ACCT # **P.O. MATCHED TO INVOICE RR MATCHED TO INVOICE** 2011 **RE-CALCULATE INVO** V 06789.3

item af



P.O. Box 5716 Cincinnati, OH 45201-5716 (513) 651-6800 Facsimile (513) 651-6981 www.frostbrowntodd.com

Northern Kentucky Water Service District ATTN: Ron Lovan 2835 Cescent Springs Road P. O. Box 18640 Erlanger, KY 41018-640

FED. ID# 61-0722001 October 20, 2011 Invoice # 10712303 Account # 0008168.0566797

Ŧ

**REGARDING: General Labor and Consulting** 

For Professional Services Rendered Through September 30, 2011	\$1,932.50
Other Charges Through September 30, 2011	\$0.00

## **TOTAL THIS INVOICE**

per JB 10/29/11

633-8000-079

ENT'D NOV 0 4 2011 VOUCHER # VENDOR # AMT ACCT# ACCT # AMT AMT ACCT # P.O. MATCHED TO INVOICE **RR MATCHED TO INVOICE RE-CALCULATE INVOICE** 

PAID NOV 0 4 2011

1 068135 THANK YOU **PAYMENT APPRECIATED WITHIN 30 DAYS** PLEASE INCLUDE YOUR INVOICE NUMBER ON CHECK

item ag

\$1,932.50

October 20, 2011 General Labor and Consulting Account # 0008168.0566797 Invoice # 10712303

ç

## **ITEMIZED SERVICES**

17

1

£

DATE		TMKR	HOURS	AMOUNT
09/13/11	Conference call with Jack Bragg and environmental consultant to review status of remediation work.	PJS	0.50	95.00
09/14/11	Reviewing background information and previous site investigation reports.	PJS	2.30	437.00
09/15/11	Continued review of previous site assessment reports.	PJS	0.60	114.00
09/16/11	Prepare for and participate in conference call with consultant and Jack Bragg.	PJS	2.40	456.00
09/19/11	Receive, review and redraft letter from WESTECH regarding next steps to the investigation, review historical reports regarding same.	PJS	1.40	266.00
09/20/11	Reviewed report and redrafted letter.	PJS	0.30	57.00
09/23/11	Prepare for and participate in conference call with client and environmental consultants, obtain and review information regarding the state's issuance of leter of completion.	PJS	2.30	437.00
09/30/11	Conference with client re whistleblower policy and prepared correspondence re same.	RDH	0.30	70.50
			10.10	\$1,932.50

(859) 344-1188 Fax: (859) 578-3869 Tax I.D.# 61-1348045

Northern Kentucky Water District P.O. Box 18640 Erlanger, KY 41018-0640 Jack Bragg

April 22, 2011

In Reference To:Litigation Client #NKW01/GN006

Invoice #48523

**Professional Services** 

		<u>Hrs/Rate</u>	<u> </u>	
12/15/2010 BCD	Telephone call to attorney Steve Smith regarding Pike Street break; quick legal research regarding related issues.	0.75 190.00/h	142.50 r	JB L
12/16/2010 BCD	Telephone call to attorney regarding water damage; email to client regarding same; perform quick legal research regarding related issues.	1.00 190.00/h	190.00 r	JS L
12/20/2010 EJA	Review file to obtain status of pending administrative refund action before the Kentucky Department of Revenue; attend scheduled hearing on Court's Motion to Dismiss for Lack of Prosecution; conference with defense counsel and Judge Summe to advise of pending refund action.	1.75 145.00/h	253.75 r	¥B S
For	professional services rendered	3.50	\$586.25	
Additio	onal Charges :		/	
	advanced for reimbursement of parking fees to attend Motion Hearing a rence on 12/20/10.	nd Status	3.00	S S
Tota	al costs advanced		\$3.00	
Tota	al amount of this bill	·	\$589.25	

item ah

• • • •

x

.

(859) 344-1188 Fax: (859) 578-3869 Tax I.D.# 61-1348045

Northern Kentucky Water District Attention: Jack Bragg P.O. Box 18640 Erlanger, KY 41018-0640

April 22, 2011

In Reference To:**General** Client #NKW01/GN001

Invoice #48525

**Professional Services** 

12/2/2010 BCD	Telephone calls and emails with R. Lovan and S. Thomas regarding memo regarding EPA.	$\overline{\checkmark}$	<u>s/Rate</u> 0.75 190.00/hr	rt S	142.50
12/3/2010 BCD	Telephone call from R. Lovan and correspondence with B. Buhrlage regarding EPA and Human Resources issues, respectively; revisions to November meeting minutes; correspondence with Colleen regarding same.	/	1.00 190.00/hr	A	190,10
SRT	Revised memorandum for Mr. Lovan, incorporating B. Dunham's suggestions	$\checkmark$	2.20 190.00/hr	JB A	418,00
12/6/2010 BCD	Telephone calls with J. Scheben regarding City Commission approval of easements for Newport.		0.25 190.00/hr	/RH R	JA.50
BCD	Emails with Jackie regarding Bulldog's matter.		0.10 190.00/hr	/TB C	19.10
12/9/2010 BCD	Telephone calls with Scott regarding receipt of report and latest test results on 7-day breaks; advise to document same in email or letter.		0.25 √ 190.00/hr	RH	41.50
12/13/2010 BCD	Correspondence with S. Broering regarding KTC permit/ title attorney opinion.		0.25 190.00/hr	IRH R	41.50
12/14/2010 BCD /	Meeting with S. Thomas regarding memo regarding EPA matter; review and revisions to same; forward same to R. Lovan.	$\checkmark$	0.75 190.00/hr	RH <sup>+</sup> S	142.60
	Teleconference with court clerk regarding location of file related to SD1's order for violation of open records act.	$\checkmark$	0.30 190.00/hr	73 A	51.00
			;tem	ah	

, ·

## Northern Kentucky Water District

Page 2

,

, **·** 

'

٨

.

,

		Hrs/Rate	
12/15/2010 BCD	Telephone call from and telephone call to R. Lovan regarding miscellaneous matters; telephone calls from J. Bragg regarding Pike Street break.	1.00 5B 190.00/hr L	190.00
	Conference with court clerk to copy order granting attorney's fees for violation of open records act.	0.80 JB 190.00/hr A	152.10
BCD	Telephone call from R. Harrison and S. Shepherd regarding Hill draft letter.	0.25 √ R H 190.00/hr ⊂	41.50
12/17/2010 BCD	Conference call with B. Buhrlage regarding my comments to revised employee handbook.	$\sqrt{\begin{array}{c} 0.50 \\ 190.00/hr \end{array}}$	95.00
12/20/2010 BCD	Telephone call from Jack and Chris regarding Badger project and failure to establish GPS locations for meters.	✓ 0.25 JB 190.00/lar P	41.50
BCD	Telephone call from A. Kramer regarding concrete issue; email correspondence regarding same.	0.50 J K /1 190.00/hr C	95.00
12/21/2010 BCD	Voicemail from R. Lovan regarding Eminent Domain research; voicemail to T. Lynch regarding same.	0.25 /JB 190.00/hr R	41.50
12/22/2010 BCD	Telephone call from and telephone call to R. Harrison confirming code official will defer to design engineer.	0.25 VR7t 190.00/hr C	41.50
BCD	Conference call with R. Lovan and R. Harrison regarding concrete settlement issue.	0.50 V RH 190.00/hr C	95,00
12/27/2010 BCD	Telephone call from and telephone call to J. Scheben regarding easement matters; meeting with and emails to T. Lynch regarding legal research project for open records, meetings and retention.	0.75 R-74 190.00/hr R	142.50
12/28/2010 SRT	Teleconference with Mr. Lovan and B. Dunham; revising memorandum on feasibility of enjoining enforcement of EPA regulation; reviewed recent decision of Court of Appeals for District of Columbia	く 1.30 RA 190.00/hr ら	241.00
BCD	Conference call with R. Lovan and S. Thomas regarding EPA mandate memo and miscellaneous matters.	√ 1.25 LA 190.00/hr 5	231,50
BCD	Telephone call from and telephone call to J. Bragg regarding Badger settlement over GPS; review proposed settlement agreement; meeting with S. Thomas regarding same.	0.40 JB 190.00/hr P	Ne.10
12/29/2010 SRT	Reviewed draft letter agreement; email to B. Dunham analyzing same; reviewed draft settlement agreement; teleconference with B. Dunham regarding same	✓ 0.50 JB 190.00/hr f	96,00
BCD	Emails with K. Ryan regarding Interlocal Co-op agreements; meeting with T. Lynch regarding status of Covington and Elsmere approvals.	0.25 、人衆や 190.00/hr C	41.50
BCD	Telephone calls and emails regarding Badger settlement; draft and revisions to simple settlement.	1.00 JP 190.00/hr F	190,00

Northern Ke	ntucky	Water District		Page 3	3
			Hrs/Rate		<b>A</b>
12/30/2010	BCD	Emails with J. Bragg and C. Wetheret regarding Badger settlement; review GPS specs and form of contract; draft settlement agreement.	1.75 190.00/hr	VB P	33,2.50
	BCD	Review and revisions to board memo regarding EPA action; meeting with S. Thomas regarding same; email to R. Lovan regarding same.	0.75 190.00/hr	R745	142.50
12/31/2010	BCD	Telephone call to J. Bragg regarding Badger settlement.	0.25 190.00/hr	JB P	41.50
			<b></b>	Amour	nt 2484.50
	For	professional services rendered	18.35	\$3,500.0	0 (2,50)
	Additic	onal Charges :		/	(1).0
12/31/2010		advanced for reimbursement of fees to obtain copies of documents from y Clerk on 12/16/10.	the Kenton	3.5	0 JB A
	Tota	al costs advanced		\$3.5	0
	Tota	al amount of this bill	<del></del>	\$3,503.5	0

.

.

ø

r '

.

Remit Payment To: Hemmer DeFrank PLLC 250 Grandview Drive, Suite 500 Ft. Mitchell, Kentucky 41017

.

(859) 344-1188 Fax: (859) 578-3869 Tax I.D.# 61-1348045

Northern Kentucky Water District Attn: Jack Bragg P.O. Box 18640 Erlanger, KY 41018-0640

April 22, 2011

In Reference To:**Administration** Client #NKW01/GN014

Invoice #48527

**Professional Services** 

				Irs/Rate	<u> </u>	
1/11/2011 E	BCD	Review PSC order; telephone conference with R. Lovan regarding same; perform legal research on PSC and Attorney General issues.		3.75 190.00/hr	712.50	OB P
1/12/2011 E	BCD	Continue legal research on PSC and Attorney General related issues raised regarding order.		3.00 190.00/hr	570.00	BA BA
1/19/2011 E	BCD	Continue legal research on Attorney General opinion issues.		2.25 190.00/hr	√ 427.50	
1/20/2011 E	B¢D	Continue legal research on Attorney General and PSC order issues; review related insurance and bond documents.		1.25 190.00/hr	237.50	OB P
1/27/201¥ \$	SRT	Preparation for potential appearance at board meeting on subject of EPA litigation; teleconference with B. Dunham regarding same; exchanged email with B. Dunham regarding potential cost of such a suit.		0.30 190.00/hr	57.00	R
		Suit.				-TR
E	BCD	Emails with Melissa regarding uniform bid packet; begin quick review of current drafts.	. /	0.25 , 190.00/hr	47.50	P
1/31/2011 E	BCD	Draft amendment to R. Lovan's employment contract; emails with D. Collins and R. Lovan regarding same.	$\checkmark$	0.50 190.00/hr	95.00	0B A
	For	professional services rendered		11.30	\$2,147.00	

Remit Payment To: Hemmer DeFrank PLLC 250 Grandview Drive, Suite 500 Ft. Mitchell, Kentucky 41017

ai item

1

J,

(859) 344-1188 Fax: (859) 578-3869 Tax I.D.# 61-1348045

Northern Kentucky Water District Attention: Jack Bragg P.O. Box 18640 Erlanger, KY 41018-0640

April 22, 2011

In Reference To:**General** Client #NKW01/GN001

Invoice #48526

Professional Services

Hrs/Rate 1/3/2011 TAL Review KY Eminent Domain Act and draft memorandum to B. 1.50 Dunham; prepare City of Covington Interlocal Coop Agreement for 145.00/hr submittal to Attorney General. Email from S. Shepherd regarding Messer response to latest 0.25 BCD correspondence. 190.00/hr 1/4/2011 BCD Emails with Jackie and Jack regarding Sweetbriar apartments. 0.25 \ 190.00/hr 1/5/2011\TAL Review approved Elsmere ICA agreement; telephone call with J. 0.50 Foster at KY Sec of State regarding state filing requirements; prepare 145.00/hr Elsmere ICA for submittal to KY Secretary of State. BCD Emails with K. Ryan regarding Interlocal Coop agreements. 0.25 190.00/hr BCD Telephone calls from and telephone calls to B. Kuper regarding 0.50 execution of easements on behalf of limited liability company; advise 190.00/hr same to determine if limited liability company is manager-managed or member-managed via Secretary of State website; revisions to Neltner farm easement. Review and revisions to Malone easement; emails with J. Scheben 0.75 1/7/2011 BCD 190.00/hr regarding same. 1/10/2011 TAL Telephone call with Kenton County Clerk land records division; 0.50 prepare Elsmere ICA for recording in Kenton County and Covington 145.00/hr ICA for filing with KY Sec of State.

, tem ai

#### Northern Kentucky Water District

2 Page

- 1/10/2011 BCD Meeting with T. Lynch regarding pending Interlocal Coop agreements with cities; emails with K. Ryan regarding same.
- 1/11/2011 BCD Telephone call from and telephone call to J. Scheben regarding latest comments to easement; multiple telephone calls from and telephone calls to R. Malone and title examiners regarding same.
- 1/12/2011 EJAV Receive and respond to e-mail correspondence from Jason Reed pertaining to the pending sales tax refund application; address need to prepare supplemental application to mine for all sales tax collections since August 2010; prepare e-mail correspondence to Jack Bragg.
  - BCD Review and revisions to R. Malone easement; voicemail and email to R. Malone regarding same.
  - BCD Telephone call from R. Lovan regarding contract enforcement question.
- 1/13/2011 TAL Prepare City of Covington ICA for recordation in Kenton County Clerk's Office.
- 1/14/2011 BCD Emails with B. Kuper regarding Anna Mae Clarkson deed; review same; indentify prior conveyance in contravention of engineer's records.
- 1/17/2011 BCD Telephone call to and telephone call from Ft. Mitchell City attorney regarding Interlocal Coop agreement.
- 1/19/2011 SRT Conference with B. Dunham regarding disapproval of budget line items and whether carrier needed to be put on notice of potential but remote claim.
  - BCD Telephone call from B. Kuper regarding Andy Ament easement.
  - BCD Telephone call from B. Buhrlage regarding handbook issues.
  - BCD Telephone call from R. Lovan regarding various matters for upcoming board meeting.
  - BCD Emails with B. Kuper regarding Clarkson conveyance; review deed.
- 1/21/2011 TAL Review Edgewood and Alexandria Interlocal Cooperation agreements and exhibits.
  - BCD Emails with K. Ryan and T. Lynch regarding Interlocal Coop agreements.
- 1/24/2011 BCD Emails with J. Scheben and T. Lynch regarding need to have Interlocal Coop with Sanitation District #1.

Hrs/Rate 0.25 190.00/h 1.25 190.00/hr 0.50 145.00/hr 0.50 190.00/hr 0.25 190.00/hr 0.25 145.00/hr 0.50 190.00/hr 0.40 190.00/hr 0.10 190.00/hr 0.25 190.00/hr 0.25 190.00/hr 0.75 190.00/hr 0.25 190.00/hr 0.50 145.00/hr 0.25 190.00/hr 0.25 190.00/hr

#### Northern Kentucky Water District

Page 3

#### 1/25/2011 BCD Telephone call from R. Harrison regarding concrete issue.

/TAL Research KY Interlocal Cooperation Act, and KRS Chapters 74 and 220, regarding ICAs between sanitation and water districts.

- 1/26/2011 BCD Conference calls and emails with R. Lovan regarding Tea Party filing and related issues; review rehearing motion.
- 1/27/2011 BCD Prepare for and attend at board meeting; meeting with division heads regarding various outstanding matters.
- 1/28/2011 BCD Telephone call from J. Scheben regarding Silver Grove mobile home park agreement.
- 1/31/2011 EJA Receive and respond to e-mail correspondence from Jason Reed and Ricky Haven with the Kentucky Department of Revenue; review file materials in preparation for teleconference; participate in scheduled conference call with Jason Reed, Chris Nordloh, Alex Edmondson, Rob Sparks, Ricky Haven, Tim Bennett and Jeff Mando regarding refund applications submitted to Kentucky Department of Revenue; phone conference with Vince DiGirolamo regarding need to gather and submit supplemental collection data as well as to meet and discuss account information.
  - BCD Telephone call from S. Shepherd regarding ATC request from Messer regarding memorial.

For professional services rendered

Hrs/Rate 0.25 190.00/hr 0.50 L 145.00/hr 0.75 190.00/hr 3.25 190.00/hr 0.25 190.00/hr 1.50 145.00/hr Ć 0.25 190.00/hr ...0 \$3,500.00 17.75

(859) 344-1188 Fax: (859) 578-3869 Tax I.D.# 61-1348045

Northern Kentucky Water District Attention: Jack Bragg P.O. Box 18640 Erlanger, KY 41018-0640

April 22, 2011

In Reference To:**General** Client #NKW01/GN001

Invoice #48531

**Professional Services** 

			Hrs/Rate
2/2/2011	BCD	Telephone call from J. Scheben regarding KDOT Interlocal Coop agreement.	0.25 Pt 41.50 190.00/hr
2/3/2011	TAL♡	Review comments from Alexandria city attorney regarding ICA; draft revisions to ICA and email to J. Scheben; review ICA statute.	0.50 Pr 11.50 145.00/hr
2/4/2011	BCD	Telephone call from R. Rolfes of Edgewood regarding Interlocal Coop agreement and exhibit; emails with City Attorney regarding same; revisions to agreement; forward legal research regarding our limited indemnity obligations.	1.25 PZ 231.50 190.00/hr
2/7/2011	BCD	Telephone calls with B. Kuper regarding canceling bid for copper.	0.25 Et 41.50 190.00/hr
	BCD	Emails and telephone calls regarding Edgewood Interlocal Coop agreement; revisions to agreement based on city attorney's comments.	0.50 VRZ 95/10 190.00/hr
	BCD	Review Audobon Road project contract terms; telephone call to J. Scheben regarding performance bond issue.	0.50 20 45 M 190.00/hr
	BCD	Emails with K. Ryan regarding Covington agreement; review draft and approve changes.	0.25 Rrz 41,50 190.00/hr
2/8/2011	BCD	Telephone call from and telephone call to J. Scheben regarding Audobon performance bond.	0.25 RAP 41.50 190.00/hr
	TAL∵∕	Review Project Agreement for Central Row project in City of Elsmere; research ICAs for future KY Transportation Cabinet projects.	1.25 145.00/hr R74 181.25

item aj

6

Northern Kentucky Water District

2 Page

2/8/2011	BCD	Emails regarding Elsmere agreement.
2/9/2011	BCD	Telephone call from B. Kuper regarding cancellation of bids; perform legal research to confirm no need to advertise cancellation; email results of research to B. Kuper.
2/10/2011	BCD	Telephone call to and telephone call from R. Lovan regarding various matters.
	BCD	Telephone call from and telephone call to A. Kramer regarding bidding issues and new preference statute.
2/11/2011	BCD	Emails from A. Kramer regarding TMTP project and preference statute issues.
2/14/2011	BCD	Draft January meeting minutes; emails with Colleen regarding same.
2/15/2011	BCD	Review White Villa easement; telephone call from and telephone call to J. Scheben regarding same.
2/17/2011	BCD	Emails with Edgewood regarding Interlocal Coop agreement.
2/22/2011	BCD	Telephone call from R. Harrison regarding changes to procurement guidelines.
2/23/2011	TAL√	Prepare Independence ICA for submittal to Attorney General.
	BCD	Office conference with T. Lynch regarding open records.
	BCD	Review and revisions to durable wear bid.
2/24/2011	eja	Conference with BCD regarding scheduled Board Meeting; discuss additional legal issues that may arise as well as anticipated executive session; review prior Board minutes as well as proposed agenda for 2/25/11 meeting; phone conference with Ron Lovan regarding proceedings before the Kentucky PSC; phone conference with Richard Harrison regarding additional questions surrounding the PSC Order and §171 and §180 of the Kentucky Constitution.
	BCD	Telephone call from and telephone call to J. Scheben regarding need for out of state business to register with Secretary of State; perform legal research on same.
	BCD	Telephone call with R. Lovan and meeting with J. Atkins regarding board issue and potential discussion on PSC order; prepare summary

response.

Hrs/Rate 0.25 ` 190.00/hr ,//0 er17 0.50 V 190.00/hr 45 J 0.60 190.00/hr 0.50 √ 190.00/hr RNP 0.25 × 190.00/hr on P 0.75 S 190.00/hr A ف 0.25 R RX 190.00/hr 0.25 、 190.00/hr .50 r 0.25 √ 190.00/hr P Ħ 0.25 \ 145.00/hr 3h 0.25 Th 190.00/hr 0.75 190.00/hr 2.25 145.00/hr--JB, 326.25 Z

\$ 95,10 = 231,50 FB P

Ĵ

0.50 190.00/hr

1.25 190.00/hr

Page 3 Northern Kentucky Water District Hrs/Rate 452.51 4.50 Meeting with Ron Lovan, Richard Harrison and Jack Bragg prior to 2/25/2011 EJA scheduled Board of Commissioners Meeting; participate in scheduled 145.00/hr Board meeting; phone call from Ron Lovan relative to discussions with TB the Kentucky Attorney General's Office regarding language incorporated into the Kentucky PSC Order; prepare draft of NKWD meeting minutes. 0.25 2/28/2011 BCD Meeting with T. Lynch regarding Interlocal coop agreements. 190.00/hr BCD Telephone call from B. Kuper regarding Andy Ament; telephone call to 0.50 Andy Ament regarding same. 190.00/hr 3235.25 (-264.15) Amount \$3,500.00 For professional services rendered 19.10

۰. ,

# Hemmer DeFrank PLLC

Suite 500 250 Grandview Drive Ft. Mitchell, KY 41017

(859) 344-1188 Fax: (859) 578-3869 Tax I.D.# 61-1348045

Northern Kentucky Water District P.O. Box 18640 Erlanger, KY 41018-0640 Jack Bragg

April 22, 2011

### In Reference To:Litigation Client #NKW01/GN006

Invoice #48530

	-	Hrs/Rate	Amount	
2/1/2011 EJA	Receive and respond to e-mail correspondence from Vince DiGirolamo regarding pending tax refund claims.	0.25 145.00/hr	36.25	
2/2/2011 EJA	Receive and respond to e-mail correspondence from Vince DiGirolamo; review current tax policy as related to residential water sales.	0.50 145.00/hr	72.50	
2/3/2011 EJA	Preparation for and attendance at scheduled meeting with Vince DiGirolamo at NKWD offices to discuss current litigation and refund application; address customer identification issues for purposes of establishing whether to impose sales tax.	1.75 145.00/hr	253.75 TB S	
2/4/2011 EJA	Phone conference with Jeff Mando and Jason Reed regarding addition of new putative class members into supplemental refund applications.	0.50 145.00/hr	72.50 TBG	(
2/21/2011 EJA	Phone call from John Scheben relative to scheduled work on Horsebranch Road easement; prepare e-mail correspondence to Bill Brammell advising of such.	0.25 145.00/hr	36.25	RH2
EJA	Receive and respond to e-mail correspondence from Jeff Mando regarding SD1 supplemental refund application; prepare e-mail correspondence to Vince DiGirolamo regarding requested account information as well as the Water District's supplemental application from 9/1/10 through 2/1/11.	0.50 145.00/hr	72.50 S S	
2/28/2011 EJA	Receive and respond to e-mail correspondence from Vince DiGirolamo relative to production of supplemental tax refund information at issue in the Schrage case; prepare e-mail correspondence to Jeff Mando.	0.50 145.00/hr	72.50 JB S	
	iter	m aj		

#### Northern Kentucky Water District

••3

• • •#

	Hours
For professional services rendered	4.25

Remit Payment To: Hemmer DeFrank PLLC 250 Grandview Drive, Suite 500 Ft. Mitchell, Kentucky 41017 Page 2

-

Amount

\$616.25

#### Hemmer DeFrank PLLC Suite 500 250 Grandview Drive Ft. Mitchell, KY 41017

(859) 344-1188 Fax: (859) 578-3869 Tax I.D.# 61-1348045

Northern Kentucky Water District Attn: Jack Bragg P.O. Box 18640 Erlanger, KY 41018-0640

April 22, 2011

In Reference To:**Administration** Client #NKW01/GN014

Invoice #48532

**Professional Services** 

			<u>Hrs/Rate</u>	<u> </u>	
2/9/2011	BCD	Review uniform bid; compare to 2010 version; emails and voicemails with A. Kramer regarding same.	0.75 190.00/hr	142.50	
2/10/2011	$TAL^{\vee}$	/ Review SD1 open records policy manual.	0.25 145.00/hr	36.25	
2/11/2011	TAL	/ Review KY Open Records Act.	0.50 145.00/hr	72.50	A
2/14/2011	BCD	Legal research on Kentucky's new preference statute and impact on bidding.	0.75 190.00/hr	√ 142.50	R
2/18/2011	BCD	Perform legal research on preference statute; telephone call to Kentucky Procurement office regarding same; telephone call to A. Kramer regarding same and impact bidding.	2.00 190.00/hr	√ 380.00 ∕	۲
2/21/2011	BCD	Telephone calls with J. Scheben and R. Harrison regarding Kentucky's new preference statute perform legal research regarding same; begin revisions to bid documents to incorporate preference language; begin draft of addendum for pending projects.	4.50 190.00/hr	√ 855.00	RH P
2/22/2011	TAL√	Research KY Department of Library and Archives records retention schedules; review Open Records Act and KAR administrative regulations.	1.50 145.00/hr	217.50 ,	A 40
	BCD	Continue legal research preface statutes and review and revision of bid documents and draft of addendum to reflect preference; emails and telephone calls with J. Scheben regarding same.	4.25 190.00/hr	√ 807.50	RH P
			item a	<b>\</b>	

•

Northern Kentucky Water District	I	Page 2	
	Hrs/Rate	<u>Amount</u>	Rit
2/23/2011 BCD Telephone calls and emails with A. Kramer regarding preference statute; continue legal research on related preference.	1.50 190.00/hr	285.00	٣
2/24/2011 BCD Review and revisions to durable wear bid packet; telephone call to A. Kramer regarding same.	0.75 190.00/hr	142.50	Bit
BCD Review billing statement bid packet; email to A. Kramer regarding same.	0.50 190.00/hr	95.00	est
2/25/2011 TAL Review open records act and draft memo to BD regarding requirements of open records act.	1.00 145.00/hr	145.00	B A
For professional services rendered	18.25	\$3,321.25	

4

ł

.

(859) 344-1188 Fax: (859) 578-3869 Tax I.D.# 61-1348045

Northern Kentucky Water District Attention: Jack Bragg P.O. Box 18640 Erlanger, KY 41018-0640

April 25, 2011

In Reference To:**General** Client #NKW01/GN001

Invoice #48535

		Hrs/Rate
3/1/2011 EJA≻	Phone call to Jack Bragg relative to 1/7/11 PSC Order; revise Board minutes.	0.50 TS 71.50 145.00/hr F
BCD	Draft 2010 audit response letter; deliver original to Von Lehman.	1.50 JS 285, W 190.00/hr A 285, W
BCD	Draft February board meeting minutes.	0.75 33 V (47.57) 190.00/hr A /
3/2/2011 BCD	Telephone call from R. Lovan regarding Von Lehman engagement and other additional, proactive oversight; forward audit response copy to client.	0.50 $75^{\circ}$ $75^{\circ}$
BCD	Emails with J. Scheben and T. Lynch regrding SD1 Interlocal agreement.	$\begin{array}{cccccccccccccccccccccccccccccccccccc$
3/7/2011 BCD	Meeting with T. Lynch, J. Bragg and C. Meder and review open records and records retention policy; perform legal research in preparation for same; telephone call to R. Lovan regarding same.	
BCD	Meeting with R. Harrison regarding Moock Road delay issue and related contract revisions.	0.50 / R2 C 95,10 190.00/hr 2.75 J3 / 522,50 190.00/hr
3/8/2011 BCD	Perform legal research on audit committee and impact of Open Meetings Act; review bylaws related to same; voicemail to J. Bragg advising open meetings act applies to committees but permitted under bylaws; telephone calls with R. Lovan regarding same.	2.75 JB JB JA . 50
		1 1

itim ak

#### Northern Kentucky Water District

•

2 Page

\$3,500.00

(-517.90)

15.50

1

A

	•	
3/9/2011 BCD	Telephone calls with R. Lovan regarding quorum for committees.	$\frac{\text{Hrs/Rate}}{0.50} \text{ B } \sqrt{96} \text{ M}$
3/10/2011 BCD	Telephone call from K. Ryan and S. Broering regarding bidding with alternate items.	190.00/hr A 10 0.25 Arp (1,51) 190.00/hr
3/15/2011 BCD	Telephone calls with A. Kramer regarding Taylor Mill Treatment Plant Project; email from same.	0.25 ~ RH 41.50 190.00/hr ~ P 41.50
BCD	Telephone call from and telephone call to R. Lovan regarding board agenda items; review and prepare for same.	0.50 78 √ 95 M 190.00/hr A √ 95 M
3/16/2011 BCD	Telephone calls with B. Kuper regarding copper bid and preference issue; advise client that non-resident bidders state is mailing address.	0.25 Pr (1.50 190.00/hr
BCD	Draft proposed resolution regarding Von Lehman engagement; emails and telephone calls regarding same.	0.50 B / 95, M 190.00/hr
3/17/2011 BCD	Prepare for and appear at March board meeting.	2.75 <sup>3</sup> VGAA.50 190.00/hr A
3/21/2011 BCD	Telephone call from J. Scheben regarding White Pine Villa issue.	0.25 / PMp 41,50 190.00/hr
3/22/2011 BCD	Begin draft of meeting minutes.	0.25 JB V 41.50
3/23/2011 BCD	Review and revisions to March meeting minutes; email same to Colleen.	0.25 JB V 41.50 190.00/hr A
3/24/2011 BCD	Forward Open Records Act information to Colleen to distribute to board.	$\begin{array}{cccc} 0.25 & 58 & 41,50 \\ 190.00/hr & A & \end{array}$
3/30/2011 BCD	Telephone call to and telephone call from B. Kuper regarding bidding issue.	0.25 RA (1,50 190.00/hr p
BCD	Telephone call from R. Harrison regarding procurement guideline revisions.	0.25 Pr (1.50) 190.00/hr P (1.50)
		<u>Amount</u> 2927.5

¢

.

For professional services rendered

.

(859) 344-1188 Fax: (859) 578-3869 Tax I.D.# 61-1348045

Northern Kentucky Water District P.O. Box 18640 Erlanger, KY 41018-0640 Jack Bragg

April 25, 2011

In Reference To:**Litigation** Client #NKW01/GN006

Invoice #48534

**Professional Services** 

			Hrs/Rate	Amount
3/1/2011	EJA	Receive and review correspondence from the Kentucky Department of Revenue relative to additional information requested.	0.25 145.00/hr	36.25 JB
3/11/2011	EJA	Phone call from Jeff Mando relative to SD1 account data; receive and respond to e-mail correspondence from Vince DiGirolamo regarding new information to be incorporated into supplemental refund application.	0.50 145.00/hr	72.50 JB S
3/16/2011	EJA	Receive and review e-mail correspondence from Vince DiGirolamo regarding supplemental refund application data.	0.25 145.00/hr	36.25 55 S
3/18/2011	EJA	Receive and respond to e-mail correspondence from Vince DiGirolamo relative to supplemental sales tax collection data; receive and review data provided from NKWD covering 8/2/10 3/1/11; review for compliance with Kentucky Department of Revenue directive regarding commercial owners.	1.75 145.00/hr	253.75 S
3/21/2011	EJA	Meet with Jeff Mando relative to supplemental refund applications to be prepared and submitted on behalf of NKWD and SD1.	1.25 145.00/hr	181.25 K
3/23/2011	EJA	Prepare supplemental refund application; phone calls to and from Jason Reed and Ricky Haven with the Kentucky Department of Revenue regarding same.	0.75 145.00/hr	108.75 JB S
3/31/2011	EJA	Prepare e-mail correspondence to Jason Reed providing update as to supplemental refund application.	0.25 145.00/hr	36.25 JR
	For	professional services rendered	5.00	\$725.00

e 2

ifem ak

ł

ł

Hommer DeFrank PLLC Suite 500 250 Grandview Drive Ft. Mitchell, KY 41017

(859) 344-1188 Fax: (859) 578-3869 Tax l.D.# 61-1348045

Northern Kentucky Water District Attention: Jack Bragg P.O. Box 18640 Erlanger, KY 41018-0640

August 19, 2011

In Reference To:**General** Client #NKW01/GN001

Invoice #49315

		Hrs/Rate
4/4/2011 BCD	Emails and voicemails with Jackie regarding small claims actions; meeting with T. Lynch regarding same; review research results; provide results to Jackie.	0.50 190.00/hr c 95,10
4/5/2011 BCD	Emails with A. Kramer regarding SRF Supplemental Assistance Agreement matters.	0.25 RW C 41.50 190.00/hr
4/12/2011 BCD	Emails with Kyle Ryan regarding Elsmere bid packet not including preference language.	0.25 (RAp 47,50) 190.00/hr
4/18/2011 BCD	Conference call with R. Lovan regarding upcoming board meeting and related issues; review documents related to same.	0.75 OB 142.50 190.00/hr A
4/19/2011 BCD	Prepare form of resolution for VonLehman engagement; emails and telephone calls regarding same.	0.50 JB (15,10) 190.00/hr A
4/20/2011 BCD	Review changes to resolution; emails with J. Bragg regarding same.	0.25 73 V41.50 190.00/hr A
4/21/2011 BCD	Telephone call from R. Harrison regarding experience concerns with lowest bidders for main replacement project.	0.25 (R) 41.50 190.00/hr
BCD	Prepare for and attend at board meeting.	4.50 190.00/hr A \855.00
4/26/2011 BCD	Telephone calls with B. Wulfeck regarding preferences for reverse bid; email to same regarding Georgia statute.	0.50 Rr 95 M

item al

Page 2 Northern Kentucky Water District Hrs/Rate 42.50 0.75 4/28/2011 BCD Telephone calls with B. Kuper and J. Diering regarding bidding 190.00/hr matters; telephone call from R. Lovan regarding settlement discussions. 4/29/2011 BCD Telephone calls and emails with J. Scheben regarding drainage and 0.50 190.00/hr storm water easement; email Aqua Drive easement to same. Amount \$3,500.00 9.00 For professional services rendered (-1790.10)

ì

**Hemmer DeFrank PLLC** Suite 500 250 Grandview Drive Ft. Mitchell, KY 41017

. .

(859) 344-1188 Fax: (859) 578-3869 Tax I.D.# 61-1348045

Northern Kentucky Water District Attn: Jack Bragg P.O. Box 18640 Erlanger, KY 41018-0640

August 19, 2011

In Reference To:Administration Client #NKW01/GN014

Invoice #49321

**Professional Services** 

	· · · · · · · · · · · · · · · · · · ·	Hrs/Rate	Amount	
3/2/2011 TAL	/ Research KY caselaw regarding open records act and electronic records.	0.50 145.00/hr	∖72.50	BA
3/4/2011 TAL	Research KY Open Records Opinions.	0.50 145.00/hr	√72.50	JB A
3/7/2011 TAL	Attend meeting at District regarding open records and records management issues.	1.00 145.00/hr	145.00	OB A
4/7/2011 BCD	Review new delegation of authority provision; email to R. Harrison regarding same; review proposed change to procurement guidelines regarding utilities; perform legal research regarding same; email to R. Harrison regarding possible options for gas & electric and manner in which gasoline is handled.	0.50 190.00/hr	95.00	
4/18/2011 BCD	Review Von Lehman engagement letter; emails with J. Bragg regarding same.	0.25 190.00/hr	47.50	05 A
4/19/2011 BCD	Emails with bond counsel regarding NKWD series 2011 preliminary offering statement.	0.25 190.00/hr	47.50	TB C
4/20/2011 BCD	Review Scott Smith contract; emails with R. Harrison regarding same.	0.25 190.00/hr	47.50	
Foi	r professional services rendered	3.25	\$527.50	

iten al

#### Hemmer DeFrank PLLC Suite 500 250 Grandview Drive Ft. Mitchell, KY 41017

(859) 344-1188 Fax: (859) 578-3869 Tax I.D.# 61-1348045

Northern Kentucky Water District P.O. Box 18640 Erlanger, KY 41018-0640 Jack Bragg

August 19, 2011

In Reference To:Litigation Client #NKW01/GN006

Invoice #49320

	Hrs/Rate Amount
4/6/2011 EJA Receive and review e-mail correspondence from Jason Reed relative to sales tax refund applications and requests from Kentucky Department of Revenue.	0.25
4/11/2011 BCD Telephone call to and telephone call from C. Wessels regarding settlement and holding Open Records Act request in abeyance; emails, voicemails and telephone calls with R. Lovan and R. Harrison regarding same.	0.75 V 142.50 190.00/hr
4/12/2011 BCD Emails with C. Wessels confirming Open Records Act abeyance; RA	0.50 V 95.00 190.00/hr
4/13/2011 BCD Emails with R. Lovan, C. Wessels and Crestbrook counsel regarding settlement issues.	27 0.50 95.00 190.00/hr
4/20/2011 BCD Conference call with R. Lovan, R. Harrison, and J. Bragg regarding settlement issues; perform legal research on filed tariff doctrine; telephone call from Jack Hughes regarding related issues.	3.50 665.00 190.00/hr
4/21/2011 BCD Meeting with C. Wessels regarding settlement discussions. $\mathcal{R}$	0.50 95.00 190.00/hr
4/27/2011 EJA Receive and respond to e-mail correspondence from Jason Reed relative to supplemental refund application; phone conference with Vince DiGirolamo regarding additional sales tax data; phone call to Ricky Haven with the Kentucky Department of Revenue; review materials submitted in light of requested revisions.	1.25 /181.25 JB 145.00/hr S
	itemal

Northern Kentucky Water District	1	Page 2	
	Hrs/Rate	Amount	Λ
4/28/2011 EJA Phone call to Ricky Haven with the Kentucky Departm prepare e-mail correspondence to Jason Reed relativ supplemental sales tax data.		36.25	JES
BCD Emails with Traveler's regarding participation in settle	190.00/hr	47.50	B/ L
4/29/2011 EJA Phone conference with Ricky Haven relative to addition NKWD/SD1 supplemental refund applications.	onal revisions to 0.25 145.00/hr	√ 36.25	US S
BCD Emails and telephone conference with Traveler's; tele emails with J. Hughes regarding background docume	phone calls and 0.75 nts. 190.00/hr	√142.50	08 S
For professional services rendered	8.75	\$1,572.50	

1

.

.

Ŀ

· ·

(859) 344-1188 Fax: (859) 578-3869 Tax I.D.# 61-1348045

Northern Kentucky Water District Attention: Jack Bragg P.O. Box 18640 Erlanger, KY 41018-0640

August 19, 2011

In Reference To:General Client #NKW01/GN001

Invoice #49322

**Professional Services** 

	<u>_</u>	Irs/Rate
5/4/2011 BCD	Telephone call from A. Kramer regarding bids for Taylor Mill and properties of the potential changes related to substation.	0.25 190.00/hr / 1.50
5/5/2011 BCD	Draft April board meeting minutes; revisions to March minutes; email same to C. Medert.	1.25 r 237.50
5/9/2011 BCD	Emails with K. Ryan regarding bonding issue with Rose Excavating.	0.25 190.00/hr / 41,50
5/10/2011 BCD	Emails with A. Kramer regarding bidding requirements for demolition $\rho$ , and electric sub station on components.	0.25 190.00/hr d1.50
5/11/2011 BCD	Telephone call from and telephone call to Chris Wetherall regarding inquiries from National regarding Badger settlement; advise Chris to have them contact me and work through proper legal channels.	0.25 (1.5) 190.00/hr <b>f</b> (1.5)
5/18/2011 BCD	Emails with J. Bragg regarding revised tariff.	0.25 <b>5</b> (1,50 190.00/hr
BCD	Telephone calls with R. Harrison regarding Ryland Heights and $\mathcal{R}\mathcal{H}$ Walton matters; emails regarding same.	0.25 190.00/hr 41.50
5/19/2011 BCD	Prepare for and attend at board meeting; draft resolutions for same.	4.50 190.00/hr \$ \$55, W
5/20/2011 BCD	Begin draft of meeting minutes.	0.50 190.00/hr B 95,10

item am

Northern Kentucky	vWater District	Pa	ge 2
	<u>Hrs/</u> F	<u>Rate</u>	.0
5/24/2011 BCD		0.50 0.00/hr	95,00
BCD	Review and revisions to May meeting minutes; emails with C. Medert 1 and B. Kuper regarding same. 190	1.00 0.00/hr	\$ 190.00
BCD	Conference call with R. Lovan regarding Crestbrook settlement and CAL 190	0.40 0.00/hr 🗸	14-10
5/25/2011 BCD	Meeting with and emails with T. Lynch regarding research on material compliance with bid requirements; review research results.	0.40 0.00/hr	14.10
For	professional services rendered 10	 0.05 \$	<u>Amount</u> 1901.5 3,500.00
			(-1590.50)

•

,

,

,

ю e

12

r,emmer De⊢rank PLLC Suite 500 250 Grandview Drive Ft. Mitchell, KY 41017

(859) 344-1188 Fax: (859) 578-3869 Tax I.D.# 61-1348045

Northern Kentucky Water District P.O. Box 18640 Erlanger, KY 41018-0640 Jack Bragg

August 19, 2011

In Reference To:Litigation Client #NKW01/GN006

+

Invoice #49325

<ul> <li>5/2/2011 BCD Telephone calls and emails with insurance company regarding Crestbrook settlement overage; finalize draft of settlement agreement, emails regarding same.</li> <li>5/4/2011 BCD Telephone call from R. Lovan regarding miscellaneous open items; email and meeting with C. Wessels regarding status; continue review of agreement.</li> <li>5/6/2011 EJA Receive and review revised sales tax data as forwarded by Vince DiGironamo; prepare e-mail correspondence to Jeff Mando regarding same.</li> <li>5/9/2011 BCD Significant revisions to Crestbrook agreement; email to client regarding same.</li> <li>5/9/2011 BCD Meeting with C. Wessels; telephone conference with R. Harrison and R. Lovan; revisions to settlement agreement based on same; email to same and J. Hughes.</li> <li>5/11/2011 BCD Conference call with R. Lovan regarding J. Hughes comments; revisions to agreement based on same; telephone calls and emails with R. Lovan regarding status.</li> <li>5/12/2011 BCD Meeting with C. Wessels; telephone call and email with R. Lovan regarding status.</li> <li>5/12/2011 BCD Meeting with C. Wessels; telephone conference and emails with R. Lovan regarding status.</li> <li>5/12/2011 BCD Meeting with C. Wessels; telephone conference and emails with R. Lovan regarding status.</li> <li>5/13/2011 BCD Meeting with C. Wessels; telephone conference and emails with R. Lovan regarding status.</li> <li>5/13/2011 BCD Meeting with C. Wessels; telephone conference and emails with R. Lovan regarding status.</li> <li>5/13/2011 BCD Meeting with C. Wessels; telephone conference and emails with R. Lovan regarding status.</li> <li>5/13/2011 BCD Meeting with C. Wessels; telephone conference and emails with R. Lovan regarding status.</li> <li>5/13/2011 BCD Meeting with C. Wessels; telephone conference and emails with R. Lovan regarding status.</li> <li>5/13/2011 BCD Meeting with C. Wessels; telephone conference and emails with R. Lovan regarding status.</li> <li>5/13/2011 BCD Meeting with C. Wessels; telephone conference and emails wit</li></ul>			Hrs/Rate	Amount	ar
<ul> <li>email and meeting with C. Wessels regarding status; continue review of agreement.</li> <li>5/6/2011 EJA Receive and review revised sales tax data as forwarded by Vince DiGironamo; prepare e-mail correspondence to Jeff Mando regarding same.</li> <li>5/9/2011 BCD Significant revisions to Crestbrook agreement; email to client regarding same.</li> <li>5/10/2011 BCD Meeting with C. Wessels; telephone conference with R. Harrison and R. Lovan; revisions to settlement agreement based on same; email to same and J. Hughes.</li> <li>5/11/2011 BCD Conference call with R. Lovan regarding J. Hughes comments; revisions to agreement based on same; telephone calls and emails with insurance carrier.</li> <li>5/12/2011 BCD Meeting with C. Wessels; telephone call and email with R. Lovan regarding status.</li> <li>5/13/2011 BCD Meeting with C. Wessels; telephone conference and emails with R.</li> </ul>	Crestbrook settleme	ent coverage; finalize draft of settlement		617.50	ی °0
DiGironamo; prepare e-mail correspondence to Jeff Mando regarding same.145.00/hr5/9/2011 BCDSignificant revisions to Crestbrook agreement; email to client regarding same.1.00190.005/10/2011 BCDMeeting with C. Wessels; telephone conference with R. Harrison and R. Lovan; revisions to settlement agreement based on same; email to same and J. Hughes.2.00380.005/11/2011 BCDConference call with R. Lovan regarding J. Hughes comments; revisions to agreement based on same; telephone calls and emails with insurance carrier.1.50285.005/12/2011 BCDMeeting with C. Wessels; telephone call and email with R. Lovan regarding status.0.2547.505/13/2011 BCDMeeting with C. Wessels; telephone conference and emails with R.0.75142.50	email and meeting v			142.50	CH C
regarding same.       190.00/hr         5/10/2011 BCD       Meeting with C. Wessels; telephone conference with R. Harrison and R. Lovan; revisions to settlement agreement based on same; email to same and J. Hughes.       2.00 √ 380.00       190.00/hr         5/11/2011 BCD       Conference call with R. Lovan regarding J. Hughes comments; revisions to agreement based on same; telephone calls and emails with insurance carrier.       1.50 √ 285.00       the carrier         5/12/2011 BCD       Meeting with C. Wessels; telephone call and email with R. Lovan regarding status.       0.25 √ 47.50       the carrier         5/13/2011 BCD       Meeting with C. Wessels; telephone conference and emails with R.       0.75 √ 142.50       the carrier	DiGironamo; prepar			72.50	S
R. Lovan; revisions to settlement agreement based on same; email to same and J. Hughes.190.00/hr5/11/2011 BCDConference call with R. Lovan regarding J. Hughes comments; revisions to agreement based on same; telephone calls and emails with insurance carrier.1.50 $\checkmark$ 285.00 190.00/hr $0.25 \\ 190.00/hr$ $0.25 \\ 190.00/hr$ $0.25 \\ 190.00/hr$ $47.50 \\ C$ 5/12/2011 BCDMeeting with C. Wessels; telephone call and email with R. Lovan regarding status. $0.25 \\ 190.00/hr$ $47.50 \\ C$ $V_{C}$ 5/13/2011 BCDMeeting with C. Wessels; telephone conference and emails with R. $0.75 \\ 142.50 \\ C$ $0.75 \\ 142.50 \\ C$		to Crestbrook agreement; email to client	190.00/hr		lt.
revisions to agreement based on same; telephone calls and emails 190.00/hr 5/12/2011 BCD Meeting with C. Wessels; telephone call and email with R. Lovan regarding status. $0.25 \lor 47.50 \lor^{*}_{C}$ 5/13/2011 BCD Meeting with C. Wessels; telephone conference and emails with R. $0.75 \lor 142.50 \lor^{*}_{C}$	R. Lovan; revisions	to settlement agreement based on same; email to	2.00 √ 190.00/hr	380.00	¢r <sub>C</sub>
regarding status. 190.00/hr $\sim$ 5/13/2011 BCD Meeting with C. Wessels; telephone conference and emails with R. 0.75 $\sqrt{142.50}$	revisions to agreem	ent based on same; telephone calls and emails		285.00	era c
	<b>U</b>	ssels; telephone call and email with R. Lovan	0.25 √ 190.00/hr	47.50	Prc.
				142.50	pri

item am

Northern Kentucky	Water District	,	Page 2	
		Hrs/Rate	Amount	a .A
5/16/2011 BCD	Emails with C. Wessels regarding settlement.	0.25 190.00/hr	<ul><li>√ 47.50</li></ul>	R.V.
5/17/2011 BCD	Meeting with C. Wessels regarding settlement; telephone call to and telephone call from R. Lovan regarding same.	1.00 190.00/hr	<b>√</b> 190.00	for-c
5/18/2011 BCD	Emails and meeting with C. Wessels; review his proposed revisions; telephone calls with R. Lovan regarding same.	1.00 190.00/hr	√ 190.00	entc
5/19/2011 BCD	Meeting with C. Wessels; revisions to settlement agreement based on same; emails with C. Wessels confirming okay with terms.	1.50 190.00/hr	285.00	RNA C
5/20/2011 EJA <sup>∖</sup>	Prepare e-mail correspondence to Jason Reed and Jeff Mando relative to completion of NKWD Supplemental Refufund Application and supporting materials; receive and respond to counsel e-mail regarding same.	0.25 145.00/hr	36.25	PE
5/24/2011 BCD	Emails with C. Wessels regarding settlement agreement.	0.25 190.00/hr	J 47.50	Ptc
5/25/2011 BCD	Latest revisions to Crestbrook Agreement based on C. Wessels and R. Lovan comments; email to C. Wessels explaining same.	1.00 190.00/hr	√ 190.00	ftc.
5/26/2011 BCD	Finalize revisions to Crestbrook settlement agreement; emails and meeting with C. Wessels regarding same; telephone calls with R. Lovan regarding same.	0.75 190.00/hr	√ 142.50	for
BCD	Email from insurance carrier regarding cross-connection claim.	0.10 190.00/hr	√ 19.00	PAC .
5/27/2011 BCD	Emails and meeting with C. Wessels regarding agreed upon form of settlement and manner of execution.	0.25 190.00/hr	J 47.50	pt c
For	professional services rendered	16.35	\$3,072.75	

. . . . .

(859) 344-1188 Fax: (859) 578-3869 Tax I.D.# 61-1348045

Northern Kentucky Water District Attn: Jack Bragg P.O. Box 18640 Erlanger, KY 41018-0640

August 19, 2011

In Reference To:Administration Client #NKW01/GN014

Invoice #49326

**Professional Services** 

			<u>Hrs/Rate</u>	Amou	<u>nt</u>
5/9/2011	BCD	Email from J. Bragg regarding HVAC service contract issue; review and revisions to response; telephone call to J. Bragg regarding same.	0.25 190.00/hr	47.5	0 1
5/10/2011	BCD	Review and revisions to certificate of award for bond sale; emails with bond counsel regarding same.	0.50 190.00/hr	√ 95.C	0 IB C
5/12/2011	BCD	Review and revisions to official statement for bond offering; emails regarding same.	0.50 190.00/hr	√ 95.0	0 JB
5/13/2011	BCD	Review final official statement for 2011 series bonds to confirm revisions; emails regarding same.	0.25 190.00/hr	√ 47.5	0 08 C
	BCD	Conference call with R. Lovan regarding potential agreed order with AP Div. of Water; emails from R. Lovan regarding same; review related documents.	0.50 5 190.00/hr	95.0	0´
5/18/2011	BCD	Emails and telephone calls regarding Agreed Order; review examples $\not\!$	<sup>₩</sup>	95.0	0
5/20/2011	TAL	Research KY AG opinions and KRS Ch. 74 regarding conflict of interest.	0.50 145.00/hr	72.5	O A
5/23/2011	TAL	Research KY caselaw regarding common law conflicts of interest.	1.50 , 145.00/hr	217.5	O DB
	BCD	Review current draft of Agreed Order from A. Kramer; email to client suggesting changes.	J 1.25 5 190.00/hr	237.5	60

item an

Northern Kentucky	Water District		Р	age 2	
			Hrs/Rate	Amount	
5/24/2011 BCD	Review closing documents for Series 2011 bond issue; begin due diligence for opinion of counsel; emails to I. Kofler and J. Bragg regarding same.		3.50 190.00/hr	<ul><li>✓ 665.00</li></ul>	UB C
5/25/2011 BCD	Review Series 2011 bond documents; telephone call from bond counsel regarding same and opinion of counsel.		0.75 190.00/hr <sup>\</sup>	/ 142.50	B
5/26/2011 BCD	Review and revisions to Agreed Order; multiple telephone calls regarding same.	]	2.00 190.00/hr	380.00	VB E
5/27/2011 BCD	Emails regarding latest draft of Agreed Order with Kentucky Environmental Protection Cabinet; review, revise and draft letter forwarding same to Division of Water contact.	$\checkmark$	´ 1.50 190.00/hr	285.00	CS E
5/31/2011 BCD	Telephone calls and emails with bond counsel regarding series 2011 issue; finalize opinion of counsel; forward same to bond counsel.		0.50 v 190.00/hr	/ 95.00	.08 C
BCD	Telephone calls and emails with bond counsel regarding Series 2011 issue; finalize opinion of counsel; forward same to bond counsel.		0.50 v 190.00/hr	/ 95.00	DB C
BCD	Emails with S. Smith and J. Horne regarding Agreed Order.	$\int$	0.25 190.00/hr	47.50	75 P
For	professional services rendered		14.75	\$2,712.50	

•

,

.

•••

(859) 344-1188 Fax: (859) 578-3869 Tax I.D.# 61-1348045

Northern Kentucky Water District Attention: Jack Bragg P.O. Box 18640 Erlanger, KY 41018-0640

August 19, 2011

In Reference To:**General** Client #NKW01/GN001

Invoice #49327

**Professional Services** 

		Hrs/Rate
6/1/2011 BCD	Telephone call from and telephone call to R. Lovan regarding Crestbrook, Taylor Mill and HR issues.	0.50 190.00/hr 96,10
BCD	Review research regarding defective bids.	0.25 05 41.56 190.00/hr
6/2/2011 BCD	Telephone call from and telephone call to R. Lovan regarding Agreed Order response necessary.	0.25 <b>R</b> 5 47.9
6/3/2011 BCD	Review research from T. Lynch regarding statutory limitations on conflicts of interest consultant employing son of officer; email to client regarding results.	0.25 V R + 41.50 190.00/hr
6/7/2011 BCD	Emails from and to R. Lovan regarding service line and Agreed Order matter.	0.25 RHS 47.50 190.00/hr
6/8/2011 BCD	Prepare for and attend at board meeting; draft resolution for same.	3.75 B 212.9
6/15/2011 BCD	Meeting with T. Lynch regarding Ryland Heights and City of Walton; emails from client regarding same.	0.25 Pr c 47.50 190.00/hr
6/16/2011 BCD	Telephone calls and emails with G. Napier regarding Ryland Heights fill station and swimming pool encroachment; meeting with T. Lynch regarding same.	0.50 V RA C 95,10 190.00/hr
6/17/2011 BCD	Emails with B. Buhrlage regarding Carlisle resignation.	0.10 PM 19.10 190.00/hr

em an

11

.4

· · · · ·

Page 2

,

.

		Hrs/Rate
6/20/2011 BCD	Telephone call from R. Lovan regarding Agreed Order for Stage 2 DBP and HR matters.	0.40 <b>F</b> HS //(/0 190.00/hr
6/21/2011 BCD	Telephone call with C. Wetherell regarding termination of service with shared line.	0.25 V C 41.50 190.00/hr
BCD	Review encroachment agreement for pool; emails with T. Lynch regarding same.	0.25 (R) (C) (1,50 190.00/hr
6/22/2011 BCD	Email from C. Wetherell and meeting with T. Lynch regarding installation of curb stop under prescriptive easements.	0.25 / <b>B</b> 41.50 190.00/hr C
BCD	Draft June meeting minutes.	1.00 5 <sup>B</sup> 190.10 190.00/hr A 190.10
BCD	Meeting with T. Lynch regarding Ryland and encroachment agreements; email to clients regarding same.	0.25 190.00/hr C 41.50
6/23/2011 BCD	Meeting with T. Lynch regarding revision to encroachment agreement.	0.10 pr c 19.10 190.00/hr
6/27/2011 BCD	Meeting with S. Thomas to discuss disposal of concrete cylinder samples; emails and telephone calls with S. Shepherd regarding same.	0.25 / RT+C 41.50 190.00/hr
BCD	Revisions to June meeting minutes.	0.25 TS 41.50 190.00/hr A 41.50
6/28/2011 BCD	Telephone call from R. Harrison regarding Ryland agreement revisions; meeting with T. Lynch regarding same.	0.25 / Rt c 41.50 190.00/hr
6/29/2011 BCD	Meeting with TAL regarding prescriptive easement issues.	0.25 Pr 41.90 190.00/hr
BCD	Telephone call from S. Shepherd regarding destruction of ATC's testing cylinders.	0.25 190.00/hr P.T. 47,50
6/30/2011 BCD	Emails with J. Scheben regarding Walton agreement; review current draft.	0.25 P.A. 41.90 190.00/hr
		<u>Amount</u>
For	professional services rendered	10.10 <b>\$3,500.00</b>

٠

.

e

(859) 344-1188 Fax: (859) 578-3869 Tax I.D.# 61-1348045

Northern Kentucky Water District Attn: Jack Bragg P.O. Box 18640 Erlanger, KY 41018-0640

August 19, 2011

In Reference To:**Administration** Client #NKW01/GN014

Invoice #49332

		Hrs/Rate	Amount	
6/1/2011 BCD	Emails and telephone calls with Scott Smith regarding Agreed Order.	0.25 190.00/hr	47.50	RAS
6/3/2011 BCD	Telephone call with M. Stephens of Division of Water; telephone call to R. Lovan regarding same; detailed email providing update.	1.00 190.00/hr	190.00	FXS
6/6/2011 BCD	Telephone calls and emails with S. Smith regarding Agreed Order; telephone call from Division of Water regarding same.	0.75 190.00/hr	142.50	45
6/9/2011 BCD	Conference call with M. Stephens regarding Agreed Order, including N.O.V. requirements and public notice under Stage 2 regulations; emails with client regarding same; email from A. Kramer regarding public notice summary; review related regulations;	1.50 190.00/hr	285.00	Kr S
6/10/2011 BCD	Telephone calls with S. Smith regarding Agreed Order; conference call with M. Stephens regarding same.	0.50 190.00/hr	95.00	pr <sub>5</sub>
6/13/2011 BCD	Telephone call to S. Smith regarding D.O.W. discussion; detailed email memo summarizing current regulation status and open items in form can forward to D.O.W. contacts; forward public notice regulations to S. Smith.	1.75 190.00/hr	332.50	prty
6/14/2011 BCD	Conference call with M. Stephens regarding Agreed Order changes; emails with client regarding same and substantial penalties section.	0.50 190.00/hr	95.00	K"3
6/15/2011 BCD	Emails regarding revised Agreed Order.	0.25 190.00/hr	47.50	pri 5
		1		

item an

Northern Kentucky	/Water District	I	Page 2	
		Hrs/Rate	Amount	Ont
6/16/2011 BCD	Telephone call to R. Lovan regarding Agreed Order for DOW; further revision to same.	1.50 190.00/hr	285.00	K A
6/17/2011 BCD	Finalize latest Agreed Order; forward to M. Stephens; letter to same.	1.50 190.00/hr	285.00	R14 5
6/22/2011 TAL	Draft License and Release of Claims Agreement regarding employees removing trees.	0.50 145.00/hr	72.50	RAC
6/24/2011 BCD	Follow up with M. Stephens regarding response to latest Agreed Order.	0.25 190.00/hr	47.50	RAS
6/27/2011 BCD	Telephone call from R. Lovan; telephone call from M. Stephens regarding NOV issue; email to client and S. Smith regarding same; list current deal breakers.	0.75 190.00/hr	142.50	era S
6/30/2011 BCD	Calls with R. Lovan and S. Smith regarding M. Stephens; telephone call to M. Stephens; emails regarding same.	1.00 190.00/hr	190.00	et 3
For	professional services rendered	12.00	\$2,257.50	
Additi	onal Charges :			
6/21/2011 Feder	al Express delivery to the Energy and Environment Cabinet on 5/31/11.	JB	<b>\$</b> 7.16	
Feder	al Express delivery to Peck Shaffer on 5/31/11.	JB	7.16 ر	
6/30/2011 Feder	al Express delivery to Mary Stephens, Esq. on 6/17/11.	JB	<b>\$</b> 7.20	
Tot	al costs advanced		\$21.52	
Tot	al amount of this bill		\$2,279.02	

", *1*, ,

(859) 344-1188 Fax: (859) 578-3869 Tax I.D.# 61-1348045

Northern Kentucky Water District P.O. Box 18640 Erlanger, KY 41018-0640 Jack Bragg

August 19, 2011

In Reference To:Litigation Client #NKW01/GN006

Invoice #49331

Professional Services

		Hrs/Rate Amount	et.
6/6/2011 BCD	Meeting with C. Wessels regarding final settlement related to cross-connection policy issue; prepare final version of same; telephone conference with R. Lovan and R. Harrison regarding same.	0.75 / 142.50 190.00/hr	Г с 1 с к
	Meeting with C. Wessels regarding status of agreement execution.	0.25 190.00/hr 1.50 145.00/hr 47.50	1r
6/23/2011 EJA	Phone call to Jason Reed regarding status of supplemental refund applications; review SD 1 collection and tax data; attention to file.	1.50 217.50 145.00/hr	US .
6/27/2011 EJA	Phone conference with Jason Reed relative to SD 1 updated sales tax information.	0.25 36.25 145.00/hr 0.25 47.50 190.00/hr	S
	Conference with B. Dunham regarding obligations, if any, to preserve concrete coring samples which supported decision of general contractor to terminate services of concrete subcontractor	100100,111	
BCD		0.10 19.00 190.00/hr 0.25 47.50	pt
6/30/2011 BCD	Obtain fully executed Crestbrook agreement; forward same to client.	0.25 47.50 190.00/hr	R <sup>H</sup> C
Fo	r professional services rendered	3.35 <b>\$557.75</b>	

PM an

HOMMON BOLLAMAT LEU Suite 500 250 Grandview Drive Ft. Mitchell, KY 41017

(859) 344-1188 Fax: (859) 578-3869 Tax I.D.# 61-1348045

**Northern Kentucky Water District** P.O. Box 18640 Erlanger, KY 41018-0640 Jack Bragg

August 22, 2011

In Reference To:Litigation Client #NKW01/GN006

Invoice #49338

**Professional Services** 

Hrs/Rate Amount 7/25/2011 EJA Review file; participate in scheduled status conference before Judge 2.25 326.25 Summe in Kenton Circuit Court; phone call to Jack Bragg to disucss same; conference with Jason Reed and Daniel Linneman relative to 145.00/hr SD1 account information and preparation of supplemental refund application. 7/27/2011 EJA Receive and review e-mail correspondence from Jason Reed and 0.50 72.50 Ricky Haven relative to supplemental refund applications and status of 145.00/hr Department of Labor review.

For professional services rendered

JB ک 2.75 \$398.75

item ao

(859) 344-1188 Fax: (859) 578-3869 Tax I.D.# 61-1348045

Northern Kentucky Water District Attention: Jack Bragg P.O. Box 18640 Erlanger, KY 41018-0640

August 22, 2011

In Reference To:**General** Client #NKW01/GN001

Invoice #49333

	·	Hrs/Rate
7/5/2011 TAL	Research KY law regarding prescriptive easements and rights of utility companies to enter property of customers.	$0.75$ $R^{H}$ $(08.15)$ 145.00/hr $(12.50)$
7/6/2011 BCD	Telephone call from R. Lovan regarding various matters in preparation for July board meeting, including Division of Water Agreed Order; email to S. Smith regarding revisions to Agreed Orders.	0.75 CPAS 192.90 190.00/hr
BCD	Telephone call to and telephone call from C. Wetherell regarding curbstop usage; meeting with T. Lynch regarding need for additional research.	0.50 / 58 95 M
7/7/2011 BCD	Meeting with T. Lynch regarding research on curbstop and prescriptive contract; review research results.	0.50 190.00/hr C 45.00
7/8/2011 BCD	Email with R. Lovan regarding review of perscriptive easement research by J. Hughes.	0.25 JB 41.50 190.00/hr V
7/14/2011 BCD	Prepare for and attend at board meeting. $\checkmark$	4.00 38 Jul 10 190.00/hr
7/20/2011 BCD	Telephone call from B. Buhrlage regarding pros and cons of arbitration; review memo; forward to Hemmer DeFrank litigation group for input.	0.50 190.00/hr / н 95, М
7/21/2011 BCD	Emails with B. Buhrlage and S. Thomas regarding arbitration.	0.25 190.00/hr H (1.50
7/22/2011 BCD	Telephone call from J. Scheben regarding Military Parkway and easement issue; review related plat.	0.25 190.00/hr / RW 47.50 R
	iten	1 ao

Northern Kentucky	Water District	Page	2
		Hrs/Rate	a) (4.0)
7/22/2011 BCD	Telephone call to S. Shepherd regarding ability to hold payment of draw request due to contractor on US 27's issues.	0.25 190.00/hr	P <sup>→</sup> C 41.50
7/28/2011 BCD	Telephone call from J. Scheben regarding termination of assessment agreement for apartment complex on Rhine Valley.	0.25 V 190.00/hr	RAC 41050
BCD	Telephone call from R. Harrison regarding procurement guidelines and addressing purchase of gasoline.	0.25 190.00/hr	R-A 47.2
		A	mount $15^{81^{m}}$

,

For professional services rendered

.

•

.7

\$3,500.00 (-1918.75) 8.50

. ?

ঁ Suite 500 250 Grandview Drive Ft. Mitchell, KY 41017

(859) 344-1188 Fax: (859) 578-3869 Tax I.D.# 61-1348045

Northern Kentucky Water District Attn: Jack Bragg P.O. Box 18640 Erlanger, KY 41018-0640

August 22, 2011

In Reference To: Administration Client #NKW01/GN014

Invoice #49339

		<u>Hrs/Rate</u> Amount	.n
7/1/2011 BCD	Telephone calls with M. Stephens; research public notice.	1.25 237.50 X 190.00/hr	5
7/11/2011 BCD	Review resolution for BANs and upcoming bonds; emails with bond counsel regarding same.	0.25 - 47.50 190.00/hr	JE L
7/12/2011 BCD	Numerous telephone calls and email with R. Lovan and M. Stephens regarding agreed order.	1.75 190.00/hr	KAS.
7/13/2011 BCD	Telephone call from R. Lovan regarding latest DOW response to Agreed Order proposal; review response; email from M. Stephens regarding same; follow up calls and emails with R. Lovan regarding same.	1.00 √190.00 190.00/hr	R <sup>P</sup> S
7/18/2011 BCD	Telephone call from R. Lovan and telephone call to S. Smith regarding Agreed Order.	0.40 76.00 190.00/hr	fty.
7/19/2011 BCD	Telephone call to S. Smith; email to M. Stephens regarding Agreed Order; telephone call from and emails with R. Lovan regarding same.	0.5095.00 190.00/hr	frs
7/20/2011 BCD	Emails with R. Lovan, S. Smith and M. Stephens regarding Agreed Order.	0.25 /47.50 190.00/hr	10 mg
7/22/2011 BCD	Emails with M. Stephens regarding Agreed Order; prepare redlined version; emails with R. Lovan and S. Smith regarding same; begin review of same.	0.75 190.00/hr	RA,
7/25/2011 BCD	Review latest agreed order from Environment Protection Cabinet; begin revisions to same.	1.25 237.50 190.00/hr	prt <sub>s</sub>

Hen ao

Northern Kentucky Water District		Page	2
		Hrs/Rate Amou	<u>nt</u>
7/26/2011 BCD	Review preliminary offering circular and appendix B for Series 2011 BANS; email to and from bond counsel regarding changes.	0.50 95.0 190.00/hr	10 TZ
BCD	Review and revisions to Agreed Order; telephone call with R. Lovan and emails with S. Smith regarding same.	1.50 285.0 190.00/hr	o Krs
7/28/2011 BCD	Continue review and revisions to latest draft of Agreed Order to include A. Kramer's changes and S. Smith's changes.	1.00 190.0 190.00/hr	o Kr
For	professional services rendered	10.40 <b>\$1,976.0</b>	0

.

•

. ÷.

y

٠,

(859) 344-1188 Fax: (859) 578-3869 Tax I.D.# 61-1348045

Northern Kentucky Water District Attention: Jack Bragg P.O. Box 18640 Erlanger, KY 41018-0640

November 22, 2011

In Reference To:**General** Client #NKW01/GN001

Invoice #50026

			Н	rs/Rate	1
8/1/2011 B	CD	Telephone call with R. Lovan regarding revision to Agreed Order	41.50	0.25 190.00/hr ·	-RAS
B	CD	Telephone call to R. Lovan regarding Agreed Order matter.	114.08	0.60 190.00/hr	RMS
8/5/2011 B	CD	Telephone calls with R. Lovan regarding Agreed Order.	19.10	0.10 190.00/hr	$\sqrt{p}$
8/9/2011 B	CD	Telephone call from R. Lovan regarding Agreed Order; telephone to A. Kramer regarding bid information.	call 41.50	0.25 190.00/hr	V PTS
8/11/2011 B	CD	Telephone call from R. Lovan regarding meeting with Sanitation District 1 regarding storm water disconnect, Agreed Order with Division of Water, and employee handbook.	47.50	0.25 190.00/hr	/ PINts
B	CD	Telephone call from B. Buhrlage regarding employee handbook revisions.	41.50	0.25 190.00/hr	<b>JB</b> H
B	CD	Telephone call from and telephone call to G. Napier regarding assessment lien release and impact from failure to file in 2005 wh paid; advise client no problem with this late release.		0.25 190.00/hr	RAR
8/12/2011 B	CD	Telephone call with R. Lovan regarding Agreed Order and benefit obtaining versus proceeding without.	of 95,10	0.50 190.00/hr	RH .
B		Emails with S. Shepherd regarding meeting to discuss change or within contingency.	iers 19.M	0.10 190.00/hr	Rit
			jtem	ар	

## Northern Kentucky Water District

...

1...

ı

	Hrs/Rate
8/12/2011 BCD	Emails with B. Buhrlage regarding retirement resolution; review and $1.50$ 0.25 $3$ approve form of resolution.
BCD	Finalize draft of July meeting minutes; email same to C. Medert. $\#5, \#0$ 0.50 $\sqrt{78}$ 190.00/hr
8/15/2011 BCD	Office meetings with R. Lovan, S. Shepherd, R. Harrison, D. Gibson 11.50 3.75 and J. Bragg.
8/17/2011 BCD	Prepare for board meeting. $332.50  1.75  73  A$ 190.00/hr
8/18/2011 BCD	Prepare for and attend board meeting; telephone calls and emails in $0.0451$ $M$ 5.50 $B$ A advance of same.
8/22/2011 BCD	Emails from A. Kramer regarding charging for plans and specs; emails $0^{1/2}$ 0.25 with C. Pangburn regarding same; voicemail to A. Kramer regarding $0^{1/2}$ 190.00/hr same.
8/23/2011 BCD	Telephone calls with R. Harrison regarding change order for pavement 0.25 0.25 from 0.25 in Campbell County.
8/31/2011 BCD	Office conference with R. Lovan, R. Harrison and A. Kramer to discuss Taylor Mill bids.
For	r professional services rendered 2994.50 15.55 \$3,500.00
	(-5%)

.

.

(859) 344-1188 Fax: (859) 578-3869 Tax I.D.# 61-1348045

Northern Kentucky Water District P.O. Box 18640 Erlanger, KY 41018-0640 Jack Bragg

November 22, 2011

In Reference To:Litigation Client #NKW01/GN006

Invoice #50029

**Professional Services** 

8/16/2011 EJA	Phone call from attorney Louis Kelly regarding supplemental sales tax data from August 2010 through August 2011; phone call to Vince DiGirolamo regarding same.	<u>Hrs/Rate</u> 0.50 ↓ 145.00/hr	Amount 72.50
Fo	r professional services rendered	0.50	\$72.50

item ap

250 Grandview Drive Ft. Mitchell, KY 41017

> (859) 344-1188 Fax: (859) 578-3869 Tax I.D.# 61-1348045

Northern Kentucky Water District Attn: Jack Bragg P.O. Box 18640 Erlanger, KY 41018-0640

November 22, 2011

In Reference To:Administration Client #NKW01/GN014

Invoice #50030

**Professional Services** 

		<u>Hrs/Rate</u>	<u>Amount</u>	
8/2/2011 BCD	Revision to Agreed Order; provide reply to clients comments regarding same;	0.50 190.00/hr	<b>95.00</b>	RX
BCD	Detailed emails regarding latest draft of Agreed Order; review and revisions to order based on same.	0.75 190.00/hr	√142.50	RN
8/3/2011 BCD	Follow up emails regarding NOVs if fail to meet milestones; revision to Agreed Order; email to attorney for Division of Water regarding latest draft.	0.75 190.00/hr	142.50	Rit
BCD	Emails with client and M. Stephens regarding Agreed Order and removal of NOVs for missed milestones; draft additional revisions based on same; forward to Division of Water counsel.	0.75 190.00/hr	142.50	RIN
8/10/2011 BCD	Emails with counsel to Division of Water regarding latest Agreed Order.	0.25 190.00/hr	√47.50	prit S
8/12/2011 BCD	Conference call with M. Stephens of Division of Water; review and revisions to Agreed Order; follow up telephone calls with R. Lovan regarding same.	2.75 190.00/hr	√522.50 ∕	Prik
8/15/2011 BCD	Review and revision to latest draft of Agreed Order; detailed email to M. Stephens regarding same; emails with S. Smith regarding same.	1.25 190.00/hr	237.50	27 5
8/16/2011 BCD	Review and revision to procurement guideline; numerous telephone calls and emails with R. Lovan and R. Harrison regarding same; follow up revisions to guidelines based on same; perform research on guidelines of similar agencies.	3.10 190.00/hr	589.00	ρ» P
		. /		

ч**.** 

.

item ap

#### Page 2 Northern Kentucky Water District Hrs/Rate Amount 0.90 1.00 8/16/2011 BCD Emails with M. Stephens regarding Agreed Order compliance deadlines; telephone calls and emails with R. Lovan regarding same. 190.00/hr 8/17/2011 BCD Revisions to Agreed Order; emails with M. Stephens; telephone calls 2.75 with R. Lovan regarding same; conference call with client 190.00/hr representatives of D.O.W. regarding open issues under Agreed Order. 8/18/2011 BCD Finalize revisions to agreed order; emails regarding same; telephone 3.25 conference with client and Division of Water representatives to work 190.00/hr through remaining issues. 0.50 8/19/2011 BCD Incorporate comments finalizing executable version of Agreed Order; email to A. Kramer regarding date of appraisal of TMTP project. 190.00/hr 8/22/2011 BCD Review and revisions to latest draft of Agreed Order; emails and 2.25 telephone calls with R. Lovan regarding same, including issue of 12 190.00/hr month notice; prepare redlined version. 142.50 8/23/2011 BCD Telephone call from R. Harrison and email to same and R. Lovan 0.75 regarding 12 months notice: detailed email to M. Stephens 190.00/hr summarizing changes to latest draft of Agreed Order. 0.75 142.50 8/24/2011 BCD Review and revisions to latest version of Agreed Order; forward final 190.00/hr version to Cabinet; telephone call from R. Lovan regarding same. 8/30/2011 BCD Multiple telephone calls and emails with R. Lovan, S. Smith and M. 0.75 Stephens regarding coordination of Agreed Order execution. 190.00/hr 0.25 8/31/2011 BCD Review proposed notice to bidders regarding decision to not proceed with Taylor Mill and refunding bid bonds; emails with A. Kramer 190.00/hr regarding same. \$4,227.50 22.25 For professional services rendered

۰.,

Suite 500 250 Grandview Drive Ft. Mitchell, KY 41017

> (859) 344-1188 Fax: (859) 578-3869 Tax I.D.# 61-1348045

Northern Kentucky Water District Attention: Jack Bragg P.O. Box 18640 Erlanger, KY 41018-0640

November 22, 2011

In Reference To:**General** Client #NKW01/GN001

Invoice #50031

**Professional Services** 

9/6/2011 BCD Telephone call to A. Kramer and J. Scheben regarding DOW Agreed 0.25 Order for main extensions and charges for plans and specs services. 190.00/hr Telephone calls with R. Lovan regarding HR, litigation, SD1 and 9/7/2011 BCD 0.75 Division of Water issues. 190.00/hr 9/8/2011 BCD Telephone calls with R. Lovan regarding Syed foreclosure; meeting 0.50 190.00/hr with J. Atkins regarding same; emails to R. Hudson regarding copies of documents necessary for answer and cross-claim. OB 0.25 BCD Begin review and revisions to draft August meeting minutes. 190.00/hr A 9/9/2011 BCD Draft meeting minutes; revision to same; email with C. Medert 0.60 regarding same. 190.00/hr 0.25 9/10/2011 BCD Telephone call from R. Harrison regarding revisions to minutes. 190.00/hr 0.25 BCD Telephone call from R. Lovan regarding upcoming board meeting 190.00/hr issues. Meeting with R. Lovan and new board members; review board packet 5.75 9/15/2011 BCD in advance of meeting; prepare outline for chairman regarding election 190.00/hr format; attend board meeting. 71e.10 Telephone call from A. Kramer regarding issues with masonry at Ft. 0.40 9/20/2011 BCD 190.00/hr Thomas project.

Hrs/Rate

item aq

2 Page

		Hrs/Rate
9/22/2011 BCD	Telephone call from R. Harrison regarding issues with masonry on FTTP project.	0.25 / F* c 41,50 190.00/hr
9/26/2011 BCD	Telephone call from R. Harrison regarding Newport paver issue; email to K. Ryan regarding same.	0.25 190.00/hr 2 41.50
9/28/2011 BCD	Telephone call from and telephone call to R. Harrison regarding dispute over masonry work.	0.25 × R <sup>14</sup> c (1.50 190.00/hr
BCD	Telephone call to R. Lovan regarding bidding and change order matters.	0.25 190.00/hr
9/29/2011 BCD	Telephone call from and telephone call to D. Gibson regarding board communication for topsoil bid.	0.25 / JB 41.90 190.00/hr P 41.90
BCD	Review T. Lynch's legal memo regarding customer collection options; email to J. Bragg regarding same.	0.25 / JB 41.50 190.00/hr
BCD	Telephone call from R. Lovan regarding possible revisions to employee handbook.	0.25 OB 41.50 190.00/hr H 41.50
BCD	Draft September board minutes; emails with Colleen regarding same.	0.50 JB 95,00 190.00/hr A 95,00
9/30/2011 BCD	Review memo regarding customer service collection questions; email to J. Bragg regarding same.	0.25 190.00/hr JB 41.50
Fo	r professional services rendered	<u>Amount</u> $d^{10^{-7}}$ 11.50 <b>\$3,500.00</b>
		(-1315.00
		~

Suite 500 250 Grandview Drive Ft. Mitchell, KY 41017 .

,

• •

٦

(859) 344-1188 Fax: (859) 578-3869 Tax I.D.# 61-1348045

Northern Kentucky Water District P.O. Box 18640 Erlanger, KY 41018-0640 Jack Bragg

November 22, 2011

In Reference To:Litigation Client #NKW01/GN006

Invoice #50034

**Professional Services** 

		<u>Hrs/Rate</u>	Amount
9/8/2011 EJA	Receive and review supplemental tax refund data provided by Vince DiGiralamo; prepare supplemental refund application with revised sales tax data.	1.25 145.00/hr	181.25 JS
EJA	Receive and review Foreclosure Complaint filed against Wajahat Syed; conference with BCD regarding same; oversee preparation of file materials; begin preparing Answer and Cross-Claim.	0.75 ✔ 145.00/hr	108.75 VB
9/13/2011 EJA	Attention to file; prepare e-mail correspondence to attorney Louis Kelly attaching supplemental sales tax information from 8/2/10 8/25/11.	0.50 145.00/hr	72.50 JB S
EJA	Prepare correspondence to Jack Bragg relative to supplemental sales tax refund application for the time period of 3/2/11 - 8/25/11.	0.25 145.00/hr	36.25 JB
9/14/2011 EJA	Phone calls to and from Jason Reed and Louis Kelly regarding account data requested by the Kentucky Department of Revenue; review changes implemented to correspond with Department of Revenue directive.	1.25 145.00/hr	181.25 ፓ <b>ዓ</b> S
9/15/2011 EJA	Phone call to Louis Kelly regarding SD1 billing data as related to information provided by NKWD.	√ 0.25 √ 145.00/hr	36.25 JB
9/30/2011 EJA	Phone call and e-mail to Rob Hudson relative to judgment lien filed against Wajahat Syed; phone call to Lori Wight with Lerner Sampson & Rothfuss relative to NKWD's Answer and Cross-claim.	0.50 145.00/hr ♥	72.50 TB H
For	r professional services rendered	4.75	\$688.75

item ag

<sup>7</sup> Suite 500 250 Grandview Drive Ft. Mitchell, KY 41017

.\*

9

(859) 344-1188 Fax: (859) 578-3869 Tax I.D.# 61-1348045

Northern Kentucky Water District Attn: Jack Bragg P.O. Box 18640 Erlanger, KY 41018-0640

December 02, 2011

In Reference To:Administration Client #NKW01/GN014

Invoice #50098

**Professional Services** 

		<u>Hrs/Hate</u>	Amount	
9/2/2011 BCD	Telephone call to and email from M. Stephens regarding dating of Agreed Order; email to R. Lovan regarding same.	0.25 190.00/hr	47.50	for S
9/8/2011 BCD	Emails with M. Stephens regarding status of original Agreed Order.	0.25 190.00/hr	47.50	RY S
9/9/2011 BCD	Finalize Agreed Order with dating and order number.	√ 0.25 190.00/hr	47.50	pt;
9/10/2011 BCD	Review revised version of official statement for BAN issues; email to bond counsel regarding same.	0.50 / 190.00/hr	95.00	B C
9/12/2011 BCD	Review final offering circular for 2011 BANs; emails with bond counsel regarding same.	0.50 ~ 190.00/hr	95.00	B
9/14/2011 BCD	Email to M. Stephens forwarding final order with completed date and order number.	0.10 190.00/hr	19.00	₽¥ S
9/19/2011 BCD	Review and revision to closing documents for 2011 BAN issue; draft opinion of counsel.	2.10 🗸 190.00/hr	399.00	Be
9/27/2011 BCD	Telephone call to R. Lovan regarding procurement matters; perform legal research on bidding issues.	1.50 〜 190.00/hr	285.00	p"p
9/29/2011 BCD	Emails to obtain example form of financial interest disclosure; forward form example to R. Lovan.	0.25 190.00/hr	47.50	DB A
For	professional services rendered	5.70	\$1,083.00	

item ag

/m .

Hemmer DeFrank PLLC Suite 500 250 Grandview Drive Ft. Mitchell, KY 41017

(859) 344-1188 Fax: (859) 578-3869 Tax I.D.# 61-1348045

Northern Kentucky Water District P.O. Box 18640 Erlanger, KY 41018-0640 Jack Bragg

November 22, 2011

### In Reference To:Litigation Client #NKW01/GN006

Invoice #50038

**Professional Services** 

Hrs/Rate Amount 10/3/2011 EJA Prepare e-mail correspondence to Rob Hudson relative to Syed 0.25 36.25 judgment; finalize NKWD Answer in Syed foreclosure action; include 145.00/hr amount of judgment lien; file same to preserve NKWD's interest in proceeds from foreclosure sale. 108.75 10/10/2011 EJA Receive and review e-mail correspondence from Jason Reed relative 0.75 to Department of Revenue refund analysis; phone conference with Mr. 145.00/hr TBS Reed regarding the status of the Districts supplemental refund application; prepare e-mail correspondence to Louis Kelly to ascertain status of SD1 application. 10/11/2011 EJA Receive and review Notice of Mediation; conference with BCD relative 0.25 36.25 to proposed participation by telephone. 145.00/hr Receive and review Reply of Plaintiff Union Savings Bank to NKWD's 0.15 21.75 10/24/2011 EJA Cross-Claims; forward same to client. 145.00/hr 10/28/2011 EJA Review and analyze Bank of America, N.A. v. Colleen Lyke, et al. 2.30 333.50 foreclosure action; research enforceability of NKWD assessment for 145.00/hr B public works project; review KRS 74.010 et seg.; receive and review Order Confirming Assessment Roll of Northern Kentucky Water Service District and Order Confirming and Approving Statement of Costs; draft NKWD Answer and Cross-Claim against Colleen Lyke; prepare e-mail correspondence to Jack Bragg relative to subject assessment. Revise client cross-claim against Colleen Lyke; finalize and file same 0.30 43.50 10/31/2011 EJA 145.00/hr with the Kenton Circuit Court.

ent ar

Northern Kentucky Water District		Page	2
For professional services rendered	<u>Hours</u> 4.00	<u>Am</u>	<u>ount</u> 0.00

1

4

### Hemmer DeFrank PLLC Suite 500 250 Grandview Drive Ft. Mitchell, KY 41017

(859) 344-1188 Fax: (859) 578-3869 Tax I.D.# 61-1348045

Northern Kentucky Water District Attention: Jack Bragg P.O. Box 18640 Erlanger, KY 41018-0640

November 22, 2011

In Reference To:**General** Client #NKW01/GN001

Invoice #50035

**Professional Services** 

		<u>Hrs/Rate</u>
10/3/2011 BCD	Telephone call from and telephone call to R. Lovan regarding need to change upcoming board meeting dates.	0.25 VTS 41.50 190.00/hr A
BCD	Continue drafting September board meeting minutes.	0.50 NB 95.00 190.00/hr P
10/6/2011 BCD	Draft September board minutes; email to R. Lovan regarding same.	0.75 190.00/hr p 147.50
10/11/2011 BCD	Emails from R. Lovan and to J. Atkins regarding Syed foreclosure; review Notice of Mediation; emails with T. Lynch regarding City of Fort Mitchell interlocal co-op arrangements; review agreement regarding sidewalk reimbursement; telephone call from R. Lovan regarding Syed and cross connection matters.	1.00 JB 190.00 190.00/hr JA
10/13/2011 BCD	Email to R. Lovan regarding Syed mediation.	√ 0.10 190.00/hr → 19.00
10/17/2011 BCD	Telephone calls and emails with J. Bragg regarding September meeting minutes; review and revisions to same.	0.25 <b>VB</b> 47.50 190.00/hr A
BCD	Telephone call from R. Harrison regarding execution of Agreed Order for main replacement standards.	0.25 190.00/hr 41.50
10/18/2011 BCD	Telephone call to J. Bragg regarding advertising of request for proposal for insurance.	0.25 JB 47,50 190.00/hr P
10/24/2011 BCD	Review proposed board packet items at request of R. Lovan; email to and from Colleen and email to Ron regarding same.	0.50 190.00/hr JB 95,00

item ar

.

.

Northern Kentucky Water District		P	age 2
		Hrs/Rate	6
10/26/2011 BCD	Telephone call from J. Scheben regarding pre-qualification requirement for Edgewood project.	0.25 190.00/hr	VR4 8 47.50
BCD	Review board packet for October meeting.	0.50 190.00/hr	► <b>7</b> 3 95,00
10/27/2011 BCD	Prepare for and attend October board meeting; begin preparation of meeting minutes.	4.25 190.00/hr	TB 801.50
10/28/2011 BCD	Continue draft of October meeting minutes.	0.50 190.00/hr	<b>√5</b> 8 45.00
10/31/2011 BCD	Telephone calls with R. Harrison regarding Walton amendment.	0.25 190.00/hr	/ p. 41.50
BCD	Continue draft of meeting minutes.	0.25 190.00/hr 1	NB 47.50
			Amount 1811. Y
For	professional services rendered	9.85	\$3,500.00
Additic	onal Charges :		6-1628.50
10/10/2011 Federa	al Express delivery to Peck Shaffer & Williams LLP on 09/19/11.		11.41 A
Tota	al costs advanced	-	\$11.41
Tota	al amount of this bill		\$3,511.41

·· · •

ī.

Suite 500 250 Grandview Drive Ft. Mitchell, KY 41017

(859) 344-1188 Fax: (859) 578-3869 Tax I.D.# 61-1348045

Northern Kentucky Water District P.O. Box 18640 Erlanger, KY 41018-0640 Jack Bragg

December 02, 2011

In Reference To:Litigation Client #NKW01/GN006

Invoice #50102

**Professional Services** 

			Hrs/Rate	Amount	_
11/1/2011	EJA	Prepare e-mail correspondence to Louis Kelley regarding SD1 supplemental refund application.	0.15 145.00/hr	21.75	B S
	EJA	Phone call to Clermont County Mediation Office regarding Syed mediation scheduled for 11/15/11.	0.15 145.00/hr	21.75	JB H
	For	professional services rendered	0.30	\$43.50	
	Additic	onal Charges :		/	40
11/30/2011	Costs	advanced to the Kenton County Clerk for fees for copies of Assessment of	on 11/03/11.	√ 30.00	"F
	Tota	al costs advanced		\$30.00	
	Tota	al amount of this bill		\$73.50	

if cm as

Suite 500 250 Grandview Drive Ft. Mitchell, KY 41017

(859) 344-1188 Fax: (859) 578-3869 Tax I.D.# 61-1348045

Northern Kentucky Water District Attn: Jack Bragg P.O. Box 18640 Erlanger, KY 41018-0640

December 02, 2011

In Reference To:Administration Client #NKW01/GN014

Invoice #50099

**Professional Services** 

11/15/2011 BCD Email from and to A. Kramer regarding second Supplemental Assistance Agreement for KCA financing; review same.

## For professional services rendered

Hrs/Rate		mount	0 \$
0.50 190.00/hr	$\checkmark$	95.00	U
0.50		\$95.00	

ifem as

Hemmer DeFrank PLLC Suite 500 250 Grandview Drive Ft. Mitchell, KY 41017

ì

(859) 344-1188 Fax: (859) 578-3869 Tax I.D.# 61-1348045

Northern Kentucky Water District Attention: Jack Bragg P.O. Box 18640 Erlanger, KY 41018-0640

December 02, 2011

In Reference To:**General** Client #NKW01/GN001

Invoice #50100

**Professional Services** 

	<u>Hrs/Rate</u>
11/5/2011 BCD	Telephone call from R. Lovan regarding employee handbook matter. (1分) 0.25
11/7/2011 BCD	Emails with J. Bragg regarding Crestbrook settlement payment; review (1,3) 0.25 / Fr c agreement to confirm timing.
11/11/2011 BCD	Email from G. Napier regarding unpaid assessment involving DOT $4150$ 0.25 property; telephone call to and telephone call from same.
11/15/2011 BCD	Telephone call from R. Harrison regarding disclosure of emails related いり 0.25 to testing.
11/17/2011 BCD	Telephone call to J. Scheben regarding prevailing wage issue.
11/18/2011 BCD	Finalize October meeting minutes; telephone call to and email to C. US 0.25 Medert regarding distribution and engineering department report. US 190.00/hr
11/21/2011 BCD	Telephone call from R. Lovan regarding late delivery of bid. 51.10 0.30 / TB P 190.00/hr
11/28/2011 BCD	Telephone calls with R. Harrison and J. Bragg regarding board approval of annual renewal of janitorial contract.
BCD	Telephone call from J. Scheben and S. Napier regarding Campbell $(1.5)$ 0.25 County Clerk's office comments to Spider Line Agreement. $(1.5)$ 190.00/hr
	item as

•

• •

Northern Kentucky Water District

1

Hrs/Rate 1,9 4.25 11/30/2011 BCD Conference call with J. Bragg, R. Harrison and R. Lovan regarding insurance bids; review board packet; prepare resolution; attend board 190.00/hr A meeting; begin draft of meeting minutes. BCD Emails with T. Lynch regarding interlocal co-op agreements with cities.  $\psi(1,50)$ ر ♦ ۵ 0.25 190.00/hr (-2208,00)

For professional services rendered

**Remit Payment To: Hemmer DeFrank PLLC** 250 Grandview Drive, Suite 500 Ft. Mitchell, Kentucky 41017

2 Page

Amount \$3,500.00

6.80

NKWD\_PSCDR2\_Q15\_081412 Case 2012-00072 Response to Q15 Witness: Buhrlage

Q15. List each fringe benefit provided to Northern District's president and vice-presidents and state the cost of that benefit.

AQ15. Northern District's President and Vice Presidents receive the following benefits:

Health Insurance	\$37,724.40
Pension	\$89,479.16
Life Insurance/Disability	\$ 7,239.28

The President receives a car allowance of \$1,000 per month, which is included in taxable compensation.

NKWD\_PSCDR2\_Q16\_081412 Case 2012-00072 Response to Q16 Witness: Bragg

Q16. Provide all correspondence, electronic mail messages, and all other documents exchanged between Northern District and Gannett Fleming Inc. that discuss the performance and preparation of the cost-of-service study that Northern District submitted in this proceeding.

AQ16: See Attached Documents

Heppenstall, Constance E. [cheppenstall@GFNET.com]

Sent: Thursday, March 08, 2012 5:14 PM

To: Jack Bragg

Cc: Herbert, Paul R. [pherbert@GFNET.com]

### Jack,

Thanks for the heads up. We look forward to working with you again!

Connie

Connie Heppenstall | Rate Analyst, Valuation and Rate Division Gannett Fleming, Inc. | PO Box 67100, Harrisburg, PA 17106-7100 t 717-763-7212 x2261 | cheppenstall@gfnet.com Excellence Delivered As Promised Gannett Fleming Is ISO 9001:2008 Certified. www.gannettfleming.com | Stay connected: <u>Twitter</u> | <u>Facebook</u> | <u>LinkedIn</u> | <u>YouTube</u>

From: Jack Bragg [mailto:JBragg@nkywater.org] Sent: Thursday, March 08, 2012 4:07 PM To: Heppenstall, Constance E. Subject: NKWD

#### Connie:

We are back. It doesn't seem like long ago but i guess the last case was 2010. We are moving into position to file our next one so i wanted to alert you and Paul. We plan to use the 12/31/11 financial info. We will make sure the billing data is available. Look forward to working with you guys again.

Heppenstall, Constance E. [cheppenstall@GFNET.com]

Sent: Wednesday, March 21, 2012 12:06 PM

To: Jack Bragg

Cc: Herbert, Paul R. [pherbert@GFNET.com]

Attachments: NKWD 2012.pdf (104 KB)

#### Jack,

Per our conversation this morning, attached is our letter proposal to perform NKWD's cost of service, bill analysis and rate design.

#### Thanks,

Connie Heppenstall | Rate Analyst, Valuation and Rate Division Gannett Fleming, Inc. | PO Box 67100, Harrisburg, PA 17106-7100 t 717-763-7212 x2261 | cheppenstall@gfnet.com Excellence Delivered As Promised Gannett Fleming is ISO 9001:2008 Certified. www.gannettfleming.com | Stay connected: <u>Twitter</u> | <u>Facebook</u> | <u>LinkedIn</u> | <u>YouTube</u>

From: Jack Bragg [mailto:JBragg@nkywater.org] Sent: Thursday, March 08, 2012 4:07 PM To: Heppenstall, Constance E. Subject: NKWD

Connie:

We are back. It doesn't seem like long ago but i guess the last case was 2010. We are moving into position to file our next one so i wanted to alert you and Paul. We plan to use the 12/31/11 financial info. We will make sure the billing data is available. Look forward to working with you guys again.

Heppenstall, Constance E. [cheppenstall@GFNET.com]

Sent: Monday, March 26, 2012 1:56 PM

To: Jack Bragg

Jack

FYI, we will need an email approving our proposal in order to proceed with work on the rate case.

Call me with any questions you may have concerning our proposal.

Thanks,

Connie Heppenstall | Rate Analyst, Valuation and Rate Division Gannett Fleming, Inc. | PO Box 67100, Harrisburg, PA 17106-7100 t 717-763-7212 x2261 | <u>cheppenstall@gfnet.com</u> Excellence Delivered As Promised Gannett Fleming is ISO 9001:2008 Certified. www.gannettfleming.com | Stay connected: <u>Twitter | Facebook | LinkedIn | YouTube</u>

From: Heppenstall, Constance E. Sent: Wednesday, March 21, 2012 12:07 PM To: 'Jack Bragg' Cc: Herbert, Paul R. Subject: RE: NKWD

Jack,

Per our conversation this morning, attached is our letter proposal to perform NKWD's cost of service, bill analysis and rate design.

Thanks,

Connie Heppenstall | Rate Analyst, Valuation and Rate Division Gannett Fleming, Inc. | PO Box 67100, Harrisburg, PA 17106-7100 t 717-763-7212 x2261 | cheppenstall@gfnet.com Excellence Delivered As Promised Gannett Fleming is ISO 9001:2008 Certified. www.gannettfleming.com | Stay connected: <u>Twitter | Facebook | LinkedIn | YouTube</u>

From: Jack Bragg [mailto:JBragg@nkywater.org] Sent: Thursday, March 08, 2012 4:07 PM To: Heppenstall, Constance E. Subject: NKWD

Connie:

We are back. It doesn't seem like long ago but i guess the last case was 2010. We are moving into position to file our next one so i wanted to alert you and Paul. We plan to use the 12/31/11 financial info. We will make sure the billing data is available. Look forward to working with you guys again.

Heppenstall, Constance E. [cheppenstall@GFNET.com]

Sent: Thursday, April 12, 2012 1:45 PM

To: Jack Bragg

### Thanks!

Connie Heppenstall | Rate Analyst, Valuation and Rate Division Gannett Fleming, Inc. | PO Box 67100, Harrisburg, PA 17106-7100 t 717-763-7212 x2261 | cheppenstall@gfnet.com Excellence Delivered As Promised Gannett Fleming is ISO 9001:2008 Certified. www.gannettfleming.com | Stay connected: <u>Twitter</u> | <u>Facebook</u> | <u>LinkedIn</u> | <u>YouTube</u>

From: Jack Bragg [mailto:JBragg@nkywater.org] Sent: Thursday, April 12, 2012 1:43 PM To: Heppenstall, Constance E. Subject: RE: NKWD

#### Connie:

Sorry for the delay. It is okay to proceed and I am sending you billing data by Fed Ex and wil begin to e-mail audit and annual report etc.

JB

From: Heppenstall, Constance E. [cheppenstall@GFNET.com] Sent: Monday, March 26, 2012 1:56 PM To: Jack Bragg Subject: RE: NKWD

Jack

FYI, we will need an email approving our proposal in order to proceed with work on the rate case.

Call me with any questions you may have concerning our proposal.

Thanks,

Connie Heppenstall | Rate Analyst, Valuation and Rate Division Gannett Fleming, Inc. | PO Box 67100, Harrisburg, PA 17106-7100 t 717-763-7212 x2261 | cheppenstall@gfnet.com Excellence Delivered As Promised Gannett Fleming is ISO 9001:2008 Certified. www.gannettfleming.com | Stay connected: <u>Twitter</u> | <u>Facebook</u> | <u>LinkedIn</u> | <u>YouTube</u>

From: Heppenstall, Constance E. Sent: Wednesday, March 21, 2012 12:07 PM To: 'Jack Bragg' Cc: Herbert, Paul R. Subject: RE: NKWD

https://nkwxmail.nkywater.net/owa/?ae=Item&t=IPM.Note&id=RgAAAADqaHP8t0KuSbZ... 8/2/2012

#### Jack,

Per our conversation this morning, attached is our letter proposal to perform NKWD's cost of service, bill analysis and rate design.

Thanks,

Connie Heppenstall | Rate Analyst, Valuation and Rate Division Gannett Fleming, Inc. | PO Box 67100, Harrisburg, PA 17106-7100 t 717-763-7212 x2261 | cheppenstall@gfnet.com Excellence Delivered As Promised Gannett Fleming is ISO 9001:2008 Certified. www.gannettfleming.com | Stay connected: <u>Twitter</u> | <u>Facebook</u> | <u>LinkedIn</u> | <u>YouTube</u>

From: Jack Bragg [mailto:]Bragg@nkywater.org] Sent: Thursday, March 08, 2012 4:07 PM To: Heppenstall, Constance E. Subject: NKWD

Connie:

We are back. It doesn't seem like long ago but i guess the last case was 2010. We are moving into position to file our next one so i wanted to alert you and Paul. We plan to use the 12/31/11 financial info. We will make sure the billing data is available. Look forward to working with you guys again.

# **Billing information**

Heppenstall, Constance E. [cheppenstall@GFNET.com]

Sent: Friday, April 13, 2012 10:57 AM

To: Jack Bragg

Jack,

I received the disk today with the billing information. Can you send me monthly billed revenue by class for 2011 to check my calculations.

Thanks,

Connie Heppenstall | Rate Analyst, Valuation and Rate Division Gannett Fleming, Inc. | PO Box 67100, Harrisburg, PA 17106-7100 t 717-763-7212 x2261 | cheppenstall@gfnet.com Excellence Delivered As Promised Gannett Fleming is ISO 9001:2008 Certified. www.gannettfleming.com | Stay connected: <u>Twitter | Facebook | LinkedIn | YouTube</u>

# **RE: Billing information**

Heppenstall, Constance E. [cheppenstall@GFNET.com]

Sent: Monday, April 16, 2012 3:04 PM

To: Jack Bragg

Attachments: revbyclass09.xls (28 KB) ; REV\_CLASS.XLS (29 KB)

Here is what we received in the last case.

Connie Heppenstall | Rate Analyst, Valuation and Rate Division Gannett Fleming, Inc. | PO Box 67100, Harrisburg, PA 17106-7100 t 717-763-7212 x2261 | cheppenstall@gfnet.com Excellence Delivered As Promised Gannett Fleming is ISO 9001:2008 Certified. www.gannettfleming.com | Stay connected: <u>Twitter</u> | <u>Facebook</u> | <u>LinkedIn</u> | <u>YouTube</u>

From: Jack Bragg [mailto:JBragg@nkywater.org] Sent: Monday, April 16, 2012 11:18 AM To: Heppenstall, Constance E. Subject: RE: Billing information

do you have an example from the last case (monthly billed revenue by class) so we make sure we are sending the correct data?

From: Heppenstall, Constance E. [cheppenstall@GFNET.com] Sent: Friday, April 13, 2012 10:57 AM To: Jack Bragg Subject: Billing information

Jack,

I received the disk today with the billing information. Can you send me monthly billed revenue by class for 2011 to check my calculations.

Thanks,

Connie Heppenstall | Rate Analyst, Valuation and Rate Division Gannett Fleming, Inc. | PO Box 67100, Harrisburg, PA 17106-7100 t 717-763-7212 x2261 | <u>cheppenstall@gfnet.com</u> Excellence Delivered As Promised Gannett Fleming is ISO 9001:2008 Certified. www.gannettfleming.com | Stay connected: <u>Twitter | Facebook | Linkedin | YouTube</u> Billing

# Billing

Heppenstall, Constance E. [cheppenstall@GFNET.com]

Sent: Wednesday, April 18, 2012 11:43 AM

To: Jack Bragg

Jack,

Some of the bills have "Low Comp" or "High Comp" in the description - what does this refer to?

An example of this labeling is for Account 0000850955.

There are also some bills labeled "Deduct". For example, Account 5644355848. Is this a deduct meter?

Connie Heppenstall | Rate Analyst, Valuation and Rate Division Gannett Fleming, Inc. | PO Box 67100, Harrisburg, PA 17106-7100 t 717-763-7212 x2261 | cheppenstall@gfnet.com Excellence Delivered As Promised Gannett Fleming is ISO 9001:2008 Certified. www.gannettfleming.com | Stay connected: <u>Twitter | Facebook | LinkedIn | YouTube</u>

# **RE: Billing**

Heppenstall, Constance E. [cheppenstall@GFNET.com]

Sent: Wednesday, April 18, 2012 2:07 PM

To: Jack Bragg

When a customer has both a low flow and high flow meter, do they pay two monthly service charges or just one?

Connie Heppenstall | Rate Analyst, Valuation and Rate Division Gannett Fleming, Inc. | PO Box 67100, Harrisburg, PA 17106-7100 t 717-763-7212 x2261 | <u>cheppenstall@gfnet.com</u> Excellence Delivered As Promised Gannett Fleming is ISO 9001:2008 Certified. www.gannettfleming.com | Stay connected: Twitter | Facebook | LinkedIn | YouTube

From: Jack Bragg [mailto:JBragg@nkywater.org] Sent: Wednesday, April 18, 2012 1:50 PM To: Heppenstall, Constance E. Subject: RE: Billing

Connie:

Talked with ladies in billing, Low Comp is a low flow meter, and high comp is a high flow meter. The deduct is where two meters are in series serving two different customers. Consequently all the water for both goes through the first meter so to properly calculate the amount used by the first customer you must deduct the amount through the second meter. I am working on your monthly billed revenue by class. Had a board meeting yesterday slowed my progress.

JB

From: Heppenstall, Constance E. [cheppenstall@GFNET.com] Sent: Wednesday, April 18, 2012 11:43 AM To: Jack Bragg Subject: Billing

Jack,

Some of the bills have "Low Comp" or "High Comp" in the description - what does this refer to?

An example of this labeling is for Account 0000850955.

There are also some bills labeled "Deduct". For example, Account 5644355848. Is this a deduct meter?

Connie Heppenstall | Rate Analyst, Valuation and Rate Division Gannett Fleming, Inc. | PO Box 67100, Harrisburg, PA 17106-7100 t 717-763-7212 x2261 | <u>cheppenstall@gfnet.com</u> *Excellence Delivered As Promised* Gannett Fleming is ISO 9001:2008 Certified. www.gannettfleming.com | Stay connected: <u>Twitter | Facebook | LinkedIn | YouTube</u>

# **RE: Billing**

Heppenstall, Constance E. [cheppenstall@GFNET.com]

Sent: Thursday, April 19, 2012 1:24 PM

To: Jack Bragg

#### Thanks

Connie Heppenstall | Rate Analyst, Valuation and Rate Division Gannett Fleming, Inc. | PO Box 67100, Harrisburg, PA 17106-7100 t 717-763-7212 x2261 | <u>cheppenstall@gfnet.com</u> Excellence Delivered As Promised Gannett Fleming is ISO 9001:2008 Certified. www.gannettfleming.com | Stay connected: <u>Twitter | Facebook | Linkedin | YouTube</u>

From: Jack Bragg [mailto:JBragg@nkywater.org] Sent: Thursday, April 19, 2012 1:18 PM To: Heppenstall, Constance E. Subject: RE: Billing

Billing by month

From: Heppenstall, Constance E. [cheppenstall@GFNET.com] Sent: Wednesday, April 18, 2012 2:07 PM To: Jack Bragg Subject: RE: Billing

When a customer has both a low flow and high flow meter, do they pay two monthly service charges or just one?

Connie Heppenstall | Rate Analyst, Valuation and Rate Division Gannett Fleming, Inc. | PO Box 67100, Harrisburg, PA 17106-7100 t 717-763-7212 x2261 | <u>cheppenstall@gfnet.com</u> Excellence Delivered As Promised Gannett Fleming is ISO 9001:2008 Certified. www.gannettfleming.com | Stay connected: <u>Twitter | Facebook | LinkedIn | YouTube</u>

From: Jack Bragg [mailto:]Bragg@nkywater.org] Sent: Wednesday, April 18, 2012 1:50 PM To: Heppenstall, Constance E. Subject: RE: Billing

Connie:

Talked with ladies in billing, Low Comp is a low flow meter, and high comp is a high flow meter. The deduct is where two meters are in series serving two different customers. Consequently all the water for both goes through the first meter so to properly calculate the amount used by the first customer you must deduct the amount through the second meter. I am working on your monthly billed revenue by class. Had a board meeting yesterday slowed my progress.

JB

From: Heppenstall, Constance E. [cheppenstall@GFNET.com] Sent: Wednesday, April 18, 2012 11:43 AM To: Jack Bragg Subject: Billing

Jack,

Some of the bills have "Low Comp" or "High Comp" in the description - what does this refer to?

An example of this labeling is for Account 0000850955.

There are also some bills labeled "Deduct". For example, Account 5644355848. Is this a deduct meter?

Connie Heppenstall | Rate Analyst, Valuation and Rate Division Gannett Fleming, Inc. | PO Box 67100, Harrisburg, PA 17106-7100 t 717-763-7212 x2261 | <u>cheppenstall@gfnet.com</u> Excellence Delivered As Promised Gannett Fleming is ISO 9001:2008 Certified. www.gannettfleming.com | Stay connected: <u>Twitter</u> | <u>Facebook</u> | <u>LinkedIn</u> | <u>YouTube</u>

# **RE: debt**

Heppenstall, Constance E. [cheppenstall@GFNET.com]

Sent: Monday, April 23, 2012 10:41 AM

To: Jack Bragg

#### OK – thanks,

Connie Heppenstall | Rate Analyst, Valuation and Rate Division Gannett Fleming, Inc. | PO Box 67100, Harrisburg, PA 17106-7100 t 717-763-7212 x2261 | cheppenstall@gfnet.com Excellence Delivered As Promised Gannett Fleming is ISO 9001:2008 Certified. www.gannettfleming.com | Stay connected: Twitter | Facebook | LinkedIn | YouTube

From: Jack Bragg [mailto:JBragg@nkywater.org] Sent: Monday, April 23, 2012 10:36 AM To: Heppenstall, Constance E. Subject: RE: debt

#### Connie:

I have attached a schedule of long term debt after the early 2012 payments (mastersinkingnew) and an estimated schedule for four of those issues being refinanced. Jack Hughes and I talked and we probablyneed to file this case assuming the refinancing will be complete. I am getting Dwight Salsbury at RSA to put together a schedule reflecting all of this and the new debt for the case.

#### JB

From: Heppenstall, Constance E. [cheppenstall@GFNET.com] Sent: Thursday, April 19, 2012 1:24 PM To: Jack Bragg Subject: RE: Billing

Thanks

Connie Heppenstall | Rate Analyst, Valuation and Rate Division Gannett Fleming, Inc. | PO Box 67100, Harrisburg, PA 17106-7100 t 717-763-7212 x2261 | <u>cheppenstall@gfnet.com</u> Excellence Delivered As Promised Gannett Fleming is ISO 9001:2008 Certified. www.gannettfleming.com | Stay connected: <u>Twitter | Facebook | LinkedIn | YouTube</u>

From: Jack Bragg [mailto:JBragg@nkywater.org] Sent: Thursday, April 19, 2012 1:18 PM To: Heppenstall, Constance E. Subject: RE: Billing

Billing by month

From: Heppenstall, Constance E. [cheppenstall@GFNET.com] Sent: Wednesday, April 18, 2012 2:07 PM To: Jack Bragg Subject: RE: Billing

When a customer has both a low flow and high flow meter, do they pay two monthly service charges or just one?

Connie Heppenstall | Rate Analyst, Valuation and Rate Division Gannett Fleming, Inc. | PO Box 67100, Harrisburg, PA 17106-7100 t 717-763-7212 x2261 | cheppenstall@gfnet.com Excellence Delivered As Promised Gannett Fleming is ISO 9001:2008 Certified. www.gannettfleming.com | Stay connected: Twitter | Facebook | LinkedIn | YouTube

From: Jack Bragg [mailto:JBragg@nkywater.org] Sent: Wednesday, April 18, 2012 1:50 PM To: Heppenstall, Constance E. Subject: RE: Billing

Connie:

Talked with ladies in billing, Low Comp is a low flow meter, and high comp is a high flow meter. The deduct is where two meters are in series serving two different customers. Consequently all the water for both goes through the first meter so to properly calculate the amount used by the first customer you must deduct the amount through the second meter. I am working on your monthly billed revenue by class. Had a board meeting yesterday slowed my progress.

JB

From: Heppenstall, Constance E. [cheppenstall@GFNET.com] Sent: Wednesday, April 18, 2012 11:43 AM To: Jack Bragg Subject: Billing

Jack,

Some of the bills have "Low Comp" or "High Comp" in the description - what does this refer to?

An example of this labeling is for Account 0000850955.

There are also some bills labeled "Deduct". For example, Account 5644355848. Is this a deduct meter?

Connie Heppenstall | Rate Analyst, Valuation and Rate Division Gannett Fleming, Inc. | PO Box 67100, Harrisburg, PA 17106-7100 t 717-763-7212 x2261 | <u>cheppenstall@gfnet.com</u> Excellence Delivered As Promised Gannett Fleming is ISO 9001:2008 Certified. www.gannettfleming.com | Stay connected: <u>Twitter</u> | <u>Facebook</u> | <u>LinkedIn</u> | <u>YouTube</u>

# Items for cost of service study

Heppenstall, Constance E. [cheppenstall@GFNET.com]

Sent: Tuesday, May 01, 2012 2:59 PM

To: Jack Bragg

Attachments: N Kentucky 2012 COS DataReqs.doc (26 KB)

Jack,

I have attached a list of items that we will need for the cost of service study.

Thanks,

Connie Heppenstall | Rate Analyst, Valuation and Rate Division Gannett Fleming, Inc. | PO Box 67100, Harrisburg, PA 17106-7100 t 717-763-7212 x2261 | cheppenstall@gfnet.com Excellence Delivered As Promised Gannett Fleming is ISO 9001:2008 Certified. www.gannettfleming.com | Stay connected: <u>Twitter | Facebook | LinkedIn | YouTube</u>

# **RE: New draft plan financing**

Heppenstall, Constance E. [cheppenstall@GFNET.com]

Sent: Monday, May 07, 2012 9:46 AM

To: Jack Bragg

## Thanks,

Connie Heppenstall | Rate Analyst, Valuation and Rate Division Gannett Fleming, Inc. | PO Box 67100, Harrisburg, PA 17106-7100 t 717-763-7212 x2261 | cheppenstall@gfnet.com Excellence Delivered As Promised Gannett Fleming is ISO 9001:2008 Certified. www.gannettfleming.com | Stay connected: <u>Twitter</u> | <u>Facebook</u> | <u>LinkedIn</u> | <u>YouTube</u>

From: Jack Bragg [mailto:JBragg@nkywater.org] Sent: Monday, May 07, 2012 9:41 AM To: Heppenstall, Constance E. Subject: New draft plan financing

Connie;

Attached is a new draft plan of financing. Will be less than previous calculation.

Jb

# **RE: Items for cost of service study**

Heppenstall, Constance E. [cheppenstall@GFNET.com]

Sent:Wednesday, May 09, 2012 9:07 AMTo:Jack BraggAttachments:deprsched2009.pdf (6 MB)

Thanks for all the information. We are in pretty good shape for the cost of service study though we will need the expense adjustments, etc. when you have them.

After looking at my list, I see that I still need depreciation expense by account. Attached is the file we received for this item in the last case

Connie Heppenstall | Rate Analyst, Valuation and Rate Division Gannett Fleming, Inc. | PO Box 67100, Harrisburg, PA 17106-7100 t 717-763-7212 x2261 | <u>cheppenstall@gfnet.com</u> Excellence Delivered As Promised Gannett Fleming is ISO 9001:2008 Certified. www.gannettfleming.com | Stay connected: <u>Twitter</u> | <u>Facebook</u> | <u>LinkedIn</u> | <u>YouTube</u>

From: Jack Bragg [mailto:JBragg@nkywater.org] Sent: Saturday, May 05, 2012 12:17 PM To: Heppenstall, Constance E. Subject: RE: Items for cost of service study

Connie:

Top 25 with resale.

**From:** Heppenstall, Constance E. [cheppenstall@GFNET.com] **Sent:** Tuesday, May 01, 2012 2:59 PM **To:** Jack Bragg **Subject:** Items for cost of service study

Jack,

I have attached a list of items that we will need for the cost of service study.

Thanks,

Connie Heppenstall | Rate Analyst, Valuation and Rate Division Gannett Fleming, Inc. | PO Box 67100, Harrisburg, PA 17106-7100 t 717-763-7212 x2261 | <u>cheppenstall@gfnet.com</u> Excellence Delivered As Promised Gannett Fleming is ISO 9001:2008 Certified. www.gannettfleming.com | Stay connected: <u>Twitter</u> | <u>Facebook</u> | <u>LinkedIn</u> | <u>YouTube</u>

# **Depreciation by account**

Heppenstall, Constance E. [cheppenstall@GFNET.com]

Sent: Wednesday, May 09, 2012 9:23 AM

To: Jack Bragg

Jack,

I see that I do have the depreciation by account – sorry about that.

Connie

Connie Heppenstall | Rate Analyst, Valuation and Rate Division Gannett Fleming, Inc. | PO Box 67100, Harrisburg, PA 17106-7100 t 717-763-7212 x2261 | cheppenstall@gfnet.com Excellence Delivered As Promised Gannett Fleming is ISO 9001:2008 Certified. www.gannettfleming.com | Stay connected: <u>Twitter</u> | <u>Facebook</u> | <u>LinkedIn</u> | <u>YouTube</u>

# **RE: NKWD rate case**

Heppenstall, Constance E. [cheppenstall@GFNET.com] Sent: Monday, May 21, 2012 3:09 PM

To: Jack Bragg

### Jack,

Do you have the expense adjustments for the case yet?

Connie Heppenstall | Rate Analyst, Valuation and Rate Division Gannett Fleming, Inc. | PO Box 67100, Harrisburg, PA 17106-7100 t 717-763-7212 x2261 | <u>cheppenstall@gfnet.com</u> Excellence Delivered As Promised Gannett Fleming is ISO 9001:2008 Certified. www.gannettfleming.com | Stay connected: <u>Twitter | Facebook | LinkedIn | YouTube</u>

From: Jack Bragg [mailto:JBragg@nkywater.org] Sent: Monday, May 21, 2012 2:51 PM To: Heppenstall, Constance E. Subject: FW: NKWD rate case

From: Dwight Salsbury [dsalsbury@rsamuni.com] Sent: Monday, May 21, 2012 12:21 PM To: John N. Hughes Cc: Jack Bragg Subject: RE: NKWD rate case

I revised the Plan of Financing slightly. Ian Koffler from PSW called and apparently he was reviewing the documents from the 2000 USDA loan and it should be considered Senior Debt. I've revised the outstanding senior debt pages to reflect this.

Thanks.

Dwight Salsbury Ross, Sinclaire & Associates 325 West Main St. Suite 300 Lexington, KY 40507 Phone: 800-255-0795 Fax: 859-381-1357

From: John N. Hughes [mailto:jnhughes@fewpb.net] Sent: Monday, May 21, 2012 9:04 AM To: Dwight Salsbury Subject: RE: NKWD rate case Great. Thanks.

From: Dwight Salsbury <u>[mailto:dsalsbury@rsamuni.com]</u> Sent: Monday, May 21, 2012 8:51 AM To: John N. Hughes Subject: RE: NKWD rate case

### Does this work?

Mr. Salsbury has over 10 years of experience in public finance and serves RSA's head of KY Local Government and Indiana Public Finance Divisions. Currently, Mr. Salsbury specializes in providing financial advisory services to Kentucky cities, counties, school districts, special taxing districts and not-for-profit organizations. Mr. Salsbury has expertise and experience in a variety of debt structures including General Obligation Bonds, Certificates of Participation, Revenue Bonds, Leases, Special Assessment Districts, Qualified School Construction Bonds and Qualified Zone Academy Bonds. Mr. Salsbury has participated in over 300 bond issues totaling over \$1.8 billion. Mr. Salsbury is a graduate of the Washington and Lee University with a B.A. degree in Economics, and holds the General Securities Registered Representative designation (Series 7), Uniform Securities Agent (Series 63) and Investment Banking Representative (Series 79) licenses.

Dwight Salsbury Ross, Sinclaire & Associates 325 West Main St. Suite 300 Lexington, KY 40507 Phone: 800-255-0795 Fax: 859-381-1357

From: John N. Hughes [mailto:jnhughes@fewpb.net] Sent: Monday, May 21, 2012 8:39 AM To: Dwight Salsbury Subject: NKWD rate case

I am drafting your testimony for the rate case and need a brief resume, i.e. education, professional experience # years with RSA, etc. A paragraph is all I need. I'll send you a draft for review. Thanks, Jack

Confidential Attorney Client Communication

John N. Hughes Attorney at Law 124 West Todd St. Frankfort, KY 40601

### 502 227 7270

#### \*\*\*\*\*CONFIDENTIALITY NOTICE\*\*\*\*\*

This email transmission and any attachments to it are confidential and intended solely for the individual or entity to whom it is addressed. Any unauthorized review, use, disclosure or distribution is prohibited. If you have received this email in error, please contact the sender by reply email and destroy all copies of the original message. Please be advised that RSA and its representatives cannot be held responsible for trade orders or transfer information sent via email. Thank you for your cooperation.

### \*\*\*\*\*CONFIDENTIALITY NOTICE\*\*\*\*\*

This email transmission and any attachments to it are confidential and intended solely for the individual or entity to whom it is addressed. Any unauthorized review, use, disclosure or distribution is prohibited. If you have received this email in error, please contact the sender by reply email and destroy all copies of the original message. Please be advised that RSA and its representatives cannot be held responsible for trade orders or transfer information sent via email. Thank you for your cooperation.

# **RE: NKWD rate case**

Heppenstall, Constance E. [cheppenstall@GFNET.com]

Sent: Monday, May 21, 2012 3:12 PM

To: Jack Bragg

Great – thanks.

Connie Heppenstall | Rate Analyst, Valuation and Rate Division Gannett Fleming, Inc. | PO Box 67100, Harrisburg, PA 17106-7100 t 717-763-7212 x2261 | <u>cheppenstall@gfnet.com</u> Excellence Delivered As Promised Gannett Fleming is ISO 9001:2008 Certified. www.gannettfleming.com | Stay connected: <u>Twitter</u> | <u>Facebook</u> | <u>LinkedIn</u> | <u>YouTube</u>

From: Jack Bragg [mailto:JBragg@nkywater.org] Sent: Monday, May 21, 2012 3:11 PM To: Heppenstall, Constance E. Subject: RE: NKWD rate case

we should have pro formas by tomorrow.

From: Heppenstall, Constance E. [cheppenstall@GFNET.com] Sent: Monday, May 21, 2012 3:09 PM To: Jack Bragg Subject: RE: NKWD rate case

Jack,

Do you have the expense adjustments for the case yet?

Connie Heppenstall | Rate Analyst, Valuation and Rate Division Gannett Fleming, Inc. | PO Box 67100, Harrisburg, PA 17106-7100 t 717-763-7212 x2261 | <u>cheppenstall@gfnet.com</u> Excellence Delivered As Promised Gannett Fleming is ISO 9001:2008 Certified. www.gannettfleming.com | Stay connected: <u>Twitter | Facebook | LinkedIn | YouTube</u>

From: Jack Bragg [mailto:]Bragg@nkywater.org] Sent: Monday, May 21, 2012 2:51 PM To: Heppenstall, Constance E. Subject: FW: NKWD rate case

From: Dwight Salsbury [dsalsbury@rsamuni.com] Sent: Monday, May 21, 2012 12:21 PM To: John N. Hughes Cc: Jack Bragg

https://nkwxmail.nkywater.net/owa/?ae=Item&t=IPM.Note&id=RgAAAADqaHP8t0KuSbZ... 8/2/2012

### Subject: RE: NKWD rate case

I revised the Plan of Financing slightly. Ian Koffler from PSW called and apparently he was reviewing the documents from the 2000 USDA loan and it should be considered Senior Debt. I've revised the outstanding senior debt pages to reflect this.

Thanks.

Dwight Salsbury Ross, Sinclaire & Associates 325 West Main St. Suite 300 Lexington, KY 40507 Phone: 800-255-0795 Fax: 859-381-1357

From: John N. Hughes [mailto:inhughes@fewpb.net] Sent: Monday, May 21, 2012 9:04 AM To: Dwight Salsbury Subject: RE: NKWD rate case

Great. Thanks.

From: Dwight Salsbury [mailto:dsalsbury@rsamuni.com] Sent: Monday, May 21, 2012 8:51 AM To: John N. Hughes Subject: RE: NKWD rate case

Does this work?

Mr. Salsbury has over 10 years of experience in public finance and serves RSA's head of KY Local Government and Indiana Public Finance Divisions. Currently, Mr. Salsbury specializes in providing financial advisory services to Kentucky cities, counties, school districts, special taxing districts and not-for-profit organizations. Mr. Salsbury has expertise and experience in a variety of debt structures including General Obligation Bonds, Certificates of Participation, Revenue Bonds, Leases, Special Assessment Districts, Qualified School Construction Bonds and Qualified Zone Academy Bonds. Mr. Salsbury has participated in over 300 bond issues totaling over \$1.8 billion. Mr. Salsbury is a graduate of the Washington and Lee University with a B.A. degree in Economics, and holds the General Securities Registered Representative designation (Series 7), Uniform Securities Agent (Series 63) and Investment Banking Representative (Series 79) licenses.

**Dwight Salsbury** 

https://nkwxmail.nkywater.net/owa/?ae=Item&t=IPM.Note&id=RgAAAADqaHP8t0KuSbZ... 8/2/2012

Ross, Sinclaire & Associates 325 West Main St. Suite 300 Lexington, KY 40507 Phone: 800-255-0795 Fax: 859-381-1357

From: John N. Hughes <u>[mailto:jnhughes@fewpb.net]</u> Sent: Monday, May 21, 2012 8:39 AM To: Dwight Salsbury Subject: NKWD rate case

I am drafting your testimony for the rate case and need a brief resume, i.e. education, professional experience # years with RSA, etc. A paragraph is all I need. I'll send you a draft for review. Thanks, Jack

**Confidential Attorney Client Communication** 

John N. Hughes Attorney at Law 124 West Todd St. Frankfort, KY 40601 502 227 7270

#### \*\*\*\*\*CONFIDENTIALITY NOTICE\*\*\*\*\*

This email transmission and any attachments to it are confidential and intended solely for the individual or entity to whom it is addressed. Any unauthorized review, use, disclosure or distribution is prohibited. If you have received this email in error, please contact the sender by reply email and destroy all copies of the original message. Please be advised that RSA and its representatives cannot be held responsible for trade orders or transfer information sent via email. Thank you for your cooperation.

#### \*\*\*\*\*CONFIDENTIALITY NOTICE\*\*\*\*\*

This email transmission and any attachments to it are confidential and intended solely for the individual or entity to whom it is addressed. Any unauthorized review, use, disclosure or distribution is prohibited. If you have received this email in error, please contact the sender by reply email and destroy all copies of the original message. Please be advised that RSA and its representatives cannot be held responsible for trade orders or transfer information sent via email. Thank you for your cooperation.

# Re: Send data from MFP-07205174 05/24/2012 09:23

Heppenstall, Constance E. [cheppenstall@GFNET.com]

Sent: Thursday, May 24, 2012 10:19 AM

To: Jack Bragg

Thanks. I am out of the office today but will take a look tomorrow.

Sent from my iPhone

On May 24, 2012, at 9:29 AM, "Jack Bragg" <JBragg@nkywater.org> wrote:

> connie: > > These are the pro forma known and measurable adjustments > > > From: Finance [financecopier@nkywater.org] > Sent: Thursday, May 24, 2012 9:23 AM > To: Jack Bragg > Subject: Send data from MFP-07205174 05/24/2012 09:23 > > Scanned from MFP-07205174. > Date: 05/24/2012 09:23 > Pages:1 > Resolution:200x200 DPI \_\_\_\_\_ > -----> <DOC052412.pdf>

## RE: Send data from MFP-07205174 05/24/2012 09:23

Heppenstall, Constance E. [cheppenstall@GFNET.com]

Sent: Wednesday, May 30, 2012 9:41 AM

To: Jack Bragg

#### Jack,

I have put the adjustments into the cost of service. However, I do not have the same totals for labor, pension, health insurance, and life and disability. Is there someone on your staff that I can talk with to reconcile the numbers?

Thanks,

Connie Heppenstall | Rate Analyst, Valuation and Rate Division Gannett Fleming, Inc. | PO Box 67100, Harrisburg, PA 17106-7100 t 717-763-7212 x2261 | cheppenstall@gfnet.com Excellence Delivered As Promised Gannett Fleming is ISO 9001:2008 Certified. www.gannettfleming.com | Stay connected: Twitter | Facebook | LinkedIn | YouTube

-----Original Message-----From: Jack Bragg [<u>mailto:JBragg@nkywater.org</u>] Sent: Thursday, May 24, 2012 9:29 AM To: Heppenstall, Constance E. Subject: FW: Send data from MFP-07205174 05/24/2012 09:23

connie:

These are the pro forma known and measurable adjustments

From: Finance [financecopier@nkywater.org] Sent: Thursday, May 24, 2012 9:23 AM To: Jack Bragg Subject: Send data from MFP-07205174 05/24/2012 09:23

Scanned from MFP-07205174. Date: 05/24/2012 09:23 Pages:1 Resolution:200x200 DPI

# CWIP

Heppenstall, Constance E. [cheppenstall@GFNET.com]

Sent: Monday, June 04, 2012 1:01 PM

To: Jack Bragg

Attachments: CWIPsized.xls (66 KB)

### Jack,

In reviewing the cost of service, i realized that I needed some detail for CWIP for the Rate Base. Attached are the items from the trial balance that I believe are construction work in progress. For the items which I have listed as "Mains", can you or your staff tell me if the installed mains are 10" or larger, or under 10" in diameter. Some I was able to fill in through information from the last case or from the description of the project.

Thanks,

Connie Heppenstall | Rate Analyst, Valuation and Rate Division Gannett Fleming, Inc. | PO Box 67100, Harrisburg, PA 17106-7100 t 717-763-7212 x2261 | <u>cheppenstall@gfnet.com</u> Excellence Delivered As Promised Gannett Fleming is ISO 9001:2008 Certified. www.gannettfleming.com | Stay connected: Twitter | Facebook | LinkedIn | YouTube

## **RE: CWIP**

Heppenstall, Constance E. [cheppenstall@GFNET.com]

Sent: Monday, June 04, 2012 1:03 PM

To: Jack Bragg

Please just look at the worksheet for 2011. Thanks,

Connie Heppenstall | Rate Analyst, Valuation and Rate Division Gannett Fleming, Inc. | PO Box 67100, Harrisburg, PA 17106-7100 t 717-763-7212 x2261 | cheppenstall@gfnet.com Excellence Delivered As Promised Gannett Fleming is ISO 9001:2008 Certified. www.gannettfleming.com | Stay connected: Twitter | Facebook | LinkedIn | YouTube

From: Heppenstall, Constance E. Sent: Monday, June 04, 2012 1:02 PM To: Jack Bragg (JBragg@nkywater.org) Subject: CWIP

Jack,

In reviewing the cost of service, I realized that I needed some detail for CWIP for the Rate Base. Attached are the items from the trial balance that I believe are construction work in progress. For the items which I have listed as "Mains", can you or your staff tell me if the installed mains are 10" or larger, or under 10" in diameter. Some I was able to fill in through information from the last case or from the description of the project.

Thanks,

Connie Heppenstall | Rate Analyst, Valuation and Rate Division Gannett Fleming, Inc. | PO Box 67100, Harrisburg, PA 17106-7100 t 717-763-7212 x2261 | cheppenstall@gfnet.com Excellence Delivered As Promised Gannett Fleming is ISO 9001:2008 Certified. www.gannettfleming.com | Stay connected: Twitter | Facebook | LinkedIn | YouTube

## **Rate Case**

Heppenstall, Constance E. [cheppenstall@GFNET.com]

Sent: Monday, June 04, 2012 1:26 PM

To: Jack Bragg

Attachments: COS 2011.pdf (33 KB) ; TB and Adjustments.pdf (36 KB) ; Summary.pdf (6 KB)

Attached are the items I have for developing the revenue requirement using trial balances and the adjustments I received. Please look it over to see if we are in sync.

Thanks,

Connie Heppenstall | Rate Analyst, Valuation and Rate Division Gannett Fleming, Inc. | PO Box 67100, Harrisburg, PA 17106-7100 t 717-763-7212 x2261 | cheppenstall@gfnet.com Excellence Delivered As Promised Gannett Fleming is ISO 9001:2008 Certified. www.gannettfleming.com | Stay connected: <u>Twitter | Facebook | LinkedIn | YouTube</u>

## **PRH** Testimony

Herbert, Paul R. [pherbert@GFNET.com]

Sent: Friday, June 22, 2012 9:29 AM

To: Jack Bragg

Cc: Heppenstall, Constance E. [cheppenstall@GFNET.com]

Attachments: PRH 2012 Testimony for NKW~1.doc (180 KB)

#### Jack,

Attached is my draft direct testimony. Let me know if there are any corrections or changes.

Thanks,

### Paul

Paul R. Herbert | President, Valuation and Rate Division Gannett Fleming, Inc. | PO Box 67100, Harrisburg, PA 17106-7100 t 717-763-7212 x2289 | c 717-418-1176 | <u>pherbert@gfnet.com</u> *Excellence Delivered As Promised* Gannett Fleming is ISO 9001:2008 Certified. www.gannettfleming.com | Stay connected: <u>Twitter</u> | <u>Facebook</u> | <u>LinkedIn</u> | <u>YouTube</u>

PRINTING SUSTAINABILITY STATEMENT: Gannett Fleming is committed to conserving natural resources and minimizing adverse environmental impacts in projects. Accordingly, project documentation will be provided in electronic format only unless clients specifically request hard copies. Visit our <u>website</u> to read more about our sustainability commitment.

CONFIDENTIALITY NOTICE: This email and any attachments may contain confidential information for the use of the named addressee. If you are not the intended recipient, you are hereby notified that you have received this communication in error and that any review, disclosure, dissemination, distribution or copying of it or its contents is prohibited.

# **RE: FW: PRH Testimony**

Herbert, Paul R. [pherbert@GFNET.com]

Sent: Monday, June 25, 2012 3:03 PM

To: Jack Bragg

Jack, What is the case number?

Paul

Paul R. Herbert | President, Valuation and Rate Division Gannett Fleming, Inc. | PO Box 67100, Harrisburg, PA 17106-7100 t 717-763-7212 x2289 | c 717-418-1176 | <u>pherbert@gfnet.com</u> Excellence Delivered As Promised Gannett Fleming is ISO 9001:2008 Certified. www.gannettfleming.com | Stay connected: <u>Twitter | Facebook | LinkedIn | YouTube</u>

PRINTING SUSTAINABILITY STATEMENT: Gannett Fleming is committed to conserving natural resources and minimizing adverse environmental impacts in projects. Accordingly, project documentation will be provided in electronic format only unless clients specifically request hard copies. Visit our <u>website</u> to read more about our sustainability commitment.

CONFIDENTIALITY NOTICE: This email and any attachments may contain confidential information for the use of the named addressee. If you are not the intended recipient, you are hereby notified that you have received this communication in error and that any review, disclosure, dissemination, distribution or copying of it or its contents is prohibited.

From: Jack Bragg [mailto:JBragg@nkywater.org] Sent: Saturday, June 23, 2012 10:09 AM To: Herbert, Paul R. Subject: FW: FW: PRH Testimony

Paul:

Here are Jack's comments.

From: John Hughes [jnhughes@fewpb.net] Sent: Saturday, June 23, 2012 8:14 AM To: Jack Bragg Cc: Ron Barrow Subject: re: FW: PRH Testimony

He needs to insert the case no. on the cover and first pages and there is a typo on p. 6 line 10 - two ..'s at end of sentence.

Confidential attorney client communication

John N. Hughes Attorney at Law 124 West Todd St. Frankfort, KY 40601 502 227 7270

From: "Jack Bragg" <<u>JBragg@nkywater.org</u>>

Sent: Friday, June 22, 2012 10:14 AM To: "jnhughes@fewpb.net" <jnhughes@fewpb.net> Subject: FW: PRH Testimony

From: Herbert, Paul R. [pherbert@GFNET.com] Sent: Friday, June 22, 2012 9:29 AM To: Jack Bragg Cc: Heppenstall, Constance E. Subject: PRH Testimony

Jack,

Attached is my draft direct testimony. Let me know if there are any corrections or changes.

Thanks,

Paul

Paul R. Herbert | President, Valuation and Rate Division Gannett Fleming, Inc. | PO Box 67100, Harrisburg, PA 17106-7100 t 717-763-7212 x2289 | c 717-418-1176 | <u>pherbert@gfnet.com</u> *Excellence Delivered As Promised* Gannett Fleming is ISO 9001:2008 Certified. www.gannettfleming.com | Stay connected: <u>Twitter | Facebook | LinkedIn | YouTube</u>

PRINTING SUSTAINABILITY STATEMENT: Gannett Fleming is committed to conserving natural resources and minimizing adverse environmental impacts in projects. Accordingly, project documentation will be provided in electronic format only unless clients specifically request hard copies. Visit our <u>website</u> to read more about our sustainability commitment.

CONFIDENTIALITY NOTICE: This email and any attachments may contain confidential information for the use of the named addressee. If you are not the intended recipient, you are hereby notified that you have received this communication in error and that any review, disclosure, dissemination, distribution or copying of it or its contents is prohibited.

# **RE: FW: PRH Testimony**

Herbert, Paul R. [pherbert@GFNET.com]

Sent: Monday, June 25, 2012 3:36 PM

To: Jack Bragg

Cc: Heppenstall, Constance E. [cheppenstall@GFNET.com]

Attachments: PRH 2012 Testimony for NKW~1.doc (180 KB)

Jack,

Here is final version with corrections.

Paul

Paul R. Herbert | President, Valuation and Rate Division Gannett Fleming, Inc. | PO Box 67100, Harrisburg, PA 17106-7100 t 717-763-7212 x2289 | c 717-418-1176 | <u>pherbert@gfnet.com</u> *Excellence Delivered As Promised* Gannett Fleming is ISO 9001:2008 Certified. www.gannettfleming.com | Stay connected: <u>Twitter</u> | <u>Facebook</u> | <u>LinkedIn</u> | <u>YouTube</u>

PRINTING SUSTAINABILITY STATEMENT: Gannett Fleming is committed to conserving natural resources and minimizing adverse environmental impacts in projects. Accordingly, project documentation will be provided in electronic format only unless clients specifically request hard copies. Visit our <u>website</u> to read more about our sustainability commitment.

CONFIDENTIALITY NOTICE: This email and any attachments may contain confidential information for the use of the named addressee. If you are not the intended recipient, you are hereby notified that you have received this communication in error and that any review, disclosure, dissemination, distribution or copying of it or its contents is prohibited.

From: Jack Bragg [mailto:JBragg@nkywater.org] Sent: Monday, June 25, 2012 3:24 PM To: Herbert, Paul R. Subject: RE: FW: PRH Testimony

2012-00072

From: Herbert, Paul R. [pherbert@GFNET.com] Sent: Monday, June 25, 2012 3:03 PM To: Jack Bragg Subject: RE: FW: PRH Testimony

Jack, What is the case number?

Paul

Paul R. Herbert | President, Valuation and Rate Division Gannett Fleming, Inc. | PO Box 67100, Harrisburg, PA 17106-7100 t 717-763-7212 x2289 | c 717-418-1176 | <u>pherbert@gfnet.com</u> Excellence Delivered As Promised Gannett Fleming is ISO 9001:2008 Certified. www.gannettfleming.com | Stay connected: <u>Twitter</u> | <u>Facebook</u> | <u>LinkedIn</u> | <u>YouTube</u>

PRINTING SUSTAINABILITY STATEMENT: Gannett Fleming is committed to conserving natural resources and minimizing adverse environmental impacts in projects. Accordingly, project documentation will be provided in electronic format only unless clients specifically request hard copies. Visit our <u>website</u> to read more about our sustainability commitment.

CONFIDENTIALITY NOTICE: This email and any attachments may contain confidential information for the use of the named addressee. If you are not the intended recipient, you are hereby notified that you have received this communication in error and that any review, disclosure, dissemination, distribution or copying of it or its contents is prohibited.

From: Jack Bragg [mailto:]Bragg@nkywater.org] Sent: Saturday, June 23, 2012 10:09 AM To: Herbert, Paul R. Subject: FW: FW: PRH Testimony

Paul:

Here are Jack's comments.

From: John Hughes [jnhughes@fewpb.net] Sent: Saturday, June 23, 2012 8:14 AM To: Jack Bragg Cc: Ron Barrow Subject: re: FW: PRH Testimony

He needs to insert the case no. on the cover and first pages and there is a typo on p. 6 line 10 - two ..'s at end of sentence.

Confidential attorney client communication

John N. Hughes Attorney at Law 124 West Todd St. Frankfort, KY 40601 502 227 7270

From: "Jack Bragg" <<u>JBragg@nkywater.org</u>> Sent: Friday, June 22, 2012 10:14 AM To: "jnhughes@fewpb.net" <<u>jnhughes@fewpb.net</u>> Subject: FW: PRH Testimony

From: Herbert, Paul R. [pherbert@GFNET.com] Sent: Friday, June 22, 2012 9:29 AM To: Jack Bragg Cc: Heppenstall, Constance E. Subject: PRH Testimony

Jack,

Attached is my draft direct testimony. Let me know if there are any corrections or changes. Thanks,

Paul

https://nkwxmail.nkywater.net/owa/?ae=Item&t=IPM.Note&id=RgAAAADqaHP8t0KuSbZ... 8/2/2012

PRINTING SUSTAINABILITY STATEMENT: Gannett Fleming is committed to conserving natural resources and minimizing adverse environmental impacts in projects. Accordingly, project documentation will be provided in electronic format only unless clients specifically request hard copies. Visit our <u>website</u> to read more about our sustainability commitment.

CONFIDENTIALITY NOTICE: This email and any attachments may contain confidential information for the use of the named addressee. If you are not the intended recipient, you are hereby notified that you have received this communication in error and that any review, disclosure, dissemination, distribution or copying of it or its contents is prohibited.

# **RE: second data request**

Herbert, Paul R. [pherbert@GFNET.com]

Sent: Thursday, August 02, 2012 8:53 AM

To: Jack Bragg; Heppenstall, Constance E. [cheppenstall@GFNET.com]

### Jack,

We should be able to get answers to these by the middle of next week or so.

### Paul

Paul R. Herbert | President, Valuation and Rate Division Gannett Fleming, Inc. | PO Box 67100, Harrisburg, PA 17106-7100 t 717-763-7212 x2289 | c 717-418-1176 | <u>pherbert@gfnet.com</u> Excellence Delivered As Promised Gannett Fleming is ISO 9001:2008 Certified. www.gannettfleming.com | Stay connected: <u>Twitter | Facebook | LinkedIn | YouTube</u>

PRINTING SUSTAINABILITY STATEMENT: Gannett Fleming is committed to conserving natural resources and minimizing adverse environmental impacts in projects. Accordingly, project documentation will be provided in electronic format only unless clients specifically request hard copies. Visit our <u>website</u> to read more about our sustainability commitment.

CONFIDENTIALITY NOTICE: This email and any attachments may contain confidential information for the use of the named addressee. If you are not the intended recipient, you are hereby notified that you have received this communication in error and that any review, disclosure, dissemination, distribution or copying of it or its contents is prohibited.

**From:** Jack Bragg [mailto:JBragg@nkywater.org] **Sent:** Thursday, August 02, 2012 7:20 AM **To:** Heppenstall, Constance E.; Herbert, Paul R. **Subject:** second data request

#### Guys;

Attached is the second data request. I think questions 4,9,17,18,19 and 20 are ones for you to field. Look over the rest and feel free to offer input on any of the others. i would like to get these turned around quickly because we have only two weeks to respond. Let me know how quickly you can get them done.

Thanks

JB

# **RE: second data request**

Herbert, Paul R. [pherbert@GFNET.com]

Sent: Thursday, August 02, 2012 10:16 AM

To: Jack Bragg

Jack,

Did they send a Word document for these questions, or can we get them to send us one? It will save retyping all the questions.

Paul

Paul R. Herbert | President, Valuation and Rate Division Gannett Fleming, Inc. | PO Box 67100, Harrisburg, PA 17106-7100 t 717-763-7212 x2289 | c 717-418-1176 | <u>pherbert@gfnet.com</u> *Excellence Delivered As Promised* Gannett Fleming is ISO 9001:2008 Certified. www.gannettfleming.com | Stay connected: <u>Twitter | Facebook | LinkedIn | YouTube</u>

PRINTING SUSTAINABILITY STATEMENT: Gannett Fleming is committed to conserving natural resources and minimizing adverse environmental impacts in projects. Accordingly, project documentation will be provided in electronic format only unless clients specifically request hard copies. Visit our <u>website</u> to read more about our sustainability commitment.

CONFIDENTIALITY NOTICE: This email and any attachments may contain confidential information for the use of the named addressee. If you are not the intended recipient, you are hereby notified that you have received this communication in error and that any review, disclosure, dissemination, distribution or copying of it or its contents is prohibited.

**From:** Jack Bragg [mailto:JBragg@nkywater.org] **Sent:** Thursday, August 02, 2012 7:20 AM **To:** Heppenstall, Constance E.; Herbert, Paul R. **Subject:** second data request

Guys;

Attached is the second data request. I think questions 4,9,17,18,19 and 20 are ones for you to field. Look over the rest and feel free to offer input on any of the others. i would like to get these turned around quickly because we have only two weeks to respond. Let me know how quickly you can get them done.

Thanks

JB

		thern®Kentucky	Ict			
	Top 25 Users Year En	ded 12/31/11 (Inclu	iding Resale)			
		Consumption	Consumption		Meter	
Rank	Customer	Gallons	Cubic Feet	Revenue	Size	Notes
1	Kenton County Airport Board	138,507,160	18,517,000	\$486,840	10"	2 pits
2	Sara Lee Foods	132,519,420	17,716,500	\$477,484	10"	2 pits
3	Club Chef LLC	122,112,496		\$428,510	3"	
4	Lafarge Gypsum	121,697,356		\$427,543	8"	
5	St Elizabeth Hospital	94,145,524		\$341,212	8,8,1.5,2"	4 accts
6	Schwan's Global Supply Chain	87,568,360	11,707,000	\$310,573		
7	Northern Kentucky University	73,036,964	9,764,300	\$284,927	8,6,4,4,3"	5 accts
8	Trauth Dairy	58,928,188	7,878,100	\$213,560	6" & 2"	
9	Newport Steel	58,821,972	7,863,900	\$212,401	8"& 1"	
10	Ticona	49,884,120	6,669,000	\$181,299	6"	
11	US Housing	46,214,432	6,178,400	\$175,532	6,4,6,2"	various loc
12	ITW Signode	41,873,040	5,598,000	\$153,901	6"	
13	L'Oreal USA Florence	39,075,520	5,224,000	\$150,697	4,4,8"	
14	Wild Flavors	36,130,644	4,830,300	\$136,393	6,4,2"	
15	Eagle MFG	33,535,832	4,483,400	\$124,828	<b>4</b> "	
16	Fidelity Investments	31,049,480			3,4,4,6,6,2"	
<u>17</u>	Kenton County Golf Course	28,547,420		\$110,957	6,6,8,6,2,2	
<u>18</u>	St Luke Hospital	28,053,740		\$105,977	6"	
19	Coulter Diagnostic	26,236,100	· · · · · · · · · · · · · · · · · · ·	\$99,714		
20	Corporex	25,413,300		\$101,722	4,3,2,3"	various loc
21	AO Smith	22,727,980		\$87,807	4"	
22	Sanitation District No. 1	21,086,120		\$91,607	8,2,6,6"	various loc
		1,317,165,168	176,091,600	\$4,834,805		

~

	Wholesale	Users Year Ended 12	/31/11		
		Consumption	Consumption		
Rank	Customer	Gallons	Cubic Feet	Revenue	
1	City of Walton	173,046,808	23,134,600	\$525,794	4"
2	Bullock Pen Water	164,037,148		\$502,334	6",6"
3	Pendleton County Water	97,771,828	13,071,100	\$301,579	4",6",4"
		434,855,784	58,135,800	\$1,329,707	
		· · · · · · · · · · · · · · · · · · ·			

and the second second

.

Unit Cost Meters	
Meter	Cost
5/8"	\$57.
5/8" X 3/4"	\$5 <mark>7.</mark>
1"	\$101.
1-1/2"	\$241.0
2"	\$315.0
3" Compound	\$1,140.
4" Compound	\$1,330.
6" Compound	\$2,115.0
3" Turbine	\$540.
4" Turbine	\$590.0
6" Turbine	\$1,250.0
8" Turbine	\$1,893.0
3" Turbine w Strainer	\$749.
4" Turbine w Strainer	\$889.
6" Turbine w Strainer	\$1,624.
8" Turbine w Strainer	\$2,200.

#### NKWD MD, MH and AD Statistics 2007 - 2011

Year	2011	2010	2009	2008	2007
MD Date	7/28/2011	8/30/2010	9/2/2009	8/4/2008	9/3/2007
MD	41.1	42.2	36.2	42.0	48.8
FT MD	29.5	30.5	24.9	30.6	36.8
MP MD	2.6	2.7	2.3	2.4	3.0
TM MD	9.0	9.0	9.0	9.0	9.0
AD	27.4	28.7	27.2	29.0	31.1
FT AD	20.2	21.5	20.0	21.8	23.9
MP AD	2.5	2.5	2.5	2.5	2.5
TM AD	4.7	4.7	4.7	4.7	4.7

### Max Hour Calculations

		7/28/	/2011			8/30/	2010			9/2/	2009	
Hour	FTTP	тмтр	MPTP	Total	FTTP	тмтр	MPTP	Total	FTTP	тмтр	MPTP	Total
0:00	34	9	5	48	28	9	6	43	26	6	4.5	36.5
1:00	34	9	0	43	28	9	0	37	26	6	0	32
2:00	25	9	0	34	28	9	0	37	26	6	0	32
3:00	25	9	0	34	28	9	0	37	30	6	0	36
4:00	25	9	0	34	28	9	0	37	30	6	0	36
5:00	30	9	0	39	34	9	0	43	35	6	0	41
6:00	30	9	0	39	34	9	0	43	35	6	0	41
7:00	32	9	0	41	38	9	0	47	35	6	0	41
8:00	32	9	0	41	40	9	0	49	31	6	0	37
9:00	38	9	5	52	40	9	6	55	28	6	0	34
10:00	32	9	5		40	9	5	54	24	6	4.5	34.5
11:00	23	9	5	37	32	9	5	46		6	4.5	34.5
12:00	23	9	5		32	9	5	46		6	4.5	34.5
13:00	23	9			22	9	5	36		6	4.5	1
14:00	23	9	4.5	36.5		9	5	36		6	4.5	26.5
15:00	30	9		43.5		9	5	36		6	4.5	
16:00	30	9		43.5		9	4.5	35.5		6	4.5	
17:00	30	9		43.5	28		4.5	41.5			4.5	
18:00	30	9	4.5	43.5	<b></b>		4.5	41.5	-	6	4.5	36.5
19:00	32	9	4.5	45.5			4.5	41.5		6	4.5	
20:00	32	9		45.5	32	9	4.5	45.5		6	4.5	
21:00	32	9	4.5	45.5	32	9	4.5	45.5		6	4.5	
22:00	34	9	4.5	47.5	32	9	4.5	45.5		6	4.5	
23:00	32	9	0	41	32	9	0	41	35	6	0	41

Max Hour and Rate (MGD):

9:00 AM

52

9

9:00 AM

55

.

10:00 PM 45.5

# Northern Kentucky Water Service District Trial Balance For the Twelve Months Ending December 31, 2011

.

			0	Acct
		Dr.	Cr.	Balance
108-0000-000	Acccumulated Depreciation	3,351,985.59	93,624,940.40	(90,272,954.81)
114-0000-000	Utility Plant Acq. Adj.	545,925.08	0.00	545,925.08
114-0001-000	Acquisition Adjustement - Newport	4,970,211.27	0.00	4,970,211.27
116-0000-000	AMORT. Utility Plant Acq. Adj.	0.00	545,925.08	(545,925.08)
116-0001-000	Amot Acq Adj - Newport	0.00	1,908,340.27	(1,908,340.27)
127-0000-000	Prepayment Reserve	20,185.73	10,084.40	10,101.33
131-0001-000	Cash - O & M Reserve	2,798,326.17	0.00	2,798,326.17
131-0005-000	Cash - Dental Benefit Checking	117,970.15	102,036.63	15,933.52
131-0008-000	Cash - Sub District A	83,604.69	0.00	83,604.69
131-0009-000	Cash - Sub District B	30,903.03	60.31	30,842.72
131-0010-000	Cash - Sub District R	48,741.56	0.00	48,741.56
131-0011-000	Cash - Sub District RL	89,556.78	161.39	89,395.39
131-0012-000	Cash - Sub District C	165,893.44	0.00	165,893.44
131-0013-000	Cash on Hand	1,083.39	40.19	1,043.20
131-0015-000	Cash - Sub-District F	37.81	0.00	37.81
131-0016-000	Cash - Sub-District G	28.54	0.00	28.54
131-0020-000	Cash	56,322,940.55	44,745,742.92	11,577,197.63
131-0030-000	I R & R Checking 5/3rd Bank	31,771,406.00	21,493,382.02	10,278,023.98
131-0031-000	Cash Grant/Loan Clearing	15,173,894.60	15,172,869.83	1,024.77
132-0001-000	Cash - Bond Prin & Int.	28,382,184.14	15,613,972.84	12,768,211.30
132-0015-000	Sud District C - Depreciaton Acct.	88,387.76	0.00	88,387.76
132-0027-000	Ban 2011 Cash	24,923,627.94	12,658,873.08	12,264,754.86
132-0047-000	BAN 2007 Construction Fund Checking	10,788,328.75	3,940,972.69	6,847,356.06
132-0049-000	Cash - Ban 2009	11,006,250.42	4,401,800.15	6,604,450.27
132-0050-000	Accrued Int. 2009 BAN	739,505.39	739,433.30	72.09
132-0051-000	Accrued Interest BAN 2011	743,595.25	0.00	743,595.25
133-0100-000	1992/2002 A Bond Reserve Fund	3,398,616.28	87,267.02	3,311,349.26
133-0105-000	1993 A/2003 C Bond Reserve Fund	166,351.48	500.00	165,851.48
133-0110-000	1995 A/2003 C Bond Reserve Fund	641,353.40	56,484.05	584,869.35
133-0115-000	1995 B/ 2003 C Bond Reserve Fund	1,314,200.53	500.00	1,313,700.53
133-0120-000	1995 C/ 2003 A Bond Reserve Fund	144,089.21	38,322.70	105,766.51
133-0125-000	2003 A Bond Reserve Fund	1,148,977.44	500.00	1,148,477.44
133-0130-000	1997 Bond Reserve Fund	1,187,300.97	30,423.75	1,156,877.22
133-0135-000	1998 Bond Reserve Fund	780,792.85	24,203.51	756,589.34
133-0140-000	Boone Florence settlement	1,613,620.94	0.00	1,613,620.94
133-0150-000	2001 Bond Reserve Fund	978,986.29	0.00	978,986.29
133-0155-000	2003 B Bond Reserve Fund	2,408,221.89	70,764.74	2,337,457.15
133-0160-000	2004 A Bond Reserve Fund	720,471.58	12,876.45	707,595.13
133-0165-000	Bond 2006 Reserve Fund	697,098.73	3.73	697,095.00
133-0166-000	Bond Reserve Transfers Holding Acco	15,197,372.70	15,186,136.74	11,235.96
133-0170-000	2009 Bond Reserve Fund	2,100,012.21	101,550.92	1,998,461.29
133-0175-000	2011 Bond Reserve Fund	2,077,755.06	0.00	2,077,755.06
142-0001-000	Accounts Receivable-Water Sales	51,661,086.67	46,761,682.44	4,899,404.23
142-0002-000	A/R Monthly Billings	1,718.95	1,381.15	337.80
142-0005-000	A/R Other	291,212.59	220,419.33	70,793.26
142-0006-000	A/R Assessments	98,759.86	0.00	98,759.86
151-0000-000	Materials & Supplies Inventory	2,007,684.90	892,899.44	1,114,785.46
151-0002-000	Inventory - meters	644,349.91 2 876 501 62	560,644.99	83,704.92
162-0001-000	Prepaid Insurance	2,876,501.62	2,802,391.57	74,110.05

.

162-0002-000	Prepaid Expenses/ Services	515,430.41	301,712.89	213,717.52
162-0003-000	Prepaid Water Tower Painting	1,548,651.60	285,324.09	1,263,327.51
162-0005-000	Prepaid Payroll	287,562.17	287,562.17	0.00
162-0006-000	Prepaid Reservoir Cleaning	711,100.56	68,816.16	642,284.40
162-0007-000	Asset MGMT Plan Phase 2	76,834.32	76,834.32	0.00
171-0001-000	Accrued Int. RecCertificates of Depos	44,919.56	36,101.96	8,817.60
171-0002-000	Accrued Int. Rec BOND Reserve	905,751.40	797,205.86	108,545.54
173-0001-000	A/R Unbilled Water KC	5,400,000.00	0.00	5,400,000.00
181-0001-000	Bond Issue Costs - 1997	58,169.81	4,915.68	53,254.13
181-0002-000	Bond Discount - 1997	79,697.50	6,735.00	72,962.50
181-0005-000	Bond Discount - 1998 Bond Issue	135,629.65	7,569.96	128,059.69
181-0006-000	Cost of Issue 1998 Bonds	56,398.05	3,147.72	53,250.33
181-0014-000	Cost of Issue - 2001 Bond	58,583.70	3,699.96	54,883.74
181-0015-000	2001 Bond Discount	206,443.20	13,038.48	193,404.72
181-0017-000	Cost of Issue 2002 A Refinancing & Ne	220,839.69	13,731.00	207,108.69
181-0018-000	Bond Discount 2002 A Refinancing & N	437,611.62	27,209.04	410,402.58
181-0019-000	Cost of Issue - 2002 B Refunding	64,713.69	9,300.00	55,413.69
181-0020-000	Premium on 2002 B Refunding	4,927.92	34,309.59	(29,381.67)
181-0022-000	2003 Refunding COI	32,690.30	1,620.00	31,070.30
181-0023-000	2003 Refunding Discount	22,928.06	1,087.56	21,840.50
181-0025-000	Bond Issue Costs - 2003 B	203,939.74	11,721.96	192,217.78
181-0026-000	Bond Discound - 2003 B	147,775.30	8,520.12	139,255.18
181-0027-000	COI - 2003 C Refinancing	143,137.77	14,937.60	128,200.17
181-0028-000	Discount - 2003 C Refunding	67,893.56	7,404.00	60,489.56
181-0031-000	Cost of Issue - Series 2004 A bonds	61,199.74	3,249.96	57,949.78
181-0032-000	Bond Discount - Series 2004 A Bonds	149,062.10	7,920.00	141,142.10
181-0035-000	Bond Discount -Series 2006 Bonds	145,130.42	6,994.20	138,136.22
181-0036-000	Cost of Issue-Bond Series 2006	179,280.00	8,640.00	170,640.00
181-0039-000	2009 Bond Issue Costs	119,847.00	5,173.32	114,673.68
181-0040-000	2009 Bond Discount	296,535.38	12,800.04	283,735.34
181-0041-000	2009 BAN Issue Costs	47,917.77	47,917.77	. 0.00
181-0042-000	2009 BAN Discount	195,189.75	195,189.75	0.00
181-0043-000	Cost of Issue Bond 2011	139,344.83	15,926.53	123,418.30
181-0044-000	Bond Premium Bond 2011	5,719.00	245,100.00	(239,381.00)
181-0045-000	Cost of Issue 2011 BAN	62,180.60	12,723.43	49,457.17
181-0046-000	2011 BAN Premium	12,327.21	98,617.75	(86,290.54)
184-0076-000	New 42" from FTTP to Moock Rd @ Jo	3,220,672.46	3,220,672.46	0.00
184-0114-000	Washington Trace Rd (12 Mile Rd to H	859,254.43	859,254.43	0.00
184-0134-000	24" main US 27 from E Alex PK to Mai	1,342,692.37	1,342,692.37	0.00
184-0146-000	Ky 547 from Washington St. to Nelson	29,568.50	0.00	29,568.50
184-0147-000	Four Mile Pike (Poplar Rdge to 9 Mile)	64,246.96	3,508.35	60,738.61
184-0148-000	Dudley Discharge 12" - 30"	1,499,505.02	0.00	1,499,505.02
184-0193-000	Sub Dist G - Kenton County	5,823,983.51	5,823,983.51	0.00
184-0224-000	KDOT Ky 1120 12th Street	59,394.34	0.00	59,394.34
184-0234-000	KDOT Ky 16 Taylor Mill Rd Phase I	72,778.10	0.00	72,778.10
184-0235-000	Reconstruct Ky 16 T. Mill Road Section	76,008.09	0.00	76,008.09
184-0236-000	WIP	410.08	410.08	0.00
184-0237-000	KDOT US 27 from Kahns to Grants Licl	43,297.22	0.00	43,297.22
184-0239-000	Industrial Rd Water Line Project	62.18	0.00	62.18
184-0242-000	Johns Hill Rd & University Dr @ NKU	30,839.99	0.00	30,839.99
184-0243-000	Ky 8 Turn Lane @ Ky 1998	18,970.15	0.00	18,970.15
184-0244-000	Industrial Road Phase 2	3,333.77	0.00	3,333.77
184-0416-000	CIP - Water Tower -IMGM- South Cam	75,809.67	75,809.67	0.00
184-0446-000	Water Tower Rossford Ave - Ft. Thoma	103,128.67	103,128.67	0.00
184-0447-000	FTTP Post-Filtration GAC Part 1	20,161,950.88	0.00	20,161,950.88
184-0451-000	FTTP Gravity Thickener-Engineering O	805,876.81	805,876.81	0.00
	e.a., mononor Engineering e	<b></b> .		••••

. •

184-0453-000	FTTP Filter Media Replacement	1,636,210.33	1,636,210.33	0.00
184-0456-000	MPTP Advanced Treatment GAC & UV	12,823,437.45	0.00	12,823,437.45
184-0457-000	TMTP Basin Replacement & Treatment	2,344,036.26	1,679.70	2,342,356.56
184-0458-000	ORPS2 Traveling Screen	212,590.97	212,590.97	0.00
184-0459-000	Dudley 1040 Hydraulic Analysis Pump I	159,263.40	0.00	159,263.40
184-0460-000	Licking River Pump Station Improveme	680,564.20	0.00	680,564.20
184-0463-000	TMTP PLC Replacement Project	212,282.82	0.00	212,282.82
184-0464-000	FTTP Filter Bay Improvements	18,253.58	0.00	18,253.58
184-0465-000	TMTP Roofing Improvements	1,978.63	1,978.63	0.00
184-0466-000	ORPS1 Traveling Screen	395,615.45	0.00	395,615.45
184-0467-000	TMTP Sludge Equipment Replacement	26,721.42	0.00	26,721.42
184-0500-000	Misc Services / Blow off	3,469.61	0.00	3,469.61
184-0515-000	Clean Agent Suppression System	629.90	0.00	629.90
184-0516-000 184-0517-000	Children's Home Meter Pit-Ft. Mitchell Barrington Rd Water Tank Strom Wate	1,429.83 48,637.14	0.00 0.00	1,429.83 48,637.14
184-0613-000	-	341,836.26	0.00	341,836.26
184-0614-000	McCullum Pk - Cox Rd Replacement Dixie Hwy-Lytle Ave Boone County Line	20,370.38	0.00	20,370.38
184-0618-000	Covington WM Replacement	6,083,348.39	0.00	6,083,348.39
184-0632-000	KY 547 from Washington St to Nelson I	928,502.24	162.65	928,339.59
184-0633-000	US27 from E. Alex Pk to Riley Rd Rippl	1,050,956.25	0.00	1,050,956.25
184-0635-000	Rosemont-Hilltop Dr's WM Replacemen	735.00	0.00	735.00
184-0640-000	2008 NPT Water Main Replacement Pr	1,595,801.92	595.31	1,595,206.61
184-0643-000	Dudley Discharge Redundancy Improve	1,970,209.15	379.66	1,969,829.49
184-0644-000	Brookwood Dr WM Replacement - Edg	11,081.62	0.00	11,081.62
184-0647-000	Siry & Flatwoods Rds Water Main Repl	808,530.05	808,530.05	0.00
184-0649-000	Madison Ave Water Main Replacement	10,766.79	0.00	10,766.79
184-0652-000	Decoursey Pike WMR Covington	19,284.72	0.00	19,284.72
184-0654-000	Sub District H - Campbell County	3,253,911.14	682.32	3,253,228.82
184-0655-000	Sub District I - Kenton County	15,780.60	0.00	15,780.60
184-0656-000	Pike St Water Main Replacement Brom	25.99	0.00	25.99
184-0657-000	Robbins St Water Main Replacement -	25.99	0.00	25.99
184-0661-000	Dixie Highway Sidewalk Extension	619.87	0.00	619.87
184-0662-000	Altamont WMR Project-Covington	671,947.86	671,947.86	0.00
184-0663-000	Stonehouse Rd from Flagg Springs to (	42,433.49	0.00	42,433.49
184-0666-000	Covert Run Pike WMR- Bellevue	132,375.70	0.00	132,375.70
184-0670-000	09 NPT Water Main Replacement	52,101.24	0.00	52,101.24
184-0675-000	Woodfill Ave Extension WMR	14,235.30	589.00	13,646.30
184-0676-000	Dudley Discharge Horsebranch - Rhine	30,456.18	30,456.18	0.00
184-0678-000	Erlanger 2010 Water Main Replacemer	1,349,793.55	164,275.41	1,185,518.14
184-0679-000	Elsmere 2010 Coordinated WMR	5,954.58	0.00	5,954.58
184-0680-000	Craft Rd & 16" Water Main	34,899.09	0.00	34,899.09
184-0681-000	US 27 30" Water Main/Sanitary Sewer	4,227.20	0.00	4,227.20
184-0682-000	Pike & Pleasant St WMR Bromley	205,311.88	0.00	205,311.88
184-0684-000	Robbins/Greenup/10th st WM Covingto	523,204.12	3,417.01	519,787.11
184-0688-000	East Walnut St Southgate	68,349.91	68,349.91	0.00
184-0689-000	Silver Ave WMR	225,695.49	100,481.05	125,214.44
184-0691-000	Garrard St WMR	407,871.02	6,164.64	401,706.38
184-0692-000	Walnut St & Lindsey St WMR Dayton	323,687.83	323,687.83	0.00
184-0693-000	-Dixie Hwy/West Pike St - Cov-	87,455.24	87,455.24	0.00
184-0694-000	Melbourne Ave WMR	57,057.16	57,057.16	0.00
184-0695-000	Liberty & Hamlet St WMR Npt	455,045.91	10,544.82	444,501.09
184-0696-000	Burnet Ridge WMR Ft. Thomas	121,652.06	121,652.06	0.00
184-0697-000	Dolwick Rd 12" Interconnect	508,053.93 91 479 61	508,053.93	0.00
184-0698-000 184-0699-000	E 2nd St WMR Ft. Wright 2010 WMR	81,479.61 235,219.36	81,479.61 0.00	0.00
184-0700-000	Ludlow Streetscape Phase II	10,686.78	10,686.78	235,219.36 0.00
10-7-07-00-000	HUNDA OLOGIODADA LIIDOG II	10,000.10	10,000.70	0.00

184-0701-000	Pleasant Ridge Ave Ft. Mitchell	2,307.49	0.00	2,307.49
184-0702-000	Dudley Rd Reconstruction Phase 1	12,689.35	0.00	12,689.35
184-0703-000	Silver Grove Melbourne Ky 8 WMR	6,620.14	2,420.00	4,200.14
184-0704-000	Catalpa Ct & Chestnut St Independence	176,488.14	1,502.38	174,985.76
184-0705-000	Audubon Rd to Park Dr WM Connect	33,500.98	33,500.98	0.00
184-0706-000	Eastern Ave Meter Relocation Elsmere	80,825.51	0.00	80,825.51
184-0707-000	Overlook Water Main Replacement	94,445.63	94,445.63	0.00
184-0708-000	Central Row Meter Relocation	7,417.48	826.54	6,590.94
184-0709-000	Buckner St & Capitol - Elsmere - WMR	160,588.86	698.46	159,890.40
184-0710-000	Flintlock Ln Water Main Replacement	71,890.69	71,890.69	0.00
184-0711-000	Lincoln Ave WMR-Melbourne	86,395.77	124.15	86,271.62
184-0712-000	Summit Dr Water Main Ft. Mitchell	6,878.91	0.00	6,878.91
184-0713-000	Herman St WMR Covington	153,728.39	0.00	153,728.39
184-0714-000	Alexandria 2011 WMR Project	16,397.79	0.00	16,397.79
184-0716-000	Deverill St WMR - Ludlow	11,233.04	0.00	11,233.04
184-0717-000	Highway Ave WMR - Covington	7,242.16	0.00	7,242.16
184-0718-000	Industrial Road (KY 1998) WMR - Cold	111.80	0.00	111.80
184-0720-000	Avon Drive & Avon Court WMR - Fort N	2,993.52	0.00	2,993.52
184-0723-000	Donaldson Hwy 24" Corrosion	3,976.82	0.00	3,976.82
184-0724-000	Marian Dr Water Main Replacement	543.66	0.00	543.66
184-0999-999	clearing 184's from payroll	348,887.36	345,837.19	3,050.17
186-0001-000	Def'd Debit - PSC Assessment	99,365.01	65,926.75	33,438.26
186-0007-000	PSC Rate Case 2010-00094	119,019.05	39,672.96	79,346.09
214-0000-000	Appropriated Fund Balance	0.00	28,850,991.54	(28,850,991.54)
215-0000-000	UnAppropriated Fund Balance	0.00	81,683,240.24	(81,683,240.24)
220-0007-000	Current Portion LTD 1997	1,025,000.00	1,085,000.00	(60,000.00)
220-0008-000	Current Portion LTD 1998	310,000.00	635,000.00	(325,000.00)
220-0009-000	Current Portion Rural Dev. Loan	33,000.00	67,000.00	(34,000.00)
220-0010-000	Current Portion of LTD 2001 Bonds	80,000.00	160,000.00	(80,000.00)
220-0011-000	Current Portion LTD 2002 A Bonds	485,000.00	2,015,000.00	(1,530,000.00)
220-0012-000	Current Portion of LTD - 2002 B Refund	805,000.00	1,640,000.00	(835,000.00)
220-0013-000	Current portion of LTD 2003 A Refundin	40,000.00	80,000.00	(40,000.00)
220-0014-000	Current Portion LTD - Series 2003 B	965,000.00	1,960,000.00	(995,000.00)
220-0015-000	Current Portion LTD 2003C Refunding	1,350,000.00	2,745,000.00	(1,395,000.00)
220-0016-000	Current Portion of LTD - Series 2004 A	315,000.00	640,000.00	(325,000.00)
220-0017-000	Current Portion LTD-Bonds 2006	805,000.00	1,640,000.00	(835,000.00)
220-0018-000	Current Portion KIA SRF Loan 2008 M	160,443.22	325,735.84	(165,292.62)
220-0019-000	Current Portion LTD- Bond 2009	670,000.00	1,365,000.00	(695,000.00)
220-0021-000	Current Port. KIA Loan #2 Various	406,691.75	406,691.75	(539.200.07)
220-0022-000 220-0025-000	Current Portion KIA AMR Loan C08-01 Currrent Portion LTD Bond 2011	522,381.32 0.00	1,060,651.29 825,000.00	(538,269.97) (825,000.00)
		60,000.00		
221-0007-000	Bonds Payable 1997 Bonds Payable 1998	325,000.00	830,000.00 8,120,000.00	(770,000.00) (7,795,000.00)
221-0008-000 221-0009-000	Rural Development Loan Payable	34,000.00	2,021,000.00	(1,987,000.00)
221-0010-000	2001 Bond Payable	80,000.00	14,440,000.00	(14,360,000.00)
221-0010-000	Bonds Payable 2002 A Refinancing & N	1,530,000.00	41,955,000.00	(40,425,000.00)
221-0012-000	Long Term Debt - 2002 B Refunding	835,000.00	5,035,000.00	(4,200,000.00)
221-0012-000	2003 A Refunding	40,000.00	1,320,000.00	(1,280,000.00)
221-0013-000	Bonds Payable - Series 2003 B	995,000.00	23,145,000.00	(22,150,000.00)
221-0014-000	Bonds Payable 2003 C Refunding	1,395,000.00	13,645,000.00	(12,250,000.00)
221-0015-000	Bonds Payable - Serices 2004 A Bonds	325,000.00	8,420,000.00	(8,095,000.00)
221-0017-000	Bonds Payable - Series 2004 A Bonds Bonds Payable, Series 2006	835,000.00	25,650,000.00	(24,815,000.00)
221-0018-000	KY Infrstructure SRF Loan 2008 MP Ch	165,292.63	3,469,800.82	(3,304,508.19)
221-0019-000	Bond Payable- 2009 Series	695,000.00	26,975,000.02	(26,280,000.00)
221-0019-000	KIA Loan 2 Various Projects	0.00	3,776,051.47	(3,776,051.47)
221-0022-000	KIA SRF LOAN AMR PROJECT	538,269.97	5,477,618.71	(4,939,348.74)
421-0022-000		000,200,01		(+,000,040.74)

.

•

004 0000 000		0.00	40,000,000,00	(40,000,000,00)
221-0023-000	KIA SRF Loan - MPTP/FTTP GAC Pro	0.00	16,000,000.00	(16,000,000.00)
221-0024-000	KIA LOAN FTTP GAC Project	10,933,101.00	10,933,101.00	0.00
221-0025-000	Bond Payable-Bond 2011	825,000.00	30,830,000.00	(30,005,000.00)
231-0001-000	Accounts Payable Vendors	15,943,031.13	16,504,242.32	(561,211.19)
231-0002-000	Accounts Payable - I.R. & R.	21,298,032.67	22,161,513.09	(863,480.42)
231-0005-000	Project Retainage	1,183,233.99	4,846,671.38	(3,663,437.39)
231-0027-000	Accounts Payable - Ban 2011	4,560,058.46	5,862,956.39	(1,302,897.93)
231-0047-000	Accounts Payable Ban 2007	3,707,718.34	3,709,403.52	(1,685.18)
231-0049-000	Accounts Payable - Ban 2009	4,342,687.24	4,357,334.69	(14,647.45)
231-0142-000	Security Deposit Rental Space	0.00	2,000.00	(2,000.00)
232-0000-000	Notes Payable - C.C. Fiscal Court	0.00	100,000.00	(100,000.00)
232-0009-000	Series 2009 BAN Payable	29,160,000.00	29,160,000.00	0.00
232-0010-000	2011 BAN Payable	0.00	25,615,000.00	(25,615,000.00)
232-0100-000	Note Payable - City of Taylor Mill	175,000.00	1,100,000.00	(925,000.00)
232-0105-000	Current Portion LTD - Taylor Mill	0.00	175,000.00	(175,000.00)
235-0002-000	Fire Hydrant Deposits	54,464.10	68,768.00	(14,303.90)
237-0000-000	Accrued Interest Payable	9,225,592.66	13,219,607.86	(3,994,015.20)
241-0001-000	School Taxes - Ft Thomas	72,102.25	72,102.25	0.00
241-0002-000	School Taxes - Boone County	55,775.39	69,067.44	(13,292.05)
241-0003-000	School Taxes - Beechwood	33,579.19	41,777.79	(8,198.60)
241-0004-000	School Taxes - Campbell County	191,969.13	225,192.37	(33,223.24)
241-0005-000	School Taxes - Kenton County	487,700.32	551,347.47	(63,647.15)
241-0006-000	Sewer Taxes - Silver Grove	7.10	7.10	0.00
241-0007-000	Sales Taxes - Kentucky	783,501.67	876,470.78	(92,969.11)
241-0007-001	Sales Tax - KY Sales Tx Prepay Less	166,976.42	155,794.50	11,181.92
241-0010-000	School Taxes - Ludlow	19,078.85	23,780.85	(4,702.00)
241-0011-000	School Taxes- Erlanger / Elsmere	70,091.41	71,058.83	(967.42)
242-0003-000	Sur Charges Collected- Sub District A	71,753.08	139,227.54	(67,474.46)
242-0004-000	Sur Charges Collected - Sub District B	61,773.94	117,908.99	(56,135.05)
242-0005-000	Sur Charges Collected - Sub District R	56,481.44	82,818.12	(26,336.68)
242-0006-000	Sur Charges Collected - Sub District Rl	39,249.82	113,540.25	(74,290.43)
242-0012-000	Flex-Spend Payable	68,044.51	76,657.57	(8,613.06)
242-0013-000	Accrued Vacation/Sick	964,612.67	1,726,848.89	(762,236.22)
242-0014-000	Accrued Payroll	3,486,653.93	3,648,160.66	(161,506.73)
242-0017-000	Deferred Compensation	269,322.58	275,258.02	(5,935.44)
242-0018-000	Special Withholding-Loans DefComp	62,286.93	62,286.93	0.00
242-0019-000	Cintas Uniforms Deduction	1,276.94	1,337.79	(60.85)
242-0020-000	457 Deferred Comp.	58,496.00	59,062.83	(566.83)
242-0022-000	Childcare Deduction	23,417.92	23,417.92	0.00
242-0023-000	Flex-Spend MEDICAL	52,722.79	52,722.79	0.00
242-0024-000	Flex-Spend CHILD CARE	15,361.75	15,361.75	0.00
242-0025-000	Pension Payments (BOUGHT)	24,099.40	24,099.40	0.00
242-0027-000	FICA Tax WITHHELD Employee	416,569.29	416,569.29	0.00
242-0029-000	Federal Income Tax Withheld	909,779.41	909,779.41	0.00
242-0030-000	KY State Income Tax Withheld	325,378.86	325,378.86	0.00
242-0031-000	Accrued Pension WITHHELD	460,560.27	499,451.74	(38,891.47)
242-0032-000	Accrued Pension EXPENSE	1,649,132.26	1,788,023.73	(138,891.47)
242-0033-000	Kenton Co. TAX Withheld	23,010.88	23,010.88	0.00
242-0036-000	United Appeal Withheld	12,394.04	12,394.04	0.00
242-0037-000	Indiana Income Tax Withheld	1,934.69	1,934.69	0.00
242-0038-000	Dearborn Co. Tax Withheld	341.47	341.47	0.00
242-0039-000	Ohio Income Tax Withheld	25,349.68	25,349.68	0.00
242-0040-000	Campbell Co. Tax Withheld	26,434.27	26,434.27	0.00
242-0041-000	Covington PR Tax Withheld	6,055.49	6,055.49	0.00
242-0041-000	Cresent Spring PR Tax Withheld	133.51	133.51	0.00
242-0042-000	Edgewood PR Tax Withheld	500.84	500.84	0.00
		000.01		0.00

242-0044-000	Erlanger PR Tax Withheld	61,241.83	61,241.83	0.00	
242-0045-000	FT. Mitchell PR Tax Withheld	270.05	270.05	0.00	
242-0046-000	FT. Thomas PR Tax Withheld	28,161.60	28,161.60	0.00	
242-0047-000	FT. Wright PR Tax Withheld	330.03	330.03	0.00	
242-0048-000	Independence PR Tax Withheld	1,321.84	1,321.84	0.00	
242-0050-000	Park Hills PR Tax Withheld	286.13	286.13	0.00	
242-0051-000	Taylor Mill PR Tax Withheld	7,476.15	7,476.15	0.00	٨
242-0052-000	Villa Hills PR Tax Withheld	131.68	131.68	0.00	
242-0053-000	Bellevue PR Tax Withheld	2,396.26	2,396.26	0.00	•
242-0054-000	Cold Spring PR Tax Withheld	526.71	526.71	0.00	
242-0055-000	Dayton PR Tax Withheld	1,785.92	1,785.92	0.00	
242-0056-000	Alexandria PR Tax Withheld	1,188.34	1,188.34	0.00	
242-0050-000	Crestview Hills Tax Withheld	296.00	296.00	0.00	
		290.00	294.29	0.00	
242-0058-000	Highland Heights PR Tax Withheld	294.29 468.83	468.83	0.00	
242-0059-000	Ohio Local School District Tax (3118)			0.00	
242-0060-000	Health Insurance Withheld	260,973.19	260,973.19		
242-0061-000	Sur Charges Collected - Sub District C	218,324.94	527,803.96	(309,479.02)	
242-0062-000	City of Ludlow Taxes	1,180.03	1,180.03	0.00	
242-0063-000	Sur Charges Collected - Sub District D	66,649.97	89,978.97	(23,329.00)	
242-0064-000	Newport tax withheld	4,372.65	4,372.65	0.00	
242-0065-000	Special deduction	8,127.37	8,127.37	0.00	
242-0066-000	City of Southgate Taxes payable	1,105.95	1,105.95	0.00	
242-0067-000	Sub Districe E Surcharges	79,357.78	106,835.78	(27,478.00)	
242-0068-000	Sub District RF Surcharges	9,562.71	15,467.93	(5,905.22)	
242-0072-000	Sub-District F	14,559.00	20,940.00	(6,381.00)	
242-0073-000	Sub-District G	33,326.00	49,322.00	(15,996.00)	
242-0077-000	Sub-District K	12,218.70	16,225.01	(4,006.31)	
242-0078-000	401-K Roth	15,993.31	15,993.31	0.00	
242-0079-000	Sub District H	0.00	2,920.00	(2,920.00)	
253-0002-000	Def'd LOSS on Refunding - 1997	111,443.34	62,228.40	49,214.94	
253-0003-000	Loss on Defeasance of 1992 A Bonds	645,601.24	113,418.11	532,183.13	
253-0004-000	Prepaid Rent - Sprint antenna rental	1,200.00	9,000.00	(7,800.00)	
253-0005-000	Loss on Defeasance - 2002 B	387,681.68	60,082.91	327,598.77	
253-0006-000	Loss on Refinance - 2003 C Refunding	1,405,982.72	174,913.18	1,231,069.54	
271-0001-000	Contributions in Aid of Const.	0.00	32,162,326.19	(32,162,326.19)	
271-0002-000	Service Applications KC	0.00	1,716,171.57	(1,716,171.57)	
271-0004-000	Deferred Assessments	0.00	67,992.86	(67,992.86)	
271-0005-000	Assessments - 100 Ft. Rule	0.00	2,470.00	(2,470.00)	
303-0001-000	Land & Land Rights - SUPPLY	29,200.00	0.00	29,200.00	
303-0002-000	Land & Land Rights - TREATMENT	471,848.13	0.00	471,848.13	
303-0003-000	Land & Land Rights - TRANS./DIST.	190,530.49	0.00	190,530.49	
303-0004-000	Land & Land Rights - GENERAL	2,599,548.25	0.00	2,599,548.25	
304-0001-000	Structure & Impr SUPPLY	17,038,797.40	46.53	17,038,750.87	
304-0002-000	Structure & Impr TREATMENT	40,011,555.61	0.00	40,011,555.61	
304-0003-000	Structure & Impr TRANSM/DIST.	9,588,435.86	80,220.36	9,508,215.50	
304-0004-000	Structure & Impr GEN PLANT	12,481,558.44	133,449.64	12,348,108.80	
304-0005-000	Structure & Improvements - Newport G	43,828.01	0.00	43,828.01	
304-0006-000	Structures & Improvements - Newport V	5,516,737.37	0.00	5,516,737.37	
306-0001-000	Lake, River & Other INTAKES	1,463,170.71	0.00	1,463,170.71	
309-0001-000	Supply Mains	2,865,692.85	0.00	2,865,692.85	
310-0001-000	Power Generation Plant- SOS-	2,146,060.10	298,206.50	1,847,853.60	
310-0003-000	Power Generation Plant - Distribution	1,643,668.82	0.00	1,643,668.82	
311-0001-000	Pumping Equipment - Supply	4,118,990.83	41,864.22	4,077,126.61	
311-0002-000	Pumping Equipment - TREATMENT	1,013,917.48	0.00	1,013,917.48	
311-0003-000	Pumping Equipment - TRANS/DIST	6,093,102.52	0.00	6,093,102.52	
320-0001-000	WATER TREATMENT Equipment	14,605,874.51	9,649.10	14,596,225.41	
		· ·,- · ·,- · · · · · ·	21	· ·,;, · ·	

.

320-0002-000	Water Treatment Equipment - Newport	189,790.29	0.00	189,790.29
330-0001-000	Distribution Reservoirs & Standpipes	9,590,005.25	82,134.67	9,507,870.58
330-0003-000	Standpipe - Taylor Mill	60,000.00	0.00	60,000.00
331-0001-000	Transmission & Distribution. Mains	144,529,326.38	2,362,233.21	142,167,093.17
331-0002-000	Main Lines - Newport	6,201,497.08	0.00	6,201,497.08
331-0003-000	Mains - Taylor Mill	2,356,140.78	0.00	2,356,140.78
333-0001-000	Services	24,261,551.58	222,939.70	24,038,611.88
333-0003-000	Services - Taylor Mill	390,000.00	0.00	390,000.00
334-0001-000	Meters	17,043,369.01	303,838.81	16,739,530.20
334-0002-000	Meters - Newport	10,987.00	0.00	10,987.00
335-0001-000	Hydrants	7,595,268.66	402,946.32	7,192,322.34
335-0003-000	Hydrants - Taylor Mill	150,000.00	0.00	150,000.00
339-0001-000	OTHER Plant & Misc. Equipment	3,409,088.86	13,493.37	3,395,595.49
339-0002-000	Misc Equipment - Newport	20,201.20	0.00	20,201.20
340-0001-000	Office Furniture & Equipment	3,522,395.95	104,507.12	3,417,888.83
340-0002-000	Office Equipment - Newport	16,700.29	0.00	16,700.29
341-0001-000	TRANSPORTATION Equipment	2,880,499.47	24,597.80	2,855,901.67
341-0002-000	Vehicles - Newport	31,073.90	0.00	31,073.90
342-0001-000	STORES Equipment	276,872.69	14,293.45	262,579.24
343-0001-000	TOOLS, SHOP & GARAGE Equipment	298,432.33	11,075.48	287,356.85
344-0001-000	LABORATORY Equipment	182,011.38	0.00	182,011.38
345-0001-000	POWER OPERATED Equipment	968,116.79	6,899.75	961,217.04
346-0001-000	COMMUNICATION Equipment	6,395,982.11	209,631.97	6,186,350.14
346-0002-000	Communication Equipment - Newport	610.60	0.00	610.60
347-0001-000	MISCELLANEOUS Equipment	597,700.57	20,781.54	576,919.03
419-0001-000	Dividend & Interest Income	23,777.10	834,921.86	(811,144.76)
461-0002-000	Income - Residential Water Sales - NE	0.00	1,204,471.27	(1,204,471.27)
461-0004-000	Income - Commercial Water Sales - NE	0.00	488,627.97	(488,627.97)
461-0006-000	Income- Industrial Water Sales - NEWF	0.00	210,555.30	(210,555.30)
461-0008-000	Income - Public Authority Water Sales -	0.00	182,786.27	(182,786.27)
461-0009-000	Water Sales - Multi Family	0.00	1,540.62	(1,540.62)
461-0010-000	Income - Multi Family Water Sales - NE	0.00	284,543.13	(284,543.13)
461-0011-000	Water Sales - Bulk Loading	0.05	62,113.50	(62,113.45)
461-0100-000	Income - Residential Water Sales	133,414.81	22,882,450.41	(22,749,035.60)
461-0101-000	Income - Commercial Water Sales	0.00	5,923,354.97	(5,923,354.97)
	Income - Industrial Water Sales	0.00	3,129,535.43	
461-0102-000		0.00	2,000,710.00	(3,129,535.43)
461-0103-000	Income - Public Authority Water Sales	0.00		(2,000,710.00) (3,153,631.69)
461-0104-000	Income - Multi Family Water Sales Income - Residential Water Sales-TAYI	0.00	3,153,631.69	
461-0150-000			1,876,617.63	(1,876,617.63)
461-0151-000	Income - Commercial Water Sales-TAY	0.00	68,451.32	(68,451.32)
461-0153-000	Income - Public Authority Water Sales-	0.00	20,992.09	(20,992.09)
461-0154-000	Income - Multi Family Water Sales -TA'	0.00	114,393.79	(114,393.79)
466-0001-000	Income - Resale Water Sales	0.00	1,324,677.22	(1,324,677.22)
470-0001-000	Income - Penalties	0.00	740,505.76	(740,505.76)
471-0001-000	Meter Tests	0.00	565.00	(565.00)
471-0002-000	Income - Turn on Fees	240.00	361,865.00	(361,625.00)
472-0001-000	Rent From Water Property	240.20	532,706.27	(532,466.07)
472-0002-000	Rent from Water Property - Newport	100.00	1,300.00	(1,200.00)
474-0001-000	Water Sales - MISC/Hydrants Mtrs.	110.13	30,805.44	(30,695.31)
474-0002-000	Income - Returned Check Charges	4,704.50	12,664.50	(7,960.00)
474-0003-000	Sale Of Fixed Assets	4,704.50	4,704.50	0.00
474-0004-000	Income - Miscellaneous	5,768.00	11,745.60	(5,977.60)
474-0008-000	LAB Test Fees	0.00	28,438.90	(28,438.90)
474-0009-000	Commission On Sales Tax	0.00	7,923.91	(7,923.91)
474-0010-000	Material Sold	7,130.83	100,518.12	(93,387.29)
474-0015-000	Miscellaneous Income	0.00	5,140.38	(5,140.38)

470 0004 000	Operate the stand operated in Operate	0.00	4 040 045 04	(4 0 40 0 45 04)
479-0001-000	Contributed Capital - Grants	0.00	1,943,315.21	(1,943,315.21)
479-0002-000	Contributed Capital - Water Service Ap	7,808.08	333,739.49	(325,931.41)
479-0004-000	Contributed Capital - Subdivision system	0.00	592,524.25	(592,524.25)
503-0000-000	Depreciation Expense	9,300,000.00	3,114.72	9,296,885.28
506-0001-000	Amort of Acq. Adj.	201,120.00	0.00	201,120.00
514-0001-000	Gain/Loss on Disposition of Assets	35,597.36	0.00	35,597.36
527-0001-000	Interest Expense	9,783,509.25	2,037,063.24	7,746,446.01
528-0001-000	Amort. of Bond Discount/Premium	294,468.15	108,780.69	185,687.46
528-0002-000	Amort. of Bond Issue Costs	138,908.78	628.68	138,280.10
529-0003-000	Gain/Loss on Early Ext.of Debt	410,542.60	31,580.20	378,962.40
530-0001-000	Loss on Abandoment of Mains	380,541.32	0.00	380,541.32
601-2100-025	Source of Supply General	4,214.15	0.00	4,214.15
601-3100-001	Labor Ops FTTP	819,214.83	229,159.10	590,055.73
601-3100-002	Labor - TMTP	282,162.01	70,849.24	211,312.77
601-3100-003	Labor - Laboratory	572,392.02	165,884.94	406,507.08
601-3100-029	Labor-Memorial Pkwy. Treatment Plant	316,136.33	90,479.41	225,656.92
601-3102-001	Labor-Security FTTP	24,645.23	5,771.56	18,873.67
601-4100-001	Labor Maint FTTP	328,929.13	74,886.32	254,042.81
601-4100-002	Labor Maint TMTP	82,561.38	18,438.06	64,123.32
601-4100-020	Labor - Instrumentation	378,916.49	118,432.07	260,484.42
601-4100-029	Labor - Maint MPTP	103,098.69	46,149.15	56,949.54
601-4400-001	Sick Leave- Maint- FTTP	0.00	4,088.20	(4,088.20)
601-5101-030	Operations Labor - Engineering	674,002.24	271,991.56	402,010.68
601-5101-031	Operations Labor - Distribution	38,212.75	6,320.26	31,892.49
601-5101-033	Labor - Flushing	87,973.72	19,163.61	68,810.11
601-5102-030	Clerk Labor - Engineering	106,811.83	24,041.64	82,770.19
601-5102-031	Clerk Labor - Distribution	53,564.64	12,471.91	41,092.73
601-5103-030	Engineering Supervisor	511,368.98	178,731.99	332,636.99
601-6100-025	Labor - General	721,153.12	236,807.57	484,345.55
601-6101-031	Dist. Labor - Vehicle Maint.	85,134.44	19,356.36	65,778.08
601-6104-031	Dist. Labor - Maint. Supervision	312,562.62	70,236.87	242,325.75
601-6106-031	Dist. Labor - Maint. Of Mains	1,822,601.27	561,669.66	1,260,931.61
601-6107-031	Dist. Labor - Maint. Of Services	241,921.80	55,561.29	186,360.51
601-6109-031	Dist. Labor - Maint. Of Hydrants	96,171.12	21,519.68	74,651.44
601-7101-050	Meter Readers Labor	120,539.17	32,093.63	88,445.54
601-7101-051	Field Service Labor	764,139.50	221,892.89	542,246.61
601-7101-052	Account Service Labor	745,976.95	197,058.18	548,918.77
601-7101-055	Labor - Courier	41,646.14	9,563.74	32,082.40
601-7101-056	Labor - Meter Shop	323,339.86	84,477.02	238,862.84
601-7102-052	Labor - Account Service Newport	41,780.35	41,780.35	0.00
601-8000-079	Gross Payroll Clearing Account	8,492,492.41	8,492,492.41	0.00
601-8100-072	Executive Mgt.Labor	602,642.07	187,990.83	414,651.24
601-8100-074	Bookkeeping/Accounting Labor	158,833.88	39,086.17	119,747.71
601-8100-076	Board of Comm Monthly Fee	46,142.86	10,142.86	36,000.00
601-8100-078	Labor - HR/Information Systems	770,961.71	324,105.59	446,856.12
601-8101-078	Labor - Supervision Detainee's	64,123.02	43,143.94	20,979.08
604-3300-001	Pension - FTTP	102,313.79	6,626.21	95,687.58
604-3300-002	Pension - TMTP	23,911.04	1,574.19	22,336.85
604-3300-003	Pension - Laboratory	73,526.84	5,069.98	68,456.86
604-3300-029	Pension - Ops MPTP	66,169.51	4,716.64	61,452.87
604-3400-001	Health Insurance - FTTP	200,135.48	43,810.56	156,324.92
604-3400-002	Health Insurance - TMTP	41,132.82	942.76	40,190.06
604-3400-003	Health Insurance - Laboratory	103,855.61	10,052.08	93,803.53
604-3400-029	Health Ins Ops MPTP	111,759.14	5,256.95	106,502.19
604-3500-001	Education/Rec FTTP	10,096.56	326.23	9,770.33
604-3500-002	Education/Rec TMTP	445.00	0.00	445.00
004-000-002		VINE	0.00	

.....

:

-

		004 70	0.00	004 70
604-3500-003	Education/Rec Laboratory	994.72	0.00	994.72
604-3500-029	Education/Rec - Ops MPTP	1,235.20	105.20	1,130.00
604-3700-001	Misc. Benefits - FTTP	0.00	180.27	(180.27)
604-3700-003	Misc. Benefits - Laboratory	0.00	180.27	(180.27)
604-4300-020	Pension - Instrumentation	50,351.33	3,901.53	46,449.80
604-4400-020	Health Ins - Instrumentation	78,185.19	9,152.97	69,032.22
604-4500-001	Education/Rec FTTP	3,046.00	0.00	3,046.00
604-4500-020	Education/Rec Instrumentation	1,019.75	0.00	1,019.75
604-4700-020	Misc. Benefits - Instrumentation	0.00	180.27	(180.27)
604-5300-030	Pension Cost - Engineering	215,923.00	15,186.15	200,736.85
604-5300-031	Pension Cost - Distribution	369,672.07	23,836.15	345,835.92
604-5400-030	Health Ins Engineering	322,143.61	35,488.45	286,655.16
604-5500-030	Education/Rec Engineering	5,426.32	532.85	4,893.47
604-5700-030	Misc. Benefits - Engineering	0.00	180.27	(180.27)
604-5700-031	Misc. Benefits - Distribution	57.69	237.96	(180.27)
604-6300-025	Pension Cost - Pumping Stations	155,623.21	11,108.22	144,514.99
604-6400-025	Health Ins Pumping Stations	231,600.16	9,201.03	222,399.13
604-6400-031	Health Ins Distribution	690,569.81	79,410.76	611,159.05
604-6500-025	Education/Rec Pumping Stations	2,720.41	199.79	2,520.62
604-6500-031	Education/Rec Distribution	7,661.10	4,131.42	3,529.68
604-7300-050	Pension - Meter Reading	17,069.27	941.34	16,127.93
604-7300-051	Pension - Field Service	100,449.21	7,062.59	93,386.62
604-7300-052	Pension - Account Service	111,883.41	7,971.68	103,911.73
604-7300-055	Pension - Courier	6,076.94	421.52	5,655.42
604-7300-056	Pension - Meter Shop	46,074.95	3,120.84	42,954.11
604-7400-050	Health Ins Meter Reading	17,723.43	179.15	17,544.28
604-7400-051	Health Ins Field Service	130,209.31	13,095.66	117,113.65
604-7400-052	Health Ins Account Service	185,044.08	14,813.40	170,230.68
604-7400-055	Health Insurance - Courier	21,850.20	2,906.44	18,943.76
604-7400-056	Health Insurance - Meter Shop	88,424.17	8,288.04	80,136.13
604-7500-051	Education/Rec Field Service	140.40	0.00	140.40
604-7500-052	Education/Rec Account Service	5,380.76	0.00	5,380.76
604-7500-056	Education/Recreation - Meter Shop	550.00	0.00	550.00
604-7700-051	Misc. Benefits - Fleld Service	0.00	180.27	(180.27)
604-7700-052	Misc. Benefits - Account Service	0.00	180.27	(180.27)
604-8000-079	Dental Benefits Clearing Account	102,036.63	102,036.63	0.00
604-8300-072	Pension - Executive Mgt.	69,379.79	4,824.08	64,555.71
604-8300-074	Pension - BK/Accting	22,551.09	1,505.15	21,045.94
604-8300-078	Pension - HR/Info Systems	85,523.67	6,086.37	79,437.30
604-8400-072	Health Ins Executive Mgt.	24,848.26	6,914.08	17,934.18
604-8400-074	Health Ins BK/Acct.	71,064.28	11,455.02	59,609.26
604-8400-076	Health Ins Board of Comm.	51,850.08	5,634.60	46,215.48
604-8400-078	Health Ins - HR/Info Systems	110,640.85	9,935.25	100,705.60
604-8500-072	Education/Rec Executive Mgt.	16,613.02	104.54	16,508.48
604-8500-074	Education/Rec- Accounting	1,361.70	0.00	1,361.70
604-8500-076	Education/Rec Board of Comm.	12,471.64	282.90	12,188.74
604-8500-078	Education/Rec HR-Info Systems	1,607.42	0.00	1,607.42
604-8700-072	Misc. Benefits - Executive Mgt.	12,886.32	588.05	12,298.27
604-8700-074	Misc. Benefits - BK/Acct.	46.00	180.30	(134.30)
604-8700-076	Misc. Benefits - Board of Comm.	299.53	0.00	299.53
604-8700-078	Miscellaneous Benefits - HR/Info Syste	4,476.55	1,258.42	3,218.13
604-8700-079	Misc. Benefits - District	0.00	4,321.74	(4,321.74)
615-1000-015	Electric Cost - Licking Station	63,106.93	0.00	63,106.93
615-1000-026	Electric Cost - Ohio River Station	563,886.70	0.00	563,886.70
615-1000-101	Electric Cost Source of Supply - Newpo	60,388.17	0.00	60,388.17
615-3000-001	Electric Cost - FTTP	108,156.99	0.00	108,156.99

615-3000-002	Electric Cost - TMTP	14,407.22	0.00	14,407.22
615-3000-029	Electric Service- MPTP	86,434.21	0.00	86,434.21
615-5000-005	Electric Cost - Bristow Rd Station	14,762.49	546.78	14,215.71
615-5000-006	Electric Cost- Bromley Station	30,230.27	0.00	30,230.27
615-5000-008	Electric Cost - Dudley Pike Station	290,442.22	0.00	290,442.22
615-5000-009	Electric Cost - Hands Pike Station	14,163.78	0.00	14,163.78
615-5000-010	Electric Cost Carothers Rd Station	26,411.98	0.00	26,411.98
615-5000-011	Electric Cost - Latonia Station	14,599.67	0.00	14,599.67
615-5000-012	Electric Cost-W.Covington Station	4,154.33	0.00	4,154.33
615-5000-014	Electric Cost-TMTP Station	392,788.60	0.00	392,788.60
615-5000-016	Electric Cost - WaterWorks PS	29,889.08	0.00	29,889.08
615-5000-017	Electric Cost - Richardson Road Station	122,210.49	1,093.56	121,116.93
615-5000-018	Electric Cost - Ripple Creek Station	22,733.86	0.00	22,733.86
615-5000-024	Electric Cost - US27 Station	211,264.80	0.00	211,264.80
615-5000-025	Electric Cost Pumping - General	2,373.78	546.77	1,827.01
615-5000-027	Electric Cost - Storage Tanks	22,825.62	546.78	22,278.84
615-5000-029	Electric Cost - Latonia Water Hauling S	422.58	0.00	422.58
615-8000-085	Utilities - Central Facility	136,355.25	0.00	136,355.25
616-3000-001	Gas bill - 700 Alexandria Pike	35,171.66	0.00	35,171.66
616-3000-002	Gas Cost - TMTP	21,905.28	0.00	21,905.28
616-3000-029	Gas Cost MPTP	45,355.02	0.00	45,355.02
616-5000-010	Gas Cost- Carothers Rd- 16th St	2,139.56	0.00	2,139.56
616-5000-011	Gas charges for 3316 Latonia	807.83	0.00	807.83
616-5000-016	Gas Cost - WaterWorks Station	901.44	0.00	901.44
618-3000-001	Chemicals - FTTP	1,497,536.74	10.48	1,497,526.26
618-3000-002	Chemicals - TMTP	236,800.70	4,940.01	231,860.69
618-3000-022	Chemicals - Sludge	7,065.73	0.00	7,065.73
618-3000-029	Chemicals MPTP	123,046.32	0.00	123,046.32
620-3000-001	Materials & Supplies - FTTP	7.63	0.00	7.63
620-3000-002	Materials & Supplies - TMTP	3,867.63	0.00	3,867.63
620-3000-003	Materials & Supplies - Laboratory	123,272.23	267.32	123,004.91
620-3000-020	Materials & Supplies - Instrumentation	26,770.69	2,809.00	23,961.69
620-3000-022	Materials & Supplies - Sludge	54,006.32	0.00	54,006.32
620-3001-001		8,612.70	380.35	8,232.35
620-3001-029	Office Supplies- MPTP	129.95	0.00	129.95
620-3002-001	Safety Supplies- Ops-FTTP	2,714.60	· 109.99	2,604.61
620-3002-003	Postage & Shipping Lab	39.83	0.00	39.83
620-3002-029	Safety Supplies Ops- MPTP	413.52	0.00	413.52
620-3006-003	Safety supplies- Lab	129.60	0.00	129.60
620-4000-001	Materials & Supplies - FTTP	72,758.71	0.00	72,758.71
620-4000-002	Materials & Supplies - TMTP	20,126.84	0.00	20,126.84
620-4000-020	Materials & Supplies - Instrumentation	59,984.54 16,810.62	1,896.36	58,088.18
620-4000-029	Materials & Supplies - Maint. MPTP	5,088.61	0.00	16,810.62
620-4001-001	Materials & Supplies Building Maint.	2,334.34	0.00	5,088.61 2,334.34
620-4001-002	Materials & Supplies Building Maint TM Materials & Supplies - Building MPTP	3,563.45	0.00 0.00	2,554.54 3,563.45
620-4001-029 620-4003-001	•• •	4,432.57	33.24	4,399.33
	Safety Supplies- Maint-FTTP Safety Supplies- Pumping	3,329.14	3,773.31	(444.17)
620-5001-025	Materials & Supplies - Engineering	14,063.96	30.08	14,033.88
620-5001-030 620-5001-031	Office Supplies-Distribution	12,116.30	50.76	12,065.54
620-5002-030	Materials & Supplies - Shop & Tools, El	4,150.09	0.00	4,150.09
620-5002-030	Materials & Supplies - Shop & Tools, El Materials & Supplies - Shop & Tools, Di	55,852.62	588.06	4,150.09 55,264.56
620-5003-030	Materials & Supplies - Shop & Tools, D Materials & Supplies - Safety, Engineer	3,276.72	0.00	3,276.72
620-5003-030 620-5003-031	Safety Supplies- Distribution	27,813.48	375.01	27,438.47
620-6000-025	Materials & Supplies Pumping - Maint.	133,711.40	201.82	133,509.58
620-6001-025	Materials & Supplies Pumping - Maint. Materials & Supplies Oil & Lubrication	12,291.92	0.00	12,291.92
J20-000 1-020			0.00	12,201.02

620-6001-031	Materials & Supplies - Dist., Structure &	3,165.63	0.00	3,165.63
620-6002-031	Materials & Supplies - Dist. Maint of Ma	448,270.55	14,490.81	433,779.74
620-6003-025	Generator maintenance and fuel	19,220.85	1,363.09	17,857.76
620-6003-031	Materials & Supplies - Dist. Services	337,343.89	28,127.36	309,216.53
620-6004-031	Materials & Supplies - Dist. Meters	832.99	0.00	832.99
620-6005-031	Materials & Supplies - Dist. Hydrants	94,763.69	4,361.91	90,401.78
620-6006-031	Materials & Supplies - Dist. Misc. Plant	6,126.02	0.00	6,126.02
620-6009-031	Inventory Adjustment	0.00	60,546.48	(60,546.48)
620-7001-051	Materials & Supplies - Field Service	3,031.83	0.00	3,031.83
620-7001-052	Office Supplies- Account Service	21,799.79	0.00	21,799.79
620-7002-051	Materials & Supplies-Shop & Tools Field	5,236.57	28.19	5,208.38
620-7002-052	Postage- Account Service	137,645.46	0.00	137,645.46
620-7002-056	Materials & Supplies - Shops & Tools	47,238.92	72.08	47,166.84
620-7003-051	Safety Supplies- Field Service	2,742.07	0.00	2,742.07
620-7003-056	Safety - Meter Shop	1,760.48	0.00	1,760.48
620-7004-050	Safety Supplies- Meter Reading	189.95	0.00	189.95
620-7004-056	Water Haul Facilities Maint.	3,006.31	0.00	3,006.31
620-8000-072	Office Supplies- Executive Mgt	5,638.18	0.00	5,638.18
620-8000-074	Materials/Supplies - BK/Acct.	6,406.80	139.63	6,267.17
620-8000-078	Materials & Supplies - HR/Info Systems	10,320.77	0.00	10,320.77
620-8000-079	Materials & Supplies Adm.	4,639.10	1,366.39	3,272.71
620-8000-085	Materials & Supplies - Central facility	25,463.34	331.80	25,131.54
620-8001-078	Computer Supplies	12,423.67	299.41	12,124.26
620-8001-079	Dues & subscriptions-District	6,799.64	0.00	6,799.64
620-8002-078	Materials & Supplies Safety	10,814.70	602.36	10,212.34
620-8003-078	Materials and Supplies for Grounds	115.13	0.00	115.13
631-5000-030	Contractual Eng Engineering	9,190.71	46.00	9,144.71
632-8000-074	Contract Service Accounting/Audit - Ac	23,125.00	0.00	23,125.00
633-3000-001	Legal Contractual Services - FTTP	2,137.50	0.00	2,137.50
633-5000-030	Contractual Legal - Engineering	12,262.58	0.00	12,262.58
633-7000-050	Contractual Legal - Customer Service	1,795.50	0.00	1,795.50
633-8000-078	Legal Fees- Ops	3,686.00	10.00	3,676.00
633-8000-079	Contractual Services - Legal	91,890.03	0.00	91,890.03
634-8000-078	Contract Mgt. Fees - Surveys	6,402.86	0.00	6,402.86
634-8000-079	Contract Mgt. Fee- Asset Mgt Study	70,431.46	0.00	70,431.46
635-1000-025	Contractual Service - SOS	1,392.84	0.00	1,392.84
635-1000-026	Contractual Services - Ohio River Static	1,045.69	0.00	1,045.69
635-2000-025	Contractual Service - SOS	766.63	0.00	766.63
635-3000-022	Other Contractual Serv Sludge FTTP	74,261.29	0.00	74,261.29
635-3001-001	Other Contractual Serv FTTP	20,344.99	0.00	20,344.99
635-3001-002	Other Contractual Serv TMTP	23,737.66	0.00	23,737.66
635-3001-003	Other Contractual Serv Laboratory	54,869.57	0.00	54,869.57
635-3001-022	Other Contractual Service-Sludge TMT	78,649.70	0.00	78,649.70
635-3001-029	Contractual Services Other- Ops MPTF	6,105.95	0.00	6,105.95
635-3002-001	Snow Removal-FTTP	7,833.21	0.00	7,833.21
635-3002-002	Snow Removal- TMTP	7,480.05	0.00	7,480.05
635-3003-001	Grounds Keeping-FTTP	16,727.82	0.00	16,727.82
635-3003-002	Grounds Keeping- TMTP	17,207.90	0.00	17,207.90
635-3004-029	Contract Services - Phone Lines MPTF	22,903.56	0.00	22,903.56
635-3005-029	Contractual Services - MPTP	16,727.89	0.00	16,727.89
635-3006-029	Snow Renoval MPTP	7,851.12	0.00	7,851.12
635-4000-001	Other Contractual Serv FTTP	49,867.43	0.00	49,867.43
635-4000-002	Other Contractual Serv TMTP	34,861.53	0.00	34,861.53
635-4000-003	Other Contractual Serv Laboratory	4,671.62	0.00	4,671.62
635-4000-020	Contract Serv. Other - Instrumentation	10,905.75	0.00	10,905.75
635-4000-027	Contractual Services-Reservoir Cleanir	<b>68,816</b> .16	0.00	68,816.16

635-4000-029	Contractual Services Other- Maint. MP	39,493.47	0.00	39,493.47
635-4001-029	Contractual Services-Safety - Maint Mi	511.00	0.00	511.00
635-5000-025	Contractual Other - Pumping Other	15,226.50	0.00	15,226.50
635-5001-030	Contractual Other - Eng. Operations	2,288.33	0.00	2,288.33
635-5001-031	Contractual Other - Dist. Operations	12,599.86	0.00	12,599.86
635-5002-030	Contractual Other - Eng. Communicatic	12,161.09	0.00	12,161.09
635-5002-031	Contractual Other - Dist. Communicatic	3,302.87	0.00	3,302.87
635-5003-025	Grounds Keeping- Pumping	23,595.00	0.00	23,595.00
635-5003-030	Contractual Expense - Utilities	4,442.65	0.00 0.00	4,442.65 900.49
635-5003-031	Contractual Other - Dist. Utilities	900.49	0.00	3,645.41
635-6000-006	Contractual Other - Bromlely Station	3,645.41 1,610.18	0.00	1,610.18
635-6000-008	Contractual Other - Dudley Pike Station Contractual Other - Hands Pike Station	846.43	0.00	846.43
635-6000-009	Contractual Other - Latonia Station	688.75	0.00	688.75
635-6000-011 635-6000-012	Contractual Other - W. Covington Static	688.75	0.00	688.75
635-6000-012	Contractual Other - WaterWorks PS	676.39	0.00	676.39
635-6000-017	Contractual Other - Richardson Road S	766.52	0.00	766.52
635-6000-024	Contractual Other - US27 Station	1,161.24	0.00	1,161.24
635-6000-025	Contractual Other - Pumping Other	133,802.86	2,405.00	131,397.86
635-6000-027	Contractual Other - Water Towers	849.66	0.00	849.66
635-6001-027	Water Tower Painting Write Off	283,480.49	0.00	283,480.49
635-6001-030	Contractual Other - Eng., Maintenance	1,916.71	0.00	1,916.71
635-6001-031	Contractual Other - Distr., Maint. Of Mis	5,274.50	0.00	5,274.50
635-6002-031	Contractual Other - Distr., Ground Main	1,002.50	0.00	1,002.50
635-6004-031	Contractual Other - Distr.,Maint of Main	419,659.98	1,486.29	418,173.69
635-6005-031	Contractual Other - Maint. of Services	82,322.18	636.99	81,685.19
635-6008-031	Contractual Other - Distr., Maint. Of Mis	674.16	0.00	674.16
635-6009-031	Contractual Other - Blow-Off Charges	202,048.32	0.00	202,048.32
635-6010-031	Contract Services Fill Stations	5,625.00	1,650.00	3,975.00
635-7001-050	Contract Service Other - Meter Readir	16,102.77	0.00	16,102.77
635-7001-051	Contractual Other - Communication Fie	8,381.35	1,751.95	6,629.40
635-7001-052	Contract Serv- Bill Printing/Mailing	44,146.10	2,297.14 607.50	41,848.96 7,316.26
635-7001-056	Contract Services - Other	7,923.76 133.40	0.00	133.40
635-7002-052	Contractual Other - Communications A Contractual Other - Collections	18,546.95	0.00	18,546.95
635-7002-054 635-7003-054	Contractual Other - Utilities	2,989.50	0.00	2,989.50
635-7005-052	Contractural Service-Temps	13,079.62	0.00	13,079.62
635-7007 <b>-</b> 052	Contractural services-CIS programming	6,835.30	0.00	6,835.30
635-7008-052	Contractural services- Lockbox process	43,834.36	0.00	43,834.36
635-7009-052	Contractual Services - Credit Card Proc	115,868.72	0.00	115,868.72
635-7010-054	Communications - Customer Service	5,525.10	0.00	5,525.10
635-7011-052	Contractual Services - E Pay	23,200.64	0.00	23,200.64
635-8000-074	Contractual Other - BK/Accting	6,846.55	0.00	6,846.55
635-8000-078	Contract Expenses - HR/Info Systems	197,000.00	8,815.21	188,184.79
635-8000-079	Contractual Other - Misc.	484,231.87	390,154.05	94,077.82
635-8000-085	Contract Services - Central Facility	54,526.44	456.09	54,070.35
635-8001-078	Contract Service - Computer Equipmer	351,856.20	16,372.62	335,483.58
635-8002-078	Contract Expenses - Safety	11,180.50	3,206.75	7,973.75
635-8002-079	Damages	68,665.53	12,515.16	56,150.37
635-8003-079	Contract Serv- Admin- Grounds keeping	18,275.74	0.00	18,275.74
642-6000-031	Rental Exp., Distribution	4,878.50	4.50	4,874.00
642-8000-072	Rental Exp - Administration	1,500.00	0.00	1,500.00
650-3000-001	Transportation Exp - FTTP	29,117.52	0.00	29,117.52
650-3000-003	Transportation Exp - Laboratory	5,905.80 18 213 94	0.00 47 81	5,905.80 18 166 13
650-3000-020	Transportation Exp - Instrumentation Transportation Expense - Ops MPTP	18,213.94 1,864.89	47.81 0.00	18,166.13 1,864.89

	Transactorian Francisco Descritor	40,440,00	0.00	40 440 00
650-5000-025	Transportation Exp Pumping	16,419.98	0.00	16,419.98
650-5001-030	Trans. Exp Eng. Auto Gas & Oil	34,580.79	0.00	34,580.79
650-5003-030	Trans Exp Eng. Vehicle Maint. Suppli	106.98	0.00	106.98
650-6001-031	Trans Exp Distr., Auto Gas & Oil	174,402.41	0.00	174,402.41
650-6002-031	Trans Exp Distr., Vehicle Maint. Cont	141,464.78	834.22	140,630.56
650-6003-031	Trans Exp Distr., Vehicle Maint. Supp	55,911.66	2,582.59	53,329.07
650-6004-031	Trans Exp Distr., Gas & Oil Ttr/Comp	24,141.60	0.00	24,141.60
650-6005-031	Trans Exp Distr., Tractor/Compresso	140.00	0.00	140.00
650-6006-031	Trans Exp Distr., Ttr/Comprsor Maint.	2,487.32	314.80	2,172.52
650-7001-050	Trans Exp - Gas & Oil Meter Readers	8,475.23	0.00	8,475.23
650-7001-051	Auto Gas & Oil Field Serv. Newport	77,958.30	0.00	77,958.30
650-7001-055	Auto Gas and Oil- Courier	4,332.20	0.00	4,332.20
650-7001-056	Auto Gas & Oil - Meter Shop	12,527.65	0.00	12,527.65
650-7002-050	Trans Exp - Contract Maint. Meter Read	52.76	0.00	52.76
650-8000-072	Transportation Exp - Executive Mgt.	4,921.63	0.00	4,921.63
650-8000-074	Transportation Exp - Bookkeeping/Accc	169.62	0.00	169.62
650-8000-078	Transportation Expenses	3,124.92	0.00	3,124.92
656-3000-001	Auto Insurance - FTTP	3,498.00	0.00	3,498.00
656-3000-002	Auto Insurance TMTP	318.00	0.00	318.00
656-3000-003	Auto Insurance- Laboratory	636.00	0.00	636.00
656-3000-029	Auto Insurance-MPTP	954.00	0.00	954.00
656-5000-025	Auto Insurance-Pumping	1,908.00	0.00	1,908.00
656-5000-030	Auto Insurance - Engineering	3,816.00	0.00	3,816.00
656-5000-031	Auto Insurance-Distribution	12,402.12	0.00	12,402.12
656-7000-050	Auto Insurance-Meter Reading	2,226.00	0.00	2,226.00
656-7000-051	Auto Insurance-Field Service	3,816.00	0.00	3,816.00
656-7000-055	Auto Insurance - Courier	318.00	0.00	318.00
656-7000-056	Insurance - Auto Meter Shop	1,272.00	0.00	1,272.00
656-8000-078	Auto Insurance-HR/Info/Safety	636.00	0.00	636.00
656-8000-079	Auto Insurance- Admin	954.00	0.00	954.00
657-3000-001	General Liability Insurance FTTP	44,299.08	0.00	44,299.08
657-3000-002	Insurance General Liability - TMTP	30,668.64	0.00	30,668.64
657-3000-029	General Liability Insurance-MPTP	34,076.28	0.00	34,076.28
657-5000-025	General Liability Insurance-Pumping	44,299.08	0.00	44,299.08
657-5000-030	General Liablility Insurance- Engineerin	68,152.44	0.00	68,152.44
657-5000-031	General Liability Insurance-Distribution	71,278.07	0.00	71,278.07
657-7000-054	General Liability Insurance-Cust Servic	31,236.59	0.00	31,236.59
657-8000-079	General Liability Insurance-Admin	17,531.58	10,708.35	6,823.23
658-3000-001	Workers Comp Insurance-FTTP	8,303.84	0.00	8,303.84
658-3000-002	Workers Comp Insurance TMTP	2,085.23	0.00	2,085.23
658-3000-003	Workers Comp Insurance-Laboratory	2,980.12	0.00	2,980.12
658-3000-020	Workers Comp Insurance-Instrumentat	2,237.25	0.00	2,237.25
658-3000-029	Workers Comp Insurance- MPTP	2,532.70	0.00	2,532.70
658-5000-025	Workers comp Insurance-Pumping	2,980.12	0.00	2,980.12
658-5001-030	Workers Comp Insurance-Engineering	8,054.08	0.00	8,054.08
658-5001-031	Workers Comp Insurance-Distribution	17,082.22	0.00	17,082.22
658-7000-050	Workers Comp Insurance-Meter Readi	2,220.03	0.00	2,220.03
658-7000-051	Workers Comp Insurance-Field Service	4,266.53	0.00	4,266.53
658-7000-052	Workers Comp Insurance-Acct Serv	7,150.54	0.00	7,150.54
658-7000-055	Workers Comp Insurance - Courier	447.48	0.00	447.48
658-7000-056	Insurance - Workers Comp.	1,798.42	0.00	1,798.42
658-8000-072	Workers Comp Insurance- Executive M	1,046.94	0.00	1,046.94
658-8000-074	Workers Comp Insurance-Accting	1,637.77	0.00	1,637.77
658-8000-078	Workers Comp Insurance- HR/Info/Saf	3,723.01	0.00	3,723.01
659-3000-001	Pollution Insurance-FTTP	43,288.69	0.00	43,288.69
659-8000-076	Insurance Expense - Public Officials	37,513.86	0.00	37,513.86

-

650 9000 070	Insurance- Officials	00 747 00	0.00	20 717 90
659-8000-079 660-8000-079	Advertising Expense	28,717.89 15,912.67	0.00	28,717.89 15,912.67
667-8000-080	PSC Expense Rate Case	39,672.96	0.00	39,672.96
667-8000-081	PSC Annual Assessment Fee	65,926.75	0.00	65,926.75
670-7000-054	Bad Debt Expense	531,682.49	24,831.30	506,851.19
675-3002-001	Uniforms-FTTP	2,199.80	0.00	2,199.80
675-3002-002	Uniforms- TMTP	688.47	0.00	688.47
675-3002-002	Uniforms-Laboratory	683.32	141.20	542.12
675-3002-020	Uniforms-Instrumentation	482.23	0.00	482.23
675-3002-029	Uniforms MPTP	808.63	0.00	808.63
675-5000-030	Miscellaneous Exp Engineering	52.58	0.00	52.58
675-5001-030	Uniforms- Engineering	3,394.82	0.00	3,394.82
675-5002-027	Uniforms - Pumping	4,155.38	0.00	4,155.38
675-6001-031	Uniforms - Distribution	10,098.21	213.73	9,884.48
675-7001-052	Misc. Exp - Account Service	317.95	0.00	317.95
675-7002-050	Uniforms - Meter Readers	623.19	0.00	623.19
675-7002-051	Uniforms - Field Service	2,464.85	0.00	2,464.85
675-7002-055	Uniforms - Courier	72.13	0.00	72.13
675-7002-056	Uniforms - Meter Shop	1,307.67	0.00	1,307.67
675-7003-052	Uniforms - Account Service	1,443.20	0.00	1,443.20
675-8000-072	Misc. Exp -Executive Mgt.	0.00	7.15	(7.15)
675-8000-074	Misc. Exp - Bookkeeping/Accounting	396.30	490.75	(94.45)
675-8000-076	Misc Exp - BOC	2,407.27	0.00	2,407.27
675-8000-078	Misc Exp - HR/Info Systems	3,222.34	0.00	3,222.34
675-8000-079	Miscellaneous Expense - Other	29,613.20	150.56	29,462.64
675-8000-085	Miscellaneous - Central Facility	45.00	0.00	45.00
675-8101-078	Detainee Supplies & Misc	7,581.41	0.00	7,581.41
699-3000-001	Taxes Other Than Income Taxes (Fica)	53,783.55	12,108.03	41,675.52
699-3000-002	Taxes Other Than Income Taxes(Fica)	19,464.95	4,533.45	14,931.50
699-3000-003	Taxes Other Than Income Taxes - Lab	36,952.52	8,336.61	28,615.91
699-3000-029	FICA-Ops MPTP	18,878.78	4,057.92	14,820.86
699-4000-001	Taxes Other Than Income Taxes - FTT	22,834.67	5,164.20	17,670.47
699-4000-002	Taxes Other Than Income Taxes - TMT	5,545.18	1,237.71	4,307.47
699-4000-020	Taxes Other Than Income Taxes - Inst.	26,165.79	6,637.87	19,527.92
699-4000-029	FICA - MPTP	7,014.24	1,861.84	5,152.40
699-5000-030	FICA Engineering	104,512.93	24,496.31	80,016.62
699-5000-033	FICA Taxes-Flushing	5,904.72	1,287.79	4,616.93
699-6000-025	Taxes Other Than Income Taxes - Pur	42,639.74	9,617.18	33,022.56
699-6000-031	Taxes Other Than Income Taxes - Dist	173,029.33	39,898.86	133,130.47
699-7000-050	Taxes Other Than Income Taxes(FICA)	8,333.39	1,926.51	6,406.88
699-7000-051	Taxes Other Than Income Taxes(FICA)	49,319.83	11,089.24	38,230.59
699-7000-052	Taxes Other Than Income Tax(FICA) -	50,737.51	11,671.83	39,065.68
699-7000-055	FICA Taxes - Courler	2,676.01	610.70	2,065.31
699-7000-056	FICA - Meter Shop	21,225.75	4,826.72	16,399.03
699-8000-072	Taxes Other Than Income Taxes(FICA)	27,727.75	6,221.56	21,506.19
699-8000-074	Taxes Other Than Income Taxes(FICA)	10,524.85	2,425.06	8,099.79
699-8000-076	Taxes Other Than Income Taxes(FICA)	2,983.37	650.57	2,332.80
699-8000-078	FICA Taxes - HR/Info Systems	43,048.73	9,772.19	33,276.54

(0.00)

### Northern Kentucky Water Service District For the Twelve Months Ending December 31, 2011

		2010	2011	Difference
127-0000-000	Prepayment Reserve	10,076.19	10,101.33	25.14
131-0001-000	Cash - O & M Reserve	2,785,106.69	2,798,326.17	13,219.48
131-0005-000	Cash - Dental Benefit Checking	11,928.79	15,933.52	4,004.73
131-0008-000	Cash - Sub District A	81,628.65	83,604.69	1,976.04
131-0009-000	Cash - Sub District B	30,127.33	30,842.72	715.39
131-0010-000	Cash - Sub District R	47,598.51	48,741.56	1,143.05
131-0011-000	Cash - Sub District RL	87,281.00	89,395.39	2,114.39
131-0012-000	Cash - Sub District C	161,950.75	165,893.44	3,942.69
131-0013-000	Cash on Hand	1,083.39	1,043.20	(40.19)
131-0015-000	Cash - Sub-District F	37.69	37.81	0.12
131-0016-000	Cash - Sub-District G	28.42	28.54	
131-0020-000	Cash	8,618,380.26	11,577,197.63	2,958,817.37
131-0031-000	Cash Grant/Loan Clearing	302.35	1,024.77	722.42
	(11000) Cash and Cash Equivalents	11,835,530.02	14,822,170.77	2,986,640.75
142-0001-000 142-0002-000	Accounts Receivable-Water Sales A/R Monthly Billings	5,097,773.61 39.68	4,899,404.23 337.80	(198,369.38) 298.12
	(13000) Receivables	5,097,813.29	4,899,742.03	(198,071.26)
173-0001-000	A/R Unbilled Water KC		5,400,000.00	0.00
170-0001-000		######################################		
	(13100) Unbilled Customers	5,400,000.00	5,400,000.00	0.00
142-0005-000	A/R Other	47,853.15	70,793.26	22,940.11
	(14950) Other Receivables	47,853.15	70,793.26	22,940.11
142-0006-000	A/R Assessments	92,634.13	98,759.86	6,125.73
	(13150) Assessments Receivable	92,634.13		6,125.73
151-0000-000	Materials & Supplies Inventory	1.108.434.36	1.114.785.46	6,351.10
151-0002-000	Inventory - meters		1,114,785.46 83,704.92	
	(15000) Inventories	1,343,410.99	1,198,490.38	(144,920.61)
162-0001-000	Prepaid Insurance	235,129,93	74,110.05	(161,019.88)
162-0002-000	Prepaid Expenses/ Services	216,318.06	213,717.52	(2,600.54)
253-0004-000	Prepaid Rent - Sprint antenna rental	(9,000.00)	(7,800.00)	1,200.00
	(16000) Prepaid Expenses	442,447.99	280,027.57	(162,420.42)
	Current Assets	24,259,689.57	26,769,983.87	2,510,294.30
162-0003-000	Prepaid Water Tower Painting	1,132,808.30	1,263,327.51	130,519.21
162-0006-000	Prepald Reservoir Cleaning	711,100.56	642,284.40	(68,816.16)
162-0007-000	Asset MGMT Plan Phase 2	76,834.32	0.00	(76,834.32)
181-0001-000	Bond Issue Costs - 1997	58,169.81	53,254.13	(4,915.68)
181-0002-000	Bond Discount - 1997	79,697.50	72,962.50	(6,735.00)
181-0005-000	Bond Discount - 1998 Bond Issue	135,629.65	128,059.69	(7,569.96)
181-0006-000	Cost of Issue 1998 Bonds	56,398.05	53,250.33	(3,147.72)
181-0014-000	Cost of Issue - 2001 Bond	58,583.70	54,883.74	(3,699.96)
181-0015-000	2001 Bond Discount	206,443.20	193,404.72	(13,038.48)
181-0017-000	Cost of Issue 2002 A Refinancing & Newport	220,839.69	207,108.69	(13,731.00)
181-0018-000	Bond Discount 2002 A Refinancing & Newport	437,611.62	410,402.58	(27,209.04)
18 <b>1-0</b> 019-000	Cost of Issue - 2002 B Refunding	64,713.69	55,413.69	(9,300.00)
181-0020-000	Premium on 2002 B Refunding	(34,309.59)	(29,381.67)	4,927.92
181-0022-000	2003 Refunding COI	32,690.30	31,070.30	(1,620.00)

181-0023-000	2003 Refunding Discount	22,928.06	21,840.50	(1,087.56)
181-0025-000	Bond Issue Costs - 2003 B	203,939.74	192,217.78	(11,721.96)
		-		(8,520.12)
181-0026-000	Bond Discound - 2003 B	147,775.30	139,255.18	• • • • • • •
181-0027-000	COI - 2003 C Refinancing	143,137.77	128,200.17	(14,937.60)
181-0028-000	Discount - 2003 C Refunding	67,893.56	60,489.56	(7,404.00)
181-0031-000	Cost of Issue - Series 2004 A bonds	61,199.74	57,949.78	(3,249.96)
181-0032-000	Bond Discount - Series 2004 A Bonds	149,062.10	141,142.10	(7,920.00)
181-0035-000	Bond Discount -Series 2006 Bonds	145,130.42	138,136.22	(6,994.20)
181-0036-000	Cost of Issue-Bond Series 2006	179,280.00	170,640.00	(8,640.00)
181-0039-000	2009 Bond Issue Costs	119,847.00	114,673.68	(5,173.32)
181-0040-000	2009 Bond Discount	296,535.38	283,735.34	(12,800.04)
181-0041-000	2009 BAN Issue Costs	31,001.71	0.00	(31,001.71)
181-0042-000	2009 BAN Discount	126,299.25	0.00	(126,299.25)
181-0043-000	Cost of Issue Bond 2011	0.00	123,418.30	123,418.30
181-0044-000	Bond Premium Bond 2011	0.00	(239,381.00)	(239,381.00)
181-0045-000	Cost of Issue 2011 BAN	0.00	49,457.17	49,457.17
181-0046-000	2011 BAN Premium	0.00	(86,290.54)	(86,290.54)
186-0001-000	Def'd Debit - PSC Assessment	32,488.45	33,438.26	949.81
186-0007-000	PSC Rate Case 2010-00094	108,169.05	79,346.09	(28,822.96)
253-0002-000	Def'd LOSS on Refunding - 1997	106,656.54	49,214.94	(57,441.60)
253-0003-000	Loss on Defeasance of 1992 A Bonds	636,876.77	532,183.13	(104,693.64)
253-0005-000	Loss on Defeasance - 2002 B	382,967.61	327,598.77	(55,368.84)
				• • •
253-0006-000	Loss on Refinance - 2003 C Refunding	1,392,527.86	1,231,069.54	(161,458.32)
	(16100) Deferred Charges	7,590,927.11	6,684,375.58	(906,551.53)
				•
114-0000-000	Utility Plant Acq. Adj.	545,925.08	545,925.08	0.00
114-0001-000	Acquisition Adjustement - Newport	4,970,211.27	4,970,211.27	0.00
303-0001-000	Land & Land Rights - SUPPLY	29,200.00	29,200.00	0.00
303-0002-000	Land & Land Rights - TREATMENT	368,719.46	471,848.13	103,128.67
303-0003-000	Land & Land Rights - TRANS./DIST.	190,530,49	190,530.49	0.00
		2,599,548.25	2,599,548.25	0.00
303-0004-000	Land & Land Rights - GENERAL			
304-0001-000	Structure & Impr SUPPLY	16,826,206.43	17,038,750.87	212,544.44
304-0002-000	Structure & Impr TREATMENT	40,011,555.61	40,011,555.61	0.00
304-0003-000	Structure & Impr TRANSM/DIST.	9,505,387.19	9,508,215.50	2,828.31
304-0004-000	Structure & Impr GEN PLANT	12,362,588.44	12,348,108.80	(14,479.64)
	•			0.00
304-0005-000	Structure & Improvements - Newport General	43,828.01	43,828.01	
304-0006-000	Structures & Improvements - Newport WTP	5,516,737.37	5,516,737.37	0.00
306-0001-000	Lake, River & Other INTAKES	1,463,170.71	1,463,170.71	0.00
309-0001-000	Supply Mains	2,865,692.85	2,865,692.85	0.00
310-0001-000	Power Generation Plant- SOS-	1,847,853.60	1,847,853.60	0.00
				•
310-0003-000	Power Generation Plant - Distribution	1,643,668.82	1,643,668.82	0.00
311-0001-000	Pumping Equipment - Supply	4,077,126.61	4,077,126.61	0.00
311-0002-000	Pumping Equipment - TREATMENT	1,004,067.48	1,013,917.48	9,850.00
311-0003-000	Pumping Equipment - TRANS/DIST	6,093,102.52	6,093,102.52	0.00
320-0001-000	WATER TREATMENT Equipment	12,163,787.37	14,596,225.41	2,432,438.04
	• •			
320-0002-000	Water Treatment Equipment - Newport	189,790.29	189,790.29	0.00
330-0001-000	Distribution Reservoirs & Standpipes	9,583,680.25	9,507,870.58	(75,809.67)
330-0003-000	Standpipe - Taylor Mill	60,000.00	60,000.00	0.00
331-0001-000	Transmission & Distribution. Mains	129,084,769.48	142,167,093.17	13,082,323.69
331-0002-000	Main Lines - Newport	6,201,497.08	6,201,497.08	0.00
331-0003-000	Mains - Taylor Mill	2,356,140.78	2,356,140.78	0.00
333-0001-000	Services	23,517,899.34	24,038,611.88	520,712.54
333-0003-000	Services - Taylor Mill	390,000.00	390,000.00	0.00
334-0001-000	Meters	16,306,333.77	16,739,530.20	433,196.43
	Meters - Newport	10,987.00	10,987.00	0.00
334-0002-000	•			
335-0001-000	Hydrants	6,657,395.56	7,192,322.34	534,926.78
335-0003-000	Hydrants - Taylor Mill	150,000.00	150,000.00	0.00
339-0001-000	OTHER Plant & Misc. Equipment	3,409,088.86	3,395,595.49	(13,493.37)
339-0002-000	Misc Equipment - Newport	20,201.20	20,201.20	0.00
	• •	3,425,933.28	3,417,888.83	(8,044.45)
340-0001-000	Office Furniture & Equipment			• • •
340-0002-000	Office Equipment - Newport	16,700.29	16,700.29	0.00
341-0001-000	TRANSPORTATION Equipment	2,872,675.67	2,855,901.67	(16,774.00)
341-0002-000	Vehicles - Newport	31,073.90	31,073.90	0.00
342-0001-000	STORES Equipment	276,872.69	262,579.24	(14,293.45)
		268,246.82		
343-0001-000	TOOLS, SHOP & GARAGE Equipment		287,356.85	19,110.03
344-0001-000	LABORATORY Equipment	143,733.17	182,011.38	38,278.21
345-0001-000	POWER OPERATED Equipment	924,440.24	961,217.04	36,776.80

346-0001-000	COMMUNICATION Equipment	6,395,982.11	6,186,350.14	(209,631.97)	
346-0002-000	Communication Equipment - Newport	610.60	610.60	0.00	
347-0001-000	MISCELLANEOUS Equipment	597,700.57	576,919.03	(20,781.54)	
	(17100) Land & Improvements	337,020,660.51	354,073,466.36	17,052,805.85	
184-0076-000	New 42" from FTTP to Moock Rd @ Joe's Lake Road	2,529,338.10	0.00	(2,529,338.10)	
184-0114-000	Washington Trace Rd (12 Mile Rd to Hwy 1996)	726,231.82	0.00	(726,231.82)	
184-0134-000	24" main US 27 from E Alex PK to Main	807,848.09	0.00	(807,848.09)	
184-0146-000	Ky 547 from Washington St. to Nelson Rd	16,772.43	29,568.50	12,796.07	
184-0147-000	Four Mile Pike (Poplar Rdge to 9 Mile)	52,453.97	60,738.61	8,284.64	
184-0148-000	Dudley Discharge 12" - 30"	64,355.80	1,499,505.02	1,435,149.22	
184-0193-000	Sub Dist G - Kenton County	5,070,309.00	0.00	(5,070,309.00)	
184-0224-000	KDOT Ky 1120 12th Street	58,237.47	59,394.34	1,156.87	
184-0234-000	KDOT Ky 16 Taylor Mill Rd Phase I	72,742.50	72,778.10 76,008.09	35.60	
184-0235-000 184-0237-000	Reconstruct Ky 16 T. Mill Road Section 2 KDOT US 27 from Kahns to Grants Lick	69,305.00 34,385.77	43,297.22	6,703.09 8,911.45	
184-0239-000	Industrial Rd Water Line Project	0.00	43,297.22	62.18	
184-0242-000	Johns Hill Rd & University Dr @ NKU	29,760.00	30,839.99	1,079.99	
184-0243-000	Ky 8 Turn Lane @ Ky 1998	18,297.66	18,970.15	672.49	
184-0244-000	Industrial Road Phase 2	0.00	3,333.77	3,333.77	
184-0416-000	CIP - Water Tower -IMGM- South Campbell Co.	(75,809.67)	0.00	75,809.67	
184-0446-000	Water Tower Rossford Ave - Ft. Thomas	103,128.67	0.00	(103,128.67)	
184-0447-000	FTTP Post-Filtration GAC Part 1	6,935,806.01	20,161,950.88	13,226,144.87	
184-0451-000	FTTP Gravity Thickener-Engineering Only	790,775.51	0.00	(790,775.51)	
184-0453-000	FTTP Filter Media Replacement	1,604,599.19	0.00	(1,604,599.19)	
184-0456-000	MPTP Advanced Treatment GAC & UV	6,076,615.28	12,823,437.45	6,746,822.17	
184-0457-000	TMTP Basin Replacement & Treatment Improvements	1,940,545.21	2,342,356.56	401,811.35	
184-0458-000	ORPS2 Traveling Screen	212,590.97	0.00	(212,590.97)	
184-0459-000	Dudley 1040 Hydraulic Analysis Pump Replacement	93,748.22	159,263.40	65,515.18	
184-0460-000	Licking River Pump Station Improvements	364,886.33	680,564.20	315,677.87	
184-0463-000	TMTP PLC Replacement Project	0.00	212,282.82	212,282.82	
184-0464-000	FTTP Filter Bay Improvements	0.00 0.00	18,253.58	18,253.58	
184-0466-000 184-0467-000	ORPS1 Traveling Screen TMTP Sludge Equipment Replacement	0.00	395,615.45 26,721.42	395,615.45 26,721.42	
184-0500-000	Misc Services / Blow off	3,469.61	3,469.61	0.00	
184-0515-000	Clean Agent Suppression System	629.90	629.90	0.00	
184-0516-000	Children's Home Meter Pit-Ft. Mitchell	0.00	1,429.83	1,429.83	
184-0517-000	Barrington Rd Water Tank Strom Water	0.00	48,637.14	48,637.14	
184-0613-000	McCullum Pk - Cox Rd Replacement	330,189.47	341,836.26	11,646.79	
184-0614-000	Dixie Hwy-Lytle Ave Boone County Line	19,988.66	20,370.38	381.72	
184-0618-000	Covington WM Replacement	5,949,707.76	6,083,348.39	133,640.63	
184-0632-000	KY 547 from Washington St to Nelson Rd Phase 1	26,268.51	928,339.59	902,071.08	
184-0633-000	US27 from E. Alex Pk to Riley Rd Ripple Ck Phase 4	49,301.86	1,050,956.25	1,001,654.39	
184-0635-000	Rosemont-Hilltop Dr's WM Replacement Park Hills	0.00	735.00	735.00	
184-0640-000	2008 NPT Water Main Replacement Proj.	1,534,846.99	1,595,206.61	60,359.62	
184-0643-000	Dudley Discharge Redundancy improvement Brookwood Dr WM Replacement - Edgewood	125,403.26	1,969,829.49	1,844,426.23	
184-0644-000 184-0647-000	Siry & Flatwoods Rds Water Main Replacement	10,873.96 789,979.03	11,081.62 0.00	207.66 (789,979.03)	•
184-0649-000	Madison Ave Water Main Replacement	10,766.79	10,766.79	0,00	
184-0652-000	Decoursey Pike WMR Covington	0.00	19,284.72	19,284.72	
184-0654-000	Sub District H - Campbell County	134,243.73	3,253,228.82	3,118,985.09	
184-0655-000	Sub District I - Kenton County	182.89	15,780.60	15,597.71	
184-0656-000	Pike St Water Main Replacement Bromley	25.99	25.99	0.00	
184-0657-000	Robbins St Water Main Replacement - Covington	25.99	25.99	0.00	
184-0661-000	Dixie Highway Sidewalk Extension	619.87	619.87	0.00	
184-0662-000	Altamont WMR Project-Covington	524,230.67	0.00	(524,230.67)	
184-0663-000	Stonehouse Rd from Flagg Springs to Oneonta Rd	42,239.24	42,433.49	194.25	
184-0666-000	Covert Run Pike WMR- Bellevue	131,021.29	132,375.70	1,354.41	
184-0670-000	09 NPT Water Main Replacement	41,290.26	52,101.24	10,810.98	
184-0675-000	Woodfill Ave Extension WMR	611.68	13,646.30	13,034.62	
184-0676-000	Dudley Discharge Horsebranch - Rhine Valley	8,258.28 42 373 65	0.00 1,185,518.14	(8,258.28) 1 143 144 49	
184-0678-000 184-0679-000	Erlanger 2010 Water Main Replacement Elsmere 2010 Coordinated WMR	42,373.65 0.00	5,954.58	1,143,144.49 5,954.58	
184-0680-000	Craft Rd & 16" Water Main	27,046.08	34,899.09	7,853.01	
184-0681-000	US 27 30" Water Main/Sanitary Sewer	3,979.59	4,227.20	247.61	
184-0682-000	Pike & Pleasant St WMR Bromley	15,793.46	205,311.88	189,518.42	
184-0684-000	Robbins/Greenup/10th st WM Covington	20,813.09	519,787.11	498,974.02	
	······································		•		

184-0688-000	East Walnut St Southgate	3,794.30	0.00	(3,794.30)
184-0689-000	Silver Ave WMR	2,758.75	125,214.44	122,455.69
184-0691-000	Garrard St WMR			270,802.68
		130,903.70	401,706.38	
184-0692-000	Walnut St & Lindsey St WMR Dayton	9,702.85	0.00	(9,702.85)
184-0693-000	-Dixle Hwy/West Pike St - Cov-	9,493.55	0.00	(9,493.55)
184-0694-000	Melbourne Ave WMR	8,978.57	0.00	(8,978.57)
184-0695-000	Liberty & Hamlet St WMR Npt	129,088.35	444,501.09	315,412.74
184-0696-000	Burnet Ridge WMR Ft. Thomas	7,095.73	0.00	(7,095.73)
	-			
184-0697-000	Dolwick Rd 12" Interconnect	12,011.68	0.00	(12,011.68)
184-0698-000	E 2nd St WMR	70,809.27	0.00	(70,809.27)
184-0699-000	Ft. Wright 2010 WMR	35,133.52	235,219.36	200,085.84
184-0700-000	Ludlow Streetscape Phase II	500.63	0.00	(500.63)
184-0701-000	Pleasant Ridge Ave Ft. Mitchell	1,965.00	2,307,49	342.49
184-0702-000	Dudley Rd Reconstruction Phase 1	5,993.64	12,689.35	6,695.71
184-0703-000	Silver Grove Melbourne Ky 8 WMR	874.00	4,200.14	3,326.14
184-0704-000	Catalpa Ct & Chestnut St Independence	2,919.30	174,985.76	172,066.46
184-0705-000	Audubon Rd to Park Dr WM Connect	5,966.87	0.00	(5,966.87)
184-0706-000	Eastern Ave Meter Relocation Elsmere	0.00	80,825.51	80,825.51
184-0708-000	Central Row Meter Relocation	0.00	6,590.94	6,590.94
184-0709-000	Buckner St & Capitol - Elsmere - WMR	0.00	159,890.40	159,890.40
184-0711-000	Lincoln Ave WMR-Melbourne	0.00	86,271.62	86,271.62
184-0712-000	Summit Dr Water Main Ft. Mitchell	0.00	6,878.91	6,878.91
184 <b>-</b> 0713-000	Herman St WMR Covington	0.00	153,728.39	153,728.39
184-0714-000	Alexandria 2011 WMR Project	0.00	16,397.79	16,397.79
184-0716-000	Deverill St WMR - Ludlow	0.00	11,233.04	11,233.04
		0.00		
184-0717-000	Highway Ave WMR - Covington		7,242.16	7,242.16
184-0718-000	Industrial Road (KY 1998) WMR - Cold Spring	0.00	111.80	111.80
184-0720-000	Avon Drive & Avon Court WMR - Fort Mitchell	0.00	2,993.52	2,993.52
184-0723-000	Donaldson Hwy 24" Corrosion	0.00	3,976.82	3,976.82
184-0724-000	Marian Dr Water Main Replacement	0.00	543.66	543.66
184-0999-999	clearing 184's from payroll	2,591.29	3,050.17	458.88
104-0999-999	cleaning 1043 from payroli	2,001.20	0,000.11	430.00
	(17500) CIP	37,881,685.89	58,207,358.05	20,325,672.16
108-0000-000	Acccumulated Depreciation	(82,113,458.52)	(90,272,954.81)	(8,159,496.29)
116-0000-000	AMORT. Utility Plant Acq. Adj.	(545,925.08)	(545,925.08)	0.00
116-0001-000	Amot Acq Adj - Newport	(1,707,220.27)	(1,908,340.27)	(201,120.00)
				***************************************
	(17900) Less Acc. Depr.	(84,366,603.87)	(92,727,220.16)	(8,360,616.29)
	Non Current Assets	298,126,669.64	326,237,979.83	28,111,310.19
122 0140 000	Deene Elecence estilement	1,601,839.87	4 640 600 04	44 704 07
133-0140-000	Boone Florence settlement	1,001,039.07	1,613,620.94	11,781.07
				**********************
	(11100) Restricted Cash B/F Settle	1,601,839.87	1,613,620.94	11,781.07
132-0027-000	Ban 2011 Cash	0.00	12,264,754.86	12,264,754.86
	BAN 2007 Construction Fund Checking Account		6,847,356.06	(3,499,683.15)
		10 347 030 21		
132-0047-000		10,347,039.21		
132-0049-000	Cash - Ban 2009	10,581,666.22	6,604,450.27	(3,977,215.95)
	Cash - Ban 2009 Accrued Int. 2009 BAN		6,604,450.27 72.09	(3,977,215.95) (611,786.21)
132-0049-000	Cash - Ban 2009	10,581,666.22	6,604,450.27	(3,977,215.95)
132-0049-000 132-0050-000	Cash - Ban 2009 Accrued Int. 2009 BAN	10,581,666.22 611,858.30	6,604,450.27 72.09	(3,977,215.95) (611,786.21)
132-0049-000 132-0050-000	Cash - Ban 2009 Accrued Int. 2009 BAN Accrued Interest BAN 2011	10,581,666.22 611,858.30 0.00	6,604,450.27 72.09 743,595.25	(3,977,215.95) (611,786.21) 743,595.25
132-0049-000 132-0050-000	Cash - Ban 2009 Accrued Int. 2009 BAN	10,581,666.22 611,858.30	6,604,450.27 72.09	(3,977,215.95) (611,786.21)
132-0049-000 132-0050-000 132-0051-000	Cash - Ban 2009 Accrued Int. 2009 BAN Accrued Interest BAN 2011 (11110) Restrict. Bond Proceeds	10,581,666.22 611,858.30 0.00 21,540,563.73	6,604,450.27 72.09 743,595.25 26,460,228.53	(3,977,215.95) (611,786.21) 743,595.25 4,919,664.80
132-0049-000 132-0050-000 132-0051-000 132-0015-000	Cash - Ban 2009 Accrued Int. 2009 BAN Accrued Interest BAN 2011 (11110) Restrict. Bond Proceeds Sud District C - Depreciaton Acct.	10,581,666.22 611,858.30 0.00 21,540,563.73 86,297.43	6,604,450.27 72.09 743,595.25 26,460,228.53 88,387.76	(3,977,215.95) (611,786.21) 743,595.25 4,919,664.80 2,090.33
132-0049-000 132-0050-000 132-0051-000 132-0015-000 133-0100-000	Cash - Ban 2009 Accrued Int. 2009 BAN Accrued Interest BAN 2011 (11110) Restrict. Bond Proceeds Sud District C - Depreciaton Acct. 1992/2002 A Bond Reserve Fund	10,581,666.22 611,858.30 0.00 21,540,563.73 86,297.43 3,311,767.02	6,604,450.27 72.09 743,595.25 26,460,228.53 88,387.76 3,311,349.26	(3,977,215.95) (611,786.21) 743,595.25 4,919,664.80 2,090.33 (417.76)
132-0049-000 132-0050-000 132-0051-000 132-0015-000	Cash - Ban 2009 Accrued Int. 2009 BAN Accrued Interest BAN 2011 (11110) Restrict. Bond Proceeds Sud District C - Depreciaton Acct.	10,581,666.22 611,858.30 0.00 21,540,563.73 86,297.43	6,604,450.27 72.09 743,595.25 26,460,228.53 88,387.76	(3,977,215.95) (611,786.21) 743,595.25 4,919,664.80 2,090.33
132-0049-000 132-0050-000 132-0051-000 132-0015-000 133-0100-000	Cash - Ban 2009 Accrued Int. 2009 BAN Accrued Interest BAN 2011 (11110) Restrict. Bond Proceeds Sud District C - Depreciaton Acct. 1992/2002 A Bond Reserve Fund	10,581,666.22 611,858.30 0.00 21,540,563.73 86,297.43 3,311,767.02	6,604,450.27 72.09 743,595.25 26,460,228.53 88,387.76 3,311,349.26	(3,977,215.95) (611,786.21) 743,595.25 4,919,664.80 2,090.33 (417.76)
132-0049-000 132-0050-000 132-0051-000 132-0015-000 133-0100-000 133-0105-000 133-0110-000	Cash - Ban 2009 Accrued Int. 2009 BAN Accrued Interest BAN 2011 (11110) Restrict. Bond Proceeds Sud District C - Depreciaton Acct. 1992/2002 A Bond Reserve Fund 1993 A/2003 C Bond Reserve Fund 1995 A/2003 C Bond Reserve Fund	10,581,666.22 611,858.30 0.00 21,540,563.73 86,297.43 3,311,767.02 165,851.48 584,869.35	6,604,450.27 72.09 743,595.25 26,460,228.53 88,387.76 3,311,349.26 165,851.48 584,869.35	(3,977,215.95) (611,786.21) 743,595.25  4,919,664.80 2,090.33 (417.76) 0.00 0.00
132-0049-000 132-0050-000 132-0051-000 132-0015-000 133-0100-000 133-0105-000 133-0110-000 133-0115-000	Cash - Ban 2009 Accrued Int. 2009 BAN Accrued Interest BAN 2011 (11110) Restrict. Bond Proceeds Sud District C - Depreciaton Acct. 1992/2002 A Bond Reserve Fund 1993 A/2003 C Bond Reserve Fund 1995 A/2003 C Bond Reserve Fund 1995 B/ 2003 C Bond Reserve Fund	10,581,666.22 611,858.30 0.00 21,540,563.73 86,297.43 3,311,767.02 165,851.48 584,869.35 1,313,700.53	6,604,450.27 72.09 743,595.25 26,460,228.53 88,387.76 3,311,349.26 165,851.48 584,869.35 1,313,700.53	(3,977,215.95) (611,786.21) 743,595.25  4,919,664.80 2,090.33 (417.76) 0.00 0.00 0.00
132-0049-000 132-0050-000 132-0051-000 133-0105-000 133-0105-000 133-0115-000 133-0115-000 133-0115-000 133-0120-000	Cash - Ban 2009 Accrued Int. 2009 BAN Accrued Interest BAN 2011 (11110) Restrict. Bond Proceeds Sud District C - Depreciaton Acct. 1992/2002 A Bond Reserve Fund 1993 A/2003 C Bond Reserve Fund 1995 A/2003 C Bond Reserve Fund 1995 B/ 2003 C Bond Reserve Fund 1995 C/ 2003 A Bond Reserve Fund	10,581,666.22 611,858.30 0.00 21,540,563.73 86,297.43 3,311,767.02 165,851.48 584,869.35 1,313,700.53 105,766.51	6,604,450.27 72.09 743,595.25 26,460,228.53 88,387.76 3,311,349.26 165,851.48 584,869.35 1,313,700.53 105,766.51	(3,977,215.95) (611,786.21) 743,595.25  4,919,664.80 2,090.33 (417.76) 0.00 0.00 0.00 0.00
132-0049-000 132-0050-000 132-0051-000 133-0100-000 133-0105-000 133-0110-000 133-0115-000 133-0115-000 133-0120-000 133-0125-000	Cash - Ban 2009 Accrued Int. 2009 BAN Accrued Interest BAN 2011 (11110) Restrict. Bond Proceeds Sud District C - Depreciaton Acct. 1992/2002 A Bond Reserve Fund 1993 A/2003 C Bond Reserve Fund 1995 B/ 2003 C Bond Reserve Fund 1995 C/ 2003 A Bond Reserve Fund 2003 A Bond Reserve Fund	10,581,666.22 611,858.30 0.00 21,540,563.73 86,297.43 3,311,767.02 165,851.48 584,869.35 1,313,700.53 105,766.51 1,148,477.44	6,604,450.27 72.09 743,595.25 26,460,228.53 88,387.76 3,311,349.26 165,851.48 584,869.35 1,313,700.53 105,766.51 1,148,477.44	(3,977,215.95) (611,786.21) 743,595.25  4,919,664.80 2,090.33 (417.76) 0.00 0.00 0.00 0.00 0.00 0.00
132-0049-000 132-0050-000 132-0051-000 133-0105-000 133-0105-000 133-0115-000 133-0115-000 133-0115-000 133-0120-000	Cash - Ban 2009 Accrued Int. 2009 BAN Accrued Interest BAN 2011 (11110) Restrict. Bond Proceeds Sud District C - Depreciaton Acct. 1992/2002 A Bond Reserve Fund 1993 A/2003 C Bond Reserve Fund 1995 A/2003 C Bond Reserve Fund 1995 B/ 2003 C Bond Reserve Fund 1995 C/ 2003 A Bond Reserve Fund	10,581,666.22 611,858.30 0.00 21,540,563.73 86,297.43 3,311,767.02 165,851.48 584,869.35 1,313,700.53 105,766.51 1,148,477.44 1,156,923.75	6,604,450.27 72.09 743,595.25 26,460,228.53 88,387.76 3,311,349.26 165,851.48 584,869.35 1,313,700.53 105,766.51	(3,977,215.95) (611,786.21) 743,595.25  4,919,664.80 2,090.33 (417.76) 0.00 0.00 0.00 0.00
132-0049-000 132-0050-000 132-0051-000 133-0100-000 133-0105-000 133-0110-000 133-0115-000 133-0115-000 133-0120-000 133-0125-000	Cash - Ban 2009 Accrued Int. 2009 BAN Accrued Interest BAN 2011 (11110) Restrict. Bond Proceeds Sud District C - Depreciaton Acct. 1992/2002 A Bond Reserve Fund 1993 A/2003 C Bond Reserve Fund 1995 B/ 2003 C Bond Reserve Fund 1995 C/ 2003 A Bond Reserve Fund 2003 A Bond Reserve Fund	10,581,666.22 611,858.30 0.00 21,540,563.73 86,297.43 3,311,767.02 165,851.48 584,869.35 1,313,700.53 105,766.51 1,148,477.44	6,604,450.27 72.09 743,595.25 26,460,228.53 88,387.76 3,311,349.26 165,851.48 584,869.35 1,313,700.53 105,766.51 1,148,477.44	(3,977,215.95) (611,786.21) 743,595.25  4,919,664.80 2,090.33 (417.76) 0.00 0.00 0.00 0.00 0.00 0.00
132-0049-000 132-0050-000 132-0051-000 133-0100-000 133-0105-000 133-0110-000 133-0115-000 133-0115-000 133-0125-000 133-0125-000 133-0135-000	Cash - Ban 2009 Accrued Int. 2009 BAN Accrued Interest BAN 2011 (11110) Restrict. Bond Proceeds Sud District C - Depreciaton Acct. 1992/2002 A Bond Reserve Fund 1993 A/2003 C Bond Reserve Fund 1995 B/ 2003 C Bond Reserve Fund 1995 C/ 2003 A Bond Reserve Fund 2003 A Bond Reserve Fund 1997 Bond Reserve Fund	10,581,666.22 611,858.30 0.00 21,540,563.73 86,297.43 3,311,767.02 165,851.48 584,869.35 1,313,700.53 105,766.51 1,148,477.44 1,156,923.75 780,542.85	6,604,450.27 72.09 743,595.25 26,460,228.53 88,387.76 3,311,349.26 165,851.48 584,869.35 1,313,700.53 105,766.51 1,148,477.44 1,156,877.22 756,589.34	(3,977,215.95) (611,786.21) 743,595.25  4,919,664.80 2,090.33 (417.76) 0.00 0.00 0.00 0.00 0.00 0.00 (46.53) (23,953.51)
132-0049-000 132-0050-000 132-0051-000 133-0100-000 133-0105-000 133-0110-000 133-0115-000 133-0115-000 133-0125-000 133-0135-000 133-0150-000	Cash - Ban 2009 Accrued Int. 2009 BAN Accrued Interest BAN 2011 (11110) Restrict. Bond Proceeds Sud District C - Depreciaton Acct. 1992/2002 A Bond Reserve Fund 1993 A/2003 C Bond Reserve Fund 1995 A/2003 C Bond Reserve Fund 1995 B/ 2003 C Bond Reserve Fund 1995 C/ 2003 A Bond Reserve Fund 2003 A Bond Reserve Fund 1997 Bond Reserve Fund 1998 Bond Reserve Fund 2001 Bond Reserve Fund	10,581,666.22 611,858.30 0.00 21,540,563.73 86,297.43 3,311,767.02 165,851.48 584,869.35 1,313,700.53 105,766.51 1,148,477.44 1,156,923.75 780,542.85 978,486.29	6,604,450.27 72.09 743,595.25 26,460,228.53 88,387.76 3,311,349.26 165,851.48 584,869.35 1,313,700.53 105,766.51 1,148,477.44 1,156,877.22 756,589.34 978,986.29	(3,977,215.95) (611,786.21) 743,595.25  4,919,664.80 2,090.33 (417.76) 0.00 0.00 0.00 0.00 0.00 (46.53) (23,953.51) 500.00
132-0049-000 132-0050-000 132-0051-000 133-0100-000 133-0105-000 133-0110-000 133-0115-000 133-0115-000 133-0125-000 133-0135-000 133-0155-000 133-0155-000	Cash - Ban 2009 Accrued Int. 2009 BAN Accrued Interest BAN 2011 (11110) Restrict. Bond Proceeds Sud District C - Depreciaton Acct. 1992/2002 A Bond Reserve Fund 1993 A/2003 C Bond Reserve Fund 1995 A/2003 C Bond Reserve Fund 1995 B/ 2003 C Bond Reserve Fund 1995 C/ 2003 A Bond Reserve Fund 2003 A Bond Reserve Fund 1997 Bond Reserve Fund 1998 Bond Reserve Fund 2001 Bond Reserve Fund 2003 B Bond Reserve Fund	10,581,666.22 611,858.30 0.00 21,540,563.73 86,297.43 3,311,767.02 165,851.48 584,869.35 1,313,700.53 105,766.51 1,148,477.44 1,156,923.75 780,542.85 978,486.29 2,322,419.06	6,604,450.27 72.09 743,595.25 26,460,228.53 88,387.76 3,311,349.26 165,851.48 584,869.35 1,313,700.53 105,766.51 1,148,477.44 1,156,877.22 756,589.34 978,986.29 2,337,457.15	(3,977,215.95) (611,786.21) 743,595.25  4,919,664.80 2,090.33 (417.76) 0.00 0.00 0.00 0.00 0.00 (46.53) (23,953.51) 500.00 15,038.09
$\begin{array}{c} 132\text{-}0049\text{-}000\\ 132\text{-}0050\text{-}000\\ 132\text{-}0051\text{-}000\\ 133\text{-}0105\text{-}000\\ 133\text{-}0105\text{-}000\\ 133\text{-}0105\text{-}000\\ 133\text{-}0115\text{-}000\\ 133\text{-}0115\text{-}000\\ 133\text{-}0120\text{-}000\\ 133\text{-}0135\text{-}000\\ 133\text{-}0135\text{-}000\\ 133\text{-}0155\text{-}000\\ 133\text{-}0155\text{-}000\\ 133\text{-}0155\text{-}000\\ 133\text{-}0160\text{-}000\end{array}$	Cash - Ban 2009 Accrued Int. 2009 BAN Accrued Interest BAN 2011 (11110) Restrict. Bond Proceeds Sud District C - Depreciaton Acct. 1992/2002 A Bond Reserve Fund 1993 A/2003 C Bond Reserve Fund 1995 A/2003 C Bond Reserve Fund 1995 B/ 2003 C Bond Reserve Fund 1995 C/ 2003 A Bond Reserve Fund 2003 A Bond Reserve Fund 1998 Bond Reserve Fund 2001 Bond Reserve Fund 2003 B Bond Reserve Fund 2003 B Bond Reserve Fund 2003 B Bond Reserve Fund 2004 A Bond Reserve Fund	10,581,666.22 611,858.30 0.00 21,540,563.73 86,297.43 3,311,767.02 165,851.48 584,869.35 1,313,700.53 105,766.51 1,148,477.44 1,156,923.75 780,542.85 978,486.29 2,322,419.06 707,501.45	6,604,450.27 72.09 743,595.25 26,460,228.53 88,387.76 3,311,349.26 165,851.48 584,869.35 1,313,700.53 105,766.51 1,148,477.44 1,156,877.22 756,589.34 978,986.29 2,337,457.15 707,595.13	(3,977,215.95) (611,786.21) 743,595.25  4,919,664.80 2,090.33 (417.76) 0.00 0.00 0.00 0.00 0.00 (46.53) (23,953.51) 500.00 15,038.09 93.68
132-0049-000 132-0050-000 132-0051-000 133-0100-000 133-0105-000 133-0110-000 133-0115-000 133-0115-000 133-0120-000 133-0135-000 133-0155-000 133-0155-000 133-0160-000 133-0165-000	Cash - Ban 2009 Accrued Int. 2009 BAN Accrued Interest BAN 2011 (11110) Restrict. Bond Proceeds Sud District C - Depreciaton Acct. 1992/2002 A Bond Reserve Fund 1993 A/2003 C Bond Reserve Fund 1995 A/2003 C Bond Reserve Fund 1995 B/ 2003 C Bond Reserve Fund 1995 C/ 2003 A Bond Reserve Fund 2003 A Bond Reserve Fund 1997 Bond Reserve Fund 1998 Bond Reserve Fund 2001 Bond Reserve Fund 2003 B Bond Reserve Fund 2003 B Bond Reserve Fund 2004 A Bond Reserve Fund Bond 2006 Reserve Fund	10,581,666.22 611,858.30 0.00 21,540,563.73 86,297.43 3,311,767.02 165,851.48 584,869.35 1,313,700.53 105,766.51 1,148,477.44 1,156,923.75 780,542.85 978,486.29 2,322,419.06 707,501.45 697,098.73	6,604,450.27 72.09 743,595.25 26,460,228.53 88,387.76 3,311,349.26 165,851.48 584,869.35 1,313,700.53 105,766.51 1,148,477.44 1,156,877.22 756,589.34 978,986.29 2,337,457.15 707,595.13 697,095.00	(3,977,215.95) (611,786.21) 743,595.25  4,919,664.80 2,090.33 (417.76) 0.00 0.00 0.00 0.00 0.00 (46.53) (23,953.51) 500.00 15,038.09 93.68 (3.73)
$\begin{array}{c} 132\text{-}0049\text{-}000\\ 132\text{-}0050\text{-}000\\ 132\text{-}0051\text{-}000\\ 133\text{-}0105\text{-}000\\ 133\text{-}0105\text{-}000\\ 133\text{-}0105\text{-}000\\ 133\text{-}0115\text{-}000\\ 133\text{-}0115\text{-}000\\ 133\text{-}0120\text{-}000\\ 133\text{-}0135\text{-}000\\ 133\text{-}0135\text{-}000\\ 133\text{-}0155\text{-}000\\ 133\text{-}0155\text{-}000\\ 133\text{-}0155\text{-}000\\ 133\text{-}0160\text{-}000\end{array}$	Cash - Ban 2009 Accrued Int. 2009 BAN Accrued Interest BAN 2011 (11110) Restrict. Bond Proceeds Sud District C - Depreciaton Acct. 1992/2002 A Bond Reserve Fund 1993 A/2003 C Bond Reserve Fund 1995 A/2003 C Bond Reserve Fund 1995 B/ 2003 C Bond Reserve Fund 1995 C/ 2003 A Bond Reserve Fund 2003 A Bond Reserve Fund 1998 Bond Reserve Fund 2001 Bond Reserve Fund 2003 B Bond Reserve Fund 2003 B Bond Reserve Fund 2003 B Bond Reserve Fund 2004 A Bond Reserve Fund	10,581,666.22 611,858.30 0.00 21,540,563.73 86,297.43 3,311,767.02 165,851.48 584,869.35 1,313,700.53 105,766.51 1,148,477.44 1,156,923.75 780,542.85 978,486.29 2,322,419.06 707,501.45	6,604,450.27 72.09 743,595.25 26,460,228.53 88,387.76 3,311,349.26 165,851.48 584,869.35 1,313,700.53 105,766.51 1,148,477.44 1,156,877.22 756,589.34 978,986.29 2,337,457.15 707,595.13	(3,977,215.95) (611,786.21) 743,595.25  4,919,664.80 2,090.33 (417.76) 0.00 0.00 0.00 0.00 0.00 (46.53) (23,953.51) 500.00 15,038.09 93.68

(101,550.47) 2,077,755.06 (336.13) 0.00	1,998,461.29 2,077,755.06 8,817.60 108,545.54	2,100,011.76 0.00 9,153.73 108,545.54	2009 Bond Reserve Fund 2011 Bond Reserve Fund Accrued Int. RecCertificates of Deposit Accrued Int. Rec BOND Reserve	133-0170-000 133-0175-000 171-0001-000 171-0002-000
1,980,404.95	17,557,817.91	15,577,412.96	(11115) Restr. Debt Serv. Reserve	
1,896,954.55	12,768,211.30	10,871,256.75	Cash - Bond Prin & Int.	132-0001-000
1,896,954.55	12,768,211.30	10,871,256.75	(11120) Restricted-Debt Service	
3,403,188.78	10,278,023.98	6,874,835.20	I R & R Checking 5/3rd Bank	131-0030-000
3,403,188.78	10,278,023.98	6,874,835.20	(11125) Restricted IRR	
12,211,994.15	68,677,902.66	56,465,908.51	Restricted Assets	
42,833,598.64	421,685,866.36	378,852,267.72	Total Assets	
(45,161.63)	(561,211.19)	(516,049.56)	Accounts Payable Vendors	231-0001-000
0.00	(2,000.00)	(2,000.00)	Security Deposit Rental Space	231-0142-000
(6,297.89)	(14,303.90)	(8,006.01)	Fire Hydrant Deposits	235-0002-000
11,781.24		•	Sur Charges Collected- Sub District A	
	(67,474.46)	(79,255.70)		242-0003-000
(920.25)	(56,135.05)	(55,214.80)	Sur Charges Collected - Sub District B	242-0004-000
3,917.14	(26,336.68)	(30,253.82)	Sur Charges Collected - Sub District R	242-0005-000
988.22	(74,290.43)	(75,278.65)	Sur Charges Collected - Sub District RL	242-0006-000
44,154.39	(762,236.22)	(806,390.61)	Accrued Vacation/Sick	242-0013-000
(4,861.37)	(309,479.02)	(304,617.65)	Sur Charges Collected - Sub District C	242-0061-000
10,871.97	(23,329.00)	(34,200.97)	Sur Charges Collected - Sub District D	242-0063-000
13,959.78	(27,478.00)	(41,437.78)	Sub Districe E Surcharges	242-0067-000
1,608.07	(5,905.22)	(7,513.29)	Sub District RF Surcharges	242-0068-000
-			=	
(84.00)	(6,381.00)	(6,297.00)	Sub-District F	242-0072-000
(2,920.00)	(2,920.00)	0.00	Sub-District H	242-0079-000
(1,111.00)	(15,996.00)	(14,885.00)	Sub-District G	242-0073-000
3,156.94	(4,006.31)	(7,163.25)	Sub-District K	242-0077-000
29,081.61	(1,959,482.48)	(1,988,564.09)	(21100) Accounts Payable	
46.36	0.00	(46.36)	School Taxes - Ft Thomas	241-0001-000
(2,209.74)	(13,292.05)	(11,082.31)	School Taxes - Boone County	241-0002-000
1,679.16	(8,198.60)	(9,877.76)	School Taxes - Beechwood	241-0003-000
1,000.02	(33,223.24)	(34,223.26)	School Taxes - Campbell County	241-0004-000
4,708.19	(63,647.15)	(68,355.34)	School Taxes - Kenton County	241-0005-000
2,066.56	(92,969.11)	(95,035.67)	Sales Taxes - Kentucky	241-0007-000
(701.15)	11,181.92	11,883.07	Sales Tax - KY Sales Tx Prepay Less Prior Month	241-0007-001
•		(4,492.34)	School Taxes - Ludlow	
(209.66)	(4,702.00)			241-0010-000
<b>(</b> 64.18)	(967.42)	(903.24)	School Taxes- Erlanger / Elsmere	241-0011-000
6,315.56	(205,817.65)	(212,133.21)	(21400) Other Payables	
18.43	(8,613.06)	(8,631.49)	Flex-Spend Payable	242-0012-000
(15,084.26)	(161,506.73)	(146,422.47)	Accrued Payroll	242-0014-000
2,505.31	(38,891.47)	(41,396.78)	Accrued Pension WITHHELD	242-0031-000
(6,150.45)	(138,891.47)	(132,741.02)	Accrued Pension EXPENSE	242-0032-000
(18,710.97)	(347,902.73)	(329,191.76)	(21600) Accrued Wages Pay.	
(10,710.07)				220-0007-000
965,000.00	(60,000.00)	(1,025,000.00)	Current Portion LTD 1997	
965,000.00 (15,000.00)	(325,000.00)	(310,000.00)	Current Portion LTD 1998	220-0008-000
965,000.00 (15,000.00) (1,000.00)	(325,000.00) (34,000.00)	(310,000.00) (33,000.00)	Current Portion LTD 1998 Current Portion Rural Dev. Loan	220-0008-000 220-0009-000
965,000.00 (15,000.00) (1,000.00)	(325,000.00)	(310,000.00)	Current Portion LTD 1998	220-0008-000
965,000.00 (15,000.00) (1,000.00) 0.00	(325,000.00) (34,000.00) (80,000.00)	(310,000.00) (33,000.00) (80,000.00)	Current Portion LTD 1998 Current Portion Rural Dev. Loan	220-0008-000 220-0009-000
965,000.00 (15,000.00) (1,000.00) 0.00 (1,045,000.00)	(325,000.00) (34,000.00) (80,000.00) (1,530,000.00)	(310,000.00) (33,000.00) (80,000.00) (485,000.00)	Current Portion LTD 1998 Current Portion Rural Dev. Loan Current Portion of LTD 2001 Bonds Current Portion LTD 2002 A Bonds	220-0008-000 220-0009-000 220-0010-000 220-0011-000
965,000.00 (15,000.00) (1,000.00) 0.00 (1,045,000.00) (30,000.00)	(325,000.00) (34,000.00) (80,000.00) (1,530,000.00) (835,000.00)	(310,000.00) (33,000.00) (80,000.00) (485,000.00) (805,000.00)	Current Portion LTD 1998 Current Portion Rural Dev. Loan Current Portion of LTD 2001 Bonds Current Portion LTD 2002 A Bonds Current Portion of LTD - 2002 B Refunding	220-0008-000 220-0009-000 220-0010-000 220-0011-000 220-0012-000
965,000.00 (15,000.00) (1,000.00) 0.00 (1,045,000.00) (30,000.00) 0.00	(325,000.00) (34,000.00) (80,000.00) (1,530,000.00) (835,000.00) (40,000.00)	(310,000.00) (33,000.00) (80,000.00) (485,000.00) (805,000.00) (40,000.00)	Current Portion LTD 1998 Current Portion Rural Dev. Loan Current Portion of LTD 2001 Bonds Current Portion LTD 2002 A Bonds Current Portion of LTD - 2002 B Refunding Current portion of LTD 2003 A Refunding	220-0008-000 220-0009-000 220-0010-000 220-0011-000 220-0012-000 220-0013-000
965,000.00 (15,000.00) (1,000.00) 0.00 (1,045,000.00) (30,000.00) 0.00 (30,000.00)	(325,000.00) (34,000.00) (80,000.00) (1,530,000.00) (835,000.00) (40,000.00) (995,000.00)	(310,000.00) (33,000.00) (80,000.00) (485,000.00) (805,000.00) (40,000.00) (965,000.00)	Current Portion LTD 1998 Current Portion Rural Dev. Loan Current Portion of LTD 2001 Bonds Current Portion LTD 2002 A Bonds Current Portion of LTD - 2002 B Refunding Current portion of LTD 2003 A Refunding Current Portion LTD - Series 2003 B	220-0008-000 220-0009-000 220-0010-000 220-0011-000 220-0012-000 220-0013-000 220-0014-000
965,000.00 (15,000.00) (1,000.00) 0.00 (1,045,000.00) (30,000.00) (30,000.00) (30,000.00) (45,000.00)	(325,000.00) (34,000.00) (80,000.00) (1,530,000.00) (835,000.00) (40,000.00) (995,000.00) (1,395,000.00)	(310,000.00) (33,000.00) (80,000.00) (485,000.00) (805,000.00) (40,000.00) (965,000.00) (1,350,000.00)	Current Portion LTD 1998 Current Portion Rural Dev. Loan Current Portion of LTD 2001 Bonds Current Portion LTD 2002 A Bonds Current Portion of LTD - 2002 B Refunding Current portion of LTD 2003 A Refunding Current Portion LTD - Series 2003 B Current Portion LTD 2003C Refunding	220-0008-000 220-0009-000 220-0010-000 220-0011-000 220-0012-000 220-0013-000 220-0014-000 220-0015-000
965,000.00 (15,000.00) (1,000.00) 0.00 (1,045,000.00) (30,000.00) 0.00 (30,000.00)	(325,000.00) (34,000.00) (80,000.00) (1,530,000.00) (835,000.00) (40,000.00) (995,000.00)	(310,000.00) (33,000.00) (80,000.00) (485,000.00) (805,000.00) (40,000.00) (965,000.00)	Current Portion LTD 1998 Current Portion Rural Dev. Loan Current Portion of LTD 2001 Bonds Current Portion LTD 2002 A Bonds Current Portion of LTD - 2002 B Refunding Current portion of LTD 2003 A Refunding Current Portion LTD - Series 2003 B	220-0008-000 220-0009-000 220-0010-000 220-0011-000 220-0012-000 220-0013-000 220-0014-000

220-0019-000 220-0025-000	Current Portion LTD- Bond 2009 Currrent Portion LTD Bond 2011	(670,000.00) 0.00	(695,000.00) (825,000.00)	(25,000.00) (825,000.00)
	(21520) CT Bond Indebtedness	(6,883,000.00)	(7,974,000.00)	(1,091,000.00)
220-0018-000	Current Portion KIA SRF Loan 2008 MP Chemical	(160,443.22)	(165,292.62)	(4,849.40)
220-0022-000 232-0105-000	Current Portion KIA AMR Loan C08-01 Current Portion LTD - Taylor Mill	(522,381.30) (175,000.00)	(538,269.97) (175,000.00)	(15,888.67) 0.00
	(21525) CT Notes Payable	(857,824.52)	(878,562.59)	(20,738.07)
242-0017-000	Deferred Compensation	(5,935.44)	(5,935.44)	0.00
242-0019-000	Cintas Uniforms Deduction	(41.35)	(60.85)	(19.50)
242-0020-000	457 Deferred Comp.	(566.83)	(566.83)	0.00
242-0078-000	401-K Roth	(311.75)	0.00	311.75
	(21605) Other Accrued Liab.	(6,855.37)	(6,563.12)	292.25
	Current Liabilities	(10,277,568.95)	(11,372,328.57)	(1,094,759.62)
221-0018-000	KY Infrstructure SRF Loan 2008 MP Chemical	(3,469,800.82)	(3,304,508.19)	165,292.63
232-0009-000	Series 2009 BAN Payable	(29,160,000.00)	0.00	29,160,000.00
221-0021-000	KIA Loan 2 Various Projects	(3,067,770.85)	(3,776,051.47)	(708,280.62)
221-0022-000	KIA SRF LOAN AMR PROJECT	(5,477,618.70)	(4,939,348.74)	538,269.96
21-0023-000	KIA SRF Loan - MPTP/FTTP GAC Project	(3,478,784.00)	(16,000,000.00)	(12,521,216.00)
232-0000-000	Notes Payable - C.C. Fiscal Court	(100,000.00)	(100,000.00)	0.00
32-0010-000	2011 BAN Payable	0.00	(25,615,000.00)	(25,615,000.00)
32-0100-000	Note Payable - City of Taylor Mill	(1,100,000.00)	(925,000.00)	175,000.00
	(25000) LT Notes Payable	(45,853,974.37)	(54,659,908.40)	(8,805,934.03)
21-0007-000	Bonds Payable 1997	(830,000.00)	(770,000.00)	60,000.00
21-0008-000	Bonds Payable 1998	(8,120,000.00)	(7,795,000.00)	325,000.00
21-0009-000	RD Loan Payable	(2,021,000.00)	(1,987,000.00)	34,000.00
21-0010-000	Binds Payable 2001	(14,440,000.00)	(14,360,000.00)	80,000.00
21-0011-000	Bonds Payable 2002 A Refinancing & Newport	(41,955,000.00)	(40,425,000.00)	1,530,000.00
21-0012-000	Long Term Debt - 2002 B Refunding	(5,035,000.00)	(4,200,000.00)	835,000.00
21-0013-000	2003 A Refunding	(1,320,000.00)	(1,280,000.00)	40,000.00
21-0014-000	Bonds Payable - Series 2003 B	(23,145,000.00)	(22,150,000.00)	995,000.00
21-0015-000	Bonds Payable 2003 C Refunding	(13,645,000.00)	(12,250,000.00)	1,395,000.00
21-0016-000	Bonds Payable - Serices 2004 A Bonds	(8,420,000.00)	(8,095,000.00)	325,000.00
21-0017-000	Bonds Payable, Series 2006	(25,650,000.00)	(24,815,000.00)	835,000.00
21-0019-000	Bonds Payable, Series 2009	(26,975,000.00)	(26,280,000.00)	695,000.00
21-0025-000	Bond Payable-Bond 2011	0.00	(30,005,000.00)	(30,005,000.00)
	(27200) LT Bond Indebtedness	(171,556,000.00)	(194,412,000.00)	(22,856,000.00)
	Non-Current Liabilities	(217,409,974.37)	(249,071,908.40)	(31,661,934.03)
231-0002-000	Accounts Payable - I.R. & R.	(1,214,139.75)	(863,480.42)	350,659.33
31-0005-000	Project Retainage	(1,537,293.98)	(3,663,437.39)	(2,126,143.41)
31-0027-000	Accounts Payable - Ban 2011	0.00	(1,302,897.93)	(1,302,897.93)
31-0047-000	Accounts Payable Ban 2007	(344,885.50)	(1,685.18)	343,200.32
31-0049-000	Accounts Payable - Ban 2009	(92,309.33)	(14,647.45)	77,661.88
	(21150) Restr. A/P	(3,188,628.56)	(5,846,148.37)	(2,657,519.81)
237-0000-000	Accrued Interest Payable	(3,492,903.44)	(3,994,015.20)	(501,111.76)
	(21150) Restr. Accrued Liab.	(3,492,903.44)	(3,994,015.20)	(501,111.76)
	Restricted Liabilities	(6,681,532.00)	(9,840,163.57)	(3,158,631.57)
	Total Liabilites	(234,369,075.32)	(270,284,400.54)	(35,915,325.22)
0000 000		• • •		• • • •
14-0000-000	Appropriated Fund Balance	(28,850,991.54)	(28,850,991.54)	0.00

	(37400) Approp. Fund Balance	(28,850,991.54)	(28,850,991.54)	0.00
215-0000-000	UnAppropriated Fund Balance	(76,744,458.91)	(81,683,240.24)	(4,938,781.33)
271-0001-000	Contributions in Aid of Const.	(32,162,326.19)	(32,162,326.19)	0.00
271-0002-000	Service Applications KC	(1,716,171.57)	(1,716,171.57)	0.00
271-0004-000	Deferred Assessments	(67,992.86)	(67,992.86)	0.00
271-0005-000	Assessments - 100 Ft. Rule	(2,470.00)	(2,470.00)	0.00
	(38000) Unrestricted	(110,693,419.53)	(115,632,200.86)	(4,938,781.33)
	Equity	(139,544,411.07)	(144,483,192.40)	(4,938,781.33)
	Net Income (Loss)	(4,938,781.33)	(6,918,273.42)	(1,979,492.09)
	Total Equity	(144,483,192.40)	(151,401,465.82)	(6,918,273.42)
	Total Liabilies & Equity	(378,852,267.72)	(421,685,866.36)	(42,833,598.64)
461-0002-000	Income - Residential Water Sales - NEWPORT	(1,153,488.19)	(1,204,471.27)	(50,983.08)
461-0100-000	Income - Residential Water Sales	(22,408,467.97)	(22,749,035.60)	(340,567.63)
461-0150-000	Income - Residential Water Sales-TAYLOR MILL	(1,796,579.80)	(1,876,617.63)	(80,037.83)
	(45000) Sales to residential Customers	(25,358,535.96)	(25,830,124.50)	(471,588.54)
461-0004-000	Income - Commercial Water Sales - NEWPORT	(525,116.15)	(488,627.97)	36,488.18
461-0101-000	Income - Commercial Water Sales	(5,746,162.13)	(5,923,354.97)	(177,192.84)
461-0151-000	Income - Commercial Water Sales-TAYLOR MILL	(62,574.29) 	(68,451.32)	(5,877.03)
	(45010) Sales to Clommercial	(6,333,852.57)	(6,480,434.26)	(146,581.69)
461-0006-000	Income- Industrial Water Sales - NEWPORT	(304,554.08)	(210,555.30)	93,998.78
461-0102-000	Income - Industrial Water Sales	(3,083,117.83)	(3,129,535.43)	(46,417.60)
	(45020) Sales to industrial	(3,387,671.91)	(3,340,090.73)	47,581.18
461-0008-000	Income - Public Authority Water Sales - NEWPORT	(182,102.14)	(182,786.27)	(684.13)
461-0103-000	Income - Public Authority Water Sales	(1,966,732.72)	(2,000,710.00)	(33,977.28)
461-0153-000	Income - Public Authority Water Sales- TAYLOR MILL	(20,638.63)	(20,992.09)	(353.46)
	(45030) Sales to Public Authority	(2,169,473.49)	(2,204,488.36)	(35,014.87)
461-0009-000	Water Sales - Multi Family	(81.32)	(1,540.62)	(1,459.30)
461-0010-000	Income - Multi Family Water Sales - NEWPORT	(293,149.76)	(284,543.13)	8,606.63
461-0104-000	Income - Multi Family Water Sales	(2,949,926.70)	(3,153,631.69)	(203,704.99)
461-0154-000	Income - Multi Family Water Sales -TAYLOR MILL	(122,276.99)	(114,393.79)	7,883.20
	(45040) Sales to Multi Family	(3,365,434.77)	(3,554,109.23)	(188,674.46)
461-0011-000	Water Sales - Bulk Loading	(85,092.40)	(62,113.45)	22,978.95
	(45050) Sales Bulk Loading	(85,092.40)	(62,113.45)	22,978.95
474-0001-000	Water Sales - MISC/Hydrants Mtrs.	(67,255.56)	(30,695.31)	36,560.25
	(45100) Fire Protection Revenu	(67,255.56)	(30,695.31)	36,560.25
466-0001-000	Income - Resale Water Sales	(1,351,488.77)	(1,324,677.22)	26,811.55
	(45200) Sales for Resale	(1,351,488.77)	(1,324,677.22)	26,811.55
470-0001-000	Income - Penalties	(765,654.74)	(740,505.76)	25,148.98
	(45300) Forfeited Discounts	(765,654.74)	(740,505.76)	25,148.98
470 0004 000				
472-0001-000 472-0002-000	Rent From Water Property Rent from Water Property - Newport	(518,418.60) (7,365.00)	(532,466.07) (1,200.00)	(14,047.47) 6,165.00
	(45310) Rents From Property	(525,783.60)	(533,666.07)	(7,882.47)

	471-0001-000	Meter Tests	(390.00)	(565.00)	(175.00)
	471-0002-000	Income - Turn on Fees	(320,570.00)	(361,625.00)	(41,055.00)
	474-0002-000	Income - Returned Check Charges	(7,460.00)	(7,960.00)	(500.00)
	471-0005-000	Income - Turn on Fees -TAYLOR MILL	(95.00)	0.00	95.00
		(45320) Other Water Revenue	(328,515.00)	(370,150.00)	(41,635.00)
		Revenues	(40 700 750 77)	(44 474 054 00)	(700 000 40)
		Revenues	(43,738,758.77)	(44,471,054.89)	(732,296.12)
	440 0004 000	Dividend 8 Internet Income		(044 444 70)	444.050.04
	419-0001-000	Dividend & Interest Income	(955,195.07)	(811,144.76)	144,050.31
		(10500) Interest la service	(085 405 07)		444 050 04
		(46500) Interest Income	(955,195.07)	(811,144.76)	144,050.31
	474 0000 000	Only Of Final Assats	(10, 105, 70)	0.00	40 405 70
	474-0003-000	Sale Of Fixed Assets	(16,165.72)	0.00	16,165.72
	474-0004-000	Income - Miscellaneous	(33,660.67)	(5,977.60)	27,683.07
	474-0008-000	LAB Test Fees	(32,333.50)	(28,438.90)	3,894.60
	474-0009-000	Commission On Sales Tax	(7,636.86)	(7,923.91)	(287.05)
	474-0010-000	Material Sold	(122,698.56)	(93,387.29)	29,311.27
	530-0001-000	Loss on Abandoment of Mains	384,060.76	380,541.32	(3,519.44)
	474-0015-000	Miscellaneous Income	(27,539.30)	(5,140.38)	22,398.92
		(47000) Misc. Revenue	144,026.15	239,673.24	95,647.09
				•	·
	514-0001-000	Gain/Loss on Disposition of Assets	0.00	35,597.36	35,597.36
		(59800) Gain/Loss Sale Cap Assets	0.00	35,597.36	35,597.36
			0.00	00,001,00	00,001.00
	479-0001-000	Contributed Capital - Grants	(379,727.31)	(1,943,315.21)	(1,563,587.90)
	479-0002-000	Contributed Capital - Water Service Applications	(340,794.04)	(325,931.41)	14,862.63
		Contributed Capital - Subdivision systems			
	479-0004-000	Contributed Capital - Subdivision systems	(348,283.26)	(592,524.25)	(244,240.99)
		(61500) Contributions	(4 000 004 04)	(0.064.770.07)	(4 700 000 00)
		(61500) Capital Contributions	(1,068,804.61)	(2,861,770.87)	(1,792,966.26)
		Other Income	(4 070 072 52)	(0.007.045.00)	(4 647 874 60)
		Other Income	(1,879,973.53)	(3,397,645.03)	(1,517,671.50)
		Total Development	(45 040 700 00)	(47.000.000.00)	(0.040.007.00)
		Total Revenue			
			(45,618,732.30)	(47,868,699.92)	(2,249,967.62)
	004 0400 005		• • • •	• • • •	
	601-2100-025	Source of Supply General	0.00	4,214.15	4,214.15
	601-3100-001	Source of Supply General Labor Ops FTTP	0.00 632,354.85	4,214.15 590,055.73	4,214.15 (42,299.12)
2	601-3100-001 601-3100-002	Source of Supply General Labor Ops FTTP Labor - TMTP	0.00 632,354.85 230,019.68	4,214.15 590,055.73 211,312.77	4,214.15 (42,299.12) (18,706.91)
;	601-3100-001	Source of Supply General Labor Ops FTTP Labor - TMTP Labor - Laboratory	0.00 632,354.85 230,019.68 433,852.62	4,214.15 590,055.73 211,312.77 406,507.08	4,214.15 (42,299.12) (18,706.91) (27,345.54)
:	601-3100-001 601-3100-002	Source of Supply General Labor Ops FTTP Labor - TMTP Labor - Laboratory Labor-Memorial Pkwy. Treatment Plant	0.00 632,354.85 230,019.68	4,214.15 590,055.73 211,312.77	4,214.15 (42,299.12) (18,706.91)
2	601-3100-001 601-3100-002 601-3100-003	Source of Supply General Labor Ops FTTP Labor - TMTP Labor - Laboratory	0.00 632,354.85 230,019.68 433,852.62	4,214.15 590,055.73 211,312.77 406,507.08	4,214.15 (42,299.12) (18,706.91) (27,345.54)
2	601-3100-001 601-3100-002 601-3100-003 601-3100-029	Source of Supply General Labor Ops FTTP Labor - TMTP Labor - Laboratory Labor-Memorial Pkwy. Treatment Plant	0.00 632,354.85 230,019.68 433,852.62 130,087.54	4,214.15 590,055.73 211,312.77 406,507.08 225,656.92	4,214.15 (42,299.12) (18,706.91) (27,345.54) 95,569.38
	601-3100-001 601-3100-002 601-3100-003 601-3100-029 601-3102-001	Source of Supply General Labor Ops FTTP Labor - TMTP Labor - Laboratory Labor-Memorial Pkwy. Treatment Plant Labor-Security FTTP	0.00 632,354.85 230,019.68 433,852.62 130,087.54 20,067.09	4,214.15 590,055.73 211,312.77 406,507.08 225,656.92 18,873.67	4,214.15 (42,299.12) (18,706.91) (27,345.54) 95,569.38 (1,193.42) (190.87)
	601-3100-001 601-3100-002 601-3100-003 601-3100-029 601-3102-001 601-3103-001 601-3103-002	Source of Supply General Labor Ops FTTP Labor - TMTP Labor - Laboratory Labor-Memorial Pkwy. Treatment Plant Labor-Security FTTP Labor- Facilities-FTTP Labor-Facilities Worker- TMTP	0.00 632,354.85 230,019.68 433,852.62 130,087.54 20,067.09 190.87 208.91	4,214.15 550,055.73 211,312.77 406,507.08 225,656.92 18,873.67 0.00 0.00	4,214.15 (42,299.12) (18,706.91) (27,345.54) 95,569.38 (1,193.42) (190.87) (208.91)
) - - -	601-3100-001 601-3100-002 601-3100-003 601-3100-029 601-3102-001 601-3103-001 601-3103-002 601-3103-029	Source of Supply General Labor Ops FTTP Labor - TMTP Labor - Laboratory Labor-Memorial Pkwy. Treatment Plant Labor-Security FTTP Labor- Facilities FTTP Labor- Facilities Worker - TMTP Labor - Facilities Worker - MPTP	0.00 632,354.85 230,019.68 433,852.62 130,087.54 20,067.09 190.87 208.91 423.92	4,214.15 550,055.73 211,312.77 406,507.08 225,656.92 18,873.67 0.00 0.00 0.00	4,214.15 (42,299.12) (18,706.91) (27,345.54) 95,569.38 (1,193.42) (190.87) (208.91) (423.92)
	601-3100-001 601-3100-002 601-3100-003 601-3100-029 601-3102-001 601-3103-001 601-3103-002 601-3103-029 601-4100-001	Source of Supply General Labor Ops FTTP Labor - TMTP Labor - Laboratory Labor-Memorial Pkwy. Treatment Plant Labor-Security FTTP Labor-Facilities-FTTP Labor-Facilities Worker- TMTP Labor - Facilities Worker - MPTP Labor Maint FTTP	0.00 632,354.85 230,019.68 433,852.62 130,087.54 20,067.09 190.87 208.91 423.92 299,753.16	4,214.15 590,055.73 211,312.77 406,507.08 225,656.92 18,873.67 0.00 0.00 0.00 254,042.81	4,214.15 (42,299.12) (18,706.91) (27,345.54) 95,569.38 (1,193.42) (190.87) (208.91) (423.92) (45,710.35)
	601-3100-001 601-3100-002 601-3100-003 601-3100-029 601-3102-001 601-3103-001 601-3103-002 601-3103-029 601-4100-001 601-4100-002	Source of Supply General Labor Ops FTTP Labor - TMTP Labor - Laboratory Labor-Memorial Pkwy. Treatment Plant Labor-Security FTTP Labor-Facilities-FTTP Labor-Facilities Worker - TMTP Labor - Facilities Worker - MPTP Labor Maint FTTP Labor Maint TMTP	0.00 632,354.85 230,019.68 433,852.62 130,087.54 20,067.09 190.87 208.91 423.92 299,753.16 55,564.53	4,214.15 590,055.73 211,312.77 406,507.08 225,656.92 18,873.67 0.00 0.00 0.00 254,042.81 64,123.32	4,214.15 (42,299.12) (18,706.91) (27,345.54) 95,569.38 (1,193.42) (190.87) (208.91) (423.92) (45,710.35) 8,558.79
· · ·	601-3100-001 601-3100-002 601-3100-029 601-3102-001 601-3103-001 601-3103-002 601-3103-002 601-3103-029 601-4100-001 601-4100-002 601-4100-020	Source of Supply General Labor Ops FTTP Labor - TMTP Labor - Laboratory Labor-Memorial Pkwy. Treatment Plant Labor-Security FTTP Labor-Facilities-FTTP Labor-Facilities Worker - TMTP Labor - Facilities Worker - MPTP Labor Maint FTTP Labor Maint TMTP Labor - Instrumentation	0.00 632,354.85 230,019.68 433,852.62 130,087.54 20,067.09 190.87 208.91 423.92 299,753.16 55,564.53 303,119.57	4,214.15 590,055.73 211,312.77 406,507.08 225,656.92 18,873.67 0.00 0.00 254,042.81 64,123.32 260,484.42	4,214.15 (42,299.12) (18,706.91) (27,345.54) 95,569.38 (1,193.42) (190.87) (208.91) (423.92) (45,710.35) 8,558.79 (42,635.15)
· · ·	601-3100-001 601-3100-002 601-3100-003 601-3102-001 601-3103-001 601-3103-002 601-3103-002 601-4100-001 601-4100-002 601-4100-029	Source of Supply General Labor Ops FTTP Labor - TMTP Labor - Laboratory Labor-Memorial Pkwy. Treatment Plant Labor-Security FTTP Labor-Facilities-FTTP Labor - Facilities Worker - TMTP Labor - Facilities Worker - MPTP Labor Maint FTTP Labor Maint TMTP Labor - Instrumentation Labor - Maint MPTP	0.00 632,354.85 230,019.68 433,852.62 130,087.54 20,067.09 190.87 208.91 423.92 299,753.16 55,564.53 303,119.57 172,813.23	$\begin{array}{r} 4,214.15\\ 590,055.73\\ 211,312.77\\ 406,507.08\\ 225,656.92\\ 18,873.67\\ 0.00\\ 0.00\\ 0.00\\ 254,042.81\\ 64,123.32\\ 260,484.42\\ 56,949.54\end{array}$	4,214.15 (42,299.12) (18,706.91) (27,345.54) 95,569.38 (1,193.42) (190.87) (208.91) (423.92) (45,710.35) 8,558.79 (42,635.15) (115,863.69)
· · ·	601-3100-001 601-3100-002 601-3100-003 601-3102-001 601-3103-001 601-3103-002 601-3103-002 601-4100-001 601-4100-002 601-4100-029 601-4400-001	Source of Supply General Labor Ops FTTP Labor - TMTP Labor - Laboratory Labor-Memorial Pkwy. Treatment Plant Labor-Security FTTP Labor-Facilities-FTTP Labor - Facilities Worker - TMTP Labor - Facilities Worker - MPTP Labor Maint FTTP Labor Maint FTTP Labor Maint FTTP Labor - Instrumentation Labor - Maint MPTP Sick Leave- Maint. FTTP	0.00 632,354.85 230,019.68 433,852.62 130,087.54 20,067.09 190.87 208.91 423.92 299,753.16 55,564.53 303,119.57 172,813.23 0.00	4,214.15 590,055.73 211,312.77 406,507.08 225,656.92 18,873.67 0.00 0.00 254,042.81 64,123.32 260,484.42 56,949.54 (4,088.20)	4,214.15 (42,299.12) (18,706.91) (27,345.54) 95,569.38 (1,193.42) (190.87) (208.91) (423.92) (45,710.35) 8,558.79 (42,635.15) (115,863.69) (4,088.20)
) - - - - -	601-3100-001 601-3100-002 601-3100-029 601-3102-001 601-3103-001 601-3103-002 601-3103-029 601-4100-002 601-4100-002 601-4100-029 601-4100-029 601-4400-001 601-5101-030	Source of Supply General Labor Ops FTTP Labor - TMTP Labor - Laboratory Labor-Memorial Pkwy. Treatment Plant Labor-Security FTTP Labor-Facilities-FTTP Labor - Facilities Worker - TMTP Labor - Facilities Worker - MPTP Labor Maint FTTP Labor Maint FTTP Labor - Instrumentation Labor - Maint MPTP Sick Leave- Maint- FTTP Operations Labor - Engineering	0.00 632,354.85 230,019.68 433,852.62 130,087.54 20,067.09 190.87 208.91 423.92 299,753.16 55,564.53 303,119.57 172,813.23 0.00 478,863.13	$\begin{array}{c} 4,214.15\\ 590,055.73\\ 211,312.77\\ 406,507.08\\ 225,656.92\\ 18,873.67\\ 0.00\\ 0.00\\ 254,042.81\\ 64,123.32\\ 260,484.42\\ 56,949.54\\ (4,088.20)\\ 402,010.68\end{array}$	4,214.15 (42,299.12) (18,706.91) (27,345.54) 95,569.38 (1,193.42) (190.87) (208.91) (423.92) (45,710.35) 8,558.79 (42,635.15) (115,863.69) (4,088.20) (76,852.45)
· · ·	601-3100-001 601-3100-002 601-3100-029 601-3102-001 601-3103-001 601-3103-002 601-3103-029 601-4100-002 601-4100-002 601-4100-020 601-4100-029 601-4100-029 601-4400-001 601-5101-030	Source of Supply General Labor Ops FTTP Labor - TMTP Labor - Laboratory Labor-Memorial Pkwy. Treatment Plant Labor-Security FTTP Labor-Facilities FTTP Labor-Facilities Worker - TMTP Labor - Facilities Worker - MPTP Labor Maint FTTP Labor Maint TMTP Labor Maint TMTP Labor - Instrumentation Labor - Instrumentation Labor - Maint MPTP Sick Leave- Maint- FTTP Operations Labor - Engineering Operations Labor - Distribution	0.00 632,354.85 230,019.68 433,852.62 130,087.54 20,067.09 190.87 208.91 423.92 299,753.16 55,564.53 303,119.57 172,813.23 0.00 478,863.13 3,864.33	$\begin{array}{c} 4,214.15\\ 590,055.73\\ 211,312.77\\ 406,507.08\\ 225,656.92\\ 18,873.67\\ 0.00\\ 0.00\\ 0.00\\ 254,042.81\\ 64,123.32\\ 260,484.42\\ 56,949.54\\ (4,088.20)\\ 402,010.68\\ 31,892.49\end{array}$	4,214.15 (42,299.12) (18,706.91) (27,345.54) 95,569.38 (1,193.42) (190.87) (208.91) (423.92) (45,710.35) 8,558.79 (42,635.15) (115,863.69) (4,088.20) (76,852.45) 28,028.16
· · ·	601-3100-001 601-3100-002 601-3100-029 601-3102-001 601-3103-001 601-3103-002 601-3103-002 601-4100-001 601-4100-002 601-4100-029 601-4100-029 601-4100-029 601-4400-001 601-5101-030 601-5101-033	Source of Supply General Labor Ops FTTP Labor - TMTP Labor - Laboratory Labor-Memorial Pkwy. Treatment Plant Labor-Security FTTP Labor-Facilities FTTP Labor-Facilities Worker - TMTP Labor - Facilities Worker - MPTP Labor Maint FTTP Labor Maint TMTP Labor Maint TMTP Sick Leave- Maint-FTTP Operations Labor - Engineering Operations Labor - Distribution Labor - Flushing	0.00 632,354.85 230,019.68 433,852.62 130,087.54 20,067.09 190.87 208.91 423.92 299,753.16 55,564.53 303,119.57 172,813.23 0.00 478,863.13 3,864.33 66,968.16	$\begin{array}{c} 4,214.15\\ 550,055.73\\ 211,312.77\\ 406,507.08\\ 225,656.92\\ 18,873.67\\ 0.00\\ 0.00\\ 0.00\\ 254,042.81\\ 64,123.32\\ 260,484.42\\ 56,949.54\\ (4,088.20)\\ 402,010.68\\ 31,892.49\\ 68,810.11\end{array}$	4,214.15 (42,299.12) (18,706.91) (27,345.54) 95,569.38 (1,193.42) (190.87) (208.91) (423.92) (45,710.35) 8,558.79 (42,635.15) (115,863.69) (4,088.20) (76,852.45) 28,028.16 1,841.95
· · · ·	601-3100-001 601-3100-002 601-3100-029 601-3102-001 601-3103-001 601-3103-002 601-3103-029 601-4100-002 601-4100-002 601-4100-020 601-4100-029 601-4100-029 601-4400-001 601-5101-030	Source of Supply General Labor Ops FTTP Labor - TMTP Labor - Laboratory Labor-Memorial Pkwy. Treatment Plant Labor-Security FTTP Labor-Facilities Worker - TMTP Labor-Facilities Worker - MPTP Labor Maint FTTP Labor Maint FTTP Labor Maint TMTP Labor - Instrumentation Labor - Instrumentation Labor - Maint MPTP Sick Leave- Maint- FTTP Operations Labor - Distribution Labor - Flushing Clerk Labor - Engineering	0.00 632,354.85 230,019.68 433,852.62 130,087.54 20,067.09 190.87 208.91 423.92 299,753.16 55,564.53 303,119.57 172,813.23 0.00 478,863.13 3,864.33 66,968.16 81,590.58	$\begin{array}{c} 4,214.15\\ 590,055.73\\ 211,312.77\\ 406,507.08\\ 225,656.92\\ 18,873.67\\ 0.00\\ 0.00\\ 0.00\\ 254,042.81\\ 64,123.32\\ 260,484.42\\ 56,949.54\\ (4,088.20)\\ 402,010.68\\ 31,892.49\end{array}$	4,214.15 (42,299.12) (18,706.91) (27,345.54) 95,569.38 (1,193.42) (190.87) (208.91) (423.92) (45,710.35) 8,558.79 (42,635.15) (115,863.69) (4,088.20) (76,852.45) 28,028.16 1,841.95 1,179.61
· • • •	601-3100-001 601-3100-002 601-3100-029 601-3102-001 601-3103-001 601-3103-002 601-3103-002 601-4100-001 601-4100-002 601-4100-029 601-4100-029 601-4100-029 601-4400-001 601-5101-030 601-5101-033	Source of Supply General Labor Ops FTTP Labor - TMTP Labor - Laboratory Labor-Memorial Pkwy. Treatment Plant Labor-Security FTTP Labor-Facilities FTTP Labor-Facilities Worker - TMTP Labor - Facilities Worker - MPTP Labor Maint FTTP Labor Maint TMTP Labor Maint TMTP Sick Leave- Maint-FTTP Operations Labor - Engineering Operations Labor - Distribution Labor - Flushing	0.00 632,354.85 230,019.68 433,852.62 130,087.54 20,067.09 190.87 208.91 423.92 299,753.16 55,564.53 303,119.57 172,813.23 0.00 478,863.13 3,864.33 66,968.16	$\begin{array}{c} 4,214.15\\ 550,055.73\\ 211,312.77\\ 406,507.08\\ 225,656.92\\ 18,873.67\\ 0.00\\ 0.00\\ 0.00\\ 254,042.81\\ 64,123.32\\ 260,484.42\\ 56,949.54\\ (4,088.20)\\ 402,010.68\\ 31,892.49\\ 68,810.11\end{array}$	4,214.15 (42,299.12) (18,706.91) (27,345.54) 95,569.38 (1,193.42) (190.87) (208.91) (423.92) (45,710.35) 8,558.79 (42,635.15) (115,863.69) (4,088.20) (76,852.45) 28,028.16 1,841.95
· · ·	601-3100-001 601-3100-002 601-3100-029 601-3102-001 601-3103-001 601-3103-002 601-3103-002 601-4100-001 601-4100-002 601-4100-029 601-4100-029 601-4100-029 601-400-001 601-5101-030 601-5101-033 601-5102-030	Source of Supply General Labor Ops FTTP Labor - TMTP Labor - Laboratory Labor-Memorial Pkwy. Treatment Plant Labor-Security FTTP Labor-Facilities Worker - TMTP Labor-Facilities Worker - MPTP Labor Maint FTTP Labor Maint FTTP Labor Maint TMTP Labor - Instrumentation Labor - Instrumentation Labor - Maint MPTP Sick Leave- Maint- FTTP Operations Labor - Distribution Labor - Flushing Clerk Labor - Engineering	0.00 632,354.85 230,019.68 433,852.62 130,087.54 20,067.09 190.87 208.91 423.92 299,753.16 55,564.53 303,119.57 172,813.23 0.00 478,863.13 3,864.33 66,968.16 81,590.58	$\begin{array}{c} 4,214.15\\ 590,055.73\\ 211,312.77\\ 406,507.08\\ 225,656.92\\ 18,873.67\\ 0.00\\ 0.00\\ 0.00\\ 254,042.81\\ 64,123.32\\ 260,484.42\\ 56,949.54\\ (4,088.20)\\ 402,010.68\\ 31,892.49\\ 68,810.11\\ 82,770.19\end{array}$	4,214.15 (42,299.12) (18,706.91) (27,345.54) 95,569.38 (1,193.42) (190.87) (208.91) (423.92) (45,710.35) 8,558.79 (42,635.15) (115,863.69) (4,088.20) (76,852.45) 28,028.16 1,841.95 1,179.61
· · · ·	601-3100-001 601-3100-002 601-3100-029 601-3102-001 601-3103-001 601-3103-002 601-3103-002 601-4100-001 601-4100-002 601-4100-029 601-4100-029 601-4100-029 601-5101-030 601-5101-033 601-5102-030	Source of Supply General Labor Ops FTTP Labor - TMTP Labor - Laboratory Labor-Memorial Pkwy. Treatment Plant Labor-Security FTTP Labor-Facilities Worker - TMTP Labor-Facilities Worker - MPTP Labor Maint FTTP Labor Maint FTTP Labor Maint TMTP Labor - Instrumentation Labor - Instrumentation Labor - Maint MPTP Sick Leave- Maint- FTTP Operations Labor - Engineering Operations Labor - Distribution Labor - Flushing Clerk Labor - Engineering Clerk Labor - Distribution	0.00 632,354.85 230,019.68 433,852.62 130,087.54 20,067.09 190.87 208.91 423.92 299,753.16 55,564.53 303,119.57 172,813.23 0.00 478,863.13 3,864.33 66,968.16 81,590.58 34,169.36	$\begin{array}{c} 4,214.15\\ 590,055.73\\ 211,312.77\\ 406,507.08\\ 225,656.92\\ 18,873.67\\ 0.00\\ 0.00\\ 254,042.81\\ 64,123.32\\ 260,484.42\\ 56,949.54\\ (4,088.20)\\ 402,010.68\\ 31,892.49\\ 68,810.11\\ 82,770.19\\ 41,092.73\end{array}$	$\begin{array}{c} 4,214.15\\ (42,299.12)\\ (18,706.91)\\ (27,345.54)\\ 95,569.38\\ (1,193.42)\\ (190.87)\\ (208.91)\\ (423.92)\\ (45,710.35)\\ 8,558.79\\ (42,635.15)\\ (115,863.69)\\ (4,088.20)\\ (76,852.45)\\ 28,028.16\\ 1,841.95\\ 1,179.61\\ 6,923.37\end{array}$
)	601-3100-001 601-3100-002 601-3100-003 601-3102-001 601-3103-001 601-3103-002 601-3103-002 601-3103-029 601-4100-001 601-4100-002 601-4100-029 601-4100-029 601-4100-029 601-4100-029 601-5101-031 601-5101-033 601-5102-030 601-5102-031 601-5103-030	Source of Supply General Labor Ops FTTP Labor - TMTP Labor - Laboratory Labor-Memorial Pkwy. Treatment Plant Labor-Security FTTP Labor-Facilities Worker - TMTP Labor - Facilities Worker - MPTP Labor - Facilities Worker - MPTP Labor Maint FTTP Labor Maint TMTP Labor Maint TMTP Labor - Instrumentation Labor - Maint MPTP Sick Leave- Maint- FTTP Operations Labor - Engineering Operations Labor - Distribution Labor - Flushing Clerk Labor - Distribution Engineering Supervisor	$\begin{array}{c} 0.00\\ 632,354.85\\ 230,019.68\\ 433,852.62\\ 130,087.54\\ 20,067.09\\ 190.87\\ 208.91\\ 423.92\\ 299,753.16\\ 55,564.53\\ 303,119.57\\ 172,813.23\\ 0.00\\ 478,863.13\\ 3,864.33\\ 66,968.16\\ 81,590.58\\ 34,169.36\\ 238,971.75\\ \end{array}$	$\begin{array}{c} 4,214.15\\ 590,055.73\\ 211,312.77\\ 406,507.08\\ 225,656.92\\ 18,873.67\\ 0.00\\ 0.00\\ 0.00\\ 254,042.81\\ 64,123.32\\ 260,484.42\\ 56,949.54\\ (4,088.20)\\ 402,010.68\\ 31,892.49\\ 68,810.11\\ 82,770.19\\ 41,092.73\\ 332,636.99\end{array}$	$\begin{array}{c} 4,214.15\\ (42,299.12)\\ (18,706.91)\\ (27,345.54)\\ 95,569.38\\ (1,193.42)\\ (190.87)\\ (208.91)\\ (423.92)\\ (45,710.35)\\ 8,558.79\\ (42,635.15)\\ (115,863.69)\\ (4,088.20)\\ (76,852.45)\\ 28,028.16\\ 1,841.95\\ 1,179.61\\ 6,923.37\\ 93,665.24\\ 29,710.28\end{array}$
	601-3100-001 601-3100-002 601-3100-003 601-3102-001 601-3102-001 601-3103-002 601-3103-002 601-3103-002 601-4100-002 601-4100-002 601-4100-029 601-4100-029 601-4100-029 601-5101-030 601-5101-033 601-5102-030 601-5102-031 601-5103-030 601-6100-025 601-6101-031	Source of Supply General Labor Ops FTTP Labor - TMTP Labor - Laboratory Labor-Memorial Pkwy. Treatment Plant Labor-Security FTTP Labor-Facilities Worker - TMTP Labor - Facilities Worker - MPTP Labor - Facilities Worker - MPTP Labor Maint FTTP Labor Maint TMTP Labor Maint TMTP Labor - Instrumentation Labor - Maint MPTP Sick Leave- Maint- FTTP Operations Labor - Engineering Operations Labor - Engineering Operations Labor - Distribution Labor - Flushing Clerk Labor - Engineering Clerk Labor - Distribution Engineering Supervisor Labor - General Dist. Labor - Vehicle Maint.	$\begin{array}{c} 0.00\\ 632,354.85\\ 230,019.68\\ 433,852.62\\ 130,087.54\\ 20,067.09\\ 190.87\\ 208.91\\ 423.92\\ 299,753.16\\ 55,564.53\\ 303,119.57\\ 172,813.23\\ 0.00\\ 478,863.13\\ 3,864.33\\ 66,968.16\\ 81,590.58\\ 34,169.36\\ 238,971.75\\ 454,635.27\\ 72,896.69\end{array}$	$\begin{array}{c} 4,214.15\\ 590,055.73\\ 211,312.77\\ 406,507.08\\ 225,656.92\\ 18,873.67\\ 0.00\\ 0.00\\ 0.00\\ 254,042.81\\ 64,123.32\\ 260,484.42\\ 56,949.54\\ (4,088.20)\\ 402,010.68\\ 31,892.49\\ 68,810.11\\ 82,770.19\\ 41,092.73\\ 332,636.99\\ 484,345.55\\ 65,778.08\end{array}$	$\begin{array}{c} 4,214.15\\ (42,299.12)\\ (18,706.91)\\ (27,345.54)\\ 95,569.38\\ (1,193.42)\\ (190.87)\\ (208.91)\\ (423.92)\\ (45,710.35)\\ 8,558.79\\ (42,635.15)\\ (115,863.69)\\ (4,088.20)\\ (76,852.45)\\ 28,028.16\\ 1,841.95\\ 1,179.61\\ 6,923.37\\ 93,665.24\\ 29,710.28\\ (7,118.61)\end{array}$
· · · ·	601-3100-001 601-3100-002 601-3100-003 601-3102-001 601-3103-001 601-3103-002 601-3103-002 601-4100-001 601-4100-002 601-4100-029 601-4100-029 601-4100-029 601-4100-029 601-5101-030 601-5101-033 601-5102-030 601-5102-031 601-5103-030 601-6100-025 601-6101-031 601-6104-031	Source of Supply General Labor Ops FTTP Labor - TMTP Labor - Laboratory Labor-Memorial Pkwy. Treatment Plant Labor-Security FTTP Labor-Facilities-FTTP Labor-Facilities Worker - TMTP Labor - Facilities Worker - MPTP Labor Maint FTTP Labor Maint FTTP Labor Maint TMTP Labor Maint TMTP Labor - Instrumentation Labor - Instrumentation Labor - Maint MPTP Sick Leave- Maint- FTTP Operations Labor - Engineering Operations Labor - Distribution Labor - Flushing Clerk Labor - Distribution Engineering Supervisor Labor - General Dist. Labor - Vehicle Maint. Dist. Labor - Maint. Supervision	0.00 632,354.85 230,019.68 433,852.62 130,087.54 20,067.09 190.87 208.91 423.92 299,753.16 55,564.53 303,119.57 172,813.23 0.00 478,863.13 3,864.33 66,968.16 81,590.58 34,169.36 238,971.75 454,635.27 72,896.69 241,079.52	$\begin{array}{c} 4,214.15\\ 550,055.73\\ 211,312.77\\ 406,507.08\\ 225,656.92\\ 18,873.67\\ 0.00\\ 0.00\\ 0.00\\ 254,042.81\\ 64,123.32\\ 260,484.42\\ 56,949.54\\ (4,088.20)\\ 402,010.68\\ 31,892.49\\ 68,810.11\\ 82,770.19\\ 41,092.73\\ 332,636.99\\ 484,345.55\\ 65,778.08\\ 242,325.75\\ \end{array}$	$\begin{array}{c} 4,214.15\\ (42,299.12)\\ (18,706.91)\\ (27,345.54)\\ 95,569.38\\ (1,193.42)\\ (190.87)\\ (208.91)\\ (423.92)\\ (45,710.35)\\ 8,558.79\\ (42,635.15)\\ (115,863.69)\\ (4,088.20)\\ (76,852.45)\\ 28,028.16\\ 1,841.95\\ 1,179.61\\ 6,923.37\\ 93,665.24\\ 29,710.28\\ (7,118.61)\\ 1,246.23\end{array}$
· • • • •	601-3100-001 601-3100-002 601-3100-003 601-3102-001 601-3103-001 601-3103-002 601-3103-002 601-3103-002 601-4100-002 601-4100-002 601-4100-029 601-4100-029 601-4100-029 601-5101-030 601-5101-031 601-5102-031 601-5102-031 601-6100-025 601-6101-031 601-6104-031 601-6106-031	Source of Supply General Labor Ops FTTP Labor - TMTP Labor - Laboratory Labor-Memorial Pkwy. Treatment Plant Labor-Security FTTP Labor-Facilities Worker - TMTP Labor - Facilities Worker - MPTP Labor - Facilities Worker - MPTP Labor Maint FTTP Labor Maint TMTP Labor Maint TMTP Sick Leave- Maint FTTP Operations Labor - Engineering Operations Labor - Distribution Labor - Flushing Clerk Labor - Engineering Clerk Labor - Engineering Clerk Labor - Distribution Engineering Supervisor Labor - General Dist. Labor - Vehicle Maint. Dist. Labor - Maint. Supervision Dist. Labor - Maint. Of Mains	0.00 632,354.85 230,019.68 433,852.62 130,087.54 20,067.09 190.87 208.91 423.92 299,753.16 55,564.53 303,119.57 172,813.23 0.00 478,863.13 3,864.33 66,968.16 81,590.58 34,169.36 238,971.75 454,635.27 72,896.69 241,079.52 1,345,117.24	$\begin{array}{c} 4,214.15\\ 590,055.73\\ 211,312.77\\ 406,507.08\\ 225,656.92\\ 18,873.67\\ 0.00\\ 0.00\\ 0.00\\ 254,042.81\\ 64,123.32\\ 260,484.42\\ 56,949.54\\ (4,088.20)\\ 402,010.68\\ 31,892.49\\ 68,810.11\\ 82,770.19\\ 41,092.73\\ 332,636.99\\ 484,345.55\\ 65,778.08\\ 242,325.75\\ 1,260,931.61\\ \end{array}$	$\begin{array}{c} 4,214.15\\ (42,299.12)\\ (18,706.91)\\ (27,345.54)\\ 95,569.38\\ (1,193.42)\\ (190.87)\\ (208.91)\\ (423.92)\\ (45,710.35)\\ 8,558.79\\ (42,635.15)\\ (115,863.69)\\ (4,088.20)\\ (76,852.45)\\ 28,028.16\\ 1,841.95\\ 1,179.61\\ 6,923.37\\ 93,665.24\\ 29,710.28\\ (7,118.61)\\ 1,246.23\\ (84,185.63)\\ \end{array}$
· · · ·	601-3100-001 601-3100-002 601-3100-003 601-3102-001 601-3103-001 601-3103-002 601-3103-002 601-4100-002 601-4100-002 601-4100-002 601-4100-029 601-4100-029 601-4100-029 601-5101-030 601-5101-031 601-5102-031 601-6100-025 601-6101-031 601-6106-031 601-6107-031	Source of Supply General Labor Ops FTTP Labor - TMTP Labor - Laboratory Labor-Memorial Pkwy. Treatment Plant Labor-Security FTTP Labor-Facilities Worker - TMTP Labor - Facilities Worker - MPTP Labor - Facilities Worker - MPTP Labor Maint FTTP Labor Maint TMTP Labor Maint TMTP Sick Leave- Maint FTTP Operations Labor - Engineering Operations Labor - Distribution Labor - Flushing Clerk Labor - Engineering Clerk Labor - Distribution Engineering Supervisor Labor - General Dist. Labor - Vehicle Maint. Dist. Labor - Maint. Supervision Dist. Labor - Maint. Of Mains Dist. Labor - Maint. Of Services	0.00 632,354.85 230,019.68 433,852.62 130,087.54 20,067.09 190.87 208.91 423.92 299,753.16 55,564.53 303,119.57 172,813.23 0.00 478,863.13 3,864.33 66,968.16 81,590.58 34,169.36 238,971.75 454,635.27 72,896.69 241,079.52 1,345,117.24 232,612.20	$\begin{array}{c} 4,214.15\\ 590,055.73\\ 211,312.77\\ 406,507.08\\ 225,656.92\\ 18,873.67\\ 0.00\\ 0.00\\ 254,042.81\\ 64,123.32\\ 260,484.42\\ 56,949.54\\ (4,088.20)\\ 402,010.68\\ 31,892.49\\ 68,810.11\\ 82,770.19\\ 41,092.73\\ 332,636.99\\ 484,345.55\\ 65,778.08\\ 242,325.75\\ 1,260,931.61\\ 186,360.51\\ \end{array}$	$\begin{array}{c} 4,214.15\\ (42,299.12)\\ (18,706.91)\\ (27,345.54)\\ 95,569.38\\ (1,193.42)\\ (190.87)\\ (208.91)\\ (423.92)\\ (45,710.35)\\ 8,558.79\\ (42,635.15)\\ (115,863.69)\\ (4,088.20)\\ (76,852.45)\\ 28,028.16\\ 1,841.95\\ 1,179.61\\ 6,923.37\\ 93,665.24\\ 29,710.28\\ (7,118.61)\\ 1,246.23\\ (84,185.63)\\ (46,251.69)\\ \end{array}$
· · · ·	$\begin{array}{c} 601-3100-001\\ 601-3100-002\\ 601-3100-003\\ 601-3102-001\\ 601-3103-001\\ 601-3103-002\\ 601-3103-002\\ 601-3103-002\\ 601-4100-001\\ 601-4100-002\\ 601-4100-020\\ 601-4100-020\\ 601-4100-020\\ 601-5101-033\\ 601-5101-033\\ 601-5101-033\\ 601-5102-030\\ 601-5102-030\\ 601-5102-031\\ 601-6100-025\\ 601-6100-031\\ 601-6107-031\\ 601-6107-031\\ 601-6109-031\\ \end{array}$	Source of Supply General Labor Ops FTTP Labor - TMTP Labor - Laboratory Labor-Memorial Pkwy. Treatment Plant Labor-Security FTTP Labor-Facilities Worker - TMTP Labor-Facilities Worker - MPTP Labor Facilities Worker - MPTP Labor Maint FTTP Labor Maint TMTP Labor Maint TMTP Sick Leave- Maint- FTTP Operations Labor - Engineering Operations Labor - Distribution Labor - Flushing Clerk Labor - Engineering Clerk Labor - Distribution Engineering Supervisor Labor - General Dist. Labor - Vehicle Maint. Dist. Labor - Maint. Of Mains Dist. Labor - Maint. Of Services Dist. Labor - Maint. Of Hydrants	$\begin{array}{c} 0.00\\ 632,354.85\\ 230,019.68\\ 433,852.62\\ 130,087.54\\ 20,067.09\\ 190.87\\ 208.91\\ 423.92\\ 299,753.16\\ 55,564.53\\ 303,119.57\\ 172,813.23\\ 0.00\\ 478,863.13\\ 3,864.33\\ 66,968.16\\ 81,590.58\\ 34,169.36\\ 238,971.75\\ 454,635.27\\ 72,896.69\\ 241,079.52\\ 1,345,117.24\\ 232,612.20\\ 85,810.00\\ \end{array}$	$\begin{array}{c} 4,214.15\\ 590,055.73\\ 211,312.77\\ 406,507.08\\ 225,656.92\\ 18,873.67\\ 0.00\\ 0.00\\ 254,042.81\\ 64,123.32\\ 260,484.42\\ 56,949.54\\ (4,088.20)\\ 402,010.68\\ 31,892.49\\ 68,810.11\\ 82,770.19\\ 41,092.73\\ 332,636.99\\ 484,345.55\\ 65,778.08\\ 242,325.75\\ 1,260,931.61\\ 186,360.51\\ 74,651.44\end{array}$	$\begin{array}{c} 4,214.15\\ (42,299.12)\\ (18,706.91)\\ (27,345.54)\\ 95,569.38\\ (1,193.42)\\ (190.87)\\ (208.91)\\ (423.92)\\ (45,710.35)\\ 8,558.79\\ (42,635.15)\\ (15,863.69)\\ (4,088.20)\\ (76,852.45)\\ 28,028.16\\ 1,841.95\\ 1,179.61\\ 6,923.37\\ 93,665.24\\ 29,710.28\\ (7,118.61)\\ 1,246.23\\ (84,185.63)\\ (46,251.69)\\ (11,158.56)\\ \end{array}$
· · · ·	601-3100-001 601-3100-002 601-3100-029 601-3102-001 601-3103-001 601-3103-002 601-3103-002 601-3103-029 601-4100-002 601-4100-002 601-4100-029 601-4100-029 601-4100-029 601-5101-030 601-5101-033 601-5102-030 601-5102-031 601-6104-031 601-6107-031 601-6109-031 601-6109-031 601-7101-050	Source of Supply General Labor Ops FTTP Labor - TMTP Labor - Laboratory Labor-Memorial Pkwy. Treatment Plant Labor-Security FTTP Labor-Facilities Worker - TMTP Labor-Facilities Worker - MPTP Labor - Facilities Worker - MPTP Labor Maint FTTP Labor Maint TMTP Labor Maint TMTP Sick Leave- Maint-FTTP Operations Labor - Engineering Operations Labor - Distribution Labor - Flushing Clerk Labor - Engineering Clerk Labor - Distribution Engineering Supervisor Labor - General Dist. Labor - Vehicle Maint. Dist. Labor - Maint. Of Services Dist. Labor - Maint. Of Services Dist. Labor - Maint. Of Hydrants Meter Readers Labor	$\begin{array}{c} 0.00\\ 632,354.85\\ 230,019.68\\ 433,852.62\\ 130,087.54\\ 20,067.09\\ 190.87\\ 208.91\\ 423.92\\ 299,753.16\\ 55,564.53\\ 303,119.57\\ 172,813.23\\ 0.00\\ 478,863.13\\ 3,864.33\\ 66,968.16\\ 81,590.58\\ 34,169.36\\ 238,971.75\\ 454,635.27\\ 72,896.69\\ 241,079.52\\ 1,345,117.24\\ 232,612.20\\ 85,810.00\\ 40,519.24\\ \end{array}$	$\begin{array}{c} 4,214.15\\ 590,055.73\\ 211,312.77\\ 406,507.08\\ 225,656.92\\ 18,873.67\\ 0.00\\ 0.00\\ 254,042.81\\ 64,123.32\\ 260,484.42\\ 56,949.54\\ (4,088.20)\\ 402,010.68\\ 31,892.49\\ 68,810.11\\ 82,770.19\\ 41,092.73\\ 332,636.99\\ 484,345.55\\ 65,778.08\\ 242,325.75\\ 1,260,931.61\\ 196,360.51\\ 74,651.44\\ 88,445.54\end{array}$	$\begin{array}{c} 4,214.15\\ (42,299.12)\\ (18,706.91)\\ (27,345.54)\\ 95,569.38\\ (1,193.42)\\ (190.87)\\ (208.91)\\ (423.92)\\ (45,710.35)\\ 8,558.79\\ (42,635.15)\\ (115,863.69)\\ (4,088.20)\\ (76,852.45)\\ 28,028.16\\ 1,841.95\\ 1,179.61\\ 6,923.37\\ 93,665.24\\ 29,710.28\\ (7,118.61)\\ 1,246.23\\ (84,185.63)\\ (46,251.69)\\ (11,158.56)\\ 47,926.30\\ \end{array}$
· · ·	$\begin{array}{c} 601-3100-001\\ 601-3100-002\\ 601-3100-003\\ 601-3102-001\\ 601-3103-001\\ 601-3103-001\\ 601-3103-002\\ 601-3103-029\\ 601-4100-001\\ 601-4100-002\\ 601-4100-020\\ 601-4100-029\\ 601-4100-029\\ 601-5101-030\\ 601-5101-030\\ 601-5101-031\\ 601-5102-030\\ 601-5102-030\\ 601-6100-025\\ 601-6101-031\\ 601-6104-031\\ 601-6104-031\\ 601-6109-031\\ 601-6109-031\\ 601-7101-050\\ 601-7101-051\\ \end{array}$	Source of Supply General Labor Ops FTTP Labor - TMTP Labor - Laboratory Labor-Memorial Pkwy. Treatment Plant Labor-Security FTTP Labor-Facilities Worker - TMTP Labor-Facilities Worker - MPTP Labor - Facilities Worker - MPTP Labor Maint FTTP Labor Maint TMTP Labor or Instrumentation Labor - Instrumentation Labor - Instrumentation Labor - Maint MPTP Sick Leave- Maint- FTTP Operations Labor - Engineering Operations Labor - Distribution Labor - Flushing Clerk Labor - Engineering Clerk Labor - Distribution Engineering Supervisor Labor - General Dist. Labor - Vehicle Maint. Dist. Labor - Maint. Of Mains Dist. Labor - Maint. Of Services Dist. Labor - Maint. Of Hydrants Meter Readers Labor	$\begin{array}{c} 0.00\\ 632,354.85\\ 230,019.68\\ 433,852.62\\ 130,087.54\\ 20,067.09\\ 190.87\\ 208.91\\ 423.92\\ 299,753.16\\ 55,564.53\\ 303,119.57\\ 172,813.23\\ 0.00\\ 478,863.13\\ 3,864.33\\ 3,864$	$\begin{array}{c} 4,214.15\\ 590,055.73\\ 211,312.77\\ 406,507.08\\ 225,656.92\\ 18,873.67\\ 0.00\\ 0.00\\ 254,042.81\\ 64,123.32\\ 260,484.42\\ 56,949.54\\ (4,088.20)\\ 402,010.68\\ 31,892.49\\ 68,810.11\\ 82,770.19\\ 41,092.73\\ 332,636.99\\ 484,345.55\\ 65,778.08\\ 242,325.75\\ 1,260,931.61\\ 186,360.51\\ 74,651.44\\ 88,445.54\\ 542,246.61\end{array}$	$\begin{array}{c} 4,214.15\\ (42,299.12)\\ (18,706.91)\\ (27,345.54)\\ 95,569.38\\ (1,193.42)\\ (190.87)\\ (208.91)\\ (423.92)\\ (45,710.35)\\ 8,558.79\\ (42,635.15)\\ (115,863.69)\\ (4,088.20)\\ (76,852.45)\\ 28,028.16\\ 1,841.95\\ 1,179.61\\ 6,923.37\\ 93,665.24\\ 29,710.28\\ (7,118.61)\\ 1,246.23\\ (84,185.63)\\ (46,251.69)\\ (11,158.56)\\ 47,926.30\\ (8,391.85)\\ \end{array}$
· · · ·	601-3100-001 601-3100-002 601-3100-003 601-3102-001 601-3103-001 601-3103-001 601-3103-002 601-3103-029 601-4100-002 601-4100-002 601-4100-029 601-4100-029 601-4100-029 601-5101-031 601-5101-031 601-5102-030 601-5102-031 601-5102-031 601-6100-025 601-6107-031 601-6109-031 601-7101-050 601-7101-052	Source of Supply General Labor Ops FTTP Labor - TMTP Labor - Laboratory Labor-Memorial Pkwy. Treatment Plant Labor-Security FTTP Labor-Facilities Worker - TMTP Labor - Facilities Worker - MPTP Labor - Facilities Worker - MPTP Labor Maint FTTP Labor Maint TMTP Labor - Instrumentation Labor - Maint MPTP Sick Leave- Maint- FTTP Operations Labor - Engineering Operations Labor - Distribution Labor - Flushing Clerk Labor - Distribution Engineering Supervisor Labor - General Dist. Labor - Vehicle Maint. Dist. Labor - Maint. Of Mains Dist. Labor - Maint. Of Services Dist. Labor - Maint. Of Hydrants Meter Readers Labor Field Service Labor	$\begin{array}{c} 0.00\\ 632,354.85\\ 230,019.68\\ 433,852.62\\ 130,087.54\\ 20,067.09\\ 190.87\\ 208.91\\ 423.92\\ 299,753.16\\ 55,564.53\\ 303,119.57\\ 172,813.23\\ 0.00\\ 478,863.13\\ 3,864.33\\ 66,968.16\\ 81,590.58\\ 34,169.36\\ 238,971.75\\ 454,635.27\\ 72,896.69\\ 241,079.52\\ 1,345,117.24\\ 232,612.20\\ 85,810.00\\ 40,519.24\\ 550,638.46\\ 630,260.11\\ \end{array}$	$\begin{array}{c} 4,214.15\\ 590,055.73\\ 211,312.77\\ 406,507.08\\ 225,656.92\\ 18,873.67\\ 0.00\\ 0.00\\ 254,042.81\\ 64,123.32\\ 260,484.42\\ 56,949.54\\ (4,088.20)\\ 402,010.68\\ 31,892.49\\ 68,810.11\\ 82,770.19\\ 41,092.73\\ 332,636.99\\ 484,345.55\\ 65,778.08\\ 242,325.75\\ 1,260,931.61\\ 186,360.51\\ 74,651.44\\ 88,445.54\\ 542,246.61\\ 548,918.77\end{array}$	$\begin{array}{c} 4,214.15\\ (42,299.12)\\ (18,706.91)\\ (27,345.54)\\ 95,569.38\\ (1,193.42)\\ (190.87)\\ (208.91)\\ (423.92)\\ (45,710.35)\\ 8,558.79\\ (42,635.15)\\ (115,863.69)\\ (4,088.20)\\ (76,852.45)\\ 28,028.16\\ 1,841.95\\ 1,179.61\\ 6,923.37\\ 93,665.24\\ 29,710.28\\ (7,118.61)\\ 1,246.23\\ (84,185.63)\\ (46,251.69)\\ (11,158.66)\\ 47,926.30\\ (8,391.85)\\ (81,341.34)\\ \end{array}$
	601-3100-001 601-3100-002 601-3100-003 601-3102-001 601-3103-001 601-3103-002 601-3103-002 601-3103-002 601-4100-002 601-4100-002 601-4100-029 601-4100-029 601-4100-029 601-4100-029 601-5101-030 601-5101-030 601-5102-030 601-5102-030 601-5102-030 601-5103-030 601-5103-030 601-6100-025 601-6101-031 601-6106-031 601-6109-031 601-7101-050 601-7101-052 601-7101-055	Source of Supply General Labor Ops FTTP Labor - TMTP Labor - Laboratory Labor-Memorial Pkwy. Treatment Plant Labor-Security FTTP Labor-Facilities-FTTP Labor-Facilities Worker - TMTP Labor - Facilities Worker - MPTP Labor - Facilities Worker - MPTP Labor Maint FTTP Labor Maint TMTP Labor Maint TMTP Sick Leave- Maint-FTTP Operations Labor - Engineering Operations Labor - Distribution Labor - Flushing Clerk Labor - Engineering Clerk Labor - Engineering Clerk Labor - Distribution Engineering Supervisor Labor - General Dist. Labor - Wehicle Maint. Dist. Labor - Maint. Of Mains Dist. Labor - Maint. Of Services Dist. Labor - Maint. Of Hydrants Meter Readers Labor Field Service Labor Account Service Labor	$\begin{array}{c} 0.00\\ 632,354.85\\ 230,019.68\\ 433,852.62\\ 130,087.54\\ 20,067.09\\ 190.87\\ 208.91\\ 423.92\\ 299,753.16\\ 55,564.53\\ 303,119.57\\ 172,813.23\\ 0.00\\ 478,863.13\\ 3,864.33\\ 66,968.16\\ 81,590.58\\ 34,169.36\\ 238,971.75\\ 454,635.27\\ 72,896.69\\ 241,079.52\\ 1,345,117.24\\ 232,612.20\\ 85,810.00\\ 40,519.24\\ 550,638.46\\ 630,260.11\\ 31,972.52\end{array}$	$\begin{array}{c} 4,214.15\\ 590,055.73\\ 211,312.77\\ 406,507.08\\ 225,656.92\\ 18,873.67\\ 0.00\\ 0.00\\ 0.00\\ 254,042.81\\ 64,123.32\\ 260,484.42\\ 56,949.54\\ (4,088.20)\\ 402,010.68\\ 31,892.49\\ 68,810.11\\ 82,770.19\\ 41,092.73\\ 332,636.99\\ 484,345.55\\ 65,778.08\\ 242,325.75\\ 1,260,931.61\\ 186,360.51\\ 74,651.44\\ 88,445.54\\ 542,246.61\\ 548,918.77\\ 32,082.40\\ \end{array}$	$\begin{array}{c} 4,214.15\\ (42,299,12)\\ (18,706.91)\\ (27,345.54)\\ 95,569.38\\ (1,193.42)\\ (190.87)\\ (208.91)\\ (423.92)\\ (45,710.35)\\ 8,558.79\\ (42,635.15)\\ (115,863.69)\\ (4,088.20)\\ (76,852.45)\\ 28,028.16\\ 1,841.95\\ 1,179.61\\ 6,923.37\\ 93,665.24\\ 29,710.28\\ (7,118.61)\\ 1,246.23\\ (84,185.63)\\ (46,251.69)\\ (11,158.56)\\ 47,926.30\\ (8,391.85)\\ (81,341.34)\\ 109.88\\ \end{array}$
	601-3100-001 601-3100-002 601-3100-003 601-3102-001 601-3103-001 601-3103-001 601-3103-002 601-3103-029 601-4100-002 601-4100-002 601-4100-029 601-4100-029 601-4100-029 601-5101-031 601-5101-031 601-5102-030 601-5102-031 601-5102-031 601-6100-025 601-6107-031 601-6109-031 601-7101-050 601-7101-052	Source of Supply General Labor Ops FTTP Labor - TMTP Labor - Laboratory Labor-Memorial Pkwy. Treatment Plant Labor-Security FTTP Labor-Facilities Worker - TMTP Labor - Facilities Worker - MPTP Labor - Facilities Worker - MPTP Labor Maint FTTP Labor Maint TMTP Labor - Instrumentation Labor - Maint MPTP Sick Leave- Maint- FTTP Operations Labor - Engineering Operations Labor - Distribution Labor - Flushing Clerk Labor - Distribution Engineering Supervisor Labor - General Dist. Labor - Vehicle Maint. Dist. Labor - Maint. Of Mains Dist. Labor - Maint. Of Services Dist. Labor - Maint. Of Hydrants Meter Readers Labor Field Service Labor	$\begin{array}{c} 0.00\\ 632,354.85\\ 230,019.68\\ 433,852.62\\ 130,087.54\\ 20,067.09\\ 190.87\\ 208.91\\ 423.92\\ 299,753.16\\ 55,564.53\\ 303,119.57\\ 172,813.23\\ 0.00\\ 478,863.13\\ 3,864.33\\ 66,968.16\\ 81,590.58\\ 34,169.36\\ 238,971.75\\ 454,635.27\\ 72,896.69\\ 241,079.52\\ 1,345,117.24\\ 232,612.20\\ 85,810.00\\ 40,519.24\\ 550,638.46\\ 630,260.11\\ \end{array}$	$\begin{array}{c} 4,214.15\\ 590,055.73\\ 211,312.77\\ 406,507.08\\ 225,656.92\\ 18,873.67\\ 0.00\\ 0.00\\ 254,042.81\\ 64,123.32\\ 260,484.42\\ 56,949.54\\ (4,088.20)\\ 402,010.68\\ 31,892.49\\ 68,810.11\\ 82,770.19\\ 41,092.73\\ 332,636.99\\ 484,345.55\\ 65,778.08\\ 242,325.75\\ 1,260,931.61\\ 186,360.51\\ 74,651.44\\ 88,445.54\\ 542,246.61\\ 548,918.77\end{array}$	$\begin{array}{c} 4,214.15\\ (42,299.12)\\ (18,706.91)\\ (27,345.54)\\ 95,569.38\\ (1,193.42)\\ (190.87)\\ (208.91)\\ (423.92)\\ (45,710.35)\\ 8,558.79\\ (42,635.15)\\ (115,863.69)\\ (4,088.20)\\ (76,852.45)\\ 28,028.16\\ 1,841.95\\ 1,179.61\\ 6,923.37\\ 93,665.24\\ 29,710.28\\ (7,118.61)\\ 1,246.23\\ (84,185.63)\\ (46,251.69)\\ (11,158.56)\\ 47,926.30\\ (8,391.85)\\ (81,341.34)\\ \end{array}$

601-7103-050	Labor - Field Service (Distribtuion Department)	87,635.54	0.00	(87,635.54)
601-7400-050	Sick Leave - Meter Reading	(179.15)	0.00	179.15
601-8100-074	Bookkeeping/Accounting Labor	147,950.05	119,747.71	(28,202.34)
601-8100-078	Labor - HR/Information Systems	474,323.89	446,856.12	(27,467.77)
601-8100-079	Labor - Bottling	6,534.98	0.00	(6,534.98)
	(59300) Salaries & Benefits	7,800,429.78	7,378,898.33	(421,531.45)
604-3300-001	Pension - FTTP	95,938.11	95,687.58	(250.53)
604-3300-002	Pension - TMTP	19,770.74	22,336.85	2,566.11
604-3300-003	Pension - Laboratory	67,236.04	68,456.86	1,220.82
604-3300-029 604-3301-001	Pension - Ops MPTP 401 & 457 Mathcing Program	60,741.00 7,276.48	61,452.87 0.00	711.87 (7,276.48)
604-3301-002	401 & 457 Matching Program	744.12	0.00	(744.12)
604-3301-003	401 & 457 Matching Program	4,566.04	0.00	(4,566.04)
604-3301-029	401 & 457 Matiching Program	5,304,26	0.00	(5,304.26)
604-3400-001	Health Insurance - FTTP	154,438.41	156,324.92	1,886.51
604-3400-002	Health Insurance - TMTP	35,467.80	40,190.06	4,722.26
604-3400-003	Health Insurance - Laboratory	92,572.19	93,803.53	1,231.34
604-3400-029	Health Ins Ops MPTP	99,610.12 14,070,52	106,502.19	6,892.07
604-3500-001 604-3500-002	Education/Rec FTTP Education/Rec TMTP	11,979.52 854.18	9,770.33 445.00	(2,209.19) (409.18)
604-3500-002	Education/Rec Laboratory	6,593.36	994.72	(5,598.64)
604-3500-029	Education/Rec - Ops MPTP	1,753.68	1,130.00	(623.68)
604-3700-001	Misc. Benefits - FTTP	5,875.36	(180.27)	(6,055.63)
604-3700-003	Misc. Benefits - Laboratory	2,203.25	(180.27)	(2,383.52)
604-4300-020	Pension - Instrumentation	49,318.83	46,449.80	(2,869.03)
604-4301-020	401 & 457 Matching Program	4,153.33	0.00	(4,153.33)
604-4400-020	Health Ins - Instrumentation	68,311.70	69,032.22	720,52
604-4500-001	Education/Rec FTTP Education/Rec Instrumentation	889.71 7,289.53	3,046.00 1,019.75	2,156.29 · (6,269.78)
604-4500-020 604-4700-020	Misc. Benefits - Instrumentation	979.22	(180.27)	(1,159.49)
604-5300-030	Pension Cost - Engineering	186,998.56	200,736.85	13,738.29
604-5300-031	Pension Cost - Distribution	339,585.61	345,835.92	6,250.31
604-5301-030	401 & 457 Maching Program	18,439.82	0.00	(18,439.82)
604-5400-030	Health Ins Engineering	271,234.56	286,655.16	15,420.60
604-5500-030	Education/Rec Engineering	10,673.28	4,893.47	(5,779.81)
604-5700-030	Misc. Benefits - Engineering	3,672.10 4,989.32	(180.27) (180.27)	(3,852.37) (5,169.59)
604-5700-031 604-5701-031	Misc. Benefits - Distribution 401 & 457 Matching Program	4,868.52	0.00	(25,515.77)
604-6300-025	Pension Cost - Pumping Stations	135,530.82	144,514.99	8,984.17
604-6301-025	401 & 457 Matching Program	9,269.91	0.00	(9,269.91)
604-6400-025	Health Ins Pumping Stations	200,654.99	222,399.13	21,744.14
604-6400-031	Health Ins Distribution	544,794.48	611,159.05	66,364.57
604-6500-025	Education/Rec Pumping Stations	20,086.54	2,520.62	(17,565.92)
604-6500-031	Education/Rec Distribution	12,170.82 12,559.43	3,529.68 16,127.93	(8,641.14) 3,568.50
604-7300-050 604-7300-051	Pension - Meter Reading Pension - Field Service	89,081.46	93,386.62	4,305.16
604-7300-052	Pension - Account Service	103,298.73	103,911.73	613.00
604-7300-055	Pension - Courier	5,287.60	5,655.42	367.82
604-7300-056	Pension - Meter Shop	40,895.15	42,954.11	2,058.96
604-7301-050	401 & 457 Matching Program	737.64	0.00	(737.64)
604-7301-051	401 & 457 Matching Program	4,880.01	0.00	(4,880.01)
604-7301-052	401 & 457 Matching Program	8,852.55 3,125.76	0.00 0.00	(8,852.55)
604-7301-056 604-7400-050	401 & 457 Matching Program Health Ins Meter Reading	18,414.31	17,544.28	(3,125.76) (870.03)
604-7400-051	Health Ins Field Service	109,324.91	117,113.65	7,788.74
604-7400-052	Health Ins Account Service	178,986.42	170,230.68	(8,755.74)
604-7400-055	Health Insurance - Courier	17,654.56	18,943.76	1,289.20
604-7400-056	Health Insurance - Meter Shop	62,730.22	80,136.13	17,405.91
604-7500-050	Education/Rec Meter Reading	1,858.42	0.00	(1,858.42)
604-7500-051	Education/Rec Field Service	1,937.40	140.40	(1,797.00)
604-7500-052	Education/Rec Account Service	2,821.31	5,380.76	2,559.45
604-7500-056 604-7700-051	Education/Recreation - Meter Shop Misc. Benefits - Field Service	1,330.55 2,015.26	550.00 (180.27)	(780.55) (2,195.53)
604-7700-052	Misc. Benefits - Account Service	979.22	(180.27)	(1,159.49)
604-8000-079	Dental Benefits Clearing Account	224.00	0.00	(224.00)
604-8300-072	Pension - Executive Mgt.	60,560.34	64,555.71	3,995.37

	•			
604-8300-074	Pension - BK/Accting	18,637.41	21,045.94	2,408.53
604-8300-078	Pension - HR/Info Systems	82,033.31	79,437.30	(2,596.01)
604-8301-072	401 & 457 Matching Program	7,885.90		• • • • • • •
	• •	-	0.00	(7,885.90)
604-8301-074	401 & 457 Matching Program	260.00	0.00	(260.00)
604-8301-078	401 & 457 Matching Program	4,386.88	0.00	(4,386.88)
604-8400-072	Health Ins Executive Mgt.	15,665.70	17,934.18	2,268.48
604-8400-074	Health Ins BK/Acct.	54,756.95	59,609.26	4,852.31
			46,215.48	
604-8400-076	Health Ins Board of Comm.	40,272.73		5,942.75
604-8400-078	Health Ins - HR/Info Systems	109,993.82	100,705.60	(9,288.22)
604-8500-072	Education/Rec Executive Mgt.	21,584.79	16,508.48	(5,076.31)
604-8500-074	Education/Rec- Accounting	1,879.96	1,361.70	(518.26)
604-8500-076	Education/Rec Board of Comm.	11,553.31	12,188.74	635.43
604-8500-078	Education/Rec HR-Info Systems	12,120.52	1,607.42	(10,513.10)
604-8700-072	Misc. Benefits - Executive Mgt.	3,982.66	12,298.27	8,315.61
604-8700-074	Misc. Benefits - BK/Acct.	2,203.25	(134.30)	(2,337.55)
604-8700-076	Misc. Benefits - Board of Comm.	4,256.16	299.53	(3,956.63)
604-8700-078	Miscellaneous Benefits - HR/Info Systems	37,727.47	3,218.13	(34,509.34)
604-8700-079	Misc. Benefits - District	(3,393.38)	(4,321.74)	(928.36)
				######################################
	(59310) Empl. Pension & Ben.	3,740,846.25	3,702,230.83	(38,615.42)
615-1000-015	Electric Cost - Licking Station	72,595.43	63,106.93	(9,488.50)
615-1000-026	Electric Cost - Ohio River Station	563,790.19	563,886.70	96.51
		61,453.27		
615-1000-101	Electric Cost Source of Supply - Newport		60,388.17	(1,065.10)
615-3000-001	Electric Cost - FTTP	106,741.96	108,156.99	1,415.03
615-3000-002	Electric Cost - TMTP	14,749.59	14,407.22	(342.37)
615-3000-029	Electric Service- MPTP	80,919.36	86,434.21	5,514.85
615-5000-005	Electric Cost - Bristow Rd Station	16,728.02	14,215.71	(2,512.31)
615-5000-006	Electric Cost- Bromley Station	27,546.76	30,230.27	2,683.51
615-5000-008	Electric Cost - Dudley Pike Station	288,749.28	290,442.22	1,692.94
615-5000-009	Electric Cost - Hands Pike Station	13,476.68	14,163.78	687.10
615-5000-010	Electric Cost Carothers Rd Station	27,581.45	26,411.98	(1,169.47)
615-5000-011	Electric Cost - Latonia Station	12,397.57	14,599.67	2,202.10
615-5000-012	Electric Cost-W.Covington Station	7,807.92	4,154.33	(3,653.59)
615-5000-014	Electric Cost-TMTP Station	435,873.06	392,788.60	(43,084.46)
615-5000-016	Electric Cost - WaterWorks PS	25,017.06	29,889.08	4,872.02
615-5000-017	Electric Cost - Richardson Road Station	153,103.36	121,116.93	
				(31,986.43)
615-5000-018	Electric Cost - Ripple Creek Station	25,456.68	22,733.86	(2,722.82)
615-5000-024	Electric Cost - US27 Station	220,135.38	211,264.80	(8,870.58)
615-5000-025	Electric Cost Pumping - General	2,587.06	1,827.01	(760.05)
615-5000-027	Electric Cost - Storage Tanks	14,325.93	22,278.84	7,952.91
615-5000-029	Electric Cost - Latonia Water Hauling Station	441.94	422.58	(19.36)
615-8000-085	Utilities - Central Facility	147,206.52	136,355.25	(10,851.27)
616-3000-001	Gas bill - 700 Alexandria Pike	39,917.72	35,171.66	(4,746.06)
616-3000-002	Gas Cost - TMTP	23,285.16	21,905.28	(1,379.88)
616-3000-029	Gas Cost MPTP	47,249.13	45,355.02	(1,894.11)
616-5000-010	Gas Cost- Carothers Rd- 16th St	1,890.44	2,139.56	249.12
616-5000-011	Gas charges for 3316 Latonia	2,900.58	807.83	(2,092.75)
616-5000-016	Gas Cost - WaterWorks Station	1,059.90	901.44	(158.46)
	(59331) Purchased Power	2,434,987.40	2,335,555.92	(99,431.48)
618-3000-004	Chemicals - FTTP	1,362,965.04	1 /07 506 06	
618-3000-001			1,497,526.26	134,561.22
618-3000-002	Chemicals - TMTP	285,450.90	231,860.69	(53,590.21)
618-3000-022	Chemicals - Sludge	6,419.00	7,065.73	646.73
618-3000-029	Chemicals MPTP	141,621.46	123,046.32	(18,575.14)
	(59332) Chemicals	1,796,456.40	1,859,499.00	63,042.60
600 2000 004	Motoriala & Suppling _ ETTD	404 #4	7 00	(444.04)
620-3000-001	Materials & Supplies - FTTP	121.64	7.63	(114.01)
620-3000-002	Materials & Supplies - TMTP	402.45	3,867.63	3,465.18
620-3000-003	Materials & Supplies - Laboratory	108,845.60	123,004.91	14,159.31
620-3000-020	Materials & Supplies - Instrumentation	36,760.82	23,961.69	(12,799.13)
	Materials & Supplies - Sludge	51,169.96	•	
620-3000-022			54,006.32	2,836.36
620-3000-029	Material & Supplies - Ops MPTP	107.85	0.00	(107.85)
620-3001-001	Office Supplies-FTTP	12,870.33	8,232.35	(4,637.98)
620-3001-029	Office Supplies- MPTP	0.00	129.95	129.95
620-3002-001	Safety Supplies- Ops-FTTP	1,711.79	2,604.61	892.82
20-0002-001		1,711.75	£1007.01	032.02

620-3002-003	Postage & Shipping Lab	717.45	39.83	(677.62)
620-3002-029	Safety Supplies Ops- MPTP	685.82	413.52	(272.30)
	Safety supplies Lab			
620-3006-003		1,947.05	129.60	(1,817.45)
620-4000-001	Materials & Supplies - FTTP	67,204.96	72,758.71	5,553.75
620-4000-002	Materials & Supplies - TMTP	44,565.26	20,126.84	(24,438.42)
620-4000-020	Materials & Supplies - Instrumentation	50,721.78	58,088.18	7,366.40
	Materials & Supplies - Maint, MPTP			
620-4000-029	••	33,736.42	16,810.62	(16,925.80)
620-4001-001	Materials & Supplies Building Maint.	6,107.23	5,088.61	(1,018.62)
620-4001-002	Materials & Supplies Building Maint TMTP	3,533.86	2,334.34	(1,199.52)
620-4001-029	Materials & Supplies - Building MPTP	4,523.78	3,563.45	(960.33)
620-4003-001	Safety Supplies- Maint-FTTP	4,529.93	4,399.33	(130.60)
620-4003-029	Safety Supplies-Maint- MPTP	516.35	0.00	(516.35)
620-5000-025	Materials & Supplies - Pumping General	3,141.47	0.00	(3,141.47)
620-5001-025	Safety Supplies- Pumping	2,005.46	(444.17)	(2,449.63)
		-	• •	• • •
620-5001-030	Materials & Supplies - Engineering	12,565.06	14,033.88	1,468.82
620-5001-031	Office Supplies-Distribution	16,475.55	12,065.54	(4,410.01)
620-5002-030	Materials & Supplies - Shop & Tools, Eng.	5,994.82	4,150.09	(1,844.73)
620-5002-031	Materials & Supplies - Shop & Tools, Dist.	75,261.91	55,264.56	(19,997.35)
			•	
620-5003-030	Materials & Supplies - Safety, Engineering	2,647.85	3,276,72	628.87
620-5003-031	Safety Supplies- Distribution	32,997.39	27,438.47	(5,558.92)
620-6000-009	Materials & Supplies - Hands Pike Station	1,208.00	0.00	(1,208.00)
		160,811.18	133,509.58	• • •
620-6000-025	Materials & Supplies Pumping - Maint.	-		(27,301.60)
620-6000-029	Materials & supplies MPTP Pumping	3,978.81	0.00	(3,978.81)
620-6001-025	Materials & Supplies Oil & Lubrication	9,642.67	12,291.92	2,649.25
620-6001-031	Materials & Supplies - Dist., Structure & Imprv.	0.00	3,165.63	3,165.63
			•	
620-6002-031	Materials & Supplies - Dist. Maint of Mains	526,660.68	433,779.74	(92,880.94)
620-6003-025	Generator maintenance and fuel	11,516.00	17,857.76	6,341.76
620-6003-031	Materials & Supplies - Dist. Services	256,391.20	309,216.53	52,825.33
620-6004-031	Materials & Supplies - Dist. Meters	0.00	832.99	832.99
620-6005-031	Materials & Supplies - Dist. Hydrants	94,379.28	90,401.78	(3,977.50)
620-6006-031	Materials & Supplies - Dist. Misc. Plant	2,783.27	6,126.02	3,342.75
620-6009-031	Inventory Adjustment	(51,456.69)	(60,546.48)	(9,089.79)
620-7001-051	Materials & Supplies - Field Service	372.00	3,031.83	2,659.83
620-7001-052	Office Supplies- Account Service	24,979.18	21,799.79	(3,179.39)
620-7001-054	Materials/Supplies - Cust. Serv. Other	287.34	- 0.00	(287.34)
620-7001-055	Materials & Supplies - Courier	152.99	0.00	(152.99)
620-7002-050	Materials/Supplies - Shop & Tools M/R	123.95	0.00	(123.95)
620-7002-051	Materials & Supplies-Shop & Tools Field Service	6,880.39	5,208.38	(1,672.01)
620-7002-052	Postage- Account Service	150,632.63	137,645.46	(12,987.17)
620-7002-056	Materials & Supplies - Shops & Tools	39,550.36	47,166.84	7,616.48
		2,080.54	2,742.07	661.53
620-7003-051	Safety Supplies- Field Service	-		
620-7003-056	Safety - Meter Shop	1,863.36	1,760.48	(102.88)
620-7004-050	Safety Supplies- Meter Reading	189.95	189.95	0.00
620-7004-056	Water Haul Facilities Maint.	6,243.38	3,006.31	(3,237.07)
		-		• • •
620-8000-072	Office Supplies- Executive Mgt	8,837.73	5,638.18	(3,199.55)
620-8000-074	Materials/Supplies - BK/Acct.	6,519.02	6,267.17	(251.85)
620-8000-078	Materials & Supplies - HR/Info Systems	15,360.99	10,320.77	(5,040.22)
620-8000-079	Materials & Supplies Adm.	10,337.39	3,272.71	(7,064.68)
620-8000-085	Materials & Supplies - Central facility	31,601.46	25,131.54	(6,469.92)
620-8001-078	Computer Supplies	16,831.47	12,124.26	(4,707.21)
620-8001-079	Dues & subscriptions-District	18,852.52	6,799.64	(12,052.88)
620-8002-078	Materials & Supplies Safety	9,959.15	10,212.34	253.19
		•		
620-8003-078	Materials and Supplies for Grounds	1,872.00	115.13	(1,756.87)
620-8006-079	Clearing Account	12.64	0.00	(12.64)
620-8003-079	Materials & Supplies - Promotion	(1,363.05)	0.00	1,363.05
620-8005-079	Materials & Supplies- Bottling	19,783.52	0.00	(19,783.52)
020-0000-070	Materials a cappiles botting	101100102	0.00	(10,100.02)
	(59340) Materials & Supplies	1,969,745.15	1,764,421.53	(205,323.62)
			•	
631-5000-030	Contractual Eng Engineering	2,600.33	9,144.71	6,544.38
632-8000-074	Contract Service Accounting/Audit - Accting/BK	24,035.00	23,125.00	(910.00)
633-3000-001	Legal Contractual Services - FTTP	6,051.75	2,137.50	(3,914.25)
633-5000-030	Contractual Legal - Engineering	31,198.71	12,262.58	(18,936.13)
633-5000-031	Contractual Legal - Distribution	4,600.00	0.00	(4,600.00)
				• • •
633-7000-050	Contractual Legal - Customer Service	4,427.00	1,795.50	(2,631.50)
633-7000-054	Legal Fees- Ops	525.00	0.00	(525.00)
633-8000-072	Contractual Serv's - Legal	164.50	0.00	(164.50)
633-8000-078	Legal Fees- Ops	8,180.25	3,676.00	(4,504.25)
000-000-070	togai i ooo- opo	0,100.20	0,010.00	(7,004,20)

	633-8000-079	Contractual Services - Legal	82,945.56	91,890.03	8,944.47
	634-8000-078	Contract Mgt. Fees - Surveys	6,627.86	6,402.86	(225.00)
	634-8000-079	Contract Mgt. Fee- Asset Mgt Study	70,431.46	70,431.46	0.00
+	635-1000-025	Contractual Service - SOS	1,391.91	1,392.84	0.93
	635-1000-026	Contractual Services - Ohio River Station	1,288.86	1,045.69	(243.17)
	635-2000-025	Contractual Service - SOS	9,200.04	766.63	(8,433.41)
	635-3000-022	Other Contractual Serv Sludge FTTP	81,333.81	74,261.29	(7,072.52)
	635-3001-001	Other Contractual Serv FTTP	19,468.84	20,344.99	876.15
	635-3001-002	Other Contractual Serv TMTP	15,577.24	23,737.66	8,160.42
	635-3001-003	Other Contractual Serv Laboratory	65,354.98	54,869.57	(10,485.41)
	635-3001-022	Other Contractual Service-Sludge TMTP	76,383.07	78,649.70	2,266.63
	635-3001-029	Contractual Services Other- Ops MPTP	2,816.07	6,105.95	3,289.88
	635-3002-001	Snow Removal-FTTP	15,125.00	7,833.21	(7,291.79)
	635-3002-002	Snow Removal- TMTP	11,755.00	7,480.05	(4,274.95)
	635-3003-001	Grounds Keeping-FTTP	18,763.92	16,727.82	(2,036.10)
	635-3003-002	Grounds Keeping- TMTP	18,531.78	17,207.90	(1,323.88)
	635-3003-022	TMTP Discharge to Sanitary	650.00	0.00	(650.00)
	635-3004-029	Contract Services - Phone Lines MPTP	24,819.38	22,903.56	(1,915.82)
	635-3005-029	Contractual Services - MPTP	19,610.78	16,727.89	(2,882.89)
	635-3006-029	Snow Renoval MPTP	12,885.00	7,851.12	(5,033.88)
	635-4000-001	Other Contractual Serv FTTP	73,918.47	49,867.43	(24,051.04)
	635-4000-002	Other Contractual Serv TMTP	30,724.17	34,861.53	4,137.36
	635-4000-003	Other Contractual Serv Laboratory	3,509.88	4,671.62	1,161.74
	635-4000-020	Contract Serv. Other - Instrumentation	11,835.57	10,905.75	(929.82)
	635-4000-027	Contractual Services-Reservoir Cleaning	68,816.16	68,816.16	0.00
	635-4000-029	Contractual Services Other- Maint. MPTP	39,865.29	39,493.47	(371.82)
	635-4001-029	Contractual Services-Safety - Maint MPTP	856.89	511.00	(345.89)
	635-5000-025	Contractual Other - Pumping Other	12,576.71	15,226.50	2,649.79
	635-5001-030	Contractual Other - Eng. Operations	2,810.00 29,607.37	2,288.33 12,599.86	(521.67)
	635-5001-031	Contractual Other - Dist. Operations	11,166.61	12,161.09	(17,007.51) 994.48
	635-5002-030	Contractual Other - Eng. Communications	3,290.78	3,302.87	12.09
	635-5002-031	Contractual Other - Dist. Communications	32,995.00	23,595.00	(9,400.00)
	635-5003-025	Grounds Keeping- Pumping Contractual Expense - Utilities	3,059.19	4,442.65	1,383.46
	635-5003-030	Contractual Other - Dist. Utilities	890.41	900.49	10.08
	635-5003-031 635-6000-006	Contractual Other - Bromlely Station	959.65	3,645.41	2,685.76
	635-6000-008	Contractual Other - Dudley Pike Station	1,028.26	1,610.18	581.92
	635-6000-009	Contractual Other - Hands Pike Station	837.92	846.43	8.51
	635-6000-011	Contractual Other - Latonia Station	681.51	688.75	7.24
	635-6000-012	Contractual Other - W. Covington Station	681.51	688.75	7.24
	635-6000-012	Contractual Other - WaterWorks PS	675.90	676.39	0.49
	635-6000-017	Contractual Other - Richardson Road Station	783.09	766.52	(16.57)
	635-6000-024	Contractual Other - US27 Station	1,160.31	1,161.24	0.93
	635-6000-025	Contractual Other - Pumping Other	170,783.09	131,397.86	(39,385.23)
	635-6000-027	Contractual Other - Water Towers	861.66	849.66	(12.00)
	635-6001-027	Water Tower Painting Write Off	314,366.57	283,480.49	(30,886.08)
	635-6001-030	Contractual Other - Eng., Maintenance	2,566.62	1,916.71	(649.91)
	635-6001-031	Contractual Other - Distr., Maint. Of Misc. Plant	4,325.30	5,274.50	949.20
	635-6002-031	Contractual Other - Distr., Ground Maint.	25,603.00	1,002.50	(24,600.50)
	635-6003-031	Contractual Other - Distr., Structure & Imprv.	8,280.00	0.00	(8,280.00)
	635-6004-031	Contractual Other - Distr., Maint of Mains	335,909.02	418,173.69	82,264.67
	635-6005-031	Contractual Other - Maint. of Services	144,660.85	81,685.19	(62,975.66)
	635-6008-031	Contractual Other - Distr., Maint. Of Misc. Plant	642.00	674.16	32.16
	635-6009-031	Contractual Other - Blow-Off Charges	48,657.51	202,048.32	153,390.81
	635-6010-031	Contract Services Fill Stations	7,825.00	3,975.00	(3,850.00)
	635-7001-050	Contract Service Other - Meter Reading	5,725.39	16,102.77	10,377.38
	635-7001-051	Contractual Other - Communication Field Serv	5,427.00	6,629.40	1,202.40
	635-7001-052	Contract Serv- Bill Printing/Mailing	60,676.37	41, <b>848.96</b>	(18,827.41)
	635-7001-056	Contract Services - Other	6,285.03	7,316.26	1,031.23
	635-7002-052	Contractual Other - Communications Account Serv.	12,000.00	133.40	(11,866.60)
	635-7002-054	Contractual Other - Collections	16,446.66	18,546.95	2,100.29
	635-7003-054	Contractual Other - Utilities	2,696.41	2,989.50	293.09
	635-7005-052	Contractural Service-Temps	24,716.01	13,079.62	(11,636.39)
	635-7007-052	Contractural services-CIS programming	16,745.00	6,835.30	(9,909.70)
	635-7008-052	Contractural services- Lockbox processing	55,211.40	43,834.36	(11,377.04)
	635-7009-052	Contractual Services - Credit Card Processing Fee	83,520.65	115,868.72	32,348.07
	635-7010-054	Communications - Customer Service	5,598.60	5,525.10	(73.50)
	635-7011-052	Contractual Services - E Pay	10,263.30	23,200.64	12,937.34
•					

•

635-8000-072	Contractual Other - Executive Mgt.	15,029.25	0.00	(15,029.25)
635-8000-074	Contractual Other - BK/Accting	7,352.01	6,846.55	(505.46)
635-8000-078	Contract Expenses - HR/Info Systems	188,264.03	188,184.79	(79.24)
	· · ·			(12,117.71)
635-8000-085	Contract Services - Central Facility	66,188.06	54,070.35	
635-8001-078	Contract Service - Computer Equipment	274,359.74	335,483.58	61,123.84
635-8002-078	Contract Expenses - Safety	4,689.23	7,973.75	3,284.52
635-8002-079	Damages	129,140.79	56,150.37	(72,990.42)
635-8003-079	Contract Serv- Admin- Grounds keeping	26,562.75	18,275.74	(8,287.01)
	(59320) Contractual & Prof. Service	3,050,852.05	2,971,873.12	(78,978.93)
650-3000-001	Transportation Exp - FTTP	27,840.48	29,117.52	1,277.04
650-3000-003	Transportation Exp - Laboratory	6,365.48	5,905.80	(459.68)
650-3000-020	Transportation Exp - Instrumentation	16,809.59	18,166.13	1,356.54
650-3000-029	Transportation Expense - Ops MPTP	1,643.40	1,864.89	221.49
650-5000-025	Transportation Exp Pumping	12,316.33	16,419.98	4,103.65
	Trans, Exp Eng. Auto Gas & Oil	29,052.44	34,580.79	5,528.35
650-5001-030				
650-5003-030	Trans Exp Eng. Vehicle Maint. Supplies	320.82	106.98	(213.84)
650-6000-025	Trans Exp Pumping	6.00	0.00	(6.00)
650-6001-031	Trans Exp Distr., Auto Gas & Oil	152,005.84	174,402.41	22,396.57
650-6002-031	Trans Exp Distr., Vehicle Maint. Contractors	107,478.46	140,630.56	33,152.10
650-6003-031	Trans Exp Distr., Vehicle Maint, Supplies	78,395.07	53,329.07	(25,066.00)
650-6004-031	Trans Exp Distr., Gas & Oil Ttr/Comprsor	16,471.10	24,141.60	7,670.50
650-6005-031	Trans Exp Distr., Tractor/Compressor Maint.	454.99	140.00	(314.99)
650-6006-031		4,296.16	2,172.52	
	Trans Exp Distr., Ttr/Comproor Maint. Supplies			(2,123.64)
650-7001-050	Trans Exp - Gas & Oll Meter Readers	10,367.95	8,475.23	(1,892.72)
650-7001-051	Auto Gas & Oil Field Serv. Newport	59,010.79	77,958.30	18,947.51
650-7001-055	Auto Gas and Oil- Courier	3,326.38	4,332.20	1,005.82
650-7001-056	Auto Gas & Oil - Meter Shop	9,301.39	12,527.65	3,226.26
650-7002-050	Trans Exp - Contract Maint. Meter Readers	0.00	52.76	52.76
650-7003-051	Trans Exp - Field Service, Supplies	1,834.92	0.00	(1,834.92)
650-8000-072	Transportation Exp - Executive Mgt.	4,080.74	4,921.63	840.89
650-8000-074	Transportation Exp - Bookkeeping/Accounting	121.67	169.62	47.95
		2,860.53		
650-8000-078	Transportation Expenses	2,000.00	3,124.92	264.39
	(50334) Trans Expanse	5// 360 53	612 5/0 56	68 180 03
	(59334) Trans. Expense	544,360.53	612,540.56	68,180.03
656-3000-001		·	·	
656-3000-001 656-3000-002	Auto Insurance - FTTP	3,564.78	3,498.00	(66.78)
656-3000-002	Auto Insurance - FTTP Auto Insurance TMTP	3,564.78 324.07	3,498.00 318.00	(66.78) (6.07)
656-3000-002 656-3000-003	Auto Insurance - FTTP Auto Insurance TMTP Auto Insurance- Laboratory	3,564.78 324.07 648.14	3,498.00 318.00 636.00	(66.78) (6.07) (12.14)
656-3000-002 656-3000-003 656-3000-029	Auto Insurance - FTTP Auto Insurance TMTP Auto Insurance- Laboratory Auto Insurance-MPTP	3,564.78 324.07 648.14 972.21	3,498.00 318.00 636.00 954.00	(66.78) (6.07) (12.14) (18.21)
656-3000-002 656-3000-003 656-3000-029 656-5000-025	Auto Insurance - FTTP Auto Insurance TMTP Auto Insurance- Laboratory Auto Insurance-MPTP Auto Insurance-Pumping	3,564.78 324.07 648.14 972.21 1,944.42	3,498.00 318.00 636.00 954.00 1,908.00	(66.78) (6.07) (12.14) (18.21) (36.42)
656-3000-002 656-3000-003 656-3000-029	Auto Insurance - FTTP Auto Insurance TMTP Auto Insurance- Laboratory Auto Insurance-MPTP	3,564.78 324.07 648.14 972.21 1,944.42 3,888.85	3,498.00 318.00 636.00 954.00	(66.78) (6.07) (12.14) (18.21)
656-3000-002 656-3000-003 656-3000-029 656-5000-025	Auto Insurance - FTTP Auto Insurance TMTP Auto Insurance- Laboratory Auto Insurance-MPTP Auto Insurance-Pumping	3,564.78 324.07 648.14 972.21 1,944.42	3,498.00 318.00 636.00 954.00 1,908.00	(66.78) (6.07) (12.14) (18.21) (36.42) (72.85)
656-3000-002 656-3000-003 656-3000-029 656-5000-025 656-5000-030	Auto Insurance - FTTP Auto Insurance TMTP Auto Insurance- Laboratory Auto Insurance-MPTP Auto Insurance-Pumping Auto Insurance - Engineering	3,564.78 324.07 648.14 972.21 1,944.42 3,888.85	3,498.00 318.00 636.00 954.00 1,908.00 3,816.00 12,402.12	(66.78) (6.07) (12.14) (18.21) (36.42) (72.85) (488.36)
656-3000-002 656-3000-003 656-3000-029 656-5000-025 656-5000-030 656-5000-031 656-7000-050	Auto Insurance - FTTP Auto Insurance TMTP Auto Insurance- Laboratory Auto Insurance-MPTP Auto Insurance-Pumping Auto Insurance - Engineering Auto Insurance-Distribution Auto Insurance-Meter Reading	3,564.78 324.07 648.14 972.21 1,944.42 3,888.85 12,890.48 2,268.50	3,498.00 318.00 636.00 954.00 1,908.00 3,816.00 12,402.12 2,226.00	(66.78) (6.07) (12.14) (18.21) (36.42) (72.85) (488.36) (42.50)
656-3000-002 656-3000-003 656-3000-029 656-5000-025 656-5000-030 656-5000-031 656-7000-050 656-7000-051	Auto Insurance - FTTP Auto Insurance TMTP Auto Insurance-Laboratory Auto Insurance-MPTP Auto Insurance-Pumping Auto Insurance - Engineering Auto Insurance-Distribution Auto Insurance-Meter Reading Auto Insurance-Field Service	3,564.78 324.07 648.14 972.21 1,944.42 3,888.85 12,890.48 2,268.50 3,888.85	3,498.00 318.00 636.00 954.00 1,908.00 3,816.00 12,402.12 2,226.00 3,816.00	(66.78) (6.07) (12.14) (18.21) (36.42) (72.85) (488.36) (42.50) (72.85)
656-3000-002 656-3000-003 656-3000-029 656-5000-025 656-5000-030 656-5000-031 656-7000-050 656-7000-051 656-7000-055	Auto Insurance - FTTP Auto Insurance TMTP Auto Insurance- Laboratory Auto Insurance-MPTP Auto Insurance-Pumping Auto Insurance - Engineering Auto Insurance-Distribution Auto Insurance-Meter Reading Auto Insurance-Field Service Auto Insurance - Courler	3,564.78 324.07 648.14 972.21 1,944.42 3,888.85 12,890.48 2,268.50 3,888.85 324.07	3,498.00 318.00 636.00 954.00 1,908.00 3,816.00 12,402.12 2,226.00 3,816.00 3,816.00 3,816.00	(66.78) (6.07) (12.14) (18.21) (36.42) (72.85) (488.36) (42.50) (72.85) (72.85) (6.07)
656-3000-002 656-3000-003 656-3000-029 656-5000-025 656-5000-030 656-5000-031 656-7000-050 656-7000-051 656-7000-055 656-7000-056	Auto Insurance - FTTP Auto Insurance TMTP Auto Insurance- Laboratory Auto Insurance-MPTP Auto Insurance-Pumping Auto Insurance - Engineering Auto Insurance-Distribution Auto Insurance-Meter Reading Auto Insurance-Field Service Auto Insurance - Courler Insurance - Auto Meter Shop	3,564.78 324.07 648.14 972.21 1,944.42 3,888.85 12,890.48 2,268.50 3,888.85 324.07 1,296.28	3,498.00 318.00 636.00 954.00 1,908.00 3,816.00 12,402.12 2,226.00 3,816.00 3,816.00 318.00 1,272.00	(66.78) (6.07) (12.14) (18.21) (36.42) (72.85) (488.36) (42.50) (72.85) (6.07) (24.28)
656-3000-002 656-3000-003 656-3000-029 656-5000-025 656-5000-030 656-5000-031 656-7000-050 656-7000-051 656-7000-055 656-7000-056 656-8000-078	Auto Insurance - FTTP Auto Insurance TMTP Auto Insurance-Laboratory Auto Insurance-MPTP Auto Insurance-Pumping Auto Insurance-Distribution Auto Insurance-Distribution Auto Insurance-Meter Reading Auto Insurance-Field Service Auto Insurance - Courler Insurance - Auto Meter Shop Auto Insurance-HR/Info/Safety	3,564.78 324.07 648.14 972.21 1,944.42 3,888.85 12,890.48 2,268.50 3,888.85 324.07 1,296.28 648.14	3,498.00 318.00 636.00 954.00 1,908.00 3,816.00 12,402.12 2,226.00 3,816.00 3,816.00 318.00 1,272.00 636.00	(66.78) (6.07) (12.14) (18.21) (36.42) (72.85) (488.36) (42.50) (72.85) (6.07) (24.28) (12.14)
656-3000-002 656-3000-003 656-3000-029 656-5000-025 656-5000-030 656-7000-050 656-7000-055 656-7000-055 656-7000-055 656-8000-078 656-8000-079	Auto Insurance - FTTP Auto Insurance TMTP Auto Insurance- Laboratory Auto Insurance Laboratory Auto Insurance-Pumping Auto Insurance - Engineering Auto Insurance - Engineering Auto Insurance-Distribution Auto Insurance-Field Service Auto Insurance - Courler Insurance - Auto Meter Shop Auto Insurance - HR/Info/Safety Auto Insurance- Admin	3,564.78 324.07 648.14 972.21 1,944.42 3,888.85 12,890.48 2,268.50 3,888.85 324.07 1,296.28 648.14 972.21	3,498.00 318.00 636.00 954.00 1,908.00 3,816.00 12,402.12 2,226.00 3,816.00 318.00 1,272.00 636.00 954.00	(66.78) (6.07) (12.14) (18.21) (36.42) (72.85) (488.36) (42.50) (72.85) (6.07) (24.28) (12.14) (18.21)
656-3000-002 656-3000-003 656-3000-029 656-5000-025 656-5000-030 656-5000-031 656-7000-050 656-7000-051 656-7000-055 656-7000-056 656-8000-078	Auto Insurance - FTTP Auto Insurance TMTP Auto Insurance-Laboratory Auto Insurance-Laboratory Auto Insurance-Pumping Auto Insurance - Engineering Auto Insurance - Engineering Auto Insurance-Distribution Auto Insurance-Meter Reading Auto Insurance-Field Service Auto Insurance - Courler Insurance - Auto Meter Shop Auto Insurance - HR/Info/Safety Auto Insurance- Admin General Liability Insurance FTTP	3,564.78 324.07 648.14 972.21 1,944.42 3,888.85 12,890.48 2,268.50 3,888.85 324.07 1,296.28 648.14 972.21 35,659.75	3,498.00 318.00 636.00 954.00 1,908.00 3,816.00 12,402.12 2,226.00 3,816.00 3,816.00 318.00 1,272.00 636.00	(66.78) (6.07) (12.14) (18.21) (36.42) (72.85) (488.36) (42.50) (72.85) (6.07) (24.28) (12.14) (18.21) 8,639.33
656-3000-002 656-3000-003 656-3000-029 656-5000-025 656-5000-030 656-7000-050 656-7000-055 656-7000-055 656-7000-055 656-8000-078 656-8000-079	Auto Insurance - FTTP Auto Insurance TMTP Auto Insurance- Laboratory Auto Insurance Laboratory Auto Insurance-Pumping Auto Insurance - Engineering Auto Insurance - Engineering Auto Insurance-Distribution Auto Insurance-Field Service Auto Insurance - Courler Insurance - Auto Meter Shop Auto Insurance - HR/Info/Safety Auto Insurance- Admin	3,564.78 324.07 648.14 972.21 1,944.42 3,888.85 12,890.48 2,268.50 3,888.85 324.07 1,296.28 648.14 972.21	3,498.00 318.00 636.00 954.00 1,908.00 3,816.00 12,402.12 2,226.00 3,816.00 318.00 1,272.00 636.00 954.00	(66.78) (6.07) (12.14) (18.21) (36.42) (72.85) (488.36) (42.50) (72.85) (6.07) (24.28) (12.14) (18.21)
656-3000-002 656-3000-003 656-3000-029 656-5000-025 656-5000-030 656-7000-050 656-7000-055 656-7000-055 656-7000-055 656-8000-078 656-8000-079 657-3000-001	Auto Insurance - FTTP Auto Insurance TMTP Auto Insurance-Laboratory Auto Insurance-Laboratory Auto Insurance-Pumping Auto Insurance - Engineering Auto Insurance - Engineering Auto Insurance-Distribution Auto Insurance-Meter Reading Auto Insurance-Field Service Auto Insurance - Courler Insurance - Auto Meter Shop Auto Insurance - HR/Info/Safety Auto Insurance- Admin General Liability Insurance FTTP	3,564.78 324.07 648.14 972.21 1,944.42 3,888.85 12,890.48 2,268.50 3,888.85 324.07 1,296.28 648.14 972.21 35,659.75	3,498.00 318.00 636.00 954.00 1,908.00 3,816.00 12,402.12 2,226.00 3,816.00 318.00 1,272.00 636.00 954.00 44,299.08	(66.78) (6.07) (12.14) (18.21) (36.42) (72.85) (488.36) (42.50) (72.85) (6.07) (24.28) (12.14) (18.21) 8,639.33 5,981.12
656-3000-002 656-3000-003 656-3000-029 656-5000-025 656-5000-031 656-7000-050 656-7000-051 656-7000-055 656-7000-055 656-7000-078 656-8000-079 657-3000-002 657-3000-002	Auto Insurance - FTTP Auto Insurance TMTP Auto Insurance- Laboratory Auto Insurance-NetTP Auto Insurance-Pumping Auto Insurance-Distribution Auto Insurance-Distribution Auto Insurance-Distribution Auto Insurance-Meter Reading Auto Insurance-Field Service Auto Insurance - Courler Insurance - Auto Meter Shop Auto Insurance-HR/Info/Safety Auto Insurance-Admin General Liability Insurance FTTP Insurance General Liability - TMTP General Liability Insurance-MPTP	3,564.78 324.07 648.14 972.21 1,944.42 3,888.85 12,890.48 2,268.50 3,888.85 324.07 1,296.28 648.14 972.21 35,659.75 24,687.52 27,430.58	3,498.00 318.00 636.00 954.00 1,908.00 3,816.00 12,402.12 2,226.00 3,816.00 318.00 1,272.00 636.00 954.00 44,299.08 30,668.64 34,076.28	(66.78) (6.07) (12.14) (18.21) (36.42) (72.85) (488.36) (42.50) (72.85) (6.07) (24.28) (12.14) (18.21) 8.639.33 5.981.12 6,645.70
656-3000-002 656-3000-003 656-3000-029 656-5000-025 656-5000-030 656-5000-031 656-7000-050 656-7000-055 656-7000-055 656-7000-056 656-8000-079 657-3000-001 657-3000-002 657-3000-029 657-5000-025	Auto Insurance - FTTP Auto Insurance TMTP Auto Insurance - Laboratory Auto Insurance-Laboratory Auto Insurance-MPTP Auto Insurance-Pumping Auto Insurance-Distribution Auto Insurance-Distribution Auto Insurance-Distribution Auto Insurance-Field Service Auto Insurance - Courier Insurance - Auto Meter Shop Auto Insurance-HR/Info/Safety Auto Insurance- Admin General Liability Insurance FTTP Insurance General Liability - TMTP General Liability Insurance-Pumping	3,564.78 324.07 648.14 972.21 1,944.42 3,888.85 12,890.48 2,268.50 3,888.85 324.07 1,296.28 648.14 972.21 35,659.75 24,687.52 27,430.58 35,659.75	3,498.00 318.00 636.00 954.00 1,908.00 3,816.00 3,816.00 3,816.00 318.00 1,272.00 636.00 954.00 44,299.08 30,668.64 34,076.28 44,299.08	(66.78) (6.07) (12.14) (18.21) (36.42) (72.85) (488.36) (42.50) (72.85) (6.07) (24.28) (12.14) (18.21) 8,639.33 5,981.12 6,645.70 8,639.33
656-3000-002 656-3000-029 656-5000-025 656-5000-030 656-5000-031 656-7000-050 656-7000-051 656-7000-055 656-7000-055 656-8000-078 656-8000-079 657-3000-001 657-3000-002 657-5000-025 657-5000-030	Auto Insurance - FTTP Auto Insurance TMTP Auto Insurance- Laboratory Auto Insurance- Laboratory Auto Insurance-Pumping Auto Insurance-Pumping Auto Insurance-Distribution Auto Insurance-Distribution Auto Insurance-Meter Reading Auto Insurance-Field Service Auto Insurance - Courler Insurance - Auto Meter Shop Auto Insurance-HR/Info/Safety Auto Insurance- Admin General Liability Insurance FTTP Insurance General Liability - TMTP General Liability Insurance-Pumping General Liability Insurance-Pumping General Liability Insurance-Engineering	3,564.78 324.07 648.14 972.21 1,944.42 3,888.85 12,890.48 2,268.50 3,888.85 324.07 1,296.28 648.14 972.21 35,659.75 24,687.52 27,430.58 35,659.75 54,861.16	3,498.00 318.00 636.00 954.00 1,908.00 3,816.00 12,402.12 2,226.00 3,816.00 3,816.00 318.00 1,272.00 636.00 954.00 44,299.08 30,668.64 34,076.28 44,299.08 68,152.44	(66.78) (6.07) (12.14) (18.21) (36.42) (72.85) (488.36) (42.50) (72.85) (6.07) (24.28) (12.14) (18.21) 8,639.33 5,981.12 6,645.70 8,639.33 13,291.28
656-3000-002 656-3000-003 656-3000-029 656-5000-025 656-5000-030 656-7000-050 656-7000-050 656-7000-055 656-7000-055 656-7000-056 656-8000-078 656-8000-079 657-3000-002 657-3000-022 657-5000-025 657-5000-031	Auto Insurance - FTTP Auto Insurance TMTP Auto Insurance - Laboratory Auto InsuranceDevelopming Auto Insurance-Pumping Auto Insurance-Distribution Auto Insurance-Distribution Auto Insurance-Oistribution Auto Insurance-Field Service Auto Insurance - Courler Insurance - Auto Meter Shop Auto Insurance-HR/Info/Safety Auto Insurance- Admin General Liability Insurance FTTP Insurance General Liability - TMTP General Liability Insurance-Pumping General Liability Insurance-Distribution	3,564.78 324.07 648.14 972.21 1,944.42 3,888.85 12,890.48 2,268.50 3,888.85 324.07 1,296.28 648.14 972.21 35,659.75 24,687.52 27,430.58 35,669.75 54,861.16 53,830.44	3,498.00 318.00 636.00 954.00 1,908.00 3,816.00 12,402.12 2,226.00 3,816.00 318.00 1,272.00 636.00 954.00 44,299.08 30,668.64 34,076.28 44,299.08 68,152.44 71,278.07	(66.78) (6.07) (12.14) (18.21) (36.42) (72.85) (488.36) (42.50) (72.85) (6.07) (24.28) (12.14) (18.21) 8,639.33 5,981.12 6,645.70 8,639.33 13,291.28 17,447.63
656-3000-002 656-3000-003 656-3000-029 656-5000-025 656-5000-030 656-7000-050 656-7000-051 656-7000-055 656-7000-055 656-8000-078 656-8000-079 657-3000-001 657-3000-002 657-3000-025 657-5000-025 657-5000-031 657-7000-054	Auto Insurance - FTTP Auto Insurance TMTP Auto Insurance- Laboratory Auto InsuranceNPTP Auto Insurance-Pumping Auto Insurance-Pistribution Auto Insurance-Distribution Auto Insurance-Oistribution Auto Insurance-Field Service Auto Insurance - Courier Insurance - Auto Meter Shop Auto Insurance- HR/Info/Safety Auto Insurance- Admin General Liability Insurance FTTP Insurance General Liability - TMTP General Liability Insurance-Pumping General Liability Insurance- Engineering General Liability Insurance-Distribution General Liability Insurance-Distribution	3,564.78 324.07 648.14 972.21 1,944.42 3,888.85 12,890.48 2,268.50 3,888.85 324.07 1,296.28 648.14 972.21 35,659.75 24,687.52 27,430.58 35,659.75 54,861.16 53,830.44 27,430.58	3,498.00 318.00 636.00 954.00 1,908.00 3,816.00 12,402.12 2,226.00 3,816.00 3,816.00 3,816.00 318.00 1,272.00 636.00 954.00 44,299.08 30,668.64 34,076.28 44,299.08 68,152.44 71,278.07 31,236.59	(66.78) (6.07) (12.14) (18.21) (36.42) (72.85) (488.36) (42.50) (72.85) (6.07) (24.28) (12.14) (18.21) 8,639.33 5,981.12 6,645.70 8,639.33 13,291.28 17,447.63 3,806.01
656-3000-002 656-3000-003 656-3000-029 656-5000-025 656-5000-030 656-7000-051 656-7000-051 656-7000-055 656-7000-055 656-8000-078 656-8000-079 657-3000-002 657-3000-029 657-5000-030 657-5000-031 657-7000-054 657-8000-079	Auto Insurance - FTTP Auto Insurance TMTP Auto Insurance- Laboratory Auto Insurance Laboratory Auto Insurance Engineering Auto Insurance - Engineering Auto Insurance Distribution Auto Insurance Meter Reading Auto Insurance Meter Reading Auto Insurance Field Service Auto Insurance - Courler Insurance - Auto Meter Shop Auto Insurance - Courler Insurance - Auto Meter Shop Auto Insurance - Admin General Liability Insurance FTTP Insurance General Liability - TMTP General Liability Insurance MPTP General Liability Insurance Engineering General Liability Insurance-Distribution General Liability Insurance-Cust Service General Liability Insurance-Admin	3,564.78 324.07 648.14 972.21 1,944.42 3,888.85 12,890.48 2,268.50 3,888.85 324.07 1,296.28 648.14 972.21 35,659.75 24,687.52 27,430.58 35,659.75 54,861.16 53,830.44 27,430.58 13,715.29	3,498.00 318.00 636.00 954.00 1,908.00 3,816.00 12,402.12 2,226.00 3,816.00 318.00 1,272.00 636.00 954.00 44,299.08 30,668.64 34,076.28 44,299.08 68,152.44 71,278.07 31,236.59 6,823.23	(66.78) (6.07) (12.14) (18.21) (36.42) (72.85) (488.36) (42.50) (72.85) (6.07) (24.28) (12.14) (18.21) 8,639.33 5,981.12 6,645.70 8,639.33 13,291.28 17,447.63 3,806.01 (6,892.06)
656-3000-002 656-3000-003 656-3000-029 656-5000-025 656-5000-030 656-7000-050 656-7000-050 656-7000-055 656-8000-078 656-8000-079 657-3000-002 657-3000-029 657-5000-025 657-5000-031 657-7000-054 657-8000-079 658-3000-001	Auto Insurance - FTTP Auto Insurance TMTP Auto Insurance- Laboratory Auto InsuranceDevelopming Auto Insurance-Pumping Auto Insurance-Distribution Auto Insurance-Distribution Auto Insurance-Meter Reading Auto Insurance-Field Service Auto Insurance - Courier Insurance - Auto Meter Shop Auto Insurance - Courier Insurance - Auto Meter Shop Auto Insurance - HR/Info/Safety Auto Insurance - Admin General Liability Insurance FTTP Insurance General Liability - TMTP General Liability Insurance-MPTP General Liability Insurance-Pumping General Liability Insurance-Distribution General Liability Insurance-Cust Service General Liability Insurance-Admin Workers Comp Insurance-FTTP	3,564.78 324.07 648.14 972.21 1,944.42 3,888.85 12,890.48 2,268.50 3,888.85 324.07 1,296.28 648.14 972.21 35,659.75 24,687.52 27,430.58 35,659.75 54,861.16 53,830.44 27,430.58 13,715.29 6,735.46	3,498.00 318.00 636.00 954.00 1,908.00 3,816.00 12,402.12 2,226.00 3,816.00 318.00 1,272.00 636.00 954.00 44,299.08 30,668.64 34,076.28 44,299.08 68,152.44 71,278.07 31,236.59 6,823.23 8,303.84	(66.78) (6.07) (12.14) (18.21) (36.42) (72.85) (488.36) (42.50) (72.85) (6.07) (24.28) (12.14) (18.21) 8,639.33 5,981.12 6,645.70 8,639.33 13,291.28 17,447.63 3,806.01 (6,892.06) 1,568.38
656-3000-002 656-3000-003 656-3000-029 656-5000-025 656-5000-030 656-7000-051 656-7000-051 656-7000-055 656-7000-055 656-8000-078 656-8000-079 657-3000-002 657-3000-029 657-5000-030 657-5000-031 657-7000-054 657-8000-079	Auto Insurance - FTTP Auto Insurance TMTP Auto Insurance- Laboratory Auto Insurance Laboratory Auto Insurance Engineering Auto Insurance - Engineering Auto Insurance Distribution Auto Insurance Meter Reading Auto Insurance Meter Reading Auto Insurance Field Service Auto Insurance - Courler Insurance - Auto Meter Shop Auto Insurance - Courler Insurance - Auto Meter Shop Auto Insurance - Admin General Liability Insurance FTTP Insurance General Liability - TMTP General Liability Insurance MPTP General Liability Insurance Engineering General Liability Insurance-Distribution General Liability Insurance-Cust Service General Liability Insurance-Admin	3,564.78 324.07 648.14 972.21 1,944.42 3,888.85 12,890.48 2,268.50 3,888.85 324.07 1,296.28 648.14 972.21 35,659.75 24,687.52 27,430.58 35,659.75 54,861.16 53,830.44 27,430.58 13,715.29	3,498.00 318.00 636.00 954.00 1,908.00 3,816.00 12,402.12 2,226.00 3,816.00 318.00 1,272.00 636.00 954.00 44,299.08 30,668.64 34,076.28 44,299.08 30,668.64 34,076.28 44,299.08 68,152.44 71,278.07 31,236.59 6,823.23 8,303.84 2,085.23	(66.78) (6.07) (12.14) (18.21) (36.42) (72.85) (488.36) (42.50) (72.85) (6.07) (24.28) (12.14) (18.21) 8,639.33 5,981.12 6,645.70 8,639.33 13,291.28 17,447.63 3,806.01 (6,892.06)
656-3000-002 656-3000-003 656-3000-029 656-5000-025 656-5000-030 656-7000-050 656-7000-050 656-7000-055 656-8000-078 656-8000-079 657-3000-002 657-3000-029 657-5000-025 657-5000-031 657-7000-054 657-8000-079 658-3000-001	Auto Insurance - FTTP Auto Insurance TMTP Auto Insurance- Laboratory Auto InsuranceDevelopming Auto Insurance-Pumping Auto Insurance-Distribution Auto Insurance-Distribution Auto Insurance-Meter Reading Auto Insurance-Field Service Auto Insurance - Courier Insurance - Auto Meter Shop Auto Insurance - Courier Insurance - Auto Meter Shop Auto Insurance - HR/Info/Safety Auto Insurance - Admin General Liability Insurance FTTP Insurance General Liability - TMTP General Liability Insurance-MPTP General Liability Insurance-Pumping General Liability Insurance-Distribution General Liability Insurance-Cust Service General Liability Insurance-Admin Workers Comp Insurance-FTTP	3,564.78 324.07 648.14 972.21 1,944.42 3,888.85 12,890.48 2,268.50 3,888.85 324.07 1,296.28 648.14 972.21 35,659.75 24,687.52 27,430.58 35,659.75 54,861.16 53,830.44 27,430.58 13,715.29 6,735.46	3,498.00 318.00 636.00 954.00 1,908.00 3,816.00 12,402.12 2,226.00 3,816.00 318.00 1,272.00 636.00 954.00 44,299.08 30,668.64 34,076.28 44,299.08 68,152.44 71,278.07 31,236.59 6,823.23 8,303.84	$(66.78) \\ (6.07) \\ (12.14) \\ (18.21) \\ (36.42) \\ (72.85) \\ (488.36) \\ (42.50) \\ (72.85) \\ (6.07) \\ (24.28) \\ (12.14) \\ (18.21) \\ 8.639.33 \\ 5.981.12 \\ 6.645.70 \\ 8.639.33 \\ 13,291.28 \\ 17,447.63 \\ 3,806.01 \\ (6.892.06) \\ 1,568.38 \\ (12.14) \\ (18.21) \\ (18.21) \\ (14.21) \\ (1$
656-3000-002 656-3000-003 656-3000-029 656-5000-025 656-5000-030 656-7000-050 656-7000-051 656-7000-055 656-8000-078 656-8000-079 657-3000-002 657-3000-029 657-3000-029 657-5000-031 657-5000-031 657-7000-054 657-8000-079 658-3000-002 658-3000-002	Auto Insurance - FTTP Auto Insurance TMTP Auto Insurance - Laboratory Auto Insurance-MPTP Auto Insurance-Pumping Auto Insurance-Pumping Auto Insurance - Engineering Auto Insurance - Distribution Auto Insurance - Distribution Auto Insurance - Meter Reading Auto Insurance - Meter Reading Auto Insurance - Courler Insurance - Auto Meter Shop Auto Insurance - Courler Insurance - Auto Meter Shop Auto Insurance-HR/Info/Safety Auto Insurance-HR/Info/Safety Auto Insurance - Admin General Liability Insurance FTTP Insurance General Liability - TMTP General Liability Insurance-Pumping General Liability Insurance-Engineering General Liability Insurance-Distribution General Liability Insurance-Cust Service General Liability Insurance-FTTP Workers Comp Insurance TMTP Workers Comp Insurance-Laboratory	3,564.78 324.07 648.14 972.21 1,944.42 3,888.85 12,890.48 2,268.50 3,888.85 324.07 1,296.28 648.14 972.21 35,659.75 24,687.52 27,430.58 35,659.75 54,861.16 53,830.44 27,430.58 13,715.29 6,735.46 1,870.98 2,619.34	3,498.00 318.00 636.00 954.00 1,908.00 3,816.00 12,402.12 2,226.00 3,816.00 318.00 1,272.00 636.00 954.00 44,299.08 30,668.64 34,076.28 44,299.08 68,152.44 71,278.07 31,236.59 6,823.23 8,303.84 2,085.23 2,980.12	$(66.78) \\ (6.07) \\ (12.14) \\ (18.21) \\ (36.42) \\ (72.85) \\ (488.36) \\ (42.50) \\ (72.85) \\ (6.07) \\ (24.28) \\ (12.14) \\ (18.21) \\ 8.639.33 \\ 5.981.12 \\ 6.645.70 \\ 8.639.33 \\ 13.291.28 \\ 17.447.63 \\ 3.806.01 \\ (6.892.06) \\ 1.568.38 \\ 214.25 \\ 360.78 \\ (6.87) \\ (6.89.78) \\ (12.14) \\ (18.21) \\ (18$
656-3000-002 656-3000-003 656-3000-029 656-5000-025 656-5000-030 656-7000-050 656-7000-055 656-7000-055 656-7000-056 656-8000-079 657-3000-002 657-3000-029 657-5000-025 657-5000-030 657-5000-031 657-5000-031 657-7000-054 657-8000-079 658-3000-002 658-3000-003 658-3000-003 658-3000-020	Auto Insurance - FTTP Auto Insurance TMTP Auto Insurance- Laboratory Auto Insurance-Laboratory Auto Insurance-MPTP Auto Insurance-Pumping Auto Insurance-Distribution Auto Insurance-Distribution Auto Insurance-Distribution Auto Insurance-Oter Reading Auto Insurance-Field Service Auto Insurance - Courler Insurance - Auto Meter Shop Auto Insurance-HR/Info/Safety Auto Insurance-HR/Info/Safety Auto Insurance-Admin General Liability Insurance FTTP Insurance General Liability - TMTP General Liability Insurance-Pumping General Liability Insurance-Distribution General Liability Insurance-Cust Service General Liability Insurance-Admin Workers Comp Insurance-TTP Workers Comp Insurance-Laboratory Workers Comp Insurance-Laboratory	3,564.78 324.07 648.14 972.21 1,944.42 3,888.85 12,890.48 2,268.50 3,888.85 324.07 1,296.28 648.14 972.21 35,659.75 24,687.52 27,430.58 35,659.75 54,861.16 53,830.44 27,430.58 13,715.29 6,735.46 1,870.98 2,619.34 1,870.98	3,498.00 318.00 636.00 954.00 1,908.00 3,816.00 3,816.00 3,816.00 318.00 1,272.00 636.00 954.00 44,299.08 30,668.64 34,076.28 44,299.08 68,152.44 71,278.07 31,236.59 6,823.23 8,303.84 2,085.23 2,980.12 2,237.25	$(66.78) \\ (6.07) \\ (12.14) \\ (18.21) \\ (36.42) \\ (72.85) \\ (488.36) \\ (42.50) \\ (72.85) \\ (6.07) \\ (24.28) \\ (12.14) \\ (18.21) \\ 8,639.33 \\ 5,981.12 \\ 6,645.70 \\ 8,639.33 \\ 13,291.28 \\ 17,447.63 \\ 3,806.01 \\ (6,892.06) \\ 1,568.38 \\ 214.25 \\ 360.78 \\ 366.27 \\ (6.07) \\ (6.$
 656-3000-002 656-3000-029 656-5000-025 656-5000-030 656-5000-031 656-7000-050 656-7000-051 656-7000-055 656-7000-056 656-8000-078 656-8000-079 657-3000-002 657-3000-029 657-5000-031 657-5000-031 657-5000-031 657-8000-079 658-3000-002 658-3000-002 658-3000-002 658-3000-020 658-3000-020	Auto Insurance - FTTP Auto Insurance TMTP Auto Insurance-Laboratory Auto Insurance-Laboratory Auto Insurance-MPTP Auto Insurance-Pumping Auto Insurance-Distribution Auto Insurance-Distribution Auto Insurance-Distribution Auto Insurance-Meter Reading Auto Insurance-Field Service Auto Insurance - Courier Insurance - Auto Meter Shop Auto Insurance-HR/Info/Safety Auto Insurance- Admin General Liability Insurance FTTP Insurance General Liability - TMTP General Liability Insurance-Pumping General Liability Insurance-Distribution General Liability Insurance-Distribution General Liability Insurance-Admin Workers Comp Insurance-TTP Workers Comp Insurance-Laboratory Workers Comp Insurance-Instrumentation Workers Comp Insurance-Instrumentation	3,564.78 324.07 648.14 972.21 1,944.42 3,888.85 12,890.48 2,268.50 3,888.85 324.07 1,296.28 648.14 972.21 35,659.75 24,687.52 27,430.58 35,659.75 54,861.16 53,830.44 27,430.58 13,715.29 6,735.46 1,870.98 2,619.34 1,870.98 2,245.17	3,498.00 318.00 636.00 954.00 1,908.00 3,816.00 12,402.12 2,226.00 3,816.00 318.00 1,272.00 636.00 954.00 44,299.08 30,668.64 34,076.28 44,299.08 68,152.44 71,278.07 31,236.59 6,823.23 8,303.84 2,085.23 2,980.12 2,237.25 2,532.70	$(66.78) \\ (6.07) \\ (12.14) \\ (18.21) \\ (36.42) \\ (72.85) \\ (488.36) \\ (42.50) \\ (72.85) \\ (6.07) \\ (24.28) \\ (12.14) \\ (18.21) \\ 8,639.33 \\ 5,981.12 \\ 6,645.70 \\ 8,639.33 \\ 13,291.28 \\ 17,447.63 \\ 3,806.01 \\ (6,892.06) \\ 1,568.38 \\ 214.25 \\ 360.78 \\ 366.27 \\ 287.53 \\ (6.07) \\ (6.78) \\ (6.$
 656-3000-002 656-3000-029 656-5000-025 656-5000-030 656-5000-031 656-7000-050 656-7000-051 656-7000-055 656-7000-055 656-7000-056 656-8000-079 657-3000-002 657-3000-002 657-5000-025 657-5000-031 657-5000-031 657-7000-054 657-8000-079 658-3000-002 658-3000-002 658-3000-020 65	Auto Insurance - FTTP Auto Insurance TMTP Auto Insurance- Laboratory Auto Insurance- Laboratory Auto Insurance-Pumping Auto Insurance-Pistribution Auto Insurance-Distribution Auto Insurance-Distribution Auto Insurance-Meter Reading Auto Insurance-Meter Reading Auto Insurance - Courler Insurance - Auto Meter Shop Auto Insurance- HR/Info/Safety Auto Insurance- Admin General Liability Insurance FTTP Insurance General Liability - TMTP General Liability Insurance-Pumping General Liability Insurance-Distribution General Liability Insurance-Cust Service General Liability Insurance-Admin Workers Comp Insurance-Instrumentation Workers Comp Insurance-Instrumentation Workers Comp Insurance-Instrumentation Workers Comp Insurance-Instrumentation Workers Comp Insurance-MPTP	3,564.78 324.07 648.14 972.21 1,944.42 3,888.85 12,890.48 2,268.50 3,888.85 324.07 1,296.28 648.14 972.21 35,659.75 24,687.52 27,430.58 13,715.29 6,735.46 1,870.98 2,619.34 1,870.93	3,498.00 318.00 636.00 954.00 1,908.00 3,816.00 12,402.12 2,226.00 3,816.00 318.00 1,272.00 636.00 954.00 44,299.08 30,668.64 34,076.28 44,299.08 68,152.44 71,278.07 31,236.59 6,823.23 8,303.84 2,085.23 2,980.12 2,237.25 2,532.70 2,980.12	$(66.78) \\ (6.07) \\ (12.14) \\ (18.21) \\ (36.42) \\ (72.85) \\ (488.36) \\ (42.50) \\ (72.85) \\ (6.07) \\ (24.28) \\ (12.14) \\ (18.21) \\ 8,639.33 \\ 5,981.12 \\ 6,645.70 \\ 8,639.33 \\ 13,291.28 \\ 17,447.63 \\ 3,806.01 \\ (6,892.06) \\ 1,568.38 \\ 214.25 \\ 360.78 \\ 366.27 \\ 287.53 \\ 360.78 \\ (6.07) \\ (6.$
656-3000-002 656-3000-003 656-3000-029 656-5000-025 656-5000-030 656-7000-050 656-7000-050 656-7000-055 656-7000-055 656-8000-078 656-8000-079 657-3000-002 657-3000-002 657-5000-025 657-5000-031 657-5000-031 657-7000-054 657-8000-079 658-3000-002 658-3000-002 658-3000-020 658-3000-020 658-3000-020 658-3000-020 658-3000-020 658-3000-020 658-3000-020 658-3000-020 658-3000-020 658-3000-020 658-3000-020 658-3000-025 658-5001-030	Auto Insurance - FTTP Auto Insurance TMTP Auto Insurance - Laboratory Auto InsuranceNeTP Auto Insurance-Pumping Auto Insurance-Distribution Auto Insurance-Distribution Auto Insurance-Oistribution Auto Insurance-Meter Reading Auto Insurance-Field Service Auto Insurance - Courler Insurance - Auto Meter Shop Auto Insurance- HR/Info/Safety Auto Insurance- Admin General Liability Insurance FTTP Insurance General Liability - TMTP General Liability Insurance-Pumping General Liability Insurance-Distribution General Liability Insurance-Cust Service General Liability Insurance-FTTP Workers Comp Insurance-TMTP Workers Comp Insurance-Instrumentation Workers Comp Insurance-Instrumentation Workers Comp Insurance-Pumping Workers Comp Insurance-Pumping Workers Comp Insurance-Instrumentation Workers Comp Insurance-Pumping Workers Comp Insurance-Pumping Workers Comp Insurance-Pumping	3,564.78 324.07 648.14 972.21 1,944.42 3,888.85 12,890.48 2,268.50 3,888.85 324.07 1,296.28 648.14 972.21 35,659.75 24,687.52 27,430.58 335,669.75 54,861.16 53,830.44 27,430.58 13,715.29 6,735.46 1,870.98 2,619.34 1,870.98 2,245.17 2,619.34 6,735.46	3,498.00 318.00 636.00 954.00 1,908.00 3,816.00 12,402.12 2,226.00 3,816.00 318.00 1,272.00 636.00 954.00 44,299.08 30,668.64 34,076.28 44,299.08 68,152.44 71,278.07 31,236.59 6,823.23 8,303.84 2,085.23 2,980.12 2,237.25 2,532.70 2,980.12 8,054.08	$(66.78) \\ (6.07) \\ (12.14) \\ (18.21) \\ (36.42) \\ (72.85) \\ (488.36) \\ (42.50) \\ (72.85) \\ (6.07) \\ (24.28) \\ (12.14) \\ (18.21) \\ 8,639.33 \\ 5,981.12 \\ 6,645.70 \\ 8,639.33 \\ 13,291.28 \\ 17,447.63 \\ 3,806.01 \\ (6,892.06) \\ 1,568.38 \\ 214.25 \\ 360.78 \\ 366.27 \\ 287.53 \\ 360.78 \\ 1,318.62 \\ (6.07) \\ ($
656-3000-002 656-3000-003 656-3000-029 656-5000-025 656-5000-030 656-7000-050 656-7000-051 656-7000-055 656-7000-055 656-8000-078 656-8000-079 657-3000-002 657-3000-002 657-5000-029 657-5000-031 657-5000-031 657-7000-054 657-8000-079 658-3000-002 658-3000-002 658-3000-002 658-3000-029 658-3000-029 658-3000-025 658-5001-030 658-5001-031	Auto Insurance - FTTP Auto Insurance TMTP Auto Insurance-Laboratory Auto Insurance-MPTP Auto Insurance-Pumping Auto Insurance-Distribution Auto Insurance-Distribution Auto Insurance-Distribution Auto Insurance-Meter Reading Auto Insurance-Field Service Auto Insurance - Courler Insurance - Auto Meter Shop Auto Insurance - Courler Insurance - Auto Meter Shop Auto Insurance-HR/Info/Safety Auto Insurance-Admin General Liability Insurance FTTP Insurance General Liability - TMTP General Liability Insurance-Pumping General Liability Insurance-Pumping General Liability Insurance-Distribution General Liability Insurance-Cust Service General Liability Insurance-FTTP Workers Comp Insurance-FTTP Workers Comp Insurance-Instrumentation Workers Comp Insurance-Instrumentation Workers Comp Insurance-Pumping Workers Comp Insurance-Pumping Workers Comp Insurance-Pumping Workers Comp Insurance-Pumping Workers Comp Insurance-Instrumentation Workers Comp Insurance-Pumping Workers Comp Insurance-Pumping Workers Comp Insurance-Instrumentation Workers Comp Insurance-Instrumentation Workers Comp Insurance-Instrumentation Workers Comp Insurance-Instrumentation Workers Comp Insurance-Instrumentation Workers Comp Insurance-Instrumentation	3,564.78 324.07 648.14 972.21 1,944.42 3,888.85 12,890.48 2,268.50 3,888.85 324.07 1,296.28 648.14 972.21 35,659.75 24,687.52 27,430.58 35,659.75 24,687.52 27,430.58 13,715.29 6,735.46 1,870.98 2,619.34 6,735.46 13,185.77	3,498.00 318.00 636.00 954.00 1,908.00 3,816.00 12,402.12 2,226.00 3,816.00 318.00 1,272.00 636.00 954.00 44,299.08 30,668.64 34,076.28 44,299.08 68,152.44 71,278.07 31,236.59 6,823.23 8,303.84 2,085.23 2,980.12 2,237.25 2,532.70 2,980.12 8,054.08 17,082.22	$(66.78) \\ (6.07) \\ (12.14) \\ (18.21) \\ (36.42) \\ (72.85) \\ (488.36) \\ (42.50) \\ (72.85) \\ (6.07) \\ (24.28) \\ (12.14) \\ (18.21) \\ 8,639.33 \\ 5,981.12 \\ 6,645.70 \\ 8,639.33 \\ 13,291.28 \\ 17,447.63 \\ 3,806.01 \\ (6,892.06) \\ 1,568.38 \\ 214.25 \\ 360.78 \\ 360.78 \\ 360.78 \\ 360.78 \\ 360.78 \\ 1,318.62 \\ 3,896.45 \\ (6.07) \\$
656-3000-002 656-3000-003 656-3000-029 656-5000-025 656-5000-030 656-7000-050 656-7000-050 656-7000-055 656-7000-055 656-8000-078 656-8000-079 657-3000-002 657-3000-029 657-5000-030 657-5000-031 657-5000-031 657-7000-054 657-8000-079 658-3000-002 658-3000-002 658-3000-002 658-3000-020 658-3000-020 658-3000-025 658-5001-030 658-5001-031 658-7000-050	Auto Insurance - FTTP Auto Insurance TMTP Auto Insurance-Laboratory Auto Insurance-MPTP Auto Insurance-Pumping Auto Insurance-Distribution Auto Insurance-Distribution Auto Insurance-Distribution Auto Insurance-Meter Reading Auto Insurance-Field Service Auto Insurance - Courier Insurance - Auto Meter Shop Auto Insurance - Admin General Liability Insurance FTTP Insurance General Liability - TMTP General Liability Insurance-PUTP General Liability Insurance-PUTP General Liability Insurance-Distribution General Liability Insurance-Distribution General Liability Insurance-Cust Service General Liability Insurance-FTTP Workers Comp Insurance-Instrumentation Workers Comp Insurance-Instrumentation Workers Comp Insurance-Instrumentation Workers Comp Insurance-Pumping Workers Comp Insurance-Distribution Workers Comp Insurance-Instrumentation Workers Comp Insurance-Instrumentation Workers Comp Insurance-Distribution Workers Comp Insurance-Instrumentation Workers Comp Insurance-Instrumentation Workers Comp Insurance-Instrumentation Workers Comp Insurance-Distribution Workers Comp Insurance-Distribution	3,564.78 324.07 648.14 972.21 1,944.42 3,888.85 12,890.48 2,268.50 3,888.85 324.07 1,296.28 648.14 972.21 35,659.75 24,687.52 27,430.58 35,659.75 54,861.16 53,830.44 27,430.58 13,715.29 6,735.46 1,870.98 2,619.34 6,735.46 13,185.77 2,619.34	3,498.00 318.00 636.00 954.00 1,908.00 3,816.00 12,402.12 2,226.00 3,816.00 3,816.00 318.00 1,272.00 636.00 954.00 44,299.08 30,668.64 34,076.28 44,299.08 68,152.44 71,278.07 31,236.59 6,823.23 8,303.84 2,085.23 2,980.12 2,237.25 2,532.70 2,980.12 8,054.08 17,082.22 2,220.03	$(66.78) \\ (6.07) \\ (12.14) \\ (18.21) \\ (36.42) \\ (72.85) \\ (488.36) \\ (42.50) \\ (72.85) \\ (6.07) \\ (24.28) \\ (12.14) \\ (18.21) \\ 8.639.33 \\ 5.981.12 \\ 6.645.70 \\ 8.639.33 \\ 13,291.28 \\ 17,447.63 \\ 3,806.01 \\ (6.892.06) \\ 1,568.38 \\ 214.25 \\ 360.78 \\ 366.27 \\ 287.53 \\ 360.78 \\ 360.78 \\ 1,318.62 \\ 3,896.45 \\ (399.31) \\ (399.31) \\ (6.97) \\ (27.85) \\ (399.31) \\ (12.14) \\ (12.$
656-3000-002 656-3000-003 656-3000-029 656-5000-025 656-5000-030 656-7000-050 656-7000-051 656-7000-055 656-7000-055 656-8000-078 656-8000-079 657-3000-002 657-3000-002 657-5000-029 657-5000-031 657-5000-031 657-7000-054 657-8000-079 658-3000-002 658-3000-002 658-3000-002 658-3000-029 658-3000-029 658-3000-025 658-5001-030 658-5001-031	Auto Insurance - FTTP Auto Insurance TMTP Auto Insurance-Laboratory Auto Insurance-MPTP Auto Insurance-Pumping Auto Insurance-Distribution Auto Insurance-Distribution Auto Insurance-Distribution Auto Insurance-Meter Reading Auto Insurance-Field Service Auto Insurance - Courler Insurance - Auto Meter Shop Auto Insurance - Courler Insurance - Auto Meter Shop Auto Insurance-HR/Info/Safety Auto Insurance-Admin General Liability Insurance FTTP Insurance General Liability - TMTP General Liability Insurance-Pumping General Liability Insurance-Pumping General Liability Insurance-Distribution General Liability Insurance-Cust Service General Liability Insurance-FTTP Workers Comp Insurance-FTTP Workers Comp Insurance-Instrumentation Workers Comp Insurance-Instrumentation Workers Comp Insurance-Pumping Workers Comp Insurance-Pumping Workers Comp Insurance-Pumping Workers Comp Insurance-Pumping Workers Comp Insurance-Instrumentation Workers Comp Insurance-Pumping Workers Comp Insurance-Pumping Workers Comp Insurance-Instrumentation Workers Comp Insurance-Instrumentation Workers Comp Insurance-Instrumentation Workers Comp Insurance-Instrumentation Workers Comp Insurance-Instrumentation Workers Comp Insurance-Instrumentation	3,564.78 324.07 648.14 972.21 1,944.42 3,888.85 12,890.48 2,268.50 3,888.85 324.07 1,296.28 648.14 972.21 35,659.75 24,687.52 27,430.58 35,659.75 24,687.52 27,430.58 13,715.29 6,735.46 1,870.98 2,619.34 6,735.46 13,185.77	3,498.00 318.00 636.00 954.00 1,908.00 3,816.00 12,402.12 2,226.00 3,816.00 318.00 1,272.00 636.00 954.00 44,299.08 30,668.64 34,076.28 44,299.08 68,152.44 71,278.07 31,236.59 6,823.23 8,303.84 2,085.23 2,980.12 2,237.25 2,532.70 2,980.12 8,054.08 17,082.22	$(66.78) \\ (6.07) \\ (12.14) \\ (18.21) \\ (36.42) \\ (72.85) \\ (488.36) \\ (42.50) \\ (72.85) \\ (6.07) \\ (24.28) \\ (12.14) \\ (18.21) \\ 8,639.33 \\ 5,981.12 \\ 6,645.70 \\ 8,639.33 \\ 13,291.28 \\ 17,447.63 \\ 3,806.01 \\ (6,892.06) \\ 1,568.38 \\ 214.25 \\ 360.78 \\ 366.27 \\ 287.53 \\ 360.78 \\ 1,318.62 \\ 3,896.45 \\ \end{cases}$

•

658-7000-052	Workers Comp Insurance-Acct Serv	5,646,11	7,150.54	1,504.43
658-7000-055	Workers Comp Insurance - Courier	1,089.39	447.48	(641.91)
658-7000-056	Insurance - Workers Comp.	1,122.57	1,798.42	675.85
658-8000-072	Workers Comp Insurance- Executive Mgt	748.41	1,046.94	298.53
658-8000-074	Workers Comp Insurance-Accting	1,496.74		141.03
		•	1,637.77	
658-8000-078	Workers Comp Insurance- HR/Info/Safety	3,367.78	3,723.01	355.23
658-8000-079	Workers Comp Insurance-Admin	190.00	0.00	(190.00)
659-3000-001	Pollution Insurance-FTTP	53,604.87	43,288.69	(10,316.18)
659-8000-076	Insurance Expense - Public Officials	26,003.23	37,513.86	11,510.63
659-8000-079	Insurance- Officials	25,199.96	28,717.89	3,517.93
	(59360) Insurance Claims Exp.	469,244.70	541,654.25	72,409.55
503-0000-000	Depreciation Expense	8,487,676.51	9,296,885.28	809,208.77
506-0001-000	Amort of Acq. Adj.	201,120.00	201,120.00	0.00
				****************
	(59410) Depreciation Exp.	8,688,796.51	9,498,005.28	809,208.77
670-7000-054	Bad Debt Expense	575,519.71	506,851.19	(68,668.52)
	(59420) Bad Debt expense	575,519.71	506,851.19	(68,668.52)
		010,010.11	000,001.10	(00,000,02)
601-8100-072	Executive Mgt.Labor	378,579.17	414,651.24	36,072.07
		-		
601-8100-076	Board of Comm Monthly Fee	36,000.00	36,000.00	0.00
601-8101-078	Labor - Supervision Detainee's	21,574.97	20,979.08	(595.89)
	- · · · · · · · · · · · · · · · · · · ·			
	Salarles & Wages Officers	436,154.14	471,630.32	35,476.18
667-8000-080	PSC Expense Rate Case	37,094.71	39,672.96	2,578.25
667-8000-081	PSC Annual Assessment Fee	64,932.69	65,926.75	994.06
	(59335) Regulatory Comm. Exp.	102,027.40	105,599.71	3,572.31
				-
699-3000-001	Taxes Other Than Income Taxes (Fica) - FTTP	50,898.21	41,675.52	(9,222.69)
699-3000-002	Taxes Other Than Income Taxes(Fica) - TMTP	16,399.93	14,931.50	(1,468.43)
	• •	30,896.97	28,615.91	• • •
699-3000-003	Taxes Other Than Income Taxes - Lab			(2,281.06)
699-3000-029	FICA-Ops MPTP	8,661.09	14,820.86	6,159.77
699-4000-001	Taxes Other Than Income Taxes - FTTP	20,406.21	17,670.47	(2,735.74)
699-4000-002	Taxes Other Than Income Taxes - TMTP	4,496.52	4,307.47	(189.05)
699-4000-020	Taxes Other Than Income Taxes - Inst.	20,169.67	19,527.92	(641.75)
699-4000-029	FICA - MPTP	11,976.98	5,152.40	(6,824.58)
699-5000-030	FICA Engineering	82,516.44	80,016.62	(2,499.82)
699-5000-033	FICA Taxes-Flushing	4,319.81	4,616.93	297.12
699-6000-025	Taxes Other Than Income Taxes - Pumping	27,958.88	33,022.56	5,063.68
699-6000-031	Taxes Other Than Income Taxes - Distribution	142,229.23	133,130.47	(9,098.76)
699-7000-050	Taxes Other Than Income Taxes(FICA) - Meter Reading	8,155.12	6,406.88	(1,748.24)
699-7000-051	Taxes Other Than Income Taxes(FICA) - Field Svc.	38,574.96	38,230.59	(344.37)
699-7000-052	Taxes Other Than Income Tax(FICA) - Acct. Serv.	45,952.43	39,065.68	(6,886.75)
699-7000-055	FICA Taxes - Courier	3,104.56	2,065.31	(1,039.25)
699-7000-056	FICA - Meter Shop	14,898.19	16,399.03	1,500.84
699-8000-072	Taxes Other Than Income Taxes(FICA) - Exc Mgt.	19,494.21	21,506.19	2,011.98
699-8000-074	Taxes Other Than Income Taxes(FICA) - Accting	9,822.11	8,099.79	(1,722.32)
699-8000-076	Taxes Other Than Income Taxes(FICA) - BOC	2,370.60	2,332.80	(37.80)
699-8000-078	FICA Taxes - HR/Info Systems	33,687.14	33,276.54	(410.60)
699-8000-079	Taxes Other than Income Taxes - Bottlers	499.82	0.00	(499.82)
	(59330) Taxes Other Than Income	597,489.08	564,871.44	(32,617.64)
		,		(,•
	Operating Expense	32,206,909.10	32,313,631.48	106,722.38
	operating Experies		021010,001110	100,122.00
527-0001-000	Interest Expense	7,514,522.80	7,746,446.01	231,923.21
021-0001-000		TTULLIOU		201,020,21
	(59100) interest Expense	7,514,522,80	7,746,446.01	231,923.21
	(59100) interest Expense	1,014,022.00	1,140,440.01	231,823.21
000 0000 070	Advertising Function	40 04E 94	45 040 07	0 500 00
660-8000-079	Advertising Expense	13,315.71	15,912.67	2,596.96
635-8000-079	Contractual Other - Misc.	153,455.07	94,077.82	(59,377.25)
675-3002-001	Uniforms-FTTP	2,864.40	2,199.80	(664.60)

675-3002-002	Uniforms- TMTP	1,006.26	688.47	(317.79)
675-3002-003	Uniforms-Laboratory	768.91	542.12	(226.79)
675-3002-020	Uniforms-Instrumentation	1,208.14	482.23	(725.91)
675-3002-029	Uniforms MPTP	991.50	808.63	(182.87)
675-5000-030	Miscellaneous Exp Engineering	0.00	52.58	52.58
675-5001-030	Uniforms- Engineering	3,474.30	3,394.82	(79.48)
675-5002-027	Uniforms - Pumping	3,857.63	4,155.38	297.75
675-6001-031	Uniforms - Distribution	10,502.65	9,884.48	(618.17)
675-7001-052	Misc. Exp - Account Service	256.71	317.95	61.24
675-7002-050	Uniforms - Meter Readers	296.68	623.19	326.51
675-7002-051	Uniforms - Field Service	2,446.95	2,464.85	17.90
675-7002-052	Misc, Exp - Interest Expense - Cash Guarantee	(4.10)	0.00	4.10
675-7002-055	Uniforms - Courier	145.11	72.13	(72.98)
675-7002-056	Uniforms - Meter Shop	1,519.52	1,307.67	(211.85)
675-7003-052	Uniforms - Account Service	322.08	1,443.20	1,121.12
675-8000-072	Misc, Exp -Executive Mgt.	174.71	(7.15)	(181.86)
675-8000-074	Misc. Exp - Bookkeeping/Accounting	521.52	(94.45)	(615.97)
675-8000-076	Misc Exp - BOC	1,737.70	2,407.27	669.57
675-8000-078	Misc Exp - HR/Info Systems	1,061.00	3,222.34	2,161.34
675-8000-079	Miscellaneous Expense - Other	17,327.66	29,462.64	12,134.98
675-8000-085	Miscellaneous - Central Facility	1,050.43	45.00	(1,005.43)
675-8101-078	Detainee Supplies & Misc	10,800.84	7,581.41	(3,219.43)
	Rental Exp., Distribution	4,366.65	•	507.35
642-6000-031	Rental Exp., Distribution Rental Exp Administration	4,308.05	4,874.00 1,500.00	1,500.00
642-8000-072	Remai Exp - Auministration	0.00	1,000.00	1,500.00
	(59500) Miscellaneous Expense	233,468.03	187,419.05	(46,048.98)
528-0001-000	Amort. of Bond Discount/Premium	232,131.48	185,687.46	(46,444.02)
528-0002-000	Amort, of Bond Issue Costs	113,957.16	138,280.10	24,322.94
529-0003-000	Gain/Loss on Early Ext.of Debt	378,962.40	378,962.40	0.00
020 0000 000				•••••
	(59415) Amortization	725,051.04	702,929.96	(22,121.08)
	Other Expenses	8,473,041.87	8,636,795.02	163,753.15
	Total Expenses	40,679,950.97	40,950,426.50	270,475.53
	Net (Income) Loss	(4,938,781.33)	(6,918,273.42)	(1,979,492.09)
	Sum of All Accounts			
	Check			
	Total Assets	378,852,267.72	421,685,866.36	42,833,598.64
	Total Liabilites	(234,369,075.32)	(270,284,400.54)	(35,915,325.22)
	Equity (Before Income)	(139,544,411.07)	(144,483,192.40)	(4,938,781.33)
	Net Income	(4,938,781.33)	(6,918,273.42)	(1,979,492.09)
		(4,000,101,00)	(0,010,210,42)	(1,010,402,00)

.

17) In his Direct Testimony in response to Question 26, Paul Herbert states: "The step 1 rates were designed to be approximately half-way between the present rates and the proposed set 2 rates." Explain why the step 1 rates designed to be halfway between the present rates and the proposed step 2 rates.

# **RESPONSE**:

Since the rate increase is proposed in a two-step process, it was logical to recover half of the total increase in the first step and the other half in the second step. See response to question No. 2 which shows that approximately half of the total increase is recovered with the first step increase.

18) In his Direct Testimony in response to Question 22, Mr. Herbert states: "The guidelines established were: (1) maintain the existing rate structure applicable to all classifications excluding wholesale, which includes a service charge by meter size and a three-block volumetric charge; (2) increase customer charges and volumetric charges to produce revenues among the classes in conformity with or toward the indicated cost of service and to generate sufficient revenues to recover the total cost of service: and (3) design the proposed rate structure to be implemented over a 2 step phase-in plan which reflects the District's effort toward a gradual adjustment of its rates." Describe how these guidelines were established. Identify and discuss the theory or policy rationale for the guidelines.

## **RESPONSE:**

The guidelines were established in discussions with NKWD management.

The rationale for maintaining the basic existing rate structure considers that the existing structure has been approved by the PSC and that changing the basic structure could cause adverse impacts on certain customers. The existing structure also conforms with accepted industry guidelines.

The rationale for moving revenues toward the indicated cost of service results considers that the cost of service study provides the primary guidance of how the cost of service should be recovered. The proposed Step 2 Rates which move revenues to the cost of service by customer classification are appropriate.

The rationale for a two-step phase-in of the rates considers gradualism and mitigates the effect of the increase in a single-step proposal.

- 19) Refer to Mr. Herbert's Response to Question 16 in his Direct Testimony.
  - a. State whether the estimated demands used in the current cost-of-service study are the same as those used in the cost-of-service study submitted in Case No. 2010-00094.
  - b. If the estimated demands are not the same, explain why. Describe all changes in the methodology used to determine estimated demands in the current study from those used in the previous study and why these changes were implemented.

RESPONSE:

- a) Yes. The estimated demand factors are the same as those used in the District's cost of service study submitted in Case No. 2010-00094.
- b) Not applicable.

- 20) Refer to Mr. Herbert's Response to Question 24 in his Direct Testimony.
  - a. Explain the service charges established by the cost-of-service study are not fully implemented.
  - b. Provide all correspondence, electronic mail messages, and memorandum Mr. Herbert and Northern District relating to the development of the service charges.
  - c. Describe how the service charge increase of \$1.20 or 9.23% was determined.

# RESPONSE:

- a) The customer cost analysis shown on Schedule E of Exhibit N provides an indication of what the customer charges should be. The District proposed increases to customer charges that move toward customer costs by increasing the customer charges by 9.23%, which is higher than the overall increase of 6.3%. Increasing the customer charges to reflect the full customer costs would have required a 36% increase to the 5/8-inch monthly charge and a 45% increase to the 5/8-inch quarterly charge. Keeping the customer charge increase to the level proposed mitigated the increase to bills of small users who may be on fixed or limited incomes.
- b) Discussions concerning the development of customer charges were conducted telephonically so no written or electronic media are available.
- c) See the response to part a. The customer charge increase was kept below 10% considering the overall increase of 6.3%.

Q21. Refer to the Petition, Exhibit C, page 30.

Q21a. Refer to line 28. Explain why the total line loss does not equal Line 4 when added with Line 13 and Line 21. Provide a corrected version for this response if necessary.

A21a. There was an error in the formula calculating the number, it has been corrected. Revised page 30 for 2010 and 2011 is attached.

Q21b. Based on the information provided, explain why the water loss increased approximately four percent from the previous year.

A21b. Refer to response to Q21a.

Q21c. Provide Northern District's current policies, programs, and procedures to reduce non-revenue water loss in its system.

A21c. There is no written policy; but the District is always monitoring the system for losses or pressure changes in the system through its SCADA System. The District had a formal in-house leak detection program until approximately year 2007. At this time, the employees that were assigned to the program either retired or left the District. In an effort to maximize cost effectiveness, the District has pursued outsourcing this function. In 2010, the district initiated a pilot program in which it contracted with ADS Environmental Services to listen for leaks on a 15 mile gridded portion of the system. Having success with this pilot study, the District pursued a more aggressive approach in which in 2011 it outsourced leak detection on several gridded areas totaling 67 miles in our river cities. We are presently working on this year's program.

Q21d. Describe "Other Sales" (Line 12) and "Other-Other Water Used" (Line 20)

A21d. Water purchased at water hauling stations and water used from FH.

Q12e. Describe how each item in this report was derived. Provide all documents and workpapers used to derive each item, state all assumptions used, and show all calculations.

A21d. The district maintains a work sheet on which production numbers from the Plant are posted, Billing numbers from the billing department, and water loss work sheet populated by each department. The three spread sheets are attached.

Q12f. Explain any difference of five percent or more from the previous year's water statistics figures.

A12f. Please refer to response to Q21a.

## Sales for Resale (466)

ſ	2010			
Line	Company	Gallons(000's)	Avg. Rate (Cents)	Amount
1	Pendleton County Water Dist.	104,902.5	2.97/1,000gals	\$313,846.38
2	City of Walton	180,083.2	2.97/1,000gals	\$535,202.34
3	Bullock Pen Water District	168,711.4	2.97/1,000gals	\$502,440.05
4				
5				
6				
7				
8				
Total		453,697.1		\$1,351,488.77
I				

#### WATER STATISTICS

Line	Item	Gallons (000's)
1	WATER PRODUCED, PURCHASED, & DISTRIBUTED	
2	Water Produced	10,463,564.7
3	Water Purchased	
4	TOTAL PRODUCED AND PURCHASED	10,463,564.7
5		
6	WATER SALES:	
7	Residential	5,669,549.1
8	Commercial	1,515,372.5
9	Industrial	928,878.4
10	Irrigation	
11	Resale	453,697.1
12	Other Sales	25,726
13	TOTAL WATER SALES	8,593,223.1
14		
15	OTHER WATER USED (estimate portions not metered)	
16	Utility/water treatment plant	199,654.0
17	Wastewater plant	
18	System flushing	246,783.2
19	Fire Department	4,541.7
20	Other (construction, flushing, disinfection, ect.)	42,625.3
21	TOTAL OTHER WATER USED	493,604.2
22		
23	Water Loss:	
24	Tank Overflows	
25	Line Breaks	109,449
26	Line Leaks	
27	Other	1,267,289
28	Total Line Loss	1,376,737
29		
30	Note: Line 13 + Line 21 + Line 28 Must Equal Line 4	9,196,275.9
31		
32	UNACCOUNTED-FOR WATER LOSS PERCENTAGE	10.1.00
33	Line 26 divided by Line 4	13.16%

## Sales for Resale (466)

	2011			
Line	Company	Gallons(000's)	Avg. Rate (Cents)	Amount
1	Pendleton County Water Dist.	97,771.8	3.05/1,000gals	\$296,406.06
2	City of Walton	173,046.8	3.05/1,000gals	\$525,050.09
3	Bullock Pen Water District	164,037.2	3.05/1,000gals	\$497,686.96
4				
5				
6				
7				
8				
Total		434,855.8		\$1,319,143.11

#### WATER STATISTICS

[		
Line	Item	Gallons (000's)
1	WATER PRODUCED, PURCHASED, & DISTRIBUTED	
2	Water Produced	9,998,889.1
3	Water Purchased	
4	TOTAL PRODUCED AND PURCHASED	9,998,889.1
5		
6	WATER SALES:	
7	Residential	5,483,486.3
8	Commercial	1,459,979.3
9	Industrial	794,239.1
10	Irrigation	
11	Resale	434,855.8
12	Other Sales	22,944
13	TOTAL WATER SALES	8,195,504.0
14		
15	OTHER WATER USED (estimate portions not metered)	
16	Utility/water treatment plant	139,842.8
17	Wastewater plant	
18	System flushing	225,730.0
19	Fire Department	3,800.2
20	Other (construction, flushing, disinfection, ect.)	49,189.5
21	TOTAL OTHER WATER USED	418,562.5
22		
23	Water Loss:	
24	Tank Overflows	
25	Line Breaks	59,952
26	Line Leaks	
27	Other	1,324,871
28	Total Line Loss	1,384,823
29		
30	Note: Line 13 + Line 21 + Line 28 Must Equal Line 4	9,998,889.1
31		
32	UNACCOUNTED-FOR WATER LOSS PERCENTAGE	
33	Line 28 divided by Line 4	13.85%

NKWD December 31, 2011													December 2011		
Water Loss Summary	2009	2010	2010	2010	2010	2010	2010	2010	2010	2010	2010	2010	2010		
	December	January	February	March	April	May	June	July	August	September	October	November	December		
Produced 000's	9,945,253	9,885,863	9,837,376	9,839,532	9,857,399	9,863,868	9,872,259	9,972,787	10,158,012	10,296,813	10,441,105	10,461,692	10,463,56		
Purchased 000's															
	9,945,253	9,885,863	9,837,376	9,839,532	9,857,399	9,863,868	9,872,259	9,972,787	10,158,012	10,296,813	10,441,105	10,461,692	10,463,56		
Sold 000's	8,064,580	8,036,146	8,032,919	8,041,396	8,102,193	8,180,624	8,230,903	8,303,849	8,348,396	8,488,218	8,627,749	8,779,918	8,593,223		
Loss 000'	1,880,672	1,849,717	1,804,457	1,798,135	1,755,205	1,683,244	1,641,356	1,668,938	1,809,616	1,808,596	1,813,356	1,681,774	1,870,34		
% of Water Loss	18.9%	18.7%	18.3%	18.3%	17.8%	17.1%	16.6%	16.7%	17.8%	17.6%	17.4%	16.1%	17.99		
% of Water Sold	81.1%	81.3%	81.7%	81.7%	82.2%	82.9%	83.4%	83.3%	82.2%	82.4%	82.6%	83.9%	82.19		
Accounted For Loss 000's	574,940.0	786,561.4	487,819.5	521,603.5	472,614.6	517,518.2	522,677.8	531,348.7	534,147.8	546,272.9	546,286.0	547,560.3	603,052.		
Adjusted Loss 000's	1,305,732.2	1,063,155.4	1,316,637.6	1,276,531.8	1,282,590.8	1,165,725.9	1,118,678.2	1,137,589.7	1,275,468.6	1,262,322.6	1,267,069.7	1,134,214.0	1,267,288.		
% of Water Loss	13.13%	10.75%	13.38%	12.97%	13.01%	11.82%	11.33%	11.41%	12.56%	12.26%	12.14%	10.84%	12.11%		
	2010	2011	2011	2011	2011	2011	2014	2014	2011	2011	2014	2011	2011		
	December	January	February	March	April	May	2011 June	2011 July	August	September	2011 October	November	December		
Produced 000's	10,463,565	10,444,412	10,424,501	10,393,922	10,359,784	10,337,106	10,339,636	10,400,904	10,336,295	10,162,042	10,037,386	10,010,894	9,998,88		
TOTAL	10,463,565	10,444,412	10,424,501	10,393,922	10,359,784	10,337,106	10,339,636	10,400,904	10,336,295	10,162,042	10,037,386	10,010,894	9,998,88		
Sold 000's	8,593,223	8,665,559	8,688,945	8,720,900	8,705,873	8,696,928	8,668,091	8,607,012	8,612,756	8,630,525	8,561,788	8,436,477	8,195,504		
Loss 000's	1,870,342	1,778,854	1,735,557	1,673,022	1,653,911	1,640,179	1,671,545	1,793,892	1,723,539	1,531,517	1,475,599	1,574,417	1,803,38		
% of Water Loss	17.9%	17.0%	16.6%	16.1%	16.0%	15.9%	16.2%	17.2%	16.7%	15.1%	14.7%	15.7%	18.0%		
% of Water Sold	82.1%	83.0%	83.4%	83.9%	84.0%	84.1%	83.8%	82.8%	83.3%	84.9%	85.3%	84.3%	82.0%		
Accounted For Loss 000's	603,052.8	592,291.6	578,698.9	574,365.6	566,261.0	552,057.6	542,210.0	512,915.5	504,240.3	487,300.8	504,565.8	512,810.7	478,450.		
Adjusted Loss 000's	1,267,288.7	1,186,562.2	1,156,857.6	1,098,656.5	1,087,650.2	1,088,121.0	1,129,335.2	1,280,976.4	1,219,298.9	1,044,216.5	971,032.8	1,061,606.2	1,324,934.		
% of Water Loss	12.11%	11.36%	11.10%	10.57%	10.50%	10.53%	10.92%	12.32%	11.80%	10.28%	9.67%	10.60%	13.25%		
		12,000,000					Water Lo	oss 2011		I					
		11,500,000													
		10,500,000													
		9,500,000													
		8,500,000													
		7,500,000													
		<b>G</b> ,500,000													
		500,000													
		4,500,000													
		4,000,000													
		3,000,000													
		2,000,000													
		1,500,000													
		500,000													
			January	February	March	April N	lay Jun	e July 12Month Figur	August	September	October	November	December		
						L	05					L	1		

Page 25

			2010	2011	2011	2011	2011	2011	2011	2011	2011	2011	2011	2011	2011
DESCRIPTION	Staff	YEAR TO DATE TOTALS	December	January	February	March	April	May	June	July	August	September	October	November	December
1-1-2011 to 12-31-2011		gallons	gallons	gallons	gallons	gailons	gallons	gallons	gallons	gallons	gallons	gallons	gallons	gallons	gallons
FTTP WATER PRODUCED	Ron B	7,654,475,000	668,621,666	619,335,000	547.449,000	617,478,000	609,834,000	657,624,000	555, 833, 000	702,001,000	698,024,000	633,771,000	696,623,000	618,419,000	698,084,000
TMTP WATER PRODUCED	Ron B	1, 565, 738, 888	32,347,917	92,250,000	96,750,055	82,894,750	66,843,750	91,662,500	247,166,667	278,917,000	275,270,833	175,875,000	93, 483, 333	64,625,000	0
MPTP WATER PRODUCED	Ron B	778,675,430	67,956,000	67,958,630	60,355,000	65,593,000	66,995,800	74,821,000	78,289,000	80,411,000	74,343,000	63,055,000	33,172,000	57,375,000	56,307,000
TOTAL WATER PROCUCED/PURCHASED	Ron B	9,998,889,318	768,925,583	779,543,630	704,554,055	765,965,750	743,673,550	824,107,500	881,288,667	1,061,329,000	1,047,637,833	872,701,000	823,278,333	740,419,000	754,391,000
WATER SOLD	Ron B	8,195,503,918	1,069,020,256	597,777,731	511,769,782	840,536,688	524,235,146	492,917,203	824,760,088	593,947,590	580,715,478	1,142,948,159	692,014,860	566,737,867	827,143,326
WATER USED IN PLANT OPERATIONS	Ron B	139,842,750	8,327,639	9,343,980	9,768,840	11,041,847	10,677,560	10,901,467	10,764,719	13,634,501	12,642,605	12,537,765	11,752,358	18,838,960	7,938,148
WATER LOSS DUE TO MOVE-IN & MOVE-OUT	Cathy	20,757,235	455,532	368,764	1,948,775	881,892	1,392,028	393,448	367,268	583, 440	850,476	328,372	6,047,580	288,728	7,306,464
ADJUSTMENTS TO CUSTOMER BILLS	Cathy	28,368,468	4,390,760	1,518,440	653,004	937,992	2,409,308	783,904	773,964	764,456	2,577,608	122,672	13,363,056	2,333,012	2,131,052
FLUSHING TO CLEAR WATER AND CONTINUOUS FLOW BLOW-OFFS	Rusty	214,661,279	8,029,136	6,829,436	6,172,496	13,222,030	18,931,728	23, 345, 943	26,472,082	18,380,699	22,048,435	28,096,552	29,353,556	16,042,906	5,765,416
LEAK DETECTION LOSS	Rusty	0													
Meter Testing	Chris W	0													
WATER USED IN CLEANING & LINING	Todd/Scott	0			0	о	0	0	o						
FLUSHING OF NEW MAINS	Scott	11,004,926	122,600	623,550	285,350	125,800	385, 800	276,800	362,800	1,425,000	3,586,000	266,000	416,300	3,236,200	15,326
FLOW TESTS	Amy/Greg N	63,850	1,000	2,300	3,000	7,450	3,000	4,300	6,150	9,500	10,000	6,850	2,900	8,400	0
WATER USED FOR FIRE PROTECTION	Amy/Greg N	3,800,185	174,600	70,175	274,400	75,060	718,150	765,775	213,500	159,750	334,800	293,000	782,525	53,800	59,250
WATER LOSS FOR WATER MAIN SHUTDOWNS/ FAILURES	Don G	59,951,842	61,795,078	2,356,677	5,907,971	7,003,391	4,126,625	4,769,038	5,108,540	5,234,418	5,995,300	5,923,618	5,149,068	3,663,706	4,713,490
GALLONS WATER LOST ( NOT SOLD), BUT ACCOUNTED FOR		478, 450, 535	83,296,345	21,113,322	25,013,836	33,295,462	38,644,199	41,240,675	44,069,023	40,191,764	48,045,224	47,574,829	66,867,343	44,465,712	27,929,146
GALLONS OF WATER NOT ACCOUNTED FOR		1,324,934,865	-383,391,018	160,652,577	167,770,437	-107,866,400	180,794,205	289,949,622	12,459,556	427,189,646	418,877,131	-317,821,988	64,396,130	129,215,421	-100,681,472
PERCENTAGE OF WATER NOT ACCOUNTED FOR		13.25%	-49.86%	20.61%	23.81%	-14.08%	24.31%	35.18%	1.41%	40.25%	39.98%	-36.42%	7.82%	17.45%	-13.35%

-

8/14/20129:45	AM
---------------	----

Prepared by:RJB

2011														2011
DESCRIPTION	Staff	YEAR TO DATE TOTALS	JANUARY	FEBRUARY	MARCH	APRIL	MAY	JUNE	JULY	AUGUST	SEPTEMBER	OCTOBER	NOVEMBER	DECEMBER
		gallons	gallons	gallons	gallons	gallons	gallons	gallons	gallons	gallons	gallons	gallons	gallons	gallons
FTTP WATER PRODUCED	Ron B	7,654,475,000	619,335,000	547,449,000	617,478,000	609,834,000	657,624,000	555,833,000	702,001,000	698,024,000	633,771,000	696,623,000	618,419,000	698,084,000
TMTP WATER PRODUCED	Ron B	1,565,738,888	92,250,000	96,750,055	82,894,750	66,843,750	91,662,500	247,166,667	278,917,000	275,270,833	175,875,000	93,483,333	64,625,000	0
MPTP WATER PRODUCED	Ron B	778,675,430	67,958,630	60,355,000	65,593,000	66,995,800	74,821,000	78,289,000	80,411,000	74,343,000	63,055,000	33,172,000	57,375,000	56,307,000
TOTAL WATER PROCUCED/PURCHASED	Ron B	9,998,889,318	779,543,630	704,554,055	765,965,750	743,673,550	824,107,500	881,288,667	1,061,329,000	1,047,637,833	872,701,000	823,278,333	740,419,000	754,391,000
WATER SOLD	Ron B	8, 194, 524, 951	596,798,764	511,769,782	840, 536, 688	524,235,146	492,917,203	824,760,088	593,947,590	580,715,478	1,142,948,159	692,014,860	566,737,867	827,143,326
WATER USED IN PLANT OPERATIONS	Ron B	139,842,750	9,343,980	9,768,840	11,041,847	10,677,560	10,901,467	10,764,719	13,634,501	12,642,605	12,537,765	11,752,358	18,838,960	7,938,148
WATER LOSS DUE TO MOVE-IN & MOVE-OUT	Cathy P	20,757,235	368,764	1,948,775	881,892	1,392,028	393,448	367,268	583,440	850,476	328.372	6.047.580	288,728	7,306,464
ADJUSTMENTS TO CUSTOMER BILLS	Cathy P	28,368,468	1,518,440	653,004	937,992	2,409,308	783,904	773,964	764,456	2,577,608	122,672	13,363,056	2,333,012	2,131,052
FLUSHING TO CLEAR WATER AND CONTINUOUS FLOW BLOW-OFFS	Rusty	214,661,279	6,829,436	6,172,496	13,222,030	18,931,728	23,345,943	26,472,082	18,380,699	22,048,435	28,096,552	29,353,556	16,042,906	5,765,416
		0												
METER TESTING	Chris W	0												
WATER USED IN CLEANING & LINING	Scott	0	0	0	0	0	0	0	0	0	0	0	0	0
FLUSHING OF NEW MAINS	Bob H.	11,004,926	623,550	285,350	125,800	385,800	276,800	362,800	1,425,000	3,586,000	266,000	416,300	3,236,200	15,326
FLOW TESTS	Amy/Greg N	63,850	2,300	3,000	7,450	3,000	4,300	6,150	9,500	10,000	6,850	2,900	8,400	0
WATER USED FOR FIRE PROTECTION	Amy/Greg N	3,834,185	70,175	274,400	75,060	718,150	765,775	213,500	159,750	336,800	293,000	782,525	83,800	61,250
WATER LOSS FOR WATER MAIN SHUTDOWNS/ FAILURES	Don G	62,052,386	4,456,677	5,907,971	7,003,391	4,126,625	4,769,038	5,108,854	5,234,418	5,995,530	5,923,618	5,149,068	3, 663, 706	4,713,490
GALLONS WATER LOST ( NOT SOLD), BUT ACCOUNTED FOR		480,585,079	23,213,322	25,013,836	33,295,462	38,644,199	41,240,675	44,069,337	40,191,764	48,047,454	47,574,829	66,867,343	44,495,712	27,931,146
GALLONS OF WATER NOT ACCOUNTED FOR		1,323,779,288	159,531,544	167,770,437	-107,866,400	180,794,205	289,949,622	12,459,242	427,189,646	418,874,901	-317,821,988	64,396,130	129,185,421	-100,683,472
PERCENTAGE OF WATER NOT ACCOUNTED FOR		13.24%	20.46%	23.81%	-14.08%	24.31%	35.18%	1.41%	40.25%	39.98%	-36.42%	7.82%	17.45%	-13.35%
		YEAR TO DATE TOTALS	JANUARY	FEBRUARY	MARCH	APRIL	MAY	JUNE	JULY	AUGUST	SEPTEMBER	OCTOBER	NOVEMBER	DECEMBER

NKWD\_PSCDR2\_Q22\_081412 Case 2012-00072 Response to Question 22 Witness: Bragg

Q22. Refer to the Petition, Exhibit C, page 30; Annual Report of Northern Kentucky Water District for the Calendar Year Ended December 31, 2010, page 30. In its 2010 Annual Report, Northern District reported "Other-Water Loss" (Line 27) of 924,799,000 gallons. In its 2011 Annual Report, Northern District reported no "Other-Water Loss." Explain the differing amounts and describe how Northern District achieved this reduction.

A22. There was an error in the formula for the spread sheets. Please refer to response for Q21A for revised page 30 of the annual report for years 2010 and 2011.

NKWD\_PSCDR2\_Q23\_081412 Case 2012-00072 Response to Q23 Witness: Bragg

Q23. Provide Northern District's current written policies, programs, and procedure to reduce Northern District's consumption of electricity if different than that provided in Northern District's Response to Commission Staff's Second Information Request in Case No. 2010-00094.

AQ23: The policies are the same as those filed with the Commission Staff's Second Information Request in Case 2012-00094.

#### FTTP OFF PEAK PUMPING at ORPS1

#### 1.0 <u>Purpose:</u>

- 1.1 To ensure economic operation of river pumps by operating them during off-peak hours, resulting in lower demand charges on the monthly electric bill.
- 2.0 No one shall deviate from this off-peak pumping schedule without the prior approval of the Operations Manager.

#### 3.0 Winter pumping hours: (September meter reading – May meter reading)

3.1 River pumps are turned on after 9:00 p.m.

River pumps are turned off before **9:00 a.m.** Operators should start shutting river pumps down so that there are no pumps running at 8:30 a.m. By making sure all pumps are shut pumps down before 8:30 a.m. this will ensure that there is adequate time to call someone from Pumping(if there is a problem with shutdown) to respond to the river to shut down the pump(s) locally/manually before 9:00 a.m. The programmed auto pump stop times are to be used as a backup to the operator shutting down the pumps by 8:30 a.m. and should not be relied upon to shut the pumps down. The Plant Supervisor will determine the programmed auto pump stop times.

Winter pumping hours also allow an afternoon pumping run.

River pumps are turned on after 2:00 p.m.

River pumps are turned off before **5:00 p.m.** Operators should start shutting river pumps down so that there are no pumps running at 4:30 p.m. By making sure all pumps are shut pumps down before 4:30 p.m. this will ensure that there is adequate time to call someone from Pumping(if there is a problem with shutdown) to respond to the river to shut down the pump(s) locally/manually before 5:00 p.m. The programmed auto pump stop times are to be used as a backup to the operator shutting down the pumps by 4:30 p.m. and should not be relied upon to shut the

WQP-OPS-212 Page 1 of 3 pumps down. The Plant Supervisor will determine the programmed auto pump stop times.

All day on Saturday and Sunday are considered Off-Peak pumping.

## 4.0 <u>Summer pumping hours: (May meter reading – September meter reading)</u>

4.1 River pumps are turned on after 8:00 p.m.

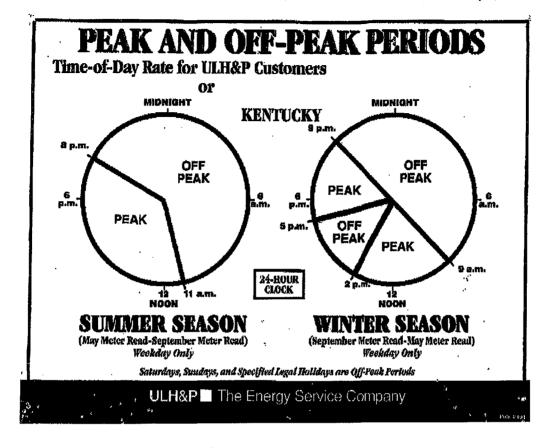
River pumps are turned off before **11:00 a.m.** Operators should start shutting river pumps down so that there are no pumps running at 10:30 a.m. By making sure all pumps are shut pumps down before 10:30 a.m. this will ensure that there is adequate time to call someone from Pumping(if there is a problem with shutdown) to respond to the river to shut down the pump(s) locally/manually before 11:00 a.m. The programmed auto pump stop times are to be used as a backup to the operator shutting down the pumps by 10:30 a.m. and should not be relied upon to shut the pumps down. The Plant Supervisor will determine the programmed auto pump stop times.

All day on Saturday and Sunday are considered Off-Peak pumping.

## 5.0 Holiday Pumping:

- 5.1 Most nationally recognized holidays are also considered Off-Peak pumping days. Off-peak pumping holidays include: New Year's Day, President's Day, Good Friday, Memorial Day, Fourth of July, Labor Day, Columbus Day, Veteran's Day, Thanksgiving Day, and Christmas Day. Follow instructions from the Operations Manager before altering pumping schedules on these days. If a holiday is not in this list, operate pumps according to the off-peak schedule for that day.
- 5.2 There are some Northern Kentucky Water District holidays that <u>are not</u> considered offpeak pumping holidays by Duke Energy, including when NKWD observes the 4<sup>th</sup> of July on a different day (like when it falls on a weekend), the day after Thanksgiving, and Christmas Eve.

NKWD WQP-OPS-212 FTTP OFF PEAK PUMPING AT ORPS1 WQP Operations: FTTP Effective: April 3, 2001 BW Revised: January 25, 2012 GL



WQP-OPS-212 Page 3 of 3

MPTP OFF PEAK PUMPING AT ORPS2 WQP Operations: MPTP Effective: July 22, 2002 BW Revised: September 2, 2009 BW Reviewed: January 17, 2012 MG

#### MPTP OFF PEAK PUMPING at ORPS2

## 1.0 <u>Purpose:</u>

- 1.1 To endure economic operation of river pumps by operating them during off-peak hours, resulting in lower demand charges on the monthly electric bill.
- 2.0 No one shall deviate from this off-peak pumping schedule without the prior approval of the Operations Manager.

## 3.0 Winter pumping hours: (September meter reading – May meter reading)

3.1 River pumps are turned on after **9:00 p.m.** 

River pumps are turned off before **9:00 a.m.** The Plant Supervisor will determine the programmed pump stop time so that there is adequate time to respond if the pump fails to shut down automatically.

Winter pumping hours also allow an afternoon pumping run.

River pumps are turned on after 2:00 p.m.

River pumps are turned off before **5:00 p.m.** The Plant Supervisor will determine the programmed pump stop time so that there is adequate time to respond if the pump fails to shut down automatically.

#### 4.0 Summer pumping hours: (May meter reading – September meter reading)

4.1 River pumps are turned on after 8:00 p.m.

River pumps are turned off before **11:00 a.m.** The Plant Supervisor will determine the programmed pump stop time so that there is adequate time to respond if the pump fails to shut down automatically.

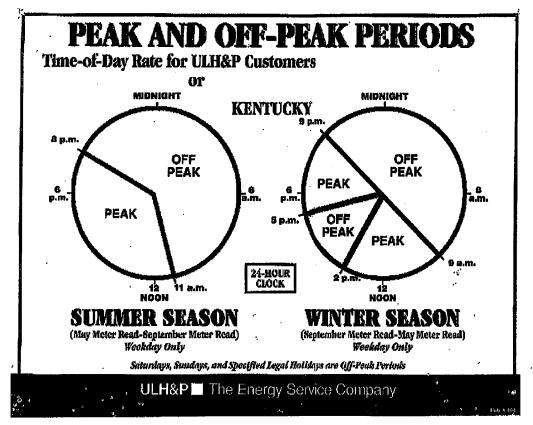
## 5.0 Holiday Pumping:

5.1 Most nationally recognized holidays are also considered Off-Peak pumping days. Off-peak pumping holidays include: New Year's Day, President's Day, Good Friday, Memorial Day, Fourth of July, Labor Day, Columbus Day, Veteran's Day, Thanksgiving Day, and Christmas Day. Follow instructions from the Operations

WQP-OPS-309 Page 1 of 2 NKWD WQP-OPS-309 MPTP OFF PEAK PUMPING AT ORPS2 WQP Operations: MPTP Effective: July 22, 2002 BW Revised: September 2, 2009 BW Reviewed: January 17, 2012 MG

Manager before altering pumping schedules on these days. If a holiday is not in this list, operate pumps according to the off-peak schedule for that day.

5.2 There are some Northern Kentucky Water District holidays that <u>are not</u> considered off-peak pumping holidays by Duke Energy, including when NKWD observes the 4<sup>th</sup> of July on a different day (like when if falls on a weekend), the day after Thanksgiving, and Christmas Eve.



6.0 Notify the FTTP operator if it is necessary to leave a river pump at ORPS2 running all night so that they don't think it was left on by mistake and turn it off.

7.0 Approximate raw water pump capacities at ORPS2:

Pump 1 - 6,700 gpm (9.0 MGD)

Pump 2 – 5,000 gpm (7.2 MGD)

Pump 3 – 4800 gpm (6.9 MGD)

WQP-OPS-309 Page 2 of 2 Summary of Duke PowerShare Program August 6, 2012

Starting In 2008, and each year since, the District has participated in the Duke PowerShare program at the Dudley and US 27 pump stations. During times of high electrical demands or system emergencies, Duke can call to ask us to run our generators instead of buying power from them. The District is paid a premium in the form of credits on monthly electric bills for participating in the PowerShare program. Our actual profit or loss, if any, depends on how many times they call us, the price of dlesel fuel, and this summer's weather conditions.

So far, NKWD has realized a profit for each year that it participated in the Power Share program.

2008	\$15,682
2009	\$13,687
2010	\$22,926
2011	\$18,090

NKWD\_PSCDR2\_Q24\_081412 Case 2012-00072 Response to Q24 Witness: Buhrlage

Q24. Describe how Northern District establishes the level of compensation for its president and senior management. This description should address the role of Northern District's Board of Commissioners in the process. Compensation includes salary and all fringe benefits.

AQ24: The District establishes the level of compensation for the President and senior management generally in the same manner as utilized for all employees.

Annually Human Resources reviews various utility industry data and compares this information to compensation ranges for all employees. Further, executive compensation data for the industry, region, and similar size utilities and businesses is reviewed. This information is used in the preparation of the annual salary and fringe benefits portion of the budget that is presented to the Board of Commissioners for review and approval.

Concurrent with this effort, a merit based pay for performance evaluation system is in place for all employees, senior management and the President. The budget is reviewed by the Board and, once approved, sets the budget amount that can be spent on salary and fringe benefits for all. Based upon the pay for performance evaluation results, the budgeted amount for compensation is allocated to employees based upon how they performed the previous year.

This final allocation of budget dollars is reported to the Board and then reviewed monthly with the Board as part of the Financial Reports presented by the Vice President of Finance (See Data Request #1, Question #3).