MONTAGE®

Residential Ornamental Steel Fence






AMERISTARFENCE.COM | 888-333-3422

Experience a safer and more open world

ASSA ABLOY



MONTAGE® RESIDENTIAL ORNAMENTAL STEEL FENCE

Surround yourself with beauty & protection.

The Montage ornamental steel fence is strong, terrain-adaptable and climate-tough, yet remains elegant and untouched by time.



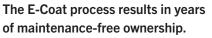
The Montage families of fencing products are manufactured from superior quality materials by skilled craftsmen with the highest standards of workmanship in the industry.

We are so confident in this product, it comes with a lifetime warranty.

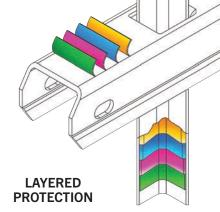
E-COAT VS. PAINTED STEEL

Major corrosion problems start from the inside. That's why Ameristar Montage products are coated inside and outside.

Our multi-stage pretreatment wash, duplex cathodic electrocoat system and acrylic topcoat provide superior corrosion protection to withstand adverse weathering effects.










PROFUSION WELDED STEEL VS. ALUMINUM

All Montage fence panels are fabricated using our ProFusion welding process. This technique creates a virtually invisible structural connection at every picket to rail intersection, producing sleek lines.





I I



CLASSIC™



MAJESTIC™



GENESIS™



 $WARRIOR^{^{\text{\tiny{M}}}}$



CRESCENT™

Standard or flush bottom rail available for most styles.



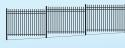
STANDARD BOTTOM RAIL



BOTTOM RAIL

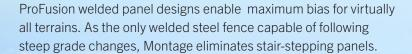
RAKEABLE PANELS VS. STAIR-STEP





FULLY RAKEABLE PANELS

STAIR-STEPPING **PANELS**





discharge and recycling all scrap steel, wood, cardboard, plastics, paper and oil products, giving our products the opportunity to earn project LEED points.



BLACK

BRONZE



BALL CAP



SERPENTINE SCROLL



BUTTERFLY SCROLL




DOUBLE RING



CORONA

CLASSIC[™]





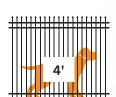
Experience traditional grace.

The extended pickets — topped with arrow-pointed spears — of this classic style capture the look of traditional wrought iron fencing.


Single, double and arched walk gates are also available to match this style.




















PICKET SPACING

PANELS



3-RAIL PANELSAvailable in 3' to 6' heights

2-RAIL PANELSAvailable in 3' to 5' heights



BOTTOM OPTION

STANDARD BOTTOM RAIL



FLUSH BOTTOM RAIL




4" GAP Standard



3" GAP Not available in 2-rail Classic

MAJESTICTM






Enjoy sleek modernism.

Majestic's flush top rail has a clean, streamlined look, making it one of the most popular styles in the Montage family. Single, double and arched walk gates are also available to match this style.














4½' panels available with flush bottom rail only









PANELS



3-RAIL PANELSAvailable in 3' to 6' heights

2-RAIL PANELS
Available in
3' to 5' heights



BOTTOM OPTION

STANDARD BOTTOM RAIL



FLUSH BOTTOM RAIL




PICKET SPACING

4" GAP Standard



3" GAP

GENESIS[™]





Customize your look.

The extended flat-topped pickets of Genesis are topped with your choice of accent finials, providing a customized design. Single, double and arched walk gates are also available to match this style.































PICKET SPACING

PANELS



3-RAIL PANELSAvailable in 3' to 6' heights

2-RAIL PANELSAvailable in 3' to 5' heights



BOTTOM OPTION

STANDARD BOTTOM RAIL



FLUSH BOTTOM RAIL




4" GAP Standard



3" GAPNot available in 2-rail Genesis

WARRIOR™



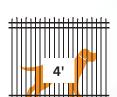


Capture definitive beauty.


Alternating picket heights topped with arrow-pointed spears give the Warrior a distinctive look indicative of wrought iron fencing. Single and double walk gates are also available to match this style.




















PANELS



3-RAIL PANELSAvailable in 3' to 6' heights

2-RAIL PANELS
Available in
3' to 5' heights





STANDARD BOTTOM RAIL




FLUSH BOTTOM RAIL





4" GAP Standard

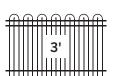
CRESCENTTM

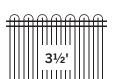


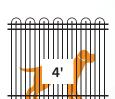


Sophisticated charm.


The Crescent has a unique, old-world look that includes pressed-spear pickets protected by arched steel loops. Single and double swing gates that perfectly match this fence style are also available. (Not rakeable.)



















NFIS



3-RAIL PANELSAvailable in 3' to 6' heights

2-RAIL PANELSAvailable in 3' to 5' heights



STANDARD BOTTOM RAIL




FLUSH BOTTOM RAIL





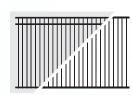
4" GAP Standard

POOL, PET & PLAY



Relax in style.

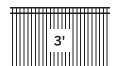
The Montage Pool, Pet & Play provides additional safety for pets and children with only 3" airspace between pickets. This also provides increased panel strength due to the additional picket to rail connections.




3-RAIL PANELSAvailable in 3' to 6' heights


2-RAIL PANELS

Available in
3' to 4' heights














4½' panels available with flush bottom rail only

















BOTTOM OPTION

STANDARD BOTTOM RAIL




FLUSH BOTTOM RAIL



3" GAP

PICKET SPACING


GATE SYSTEMS

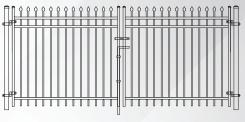


Make a grand entrance.

Montage's arched single swing, single swing and double swing gates are crafted with fully welded construction for years of durability. Fabricated with the same components as the fence panels, these gates provide a seamless transition from fence to gate. A variety of steel Estate® Entry Gates are also available.








SINGLE SWING DOUBLE SWING

















 $WARRIOR^{\scriptscriptstyle{\mathsf{TM}}}$

 $CRESCENT^{\text{\tiny{TM}}}$

Why Choose Ameristar?

KNOWLEDGE AND EXPERIENCE

For over 30 years we've delivered aesthetically pleasing, high-quality and innovative fencing products with superior design strength and easy installation.

PROVEN CAPABILITIES

Our integrated in-house processes, extensive raw materials and finished goods inventory translate into quality, on-time delivery.

INDUSTRY LEADERSHIP

We continually raise the bar in manufacturing customer-focused solutions. Our high standards produce premium products that go beyond merely meeting minimum industry standards.









AMERISTARFENCE.COM | 888-333-3422

Experience a safer and more open world

#9719 | 03/2021