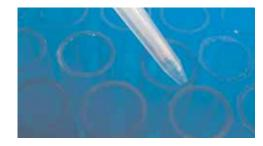


Ideal for a wide variety of life science, medical, and industrial applications:

- Chromatography,
- Spectroscopy,
- Lab analyzers,
- Fermenter recirculation
- Reagent metering applications,
- Bio-reactor feed and chemistry control
- pH control

Instrument quality design in a small, compact package

Complete with pump, motor, and control in a 1/4 -DIN enclosure.



Approvals and quality standards

UL, cUL and CE ISO 9001:2000 ISO 13485:2003 1 year warranty

Pump design

Simple, fast tubing changes.

Fixed occlusion eliminates adjustment after tubing changes and assures operation against pressure up to 30 PSIG.

New tubing retention prevents tubing "creep" (pat. pending).

High purity

Accommodates all sizes and formulations of microbore flow rated tubing.

Manufacturer recommended microbore BioPharm™ Plus silicone tubing - non-spalling and ultra-smooth performance

Performance

Flow rates less than 3μ L/min to 30 ml/min.

Pressure up to 2 bar (30 PSIG)

Accurate and repeatable flow delivery

Mounting options

Stand-alone or enclosure mounts in standard 1/4-DIN cutout.

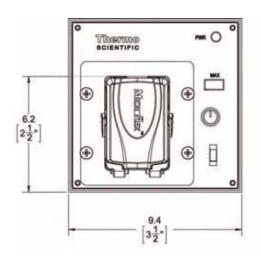
Drive controls

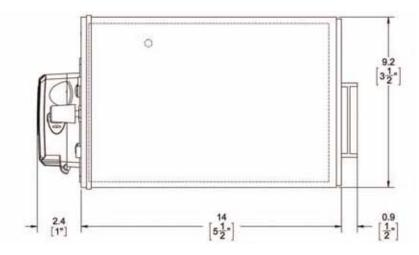
Mounted on front panel. Separate single-turn speed control.

Flow direction switch with center off position.

Green LED power indicator "Prime" button runs pump at maximum speed to rapidly prime or flush tubing







RPM	Microbore tubing size (ID) - ml/min								
	0.19mm	0.25mm	0.51mm	0.89mm	1.14mm	1.42mm	2.06mm	2.79mm	
1.7 to 10	0.002 - 0.013	0.004 - 0.022	0.015 - 0.087	0.041 - 0.25	0.064 - 0.39	0.09 - 0.57	0.18 - 1.05	0.28 - 1.65	
13 to 80	0.017 - 0.10	0.03 - 0.18	0.12 - 0.70	0.33 - 2.0	0.52 - 3.1	0.75 – 4.5	1.4 – 8.5	1.8 – 11.0	
50 to 300	0.06 - 0.38	0.11 – 0.67	0.43 – 2.6	1.2 – 7.4	1.9 – 11.5	2.8 – 17.0	5.3 – 32	7.2 – 43.0	

Catalog number	820-2010	820-2080	920-2300			
Performance Specifications						
Flow capacity (ml/min)	0.002 to 1.65	0.017 to 11	0.06 to 43			
Rpm	1.7 to 10	13 to 80	50 to 300			
Number of channels	One					
Reversible	Yes					
External control – input	Contact closure – On/Off					
Electrical Specifications						
Voltage VAC (50/60 Hz)	100 to 240 VAC	100 to 240 VAC	100 to 240 VAC			
Current (A)	0.6	1.0	1.3			
Motor size (watts)	5	10	15			
Gear reduction	581.8:1	95.9″1	19.5:1			
Motor Type	Permanent-Magnet D.C.					
Display	LED Power Indicator Light (Green) (Green)					
Speed regulation of set point (repeatability)	±5 %					
Soft-start/electronic brake	Yes – entire system)					
Physical Specifications						
Housing materials	1/4-DIN ABS Plastic					
Pump head materials	ead materials LED Power Indicator Light (Green)					
IP rating	IP22					
Agency listings	y listings UL, cUL (Power Supply), CE (EMC – entire system)					
Operating temperature	0 to 40°C (32 to 104°F)					
Storage temperature	I-45 to 65°C (-13 to 149°F)					
Dimensions (L x W x H)	17.3 cm x 8.9 x 8.9 cm (6.8 x 3.5 x3.5 in)MC – entire system)					
Shipping weight	1.2 kg (2.6 lbs)					

