5.0. Development of hatchery, nursery and growout methods for Nuttall's cockle

(Clinocardium nuttallii). During the 1995 shellfish surveys at the Alaskan Native villages of Tatitlek, Port Graham and Nanwalek, villagers repeatedly expressed a preference for cockles (Clinocardium nuttallii). Residents of Port Graham reported that cockles were common in the 1970's and early 1980's, but virtually disappeared several years before the Exxon Valdez oil spill. Very few cockles were observed in any of the quantitative or qualitative surveys conducted at Port Graham, Tatitlek, or Nanwalek. Excellent cockle habitat was observed in qualitative shellfish surveys at Port Graham and Tatitlek. The common cockle from the Eastern Atlantic (Cerastoderma edule) is prized in some areas of Europe and blood cockles of the genus Anadara are grown and marketed in Asia. However, Nuttall's cockle, common in sandy intertidal areas of the eastern Pacific, is not cultivated and is not commonly harvested commercially. In part, that is because this bivalve does not keep well under refrigeration (author's personal experience) and therefore has a limited commercial shelf-life. The result is that little work has been accomplished with respect to developing hatchery techniques for propagating this animal. A search of the ASFA and BIOSYS bibliographic databases revealed few citations dealing with the genus Clinocardium. All of those identified in the search were obtained from the University of Washington library system together with many of the references pertaining to other cockle species.

5.1. Background. In addition to being a favored food of Alaskan Natives, cockles appear to grow rapidly in Washington State. Little information regarding aging techniques appropriate to cockles (Clinocardium nuttallii) was obtained in the literature and no age at length data was available for either Washington or Alaska. Gallucci and Gallucci (1982) observed "the Pacific cockle's checks or growth lines are known to be unreliable for aging purposes. They opined that apparent "false checks" were a consequence of a spawning period that extends over 2/3 of the year and an existence at the sediment surface, which accentuates the impact of environmental fluctuations. The authors did not provide a reference supporting their assertion regarding the unreliability of apparent annuli in cockles and used the von Bertalanffy growth model to predict a size of 34.3 to 50.3 mm at the end of one year and 65.4 to 76.8 mm at three years of age in Oregon. Cockle valves do show very distinct checks in Washington State and Alaska. Cockle valves were collected at Chenega and Ouzinke in Alaska and at Thorndyke Bay in Washington State and the apparent annuli used to determine a length at age relationship. The results are presented in Figure (97) for Thorndyke Bay and in Figure (98) for Chenega. The results suggest that a minimum harvest size of 38 mm was reached in between 3.5 and 4.0 years. This initial interpretation, based on apparent checks, suggested that cockles reached a valve length of only 1.0 cm during their first year. That is significantly less than the size predicted by Gallucci and Gallucci (1982). In addition, the coefficients describing maximum valve length derived from the von Bertalanffy model were unrealistically high at 17.2 and 26.4 cm. Cockles are commonly found to valve lengths of 7 to 8 cm in the Pacific Northwest and a few reach 10 cm (Brooks, unpublished). The unrealistically large predicted length could be due to counting false checks as annuli or it could be associated with relatively fast growth throughout the cockle's life with death occurring before the animals exceed 10 cm. Resolution of these hypotheses requires an analysis of the length of cockles of known age.

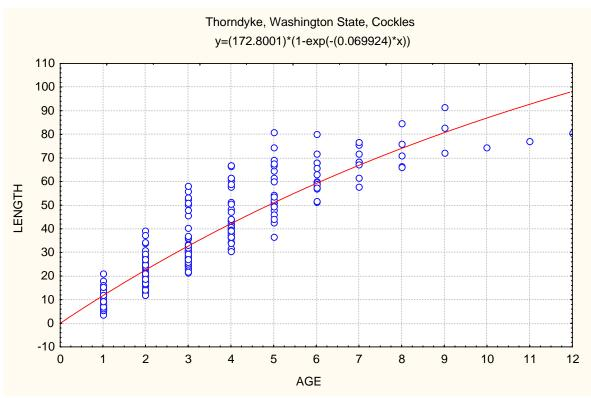


Figure 97. Length at age with von Bertalanffy model predictions for cockles collected from Thorndyke Bay in Washington State.

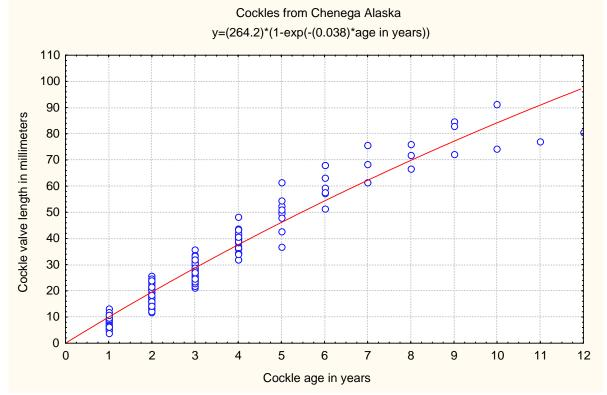


Figure 98. Length at age with von Bertalanffy model predictions for cockles (*Clinocardium nuttallii*) from Chenega, Alaska.

5.2. Reproduction of Nuttall's cockle. Robinson and Breese (1982) histologically examined gonadal tissue from cockles (*Clinocardium nuttallii*) collected from Yaquina Bay and Tillamook Bay, Oregon. They observed ripe gonads from March through September and assumed a summer spawning season. Robinson (personal communication) noted that they did spawn cockles in June but could not grow the larvae through metamorphosis. Gallucci and Gallucci (1982) confirmed that spawning could occur from April to November with a proposed peak in July and August. However, these author's discussed the possibility of a minor spawn in April and May, followed by a major spawning period from July to September. Strathmann ((1987) confirmed a breeding season of April through November with peak reproduction between July and August in this species. The hermaphroditic nature of this species was noted by Strathmann (1987). She added that oocytes are ca. 80 μ m in diameter and have jelly coats over 50 μ m thick. At 15 °C, first cleavage took place within one hour and early veligers developed within 18 hours. None of the literature (including Strathman, 1987) reported spawning cockles and raising them through metamorphosis.

5.3. Materials and methods. Several activities were initiated in an effort to define hatchery, nursery and growout methods for *Clinocardium nuttallii*. This was a cooperative effort between Aquatic Environmental Sciences, Mr. Dick Poole at the Lummi native shellfish hatchery in Washington State and Mr. Ed Jones at the Taylor Resources Hatchery and nursery facility on Dabob Bay, Washington.

5.3.1. Cockle spawning. Cockles were collected from Thorndyke Bay in Washington State from April until October during 1996 and 1997. They were held in marine aquaria at 15 °C overnight. Each cohort contained 20 to 30 cockles with valve lengths greater than 50 mm. Initial spawning attempts were made with the cockles placed in 10 μ m filtered and pasteurized seawater maintained at 15 °C. The temperature was raised rapidly by six degrees C through the addition of heated seawater. In the first series of attempts during April 1996, a single animal released a moderate quantity of ova. No sperm were released. Microscopic examination of tissues at the base of the foot revealed mature ova in several individuals – but no sperm.

During the second spawning effort (late August 1996), cockles were placed in clean sand in individual Pyrex dishes and maintained in aquaria at a temperature of 16 °C to mimic the ambient temperature observed in Thorndyke bay at the time of collection. The temperature of the water was rapidly raised to ca. 22 °C. On the first attempt, two males released sperm, which was used in an attempt to stimulate other cockles to spawn. Microscopic examination of the sperm indicated that they were viable. However, no additional animals spawned and no eggs were obtained. On the next day, the experiment was repeated. Sperm were obtained and a small quantity of immature ova that averaged 30 µm in diameter. A dilute sperm suspension was added to the ova in seawater (30 ppt) at 18°C. No cell cleavage was observed. Removal of gonadal tissue from the spawning female revealed what appeared to be mature ova packed in oocytes. However, no mature ova were expelled (at least none were observed). Two hundred milliliters of a dense suspension (2×10^6) of phytoplankton (*Chaetoceros calcitrans* and *Thalassiosira* pseudonana) were added to the 15-liter aquaria used in each of these trials after one hour of unsuccessful spawning. The addition of food did not stimulate spawning. Attempts to spawn cockles continued in 1997 at both the Taylor Resources Hatchery on Hood Canal and at Aquatic Environmental Sciences without success. The injection of 0.9 cc of a 0.2 molar solution of seratonin into the proximal junction of the cockle's foot regularly yielded sperm – but not eggs.

Mr. Dick Poole, hatchery manager at the Lummi native hatchery received approximately 400 cockles, in plastic mesh bags, on April 12, 1998. These were placed in tanks of filtered, 30 o/oo seawater heated to 21° C in preparation for spawning Manila clams. The cockles spawned overnight without further intervention. The trochophore larvae were siphoned into other tanks at a density of ca. 2 larvae/ml for rearing at temperatures between 17 and 23° C. Parameters under which the larvae were raised through metamorphosis are provided in Table (25). The 1998 cohort metamorphosed at 200 to 300 µm on April 25, 1998. The larval stage was reported to have lasted only two weeks. The set larvae were transferred to the Suquamish tribe for planting at 500 microns valve length on April 29, 1998. They were lost (died) while being held overnight in buckets.

Table 25. Spawning and rearing conditions used by the Lummi shellfish hatchery for production of Nuttall's cockle (*Clinocardium nuttallii*) seed.

Parameter	Range	Notes
Spawning season:	Unknown – spawned	only from wild stocks collected in April.
Spawning temperature:	20 to 22°C	Spawn in mass - siphon into other tanks to dilute to 1.85 larvae/ml.
Rearing temperature:	17 to 23°C	Limits not investigated
Salinity:	20 to 30 o/oo	
Food:		
Larvae - up to 120µm.	20,000 to 50,000 cells/ml of a mixed diet containing <i>Isochrysis</i> galbana, Pavlova lutheri, Chaetoceros calcitrans and Skeletonema costatum (3)	
Larvae – 120 to 220 µm.	a. <100,000 cells/ml of a mixed diet containing <i>Isochrysis galbana</i> , Tahitian <i>Isochrysis</i> , <i>Chaetoceros calcitrans</i> , <i>Skeletonema costatum</i> (3), <i>Thalassiosira pseudonana</i> (clone 3H), <i>Chaetoceros gracilis</i> – fed twice daily.	
Signs of metamorphosis:	Foot shows at 200 to 220 microns. Metamorphosed larvae were caught on a 149 μ m screen.	
Note: The regimen for feeding twice daily included feeding <i>Isochrysis</i> and Tahitian <i>Isochrysis</i>		

Note: The regimen for feeding twice daily included feeding *Isochrysis* and Tahitian *Isochrysis* in the morning. The remaining species were fed in the afternoon. Phytoplankton cell densities were raised to 20,000 to 50,000 cells/ml in the culture tanks at each feeding.

5.3.2. Nursery and growout phases of cockle production. The following protocol was designed to evaluate the growth and mortality of Nuttall's cockles (*Clinocardium nuttallii*) under a variety of culture conditions. The Lummi hatchery successfully spawned and reared cockles again during the first week of April 1999 and transferred them to Mr. Paul Williams (Suquamish tribe) and Aquatic Environmental Sciences on June 2, 1999. A subsample

was taken for length frequency analysis and the cockles placed in an upweller at the Taylor United hatchery.

Approximately 3,000 cockles were seeded into window screen covered trays on June 12, 1999. A subsample of this seed was randomly selected for length-frequency analysis. The remaining seed was retained in the Taylor United shellfish hatchery for outplanting on July 29, 1999. Approximately 9,000 cockle seed were transferred to Aquatic Environmental Sciences for the following trials at Dr. Joth Davis's shellfish culture site in Thorndyke Bay on Hood Canal, Washington. Substrate in this area consists of organically enriched fine and intermediate sands with small amounts of silt and clay (Brooks, unpublished). Nuttall's cockles are abundant throughout Thorndyke Bay.

- A. Nine cohorts of 100 cockles each were individually measured and planted, in three replicates at the −1.0, 0.0 and +1.5' MLLW tidal levels, in half-NorplexTM bags. The − 1.0' level was established at low water (1240) on July 30, 1999. The remaining tidal heights were established using a properly leveled transit and aluminum stadium.
- B. Three cohorts each of 50 and 200 cockles were measured and planted in half-Norplex[™] bags at the 0.0' MLLW level on July 29, 1999.
- C. Six thousand cockles under planted at a density of 60/square foot under plastic netting in Thorndyke Bay at the 0.0' MLLW tide level on July 29, 1999.

Cockles were placed in half Norplex[™] bays and one end sealed with a split PVC pipe and electrical ties. The bags were placed in shallow depressions dug into the substrate and filled with sieved sand such that the top one-inch of the bag protruded above the natural level of substrate. All tests, excepting the tidal height test, were conducted at the 0.0' MLLW level. The study layout is provided in Figure (99).

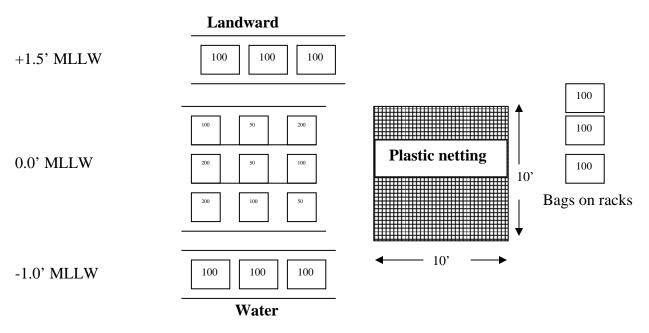


Figure 99. Layout of cockle (*Clinocardium nuttallii*) studies conducted in Thorndyke Bay, Washington State during 1999 and 2000.

These cultures were sieved and the cockles counted and measured on October 27, 1999. Unfortunately, this portion of the CRRC project was cancelled due to lack of funding in November 1999. All of the cultures were removed except for one of the replicates containing 50 cockles/bag. Cockles in that bag were sampled for a final time on June 14, 2000. The data were entered in a StatisticaTM database for evaluation.

5.4. Results of cockle nursery and growout experiments. Figure (101) describes the length of all cockles planted in this study as a function of age after setting at the Lummi hatchery. Slow growth occurred at the Lummi hatchery where the cockles were held without adequate food because of commitments to produce clam and oyster seed until June 2, 1999. Initial sampling of the received stocks revealed a mixed stock containing Pacific oyster seed (*Crassostrea gigas*) and cockles (*Clinocardium nuttallii*). A random sample of the seed revealed 164 living and 170 dead cockles together with 129 living and 6 dead Pacific oysters. Cockles in this mixed culture survived at a lower rate (49%) than did the Pacific oysters (96%). This suggests that juvenile *Clinocardium nuttallii* are more fragile and perhaps difficult to maintain in culture than Pacific oysters. The differences may also be because the cockles were treated similarly to Manila clams and optimum culture conditions for this species have not been determined. To the best of the author's knowledge, the Lummi hatchery is the only facility that has successfully reared larvae of this species through metamorphosis in quantity.

5.4.1. Cockle nursery experiments. Cockles grew rapidly from 3.05 mm to 10.75 mm mean valve length during six weeks of nursery. Approximately 1000 juvenile cockles were simultaneously placed in seed bags at the 0.0' MLLW tide level in Thorndyke Bay to compare growth in this nursery method with the hatcheries downwelling system. The mean valve lengths of a subsample of 100 cockles from each culture, measured after 46 days of culture, are provided in Figure (100). A *t-test* with different variance estimates for each culture indicated that the differences were statistically significant at $\alpha = 0.05$ (t = 3.51, p = 0.0005). The reasons for this difference were not explored.



Figure 100. Comparison of the lengths of 100 cockle seed sampled from Taylor Resources hatchery downwelling nursery system and a beach culture planted in Thorndyke Bay in seed bags at the 0.0' MLLW tide level.

5.4.2. Growth of cockles in Thorndyke Bay. A history of the growth of cockles, as measured by valve lengths, is provided in Figure (101). Cockles grew rapidly following their placement either in the downwelling nursery or in seed bags. The given value for age 103 is a mean of the two nursery treatments. Cockles examined on June 14, 2000, following 319 days of growout had grown from a mean valve length of 10.75 mm to 46.10 mm. Other cockle experiments (Brooks, unpublished) suggest that little growth occurs during the winter months and that most of the growth occurs during the spring of the year following spawning.

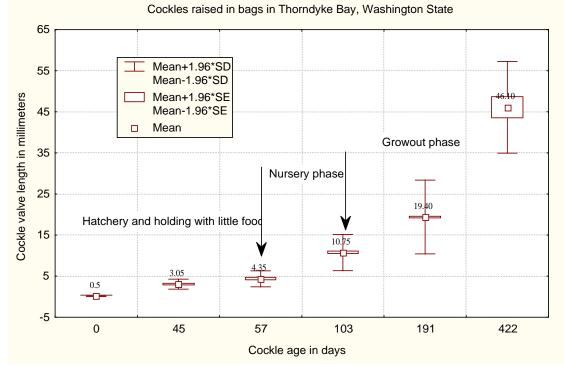


Figure 101. Nuttall's cockle (*Clinocardium nuttallii*) valve lengths as a function of age post setting. The cockles were spawned during the first week in April 1999 and held on minimum rations until June 2, 1999 when they entered Taylor Resources' nursery on Dabob Bay, Washington. The cockles were outplanted to Thorndyke Bay on July 29, 1999 and evaluated in October 1999 and June 2000.

Analysis of variance indicated significant differences in growth as a function of both planting density (F = 115.9; p = 0.00) and tidal height (F = 234; p = 0.00) during the first 88 days of growout in Thorndyke Bay. Figure (102) describes valve length statistics as a function of tidal height. Post hoc testing using Scheffe's test indicated that in this experiment, mean cockle length on October 27, 1999 at an age of 191 days was significantly shorter for cockles grown at +1.5' MLLW when compared with those grown at 0.0' MLLW (p = 0.00) or at -1.5' MLLW (p = 0.00). Significant differences were not detected in cockles grown at the two lower elevations (p = 0.38).

Analysis of variance also indicated significant differences (F = 115.8; p = 0.00) in cockle valve lengths at 191 days of age as a function of planting density. These differences are described in Figure (103). Cockles grown at the lowest density of 50 cockles per half NorplexTM bag had significantly longer (p= 0.000 in either case) mean valve lengths (24.55 mm) than those grown at densities of 100/bag (19.75 mm) or 200/bag (19.10 mm). The standard error of the mean in both cultures grown at the higher densities was low enough such that and these differences were also significant (p = 0.045).

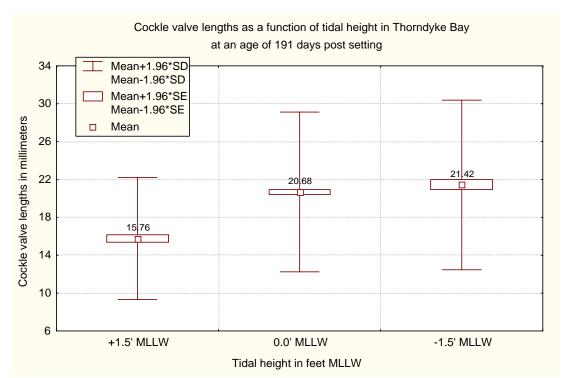


Figure 102. Mean valve lengths for cockles grown to an age of 191 days at three tidal heights in Thorndyke Bay, Washington. Cockles were seeded in three replicates each at a rate of 100 animals per half NorplexTM clam bag.

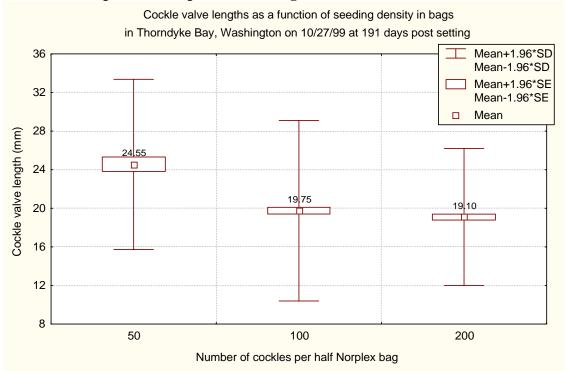
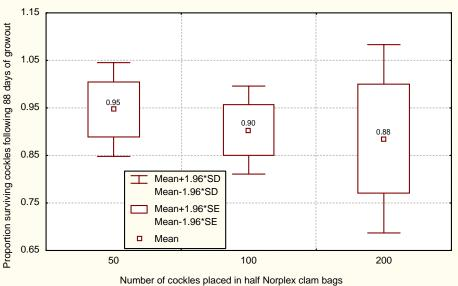


Figure 103. Cockle (*Clinocardium nuttallii*) valve lengths observed following 88 days of growout in Thorndyke Bay (Age = 191 days) as a function of planting density. The differences between each group were significant at $\alpha = 0.05$. Data included three replicates at each density. All replicates were grown at the 0.0' MLLW tide level.

5.4.3. Cockle survival during growout in Thorndyke Bay. The proportion cockles surviving in each replicate on October 27, 1999, following 88 days of growout in the field was transformed using the $\arcsin(\operatorname{sqrt}(\operatorname{proportion}))$ transformation (Zar, 1984) and subjected to ANOVA. In general, more cockles survived at lower densities and at lower tidal elevations. However, none of the differences were statistically significant at $\alpha = 0.05$. The results are summarized in Figures (104) for density and (105) for tidal elevation.



Cockles raised at three densities in bags at Thorndyke Bay

Figure 104. Survival of cockles following 88 days of growout. The bivalves were planted at three densities at the 0.0' MLLW tide level in Thorndyke Bay, Washington. None of the observed differences were statistically significant at $\alpha = 0.05$.

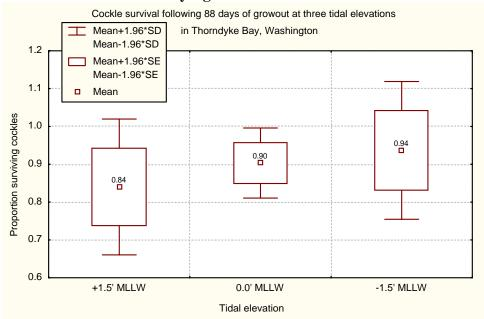
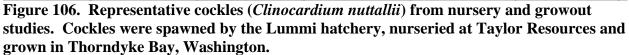


Figure 105. Survival of cockles following 88 days of growout. The bivalves were planted at a density of 100 cockles per half NorplexTM clam bag at three tidal elevations in Thorndyke Bay, Washington. The observed differences were not statistically significant at $\alpha = 0.05$.

5.4.4. Reconciliation of length at age analysis. Gallucci and Gallucci (1982) used the von Bertalanffy growth model to predict a size of 34.3 to 50.3 mm at the end of one year and 65.4 to 76.8 mm at three years of age in Oregon. The results reported here are consistent with their Oregon observations at one year and inconsistent with the predictions made in section 5.1 of this report. Gallucci and Gallucci (1982) noted, "the Pacific cockle's checks or growth lines are known to be unreliable for aging purposes". They opined that apparent "false checks" were a consequence of a spawning period that extends over 2/3 of the year and an existence at the sediment surface, which accentuates the impact of environmental fluctuations. Figure (106) is a photograph of cockles of known age from this study. Two sets of valves are shown for November 27, 1999. The smaller cockles were removed from the highest density culture and the largest cockles are representative of those observed in the 50-cockle/half-bag density. The valve on the right was representative of those evaluated in the 50-cockle/half-bag cohort examined on June 14, 2000. An apparent winter annulus is highlighted.





The apparent first annulus was well defined in all cockles from this cohort. Approximately 15 cockle valves were sectioned and polished with a 600-grit whetstone. These sections revealed distinct discontinuities in the shell's structure caused by an apparent excursion of the inner lamellar layer through the outer prismatic layer to the shell's surface. These excursions were sometimes rather broad (several millimeters) and colored brown corresponding with the exterior color, which does not generally permeate the white prismatic layer. These apparent annuli, visible in section, always corresponded with significant exterior checks. However, additional exterior checks were not always associated with these discontinuities in the sectioned material. These apparently false exterior checks only occurred during and following the initial annulus. They may be associated with spawning and/or other stressful events as suggested by Gallucci and Gallucci (1982). This study did not last beyond one year and this hypothesis could not be confirmed. However, the weight of evidence strongly supports the hypothesis of Gallucci and Galluci (1982). Based on these results, it is recommended that future cockle ages be determined by sectioning the valves. In this study, that was accomplished very quickly (3 to 5 minutes per animal) by cutting with a 0.89 mm thick carborundum disk of 37.5 mm diameter attached to a CraftsmanTM variable speed rotary tool operated at ca. 22,000 rpm. This was followed by light sanding of the edge on 220-grit aluminum oxide sandpaper, finishing on a 600-grit whetstone in water and examination under a stereomicroscope. A typical set of valves from Ouzinke is described in Figure (107) with the apparent true and false annuli marked.




Figure 107. Cockle (*Clinocardium nuttallii*) valves from Ouzinke, Alaska with the annuli identified in sectioned material identified on the left and apparent false annuli on the valve's exterior annotated on the right. The valve length in this cockle was measured at 66 mm and was judged to have lived through two winters.

5.5. Cockle study summary. These preliminary studies with Nuttall's cockle (*Clinocardium nuttallii*) suggest the following:

> Nuttall's cockle was spawned and reared through metamorphosis in the Lummi hatchery using the parameters described in Table (25). The stated parameters worked, but additional research is required to determine optimum parameters for hatchery production. Experience suggests that newly set larvae are fragile and subject to high mortality when improperly handled. However, what constitutes "proper handling" was not determined in this study.

> Nuttall's cockle was successfully grown in a commercial nursery to a length of 11 mm in six weeks. The animal grew adequately but more slowly when held in seed bags at the 0.0' MLLW tide level in Thorndyke Bay, Washington for an identical period.

> Cockles were successfully grown to market size in 11 months of field growout. They grew more quickly during the first 88 days of field culture at tidal levels ≤ 0.0 ' and at lower densities within the tested range of 100 to 400 cockles per full NorplexTM clam bag.

> Cockles planted at ca. $600/m^2$ under plastic netting dispersed during the first 88 days of culture. That statement is made because cockles were found only within the roots of scattered eelgrass in the plot. Empty cockleshells were not found in the sediments suggesting little or no mortality after burrowing in. They simply disappeared. This suggested that juvenile cockles may be mobile and a series of experiments were designed to monitor their movement using a short-term mark and recapture methodology. These experiments were not initiated because the study was terminated due to lack of funding.

> Statistically significant differences in cockle survival at varying tidal heights and densities were not observed over 88 days of field growout. However, consistent trends indicating higher survival at lower intertidal elevations and lower densities were observed. A continuation of these trends during a 10 to 12 month growout might lead to significant differences. That determination will have to wait for a longer-term study.

Most importantly, the mean valve length of cockles raised at a density 50/half bag at the 0.0' MLLW tide level reached 46 mm in 11 months. This suggests that cockles, a species preferred by Alaskan natives, could become a viable part of future shellfish enhancement programs. Obviously, the results from Washington State may not be directly applicable to Alaska due to differences in climate. However, these results suggest that further study by the Qutekcak hatchery and CRRC is warranted.

References

- Abbott, R.T. 1974. American seashells. Van Nostrand Reinhold Company, 450 West 33rd Street, New York, N.Y. 10001. 663 pp.
- Abdullah, M.I. and W.L.W. Ismail. 1990. Keeping quality of chilled and frozen cockles. Asean Food J., vol. 5, no. 3, pp. 96-102.
- Alaska Department of Fish and Game. 1995. Kachemak Bay Littleneck Clam Assessments, 1990-1994. ADFG, Regional Information Report No. 2A95-19.
- Alexander, R.R., R.J. Stanton Jr. and D.J. Robert. 1993. Influence of sediment grain size on the burrowing of bivalves: Correlation with distribution and stratigraphic persistence of selected Neogene clams. Palaios, Vol. 8, No. 3, pp. 289-303.
- Amos, M.H. 1966. Commercial clams of the North American Pacific Coast. Fish and Wildl. Serv. Bureau of Commercial Fisheries. Circular 237.
- Anderson, G.J., M.B. Miller, and K.K. Chew. 1982. A guide to Manila clam aquaculture in Puget Sound. Washington Sea Grant Technical Report WSG 82-4, 45 pp.
- Bannister, C. 1988. Is the cockle bonanza over? Fish. News. No. 3913. Pp. 13-14.
- Bechtol, W.R. and R.L. Gustafson. 1998. Abundance, Recruitment, and Mortality of Pacific Littleneck Clams *Protothaca staminea* at Chugachik Island, Alaska. J. Shellfish. Res. Vol. 17, No. 4. pp. 1003-1008.
- Bertalanffy, L. von. 1938. A quantitative theory of organic growth (Inquiries on growth laws. II). Human Biology Vol. 10, No. 2, pp. 181-213.
- Beukema, J.J. 1989. Bias in estimates of maximum life span, with an example of the edible cockle, Cerastoderma edule. Neth. J. Zool., vol. 39., no. 1-2, pp. 79-85.
- Bolz, G.R. and B.R. Burns. 1996. Age & Growth of Larval Atlantic herring, *Clupea harengus;* a comparative study. Fish. Bull. Vol. 94, pp. 387-397.
- Boulding, E.G. and T.K. Hay. 1984. Crab response to prey density can result in densitydependent mortality of clams. Can. J. Fish. Aquat. Sci. Vol. 4, No. 3, pp. 521-525.
- Bourne, N.F., G.D. Heritage, G. Cawdell. 1994. Intertidal clam surveys of British Columbia 1991. Can. Tech. Rep. Fish. Aquat. Sci. No. 1972. 64 pp.
- Bourget, E. and V. Brock. 1990. Short-term shell growth in bivalves: Individual, regional, and age-related variations in the rhythm of deposition of Cerastoderma (=Cardium) edule. Mar. Biol., vol. 106, no. 1, pp. 103-108.

- Bower, S.M., R. Harbo, B. Adkins and N. Bourne. 1986. Investigations of Manila clam (*Tapes philippinarum*) mortalities during the spring of 1985 in the Strait of Georgia, with a detailed study of the problem of Savory Island, British Columbia. Canadian Technical Report of Fisheries and Aquatic Sciences No. 1444.
- Brock, V. and M. Wolowicz. 1994. Comparisons of European populations of the *Cerastoderma glaucum/C. lamarcki* complex based on reproductive physiology and biochemistry. Oceanol. Acta Vol. 17, No. 1. Pp. 97-103.
- Brooks, K.M. 1991. The Genetics and Epizootiology of Hemic Neoplasia in *Mytilus edulis*. Ph.D. dissertation. University of Washington. 292 pp.
- Brooks, K.M. 1993. Changes in arthropod and mollusk populations associated with the application of Sevin to control burrowing shrimp in Willapa Bay, July to September, 1992.Report to the Pacific County Economic Development Council, South Bend, WA. 31 pp. plus appendices.
- Brooks, K.M. 1995a. Long-term response of benthic invertebrate communities associated with the application of carbaryl (SevinTM) to control burrowing shrimp, and an assessment of the habitat value of cultivated Pacific oyster (*Crassostrea gigas*) beds in Willapa Bay, Washington to fulfill requirements of the EPA carbaryl data call in. Report to the Pacific County Economic Development Council, South Bend, WA. 47 pp. plus appendices.
- Brooks, K.M. 1995b. Baseline shellfish survey of tidelands near the Tatitlek, Nanwalek and Port Graham Villages in support of the Nanwalek/Port Graham/Tatitlek Clam Restoration Project. 1995 Annual Report. Produced for Ms. Patricia Brown-Schwalenberg, Executive director, Chugach Regional Resources Commission, 4201 Tudor Centre Drive, Suite 211, Anchorage, Alaska 99508 and Mr. Joe Sullivan, Project Manager, Alaska Department of Fish and Game, 333 Raspberry Road, Anchorage, Alaska. 51 pp.
- Brooks, K.M. 1997a. Part I: Baseline shellfish survey of tidelands near the Alaskan Villages of Ouzinke and Chenega; Part II: Native littleneck clam (*Protothaca staminea*) enhancement studies at the villages of Nanwalek, Port Graham and Tatitlek; Part III: Literature Search and Development of Spawning Techniques for the Basket Cockle (*Clinocardium Nuttallii*). 1996 Annual report produced for Ms. Patricia Brown-Schwalenberg, Executive director, Chugach Regional Resources Commission, 4201 Tudor Centre Drive, Suite 211, Anchorage, Alaska 99508 and Mr. Joe Sullivan, Project Manager, Alaska Department of Fish and Game, 333 Raspberry Road, Anchorage, Alaska. 88 pp.
- Brooks, K.M. 1997b. Alaskan Native Village Shellfish Enhancement Program. In: Daisy, D., J. Hetrick, K. Brooks and J. Agosti. *Exxon Valdez* Oil Spill Restoration Project Annual Report – Clam Restoration Project – Restoration Project 96131 – Annual Report.

- Brooks, K.M. 1998. Part I: Native littleneck clam (*Protothaca staminea*) enhancement studies at the Villages of Nanwalek, Port Graham and Tatitlek. Part II: Development of Spawning Techniques for the Basket Cockle (*Clinocardium nuttallii*). 1996 Annual report produced for Ms. Patricia Brown-Schwalenberg, Executive director, Chugach Regional Resources Commission, 4201 Tudor Centre Drive, Suite 211, Anchorage, Alaska 99508 and Mr. Joe Sullivan, Project Manager, Alaska Department of Fish and Game, 333 Raspberry Road, Anchorage, Alaska. 23 pp. plus appendices.
- Brooks, K.M. 1999. Native littleneck clam (*Protothaca staminea*) enhancement studies at the Villages of Nanwalek, Port Graham and Tatitlek 1998 Progress Report. 1995 Annual report produced for Ms. Patricia Brown-Schwalenberg, Executive director, Chugach Regional Resources Commission, 4201 Tudor Centre Drive, Suite 211, Anchorage, Alaska 99508 and Mr. Joe Sullivan, Project Manager, Alaska Department of Fish and Game, 333 Raspberry Road, Anchorage, Alaska. 63 pp. plus appendices.
- Brooks, K.M. 2000a. Environmental Effects Associated with Atlantic Salmon Culture in British Columbia – Benthic and Shellfish Effects Study – 1996 to 1997. Aquatic Environmental Sciences, 644 Old Eaglemount Road, Port Townsend, WA 98368. 117 pp.
- Brooks, K.M. 2000b. Sediment concentrations of sulfides and total volatile solids near salmon farms in British Columbia, Canada during the period June through August 2000 and recommendations for additional sampling. Report prepared for the British Columbia Salmon Farmers' Association and the British Columbia Ministry of Environment. 16 pp. plus appendices.
- Brooks, K.M. 2000c. Literature review describing the environmental effects associated with the intensive culture of mussels (*Mytilus edulis galloprovincialis*). Technical support document for an Environmental Impact Statement. Produced for Taylor Resources, Southeast 130 Lynch Road, Shelton, WA 98584. 129 pp.
- Crabtree, D.M., C.D. Clausen and A.A. Roth. 1980. A consistency in growth line counts in bivalve specimens. Paleogeogr., Paleoclimatol., Paleoecol. Vol. 29 No. 3-4, pp. 323-340.
- Chabrabarti, R. and D.I. Khasim. 1989. Effect of depuration on Indian cockle Anadara granosa. Indian J. Fish., vol. 36, no. 1, pp. 85-87.
- Dame, R.F. 1996. Ecology of Marine Bivalves: an Ecosystem Approach, CRC Press, Boca Raton, FL.
- Doroff, A.M. and A.R. DeGange. 1994. Sea otter, *Enhydra lutris*, prey composition and foraging success in the northern Kodiak Archipelago. Fish. Bull. Vol. 92, No. 4, pp. 704-710.
- Ducrotoy, J.P., H. Rybarczyk, J. Souprayen, G. Bachelet, J.J. Beukema, M. Desprez, J. Daerjes, et al. 1991. Estuaries and Coasts: Spatial and Temporal Intercomparisons. Elliott, M. and J.P. Curcotoy eds. 1991. Pp. 173-184.

- Dumbauld, B.R., K.M. Brooks and M.H. Posey. 2001 (In-press). Response of an estuarine benthic community to application of the pesticide carbaryl and cultivation of Pacific oysters (*Crassostrea gigas*) in Willapa Bay, Washington. Marine Pollution Bulletin (In-Press).
- Era, A.M. 1985. Effects of tide and salinity on increment and line formation in the shells of the bivalve mollusk *Protothaca staminea*. PH.D. dissertation, Loma Linda University.
 Dissertation Abstracts International (B) The Sciences and Engineering. Vol. 46, No. 6 p. 1841.
- Feder, H.M. and A.J. Paul. 1973. Abundance Estimations and Growth-Rate Comparisons for the Clam *Protothaca staminea* from Three Beaches in Prince William Sound, Alaska, with Additional Comments on Size-Weight Relationships, Harvesting and Marketing. IMS Technical Report No. R73-3 – Alaska Sea Grant Program Report No. 73-2. 34 pp.
- Feder, H.M. and A.J. Paul. 1974. Age, growth and size-weight relationships of the soft-shell clam, *Mya arenaria*, in Prince William Sound, Alaska. Proc. Natl. Shellfish Assoc. Vol. 64, pp. 45 52.
- Feder, H.M., A.J. Paul, and J. Paul. 1976. Growth and size-weight relationships of the pinkneck clam *Spisula polynyma* in Hartney Bay, Prince William Sound, Alaska. Proc. Natl. Shellfish. Assoc. Vol. 66, pp. 21-25.
- Feder, H.M., J.C. Hendee, P. Holmes, G. J. Mueller and A.J. Paul. 1979. Examination of a Reproductive Cycle of *Protothaca staminea* Using Histology, Wet Weight-Dry Weight Ratios, and Condition Indices. Veliger, Vol. 22; No. 2. pp 182 – 187.
- Fitch, J.E. 1953. Common marine bivalves of California. Calif. Dep. Fish Game Fish Bull. 90. 102 pp.
- Fraser, C.M. 1929. The spawning and free swimming larval periods of *Saxidomus* and *Paphia*. Trans. Roy. Soc. Can., Vol. 3, No. 23. p195.
- Freese, J.L. and C.E. O'Clair. 1987. Reduced Survival and Condition of the Bivalves *Protothaca staminea* and *Mytilus edulis* Buried by Decomposing Bark. Marine Environmental Research, Vol. 23, pp. 49-64.
- Gallucci, V.F. and B.B. Gallucci. 1982. Reproduction and Ecology of the Hermaphroditic Cockle Clinocardium nuttallii (Bivalvia: Cardiidae) in Garrison Bay. Mar. Ecol. Prog. Ser. Vol. 7, no. 2. Pp. 137-145.
- Glock, J. and K.K. Chew. 1979. Growth, recovery and movement of Manila clams, *Venerupis japonica* (Deshayes) at Squaxin Island, Washington. Proc. Natl. Shellfish. Assoc. Vol. 69, pp. 15-20.
- Goodwin, C.L. 1973. Distribution and Abundance of Subtidal Hard-shell Clams in Puget Sound, Washington. Washington State Department of Fisheries, Technical Report No. 14, 81 pp.

- Goyette, D. and Brooks, K.M. 1999. Creosote evaluation: Phase II. Sooke Basin study baseline to 535 days post construction 1995-1996. Environment Canada Technical Report. 224 West Esplanade, North Vancouver, British Columbia, Canada V7M 3H7. 568 pp.
- Ham, L.C. and M. Irvine. 1975. Techniques for determining the seasonality of shell middens from marine mollusk remains. Manuscript versions of a paper read at the 8th Annual Canadian Archaelogical Association meeting at Thunderbay, Ontario. 13 pp.
- Harrington, R.J. 1986. Growth Patterns Within the Genus Protothaca (Bivalvia: Veneridae) From the Gulf of Alaska to Panama: Paleotemperatures, Paleobiogeography and Paleolatitudes. Ph.D. Dissertation, University of California, Santa Barbara. 249 pp.
- Hidu, H. and J.E. Hanks. 1968. Vital staining of bivalve mollusk shells with alizarin sodium monosulfonate. Proc. Natl. Shellfish Assoc. Vol. 58, pp. 37-41.
- Hughes, W.W. and C.D. Clausen. 1980. Variability in the formation and detection of growth increments in bivalve shells. Paleobiology, Vol. 6, No. 4, pp. 503-511.
- Hummel, H. and R.H. Bogaards. 1989. Changes in the reproductive cycle of the cockle Cerastoderma edule after disturbance by means of tidal manipulation. Reproduction, Genetics and Distributions of Marine Organisms. Ryland, J. S.; Tyler, P.A., eds. 1989. Pp. 133-136.
- Iglasias, J.I.P. and E. Navarro. 1990. Shell growth of the cockle Cerastoderma edule in the Mundaca Estuary (North Spain). J. Mollusc. Stud., Vol. 56, No. 2, pp. 229-238.
- Jensen, K.T. 1992. Dynamics and growth of the cockle, Cerastoderma edule, on an intertidal mud-flat in the Danish Wadden Sea: Effects of submersion time and density. Neth. J. Sea Res., Vol. 28, No. 4, pp. 335 345.
- Jensen, K.T. 1993. Density-dependent growth in cockles (Cerastoderma edule): Evidence from interannual comparisons. J. Mar. Biol. Assoc. U.K., Vol. 73, No. 2, pp. 333-342.
- Jonsson, R. and C. Andre. 1992. Mass mortality of the bivalve Cerastoderma edule on the Swedish west coast caused by infestation with the digenean trematode *Cercaria cerastodermae* I. Ophelia, Vol. 36, No. 2, pp. 151-157.
- Juanes, F. and E.B. Hartwick. 1990. Prey size selection in Dungeness crabs: The effect of claw damage. Ecology, Vol. 71, No. 2, pp. 744-758.
- Kaiser, M.J., D.B. Edwards and B.E. Spencer. 1996. Infaunal community changes as a result of commercial clam cultivation and harvesting. Aquat. Living Resour. Vol. 9, pp. 57-63.
- Kent, B.W. 1981. Feeding and Food Preferences of the Muricid Gastropod *Ceratostoma foliatum*. The Nautilus, Vol. 95, No. 1, pp. 38-42.
- Kvitek, R.G. and J.S. Oliver. 1992. Influence of sea otters on soft-bottom prey communities in southeast Alaska. Mar. Ecol. Prog. Ser. Vol. 82, pp. 103-113.

- Kvitek, R.G., C.E. Bowlby and M. Staedler. 1993. Diet and foraging behavior of sea otters in Southeast Alaska. Mar. Mam. Sci., Vol. 9, No. 2, pp. 168-181.
- Legault, C. and J.H. Himmelman. Relation between escape behaviour of benthic marine invertebrates and the risk of predation. J. Exp. Mar. Biol. Ecol., Vol. 170. No. 1, pp. 55 74.
- Levings, C.D. 1994. Some ecologiccal concerns for net-pen culture of salmon on the coasts of the Northeast Pacific and Atlantic Oceans, with special reference to British Columbia. J. Appl. Aquacult. Vol. 4, no. 1, pp. 65-141.
- Loosanoff, V.L. and H.C. Davis. 1947. Staining of oyster larvae as a method for studies on their movements and distribution. Science, Vol. 106, pp. 597-598.
- Magoon, C. and R. Vining. 1981. Introduction to shellfish aquaculture. Report, Washington Department of Natural Resources. 68 pp.
- Miller, M.B. 1982. Recovery and growth of hatchery-produced juvenile Manila clams, *Venerupis japonica* (Deshayes), planted on several beaches in Puget Sound. Ph.D. Thesis, University of Washington, Seattle, WA 250 pp.
- Morton, J.E. 1979. Molluscs. Hutchinson & Company Publishers, London, England. 264 pp.
- Mottet, M.G. 1980. Research problems concerning the culture of clam spat and seed. Washington State Department of Fisheries, Technical Report No. 63. 115 General Administration Building, Olympia, Washington 98504. 106 pp.
- Neter, J., W. Wasserman and M.H. Kutner. 1985. Applied Linear Statistical Models, Regression, Analysis of Variance, and Experimental Designs. Second Edition. Richard D. Irwin, Inc. Homewood, IL 60430. 1127 pp.
- Navarro, E., J.I.P. Iglesias, A. Larranaga. 1989. Interannual variation in the reproductive cycle and biochemical composition of the cockle Cerastoderma edule from Mundaca Estuary (Biscay, North Spain). Mar. Biol., Vol. 101, No. 4, pp. 503-511.
- Navarro, E., J.I.P. Iglesias and M.M. Ortega. 1992. Natural sediment as a food source for the cockle Cerastoderma edule (L.): Effect of variable particle concentration on feeding, digestion and the scope for growth. J. Exp. Mar. Biol. Ecol., Vol. 156, No. 1, pp. 69-87.
- Nell, J.A., W.A. O'Connor, M.P. Heasman and L.J. Goard. 1994. Hatchery production for the venerid clam Katelysia rhytiphora (Lamy) and the Sydney cockle Anadara trapezia (Deshayes). Aquaculture, Vol. 119, No. 2-3, pp. 149-1576
- Newell, R.I.E., and B.L. Bayne. 1980. Seasonal changes in the physiology, reproductive condition and carbohydrate content of the cockle Cardium (= Cerastoderma) edule (Bivalvia: Cardiidae. Mar. Biol. 56(1) 11 19.

- Newman, J.R. and W.A. Cooke. 1988. Final Environmental Impact Statement Enhancement of Hardshell Clam Production by Beach Graveling. Washington State Department of Fisheries, Mail Stop AX-11, 115 General Administration Building, Olympia, WA 98504.
- Nickerson, R.B. 1977. A study of the littleneck clam (*Protothaca staminea* Conrad) and the butter clam (*Saxidomus giganteus* Deshayes) in a habitat permitting coexistence, Prince William Sound, Alaska. Proceedings of the Nat. Shellfisheries Association. Vol. 67. pp. 85 102.
- Nosho, T.Y. and K.K. Chew. 1972. The setting and growth of the Manila clam *Venerupis japonica* (Deshayes), in Hood Canal, Washington. Proc. Natl. Shellfisheries Ass. Vol. 62, pp. 50 58
- NSSP. 1995. National Shellfish Sanitation Program Manual of Operations. Part I, Sanitation of Shellfish Growing Areas. U.S. Department of Health and Human Services, Public Health Service, Food and Drug Administration.
- Pannella, G. and C. MacClintock. 1968. Biological and Environmental Rhythms Reflected in Molluscan Shell Growth. J. Paleontol. Vol. 42 (Supplement to No. 5, Mem. 2), pp. 64-80.
- Paul, A.J. and H.M. Feder. 1973. Growth, recruitment and distribution of the littleneck clam, *Protothaca staminea*, in Galena Bay, Prince William Sound, Alaska. U.S. Dept. Commer., Natl. Mar. Fish. Serv., Fish Bull. 71, pp. 665-677.
- Paul, A.J., J.M. Paul and H.M. Feder. 1976a. Age, growth, and recruitment of the butter clam, *Saxidomus giganteusn*, on Porpoise Island, Southeast Alaska. Proc. Nat. Shellfisheries Assn. Vol. 66, pp. 26 – 28.
- Paul, A.J., J.M. Paul and H.M. Feder. 1976b. Growth of the littleneck clam, *Protothaca staminea*, on Porpoise Island, Southeast Alaska. Veliger, Vol. 19, No. 2, pp. 163-166.
- Pearson, W.H., P.C. Sugarman, D.L. Woodruff and B.L. Olla. 1979. Thresholds for detection and feeding behavior in the Dungeness crab *Cancer magister* (Dana). J. Exp. Mar. Bi9o. and Ecol., Vol. 39, pp. 65-78.
- Pearson, W.H., D.L. Woodruff, P.C. Sugarman and B.L. Olla. 1981. Effects of Oiled Sediment on Predation on the Littleneck Clam, *Protothaca staminea*, by the Dungeness Crab, Cancer magister. Estuar. Coast Shelf Sci., Vol. 13, No. 4, pp. 445-454.
- Peitso, E., E. Hui, B. Hartwick and N. Bourne. 1994. Predation by the naticid gastropod *Polinices lewisii* (Gould) on littleneck clams *Protothaca staminea* (Conrad) in British Columbia. Can. J. Zool. Rev. Can. Zool. Vol. 72, No. 2, pp. 319-325.
- Pennington, M.R. 1979. Fitting a growth curve to field data. *In:* J.K. Ord, G.P. Patil, and C. Taille (eds.), Statistical distributions in ecological work, pp. 419-428. Inat. Coop. Publ. House, Fairland, MD>

- Peterson, C.H. and M.L. Quammen. 1982. Siphon nipping: Its importance to small fishes and its impact on growth on the bivalve *Protothaca staminea* (Conrad). J. Exp. Mar. Biol. Ecol. 1982. Vol. 63, no. 3, pp. 249-268.
- Peterson, C.H. 1983. Interactions between two infaunal bivalves, *Chione undatella* (Sowerby) and *Protothaca staminea* (Conrad), and two potential enemies, *Cripidula onyx* (Sowerby) and *Cancer anthonyi* (Rathbun). J. Exp. Mar. Biol. Ecol. Vol. 68, pp. 145-158.
- Peterson, C.H. 1985. Patterns of lagoonal bivalve mortality after heavy sedimentation and their paleoecological significance. Paleobiology, Vol. 12, No. 2, pp. 139-153.
- Peterson, C.H. and W.G. Ambrose, Jr. 1985. Potential habitat dependence in deposition rate of presumptive annual lines in shells of the bivalve *Protothaca staminea*. Lethaia, Vol. 18, No. 3, pp. 257-260.
- Plumb, R.H. 1981. Procedures for handling and chemical analysis of sediment and water samples. Technical Report EPA/CE-81-1. U.S. Army Corps of Engineers, Vicksburgh, MS.
- Quayle, D.B. 1941. The Edible Molluscs of British Columbia. Report of the British Columbia Fisheries Department 1941. pp. J75 J87.
- Quayle, D.B. 1943. Sex, gonad development and seasonal gonad changes in *Paphia staminea* Conrad. J. Fish. Res. Board Can. 6:140-151.
- Quayle, D.B. 1960. The intertidal bivalves of British Columbia. B.C. Prov. Museum, Dept. of Education. Handbook No. 17.
- Quayle, D.B. and N. Bourne. 1972. The clam fisheries of British Columbia. Fisheries Research Board of Canada, Bulletin 179, pp. 1 70.
- Quayle, D.B. and G.F. Newkirk. 1989. Farming Bivalve Molluscs: Methods for Study and Development. Advances in World Aquaculture, Volume 1. The World Aquaculture Society, Baton Rouge, LA 70803. 294 pp.
- Richardson, C.A., I. Ibarrola and R.J. Ingham. 1993. Emergence pattern and spatial distribution of the common cockle Cerastoderma edule. Mar. Ecol. Prog. Ser., Vol. 99, No. 1-2, pp. 71-81.
- Ricker, W.E. 1975. Computation and Interpretation of Biological Statistics of Fish Populations. Environment Canada – Fisheries and Marine Service, Bulletin 191. 382 pp.
- Robinson, A.M. and W.P. Breese. 1982. The spawning season of four species of clams in Oregon. J. Shellfish Res. Vol. 2, no. 1, pp. 55 57.
- Rodnick, K. and H.W. Li. 1983. Habitat Suitability Index Models: Littleneck Clam. U.S. Fish and Wildlife Service Report Number FWS/OBS-82/10.59, September 1983.

- Rogers, D.A. 1989. Manila Clam, *Tapes japonica*, Culture in Plastic Mesh Cages in Southern Puget Sound. Unpublished manuscript. Olympia Clams, Inc. 6331 Murray Ct. NW, Olympia, WA 98502. 4 pp.
- Ropes, J.W. 1984. Methods for aging oceanic bivalves. Underwater Nat. Vol. 15, No. 1, pp. 12-15.
- Ropes, J.W. 1985. Modern methods used to age oceanic bivalves. Nautilus, Vol. 99, No. 2-3, pp. 53-57.
- Ropes, J.W. and A. Jearld. 1987. Age determination of ocean bivalves. In: R.C. Summerfelt and G.E. Hall (Eds.), The age and growth of fish. Iowa State University Press, Ames, Iowa. Pp. 517-526.
- Rounsefell, G.A. 1963. Marking Fish and Invertebrates. U.S. Department of the Interior, Fishery Leaflet 545. 12 pp.
- Rudy, P., and L.H. Rudy. 1979. Oregon estuarine invertebrates: an illustrated guide to the common and important invertebrate animals. U.S. Fish Wildl. Serv. Biol. Serv. Program. FWS/OBS-79/111:166-168.
- Rutz, T. 1994. Clam Survey, Kosciusko Bay Clam Culture Plots Southeast Alaska 1994. Alaska Department of Fish and Game, Commercial Fisheries Management and Development Division, P.O. Box 25526, Juneau, Alaska 99802-5526. 20 pp.
- Sanchez-Salazar, M.E., C.L. Griffiths and R. Seed. 1987. The Interactive roles of predation and tidal elevation in structuring populations of the edible cockle, Cerastoderma edule. Estuar. Coast. Shelf Sci., Vol. 25, No. 2, pp. 245-60.
- Sanger, G.A. and R.D. Jones, Jr. 1984. Winter feeding ecology and trophic relationships of oldsquaws and white-winged scoters on Kachemak Bay, Alaska. In: Marine Birds: Their feeding Ecology and Commercial Fisheries Relationships (Nettleship, D.N. *et al.* eds.) pp. 20-28.
- Savari, A., C. Sylvestree, M. Sheader, Y. LeGal and A.P.M. Lockwood. 1989. Stress studies on the common cockle (Cerastoderma edule L.) in Southampton Water. Topics in Marine Biology. Proceedings of the 22nd European Marine Biology Symposium. R., J. ed. Barcelona, Spain, Inst. De Ciencias Del Mar. Vol. 53, no. 2-3, pp. 729-735.
- Savari, A., A.P.M. Lockwood and M. Sheader. 1991. Variations in the physiological state of the common cockle (Cerastoderma edule (L.)) in the laboratory and in Southampton Water. J. Mollusc. Stud., Vol. 57, No. 1. Pp. 33-44.

- Schneider, J.A. 1994. On the anatomy of the alimentary tracts of the bivalves *Nemocardium* (Keenaea) *centifilosum* (Carpenter, 1864) and Clinocardium nuttallii (Conrad, 1837) (Cardiidae). Veliger, Vol. 37, No. 1, pp. 36 42.
- Spencer, B.E., M.J. Kaiser and D.B. Edwards. 1996. The effect of Manila clam cultivation on an intertidal benthic community: the early cultivation phase. Aquaculture Res. Vol. 27, pp. 261-276.
- Spencer, B.E., M.J. Kaiser and D.B. Edwards. 1997. Ecological effects of intertidal Manila clam cultivation: observations at the end of the cultivation phase. J. App. Ecol. Vol. 34, pp. 444-452.
- Spencer, B.E., M.J. Kaiser and D.B. Edwards. 1998. Intertidal clam harvesting: benthic community change and recovery. Aquaculture Research. Vol. 29, pp. 429-437.
- Strathman, M.F. 1987. Reproduction and Development of Marine Invertebrates of the Northern Pacific Coast – Data and Methods for the Study of Eggs, Embryos, and Larvae. University of Washington Press, Seattle, Washington. 670 pp.
- Taylor, P. 1989. Paul Taylor on Clam Farming. Mollusk Farming USA, Vol. 14, No. 8, pp. 1 5.
- Toba, D.R., D.S. Thompson, K.K. Chew, G.J. Anderson and M.B. Miller. 1992. Guide to Manila Clam Culture in Washington. Washington Sea Grant Program, University of Washington Seattle, WA. 80 pp.
- Trowbridge, C., T.T. Baker and J. D. Johnson. 1996. *Exxon Valdez* Oil Spill, State/Federal Natural Resource Damage Assessment Final Report – Effects of Hydrocarbons on Bivalves – Fish/Shellfish Study 13. Alaska Department of Fish and Game, Division of Commercial Fisheries Management and Development, 333 Raspberry Road, Anchorage, Alaska 99518-1565. 38 pp. plus appendices.
- Twomey, E. and M.F. Mulcahy. 1988. Epizootiological aspects of a sarcoma in the cockle Cerastoderma edule. Dis. Aquat. Org., Vol. 5, No. 3, pp. 225 238.
- Weymouth, F.W., H.C. McMillin and W.H. Rich. 1931. Latitude and relative growth in the razor clam, *Siliqua patula*. J. Exp. Biol. Vol. 8, pp. 228-249.
- Zar, J.H. 1984. Biostatistical Analysis Second Edition. Prentice-Hall, Inc., Englewood Cliffs, N.J. 07632. 718 pp.