

AIMS Agriculture and Food, 8(3): 804–831. DOI: 10.3934/agrfood.2023043 Received: 21 March 2023 Revised: 06 July 2023 Accepted: 23 July 2023 Published: 10 August 2023

http://www.aimspress.com/journal/agriculture

# Research article

# Melissopalynology of *Coffea arabica* honey produced by the stingless bee *Tetragonisca angustula* (Latreille, 1811) from Alajuela, Costa Rica

Enrique Moreno<sup>1</sup>, Patricia Vit<sup>2,\*</sup>, Ingrid Aguilar<sup>3</sup>, Ortrud M. Barth<sup>4</sup>

- <sup>1</sup> Smithsonian Tropical Research Institute, Balboa, Ancon, Republic of Panama
- <sup>2</sup> Apitherapy and Bioactivity, Food Science Department, Faculty of Pharmacy, Universidad de Los Andes, Merida 5101, Venezuela
- <sup>3</sup> Centro de Investigaciones Apícolas Tropicales (CINAT), Universidad Nacional, Apartado Postal 475-3000 Heredia, Costa Rica
- <sup>4</sup> Instituto Oswaldo Cruz, Rio de Janeiro, Brazil
- \* Correspondence: Email: vitolivier@gmail.com; Tel: +582741244325; Fax: +582742711802.

Abstract: Tetragonisca angustula is the most widespread stingless bee species, from Mexico to Northern Argentina. It is called Mariola in Costa Rica. Native plant species offering food resources and nesting sites to stingless bees are included in reforestation and conservation programs. In Costa Rica there are continuous initiatives on listing flora supporting meliponiculture. In this study, a sample of pot-honey was collected from sealed honey pots within nests of *Tetragonisca angustula* in Alajuela, Costa Rica. It was acetolyzed following standard methods and the pollen types were visualized by microscopic analysis at 200X magnification using a Nikon Eclipse Ni binocular scope. Electronic brightfield micro-photographs were obtained at 1000X magnification and pollen types were plated. Palynological descriptions were provided for major pollen grains. The botanical identifications of plant families and genera were established by comparison with pollen atlases and were validated consulting the 2022 Tropicos Missouri Botanical Garden database. Seventy-nine pollen types were recognized in the pollen spectrum, representing 36 families and 67 genera of flowering plants. Their habits were trees (51%), lianas/vine (11%), herbs (19%), herb/tree (5%), shrubs (5%), shrub/tree (1%) and not assigned (8%). This assemblage indicated the presence of lowland tropical forest elements, probably small relicts of secondary forest surrounding open and cultivated areas where Coffea arabica pollen dominated in the honey pollen spectrum with 54.3% of total counts, with secondary Paullinia sp. 8.7%, Vochysia sp. 4.8% and Cassia sp. 4.2% and 95% of pollen taxa present in <3% relative frequency. Taxa offering only pollen (polleniferous) were considered honey contaminants (32%) not explaining the nectar botanical origin of honey.

Tropical stingless bees underwent long speciation processes perceived in their pantropical distribution in the Indo-Australia, Neotropics and Africa-Madagascar regions [1] with more than 600 species to date [2] and the oldest fossil record from the Cenozoic ca. 65-96 million years old [3,4]. Their biodiversity in the planet reached a maximum of 100 species in the Ecuadorian Amazon, in a 64 km<sup>2</sup> parcel of the Yasuní National Park [5]. Polylectic foraging habits using available food resources by various stingless bee species may cause foraging competition by dietary niche overlap, and originate forage partitioning [6]. Stingless bee ecology was disseminated in a book in 1989 [7].

Keywords: Acetolysis; Costa Rica; honey; melissopalynology; Tetragonisca angustula

In food science, instead of looking at bee diets, pollen spectra of honey are valued to describe the botanical origin of a sample with diverse analytical scopes such as chemical, nutritional, bioactive or sensory descriptors. There are two terms used in the literature to refer to honey produced by bees foraging a major nectar source: monofloral and unifloral honey. The first one uses the Greek prefix mono- and the latter the Latin prefix uni- followed by a second Latin word floral (M.L. Piana, personal communication). The authors prefer unifloral honey instead of monofloral having a Greek prefix for the Latin word floral, as understood from Piana's explanation.

A tri-national team composed by the French Jean Louveaux, the Swiss Anna Maurizio and the German Günter Vorwohl produced a document with 2235 citations, including the unifloral honey concept for honey with more than 45% pollen counts from one plant taxa at species, genus, family or unidentified level [8] in a slide prepared with melissopalynological procedures [8,9]. In Brazil, four unifloral honeys of *Tetragonisca angustula* were identified for resources of *Alchornea triplinervia* Euphorbiaceae, Eucalyptus robusta Myrtaceae, Petroselinum hortense Apiaceae and Schinus terebinthifolius Anacardiaceae [10]. In Venezuela, three unifloral honeys of T. angustula collected in 1993 were observed for Combretum sp. Combretaceae, Moraceae sp. and Cordia alliodora Boraginaceae [11]. In Colombia, eleven unifloral honeys of *T. angustula* were identified in a study of 76 honey samples collected in the Andean (Antioquia, Cauca, Cundinamarca, Santander and Tolima) and the Caribbean (Cesar, Magdalena and Sucre) regions between years 2008 and 2010 [12]. These authors reported dominant pollen types for Euphorbia cotinifolia and Euphorbia hirta Euphorbiaceae, Fabaceae sp., Oryctanthus sp. Loranthaceae, Adenaria floribunda Lythraceae, Heliocarpus americanus Malvaceae-Grewioideae, Muntingia calabura Muntingiaceae, Gouania polygama Rhamnaceae, Coffea arabica Rubiaceae and Citrus sp. Rutaceae. From six T. angustula honey samples collected in diverse Brazilian biomes, four were unifloral for Carica papaya Caricaceae, Crotalaria sp. Fabaceae-Faboideae, *Eupatorium* sp. Asteraceae and *Piptadenia* sp. Fabaceae-Caesalpinioideae [13].

An overview of sustainable meliponiculture and conservation of plant resources in Costa Rica was summarized in a chapter [14]. Feral colonies of the gentle bee T. angustula are generally undetected and undisturbed by people. Indeed, stingless bee keepers rear this bee called Mariola in Costa Rica for its relished honey. Bee scientists also study T. angustula honey which was more active than MediHoney® against *Pseudomonas aeruginosa* and *Staphylococcus aureus* [15]. Its antibiofilm properties were proposed for wound dressings to treat Staphylococcus aureus biofilm infections [16].

In this study, the pollen spectrum of one honey sample produced by the stingless bee *Tetragonisca* angustula (Latreille, 1811) from Costa Rica was assessed using acetolyzed melissopalynology. This

Introduction

1.

honey participated in the intercontinental post-harvest experiment following novel integrative methodology [9]. From a total of 79 pollen taxa, only four pollen grains presented dominant and secondary relative frequencies were palynologically described and their ecological and nutritional implications were discussed.

# 2. Materials and methods

# 2.1. Collection of Tetragonisca angustula honey and stingless bee specimen

*Tetragonisca angustula* is a small stingless bee (4–5 mm) called Mariola in Costa Rica. In Figure 1, the stingless bee, entrance tube to the nest, honey pots and the collection site in Alajuela 9°58'18"N 84°25'32"W 906 m.a.s.l. were shown. A sample of pot-honey was collected by suction from sealed honey pots with a 10 mL syringe. A stingless bee specimen was collected in isopropyl alcohol, dehydrated and submitted for identification to the CINAT (Centro de Investigación de Apicultura Tropical) entomological collection.



**Figure 1.** *Tetragonisca angustula* (Latreille, 1811) pinned specimen to the left, entrance tube to the nest, honey pots from food storage and honey collection site in Alajuela, Costa Rica. (Photo: I. Aguilar)

# 2.2. Acetolyzed pollen analysis and microphotography

The recently reviewed acetolyzed pollen method for pot-honey [9] was used to prepare the honey sample on slides for microscopic analysis and microphotography. Pollen slides were observed at 400X magnification with a Nikon Eclipse Ni binocular scope and 300 pollen grains were counted. Microphotographs were captured at 1000X magnification with a Nikon DS-Ri1 camera system coupled to the Nikon scope under brightfield conditions. However, although there are other important but expensive methods (e.g., differential interference contrast -DIC-, confocal, transmission and/or scanning electron microscopy -TEM/SEM- etc.) our goal is to show the characteristics of pollen grains seen under normal light method that is available to any palynologist.

Standard terminology for palynology was used for morphological descriptions of pollen grains [17] and the major pollen grains in the pollen spectrum [18]. Pollen identifications were for plant family, genus and a number of species, when possible, were assigned after comparisons with pollen atlases

and collections [19,20] and the taxonomic status of botanical taxa was updated by consulting Tropicos Missouri Botanical Garden database available online [21].

# 3. Results

The identified taxa and percentages of the pollen spectrum investigated in the *Tetragonisca* angustula honey from Costa Rica were classified in alphabetical order for Eudicotyledonae, Monocotyledonae, Gymnospermae and related organisms (spores and microorganisms) in Table 1. The relative frequency of all 79 taxa was given in the column of their percentages (%) of the total pollen count in the slide. For this honey sample, 300 pollen grains were counted. In the following column the frequency classes for each type of pollen grain were given: D dominant (>45%), A accessory (>16–44%), S secondary (>3–15%), M minor (1–3%) and L low (<1%) pollen types. This modified classification from [8] was suggested for a better valorization of the lower frequencies so abundant in this honey. For example, the Ammandra decasperma Arecaceae closely related with *Phytelephas* spp. Arecaceae has been originally reported in Colombia, but probably occurs in Costa Rica. This would be the first report. The classic frequency class R rare (<3%) [8] was included in the last column.

**Table 1.** Botanical taxa, habit, nectar and pollen resources, and pollen frequency classesas percentages of identified taxa in the honey sample of *Tetragonisca angustula* (Latreille,1811) from Costa Rica.

No.	Family	Genera	Species	Habit <sup>1</sup>	Resource <sup>2</sup>	%	PFC <sup>3</sup>	R<3% <sup>4</sup>	
Eudi	Eudicotyledoneae								
1	Acanthaceae	Bravaisia	integerrima	Н	Ν	<1	L	R	
2	Acanthaceae	Justicia	sp.	Н	Ν	<1	L	R	
3	Amaranthaceae	Alternanthera	sp.	Н	Ν	<1	L	R	
4	Amaranthaceae	Amaranthus	sp.	Н	n.a.	<1	L	R	
5	Amaranthaceae	Chamissoa	sp.	S	n.a.	<1	L	R	
6	Amaranthaceae	Philoxerus	sp.	Н	n.a.	<1	L	R	
7	Anacardiaceae	Anacardium	aff. excelsum	Т	N/P	<1	L	R	
8	Anacardiaceae	Astronium	aff. graveolens	Т	Р	<1	L	R	
9	Anacardiaceae	Spondias	sp.	Т	Р	<1	L	R	
10	Anacardiaceae	Tapirira	sp.	Т	N/P	1.0	М	R	
11	Apocynaceae	Prestonia	sp.	L	Р	<1	L	R	
12	Araliaceae	Dendropanax	arboreus	Т	Р	<1	L	R	
13	Asteraceae	Hypochaeris	sp.	Н	N/P	<1	L	R	
14	Asteraceae	Vernonia	sp.	Н	N/P	<1	L	R	
15	Asteraceae	Unknown	sp1	n.a.	n.a.	<1	L	R	
16	Asteraceae	Unknown	sp2	n.a.	n.a.	1.9	М	R	
17	Asteraceae	Unknown	sp3	n.a.	n.a.	<1	L	R	
18	Betulaceae	Alnus	sp.	Т	Р	<1	L	R	
19	Betulaceae	Corylus	sp.	Т	Р	<1	L	R	
20	Bignoniaceae	aff. <i>Tabebuia</i>	sp.	Т	Р	<1	L	R	

Continued on the next page

No.	Family	Genera	Species	Habit <sup>1</sup>	Resource <sup>2</sup>	%	PFC <sup>3</sup>	R<3% <sup>4</sup>
21	Boraginaceae	Cordia	aff. <i>alliodora</i>	Т	Р	<1	L	R
22	Burseraceae	Bursera	simaruba	Т	Р	<1	L	R
23	Cannabaceae	Celtis	sp.	Т	Р	1.3	М	R
24	Celastraceae	Hippocratea	volubilis	L	Ν	<1	L	R
25	Combretaceae	Combretum	sp.	Т	N/P	<1	L	R
26	Cucurbitaceae	Gurania	sp.	L	Р	<1	L	R
27	Cucurbitaceae	Sycios	aff. guatemalensis	L	Ν	<1	L	R
28	Euphorbiaceae	Acalypha	aff. diversifolia	Т	N/P	<1	L	R
29	Euphorbiaceae	Chamaesyce	sp.	Н	N/P	2.9	М	R
30	Euphorbiaceae	Croton	sp.	T/H	N/P	<1	L	R
31	Euphorbiaceae	Euphorbia	sp1	T/H	Ν	<1	L	R
32	Euphorbiaceae	Euphorbia	sp2	T/H	Ν	<1	L	R
33	Fabaceae- Caesalpinioideae	Cassia	sp.	Т	N/P	4.2	S	S
34	Fabaceae- Caesalpinioideae	Inga	sp.	Т	Ν	<1	L	R
35	Fabaceae- Caesalpinioideae	Mimosa	sp.	T/H	Р	<1	L	R
36	Fabaceae- Caesalpinioideae	Pithecellobium	sp.	Т	N/P	<1	L	R
37	Fabaceae- Cercidoideae	Bauhinia	guianensis	Т	N/P	2.3	М	R
38	Fabaceae- Cercidoideae	Bauhinia	aff. divaricata	Т	N/P	<1	L	R
39	Fabaceae- Papilionoideae	Desmodium	sp.	Н	Ν	<1	L	R
40	Fabaceae- Papilionoideae	Erythrina	aff. standleyana	Т	N/P	<1	L	R
41	Fabaceae- Papilionoideae	Gliricidia	sp.	Т	N/P	1.9	М	R
42	Lamiaceae	Hyptis	sp.	Н	Ν	2.6	М	R
43	Loranthaceae	Struthanthus	sp.	L	Ν	<1	L	R
44	Malpighiaceae	Tetrapteris	sp.	L	Ν	<1	L	R
45	Malvaceae- Bombacoideae	Bombacopsis	sp.	Т	Ν	<1	L	R
46	Melastomataceae	Miconia	sp.	Т	Р	1.3	М	R
47	Meliaceae	Cedrela	sp1	T	N	<1	L	R
48	Meliaceae	Cedrela	sp1 sp2	T	N	<1	L	R
49	Meliaceae	aff. <i>Melia</i>	sp.	T	N	<1	L	R
50	Meliaceae	Trichilia	sp1	T	N	2.6	M	R
51	Meliaceae	Trichilia	sp1 sp2	T	N	<1	L	R
52	Moraceae	Unknown	sp.	n.a.	n.a.	<1	L	R

Continued on the next page

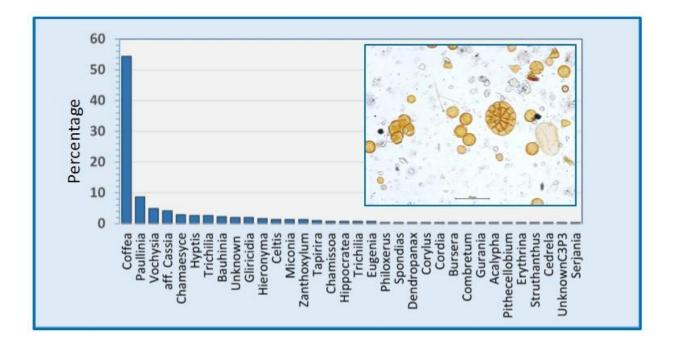
808

No.	Family	Genera	Species	Habit <sup>1</sup>	Resource <sup>2</sup>	%	PFC <sup>3</sup>	R<3% <sup>4</sup>	
53	Myrtaceae	Eugenia	sp.	S	N	<1	L	R	
54	Myrtaceae	Syzygium	sp.	S	Ν	<1	L	R	
55	Nyctaginaceae	Mirabilis	jalapa	Н	n.a.	<1	L	R	
56	Passifloraceae	Passiflora	sp.	L	N/P	<1	L	R	
57	aff. Phyllanthaceae	Hieronyma	sp.	Т	Ν	1.6	М	R	
58	Rubiaceae	Unknown	sp.	n.a.	n.a.	<1	L	R	
59	Rubiaceae	Coffea	arabica	S	Ν	54.3	D	D	
60	Rutaceae	Zanthoxylum	sp.	T/S	Р	1.3	М	R	
61	aff. Salicaceae	Casearia	guianensis	Т	Ν	<1	L	R	
62	Sapindaceae	Cupania	sp.	Т	Ν	<1	L	R	
63	Sapindaceae	Paullinia	sp.	L	Ν	8.7	S	S	
64	Sapindaceae	Serjania	sp.	L	Ν	<1	L	R	
65	Urticaceae	Cecropia	sp.	Т	Р	<1	L	R	
66	Urticaceae	Pilea	sp.	Н	Р	<1	L	R	
67	Ulmaceae	Ulmus	sp.	Т	Р	<1	L	R	
68	Unknown	Reticulate	sp.	n.a.	n.a.	<1	L	R	
69	Vochysiaceae	Vochysia	sp.	Т	Ν	4.8	S	S	
Mon	ocotyledoneae								
70	Arecaceae	Ammandra	decasperma	Т	Р	<1	L	R	
71	Arecaceae	Elaeis	aff. <i>oleifera</i>	Т	N/P	<1	L	R	
72	Arecaceae	Iriartea	sp.	Т	Р	<1	L	R	
73	Arecaceae	Phyetelphas	sp.	Т	Р	<1	L	R	
74	Arecaceae	Scheelea	zonensis	Т	Р	<1	L	R	
75	Arecaceae	Socratea	durissima	Т	Р	<1	L	R	
76	Commelinaceae	Commelina	sp.	Н	N/P	<1	L	R	
77	Poaceae	Unknown	sp1	Н	Р	<1	L	R	
78	Poaceae	Unknown	sp2	Н	Р	<1	L	R	
Gym	nospermae								
79	Pinaceae	Pinus	sp.	Т	Р	<1	L	R	
Related Organisms									
80	Lycopodiaceae	Lycopodium	marker	n.a.	n.a.	1.0	М	R	
81	Polypodiaceae	aff. Adiantum	sp.	n.a.	n.a.	<1	L	R	
82	Polypodiaceae	Polypodium	sp.	n.a.	n.a.	<1	L	R	
83	Fungal	Tetraploa	Form 1	n.a.	n.a.	<1	L	R	
84	Fungal	Tetraploa	Form 2	n.a.	n.a.	<1	L	R	
85	Fungal	Unknown	sp1	n.a.	n.a.	<1	L	R	
86	Fungal	Unknown	sp2	n.a.	n.a.	<1	L	R	
87	Acari	Unknown	sp1	n.a.	n.a.	<1	L	R	
88	Acari	Unknown	sp2	n.a.	n.a.	<1	L	R	

<sup>1</sup>Habit H herb, H/T herb/tree, L liana or vine, S shrub, S/T shrub/tree, T tree, n.a. not assigned; <sup>2</sup>Resource N nectar, N/P nectar and pollen, P pollen, n.a. not available; <sup>3</sup>Pollen Frequency Classes D dominant (>45%), A accessory (>16–44%), S secondary (>3–15%), M minor (1–3%), and L low (<1%). The lowest relative frequency class of Louveaux et al. (1978) [8] was classified into two frequencies minor M (1–3%) and low L<1%, besides the <sup>4</sup>R rare (<3%) included in the last column [8].

Seventy-nine pollen types were recognized in the pollen spectrum, 95% of them <3% frequency, representing 37 families and 67 genera of flowering plants. 15 of them (19%) were herbs, four (5%) herb/tree, nine (11%) lianas/vines, four (5%) shrubs, 40 (51%) trees, one (1%) shrub/tree and six of them (8%) had not assigned habit. According to the offered resource, 27 were nectariferous species (34%), 17 nectar-polleniferous (22%), 25 polleniferous (32%) and 10 of them not assigned resource (13%).

The main frequencies (dominant and accessory), intermediate (secondary) and some lowest frequencies (rare) for taxa in the pollen spectrum of *T. angustula* honey were presented in the histogram of Figure 2 measured as percentages. In this image, pollen grains from Figures 6, 8, 11, 12, 14 of diverse size and shape are visible. The largest ochre polyad of *Inga* sp. (34) Fabaceae-Mimosoideae, the gray monocolpate *Scheelea zonensis* (74) Arecaceae, smaller tetrads of *Hippocratea volubilis* (24) Celastraceae, monads of *Coffea Arabica* (59) Rubiaceae and the triangular *Paullinia* sp. (63) Sapindaceae.



**Figure 2.** Pollen spectrum (200X) and percentages of pollen taxa reported for the of *Tetragonisca angustula* (Latreille, 1811) honey from Alajuela, Costa Rica.

In the following Figures 3 to 15 microphotographs of the 88 taxa from Table 1 were visualized. The 69 pollen grains of Eudocotyledoneae (1–69), the nine pollen grains of Monocotyledonae (70–78), one Gymnospermae *Pinus* sp. (79) and the nine related organisms (80–88) including the *Lycopodium* marker, some fungi, acari and unknown morphologies.

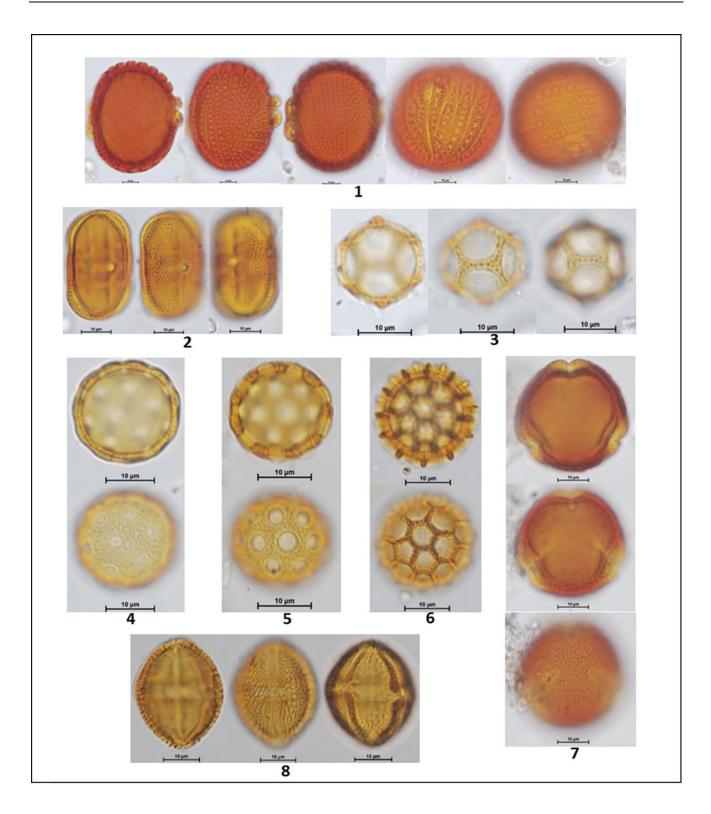
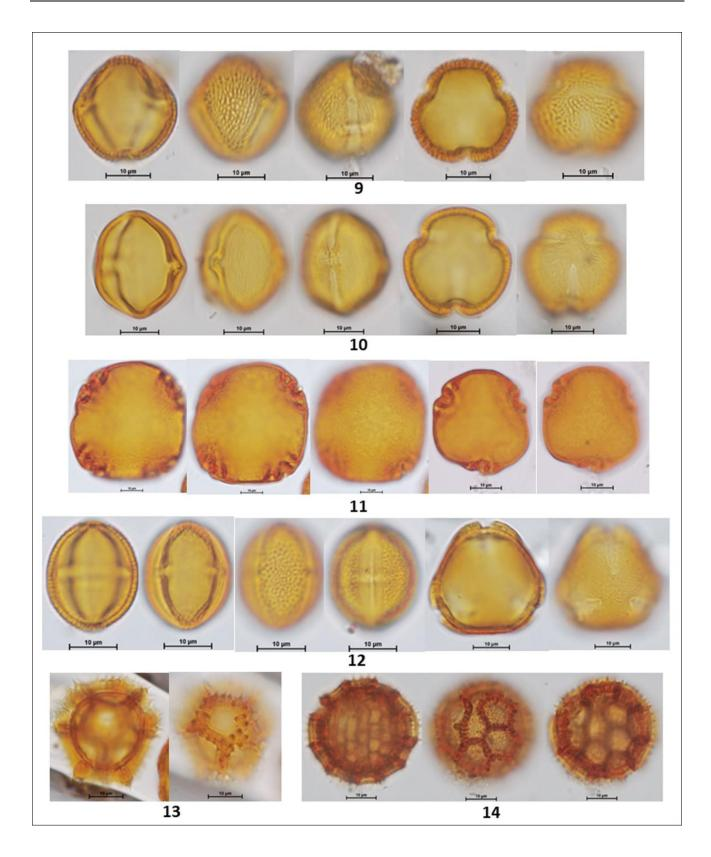
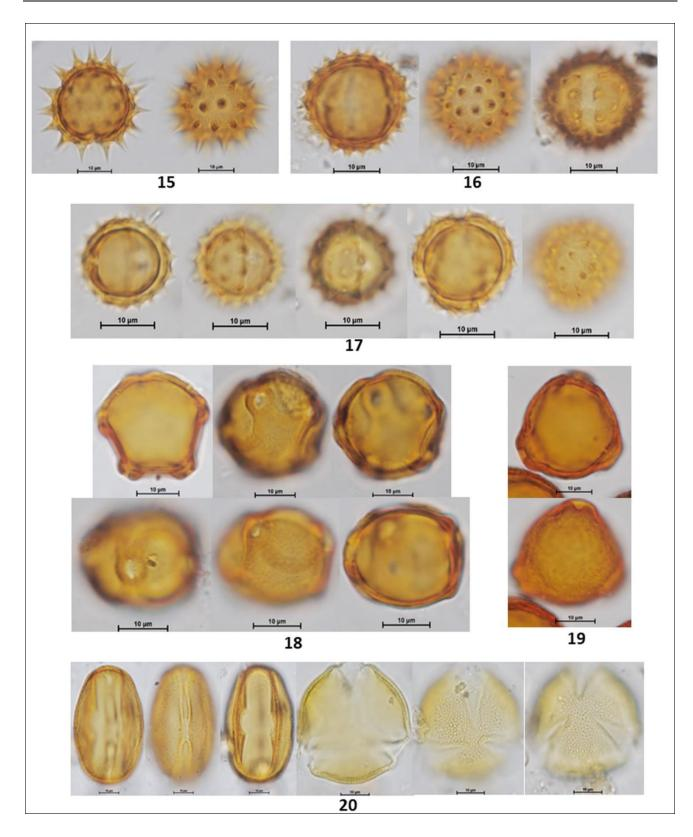


Figure 3. Botanical species 1 to 8 recognized in the honey sample from *Tetragonisca* angustula (Latreille, 1811): EUDICOTYLEDONEAE. Acanthaceae: Bravaisia integerrima (1); Justicia sp. (2). Amaranthaceae: Alternanthera aff. ramossisima (3); Amaranthus sp. (4); Chamissoa sp. (5); Philoxerus sp. (6). Anacardiaceae: Anacardium aff. excelsum (7); Astronium aff. graveolens (8) (Brightfield 1000X/Pictures not in scale).



**Figure 4.** Botanical species 9 to 14 recognized in the honey sample from *Tetragonisca* angustula (Latreille, 1811): Anacardiaceae: *Spondias* sp. (9); *Tapirira* sp. (10). Apocynaceae: *Prestonia* sp. (11). Araliaceae: *Dendropanax* sp. (12). Asteraceae: *Hypochaeris* sp. (13); *Vernonia* sp. (14) (Brightfield 1000X/Pictures not in scale).



**Figure 5.** Botanical species 15 to 20 recognized in the honey sample from *Tetragonisca angustula* (Latreille, 1811): Asteraceae: Unknown sp1 (15); Unknown sp2 (16); Unknown sp3 (17). Betulaceae: *Alnus* sp. (18); *Corylus* sp. (19). Bignoniaceae: aff. *Tabebuia* sp. (20) (Brightfield 1000X/Pictures not in scale).


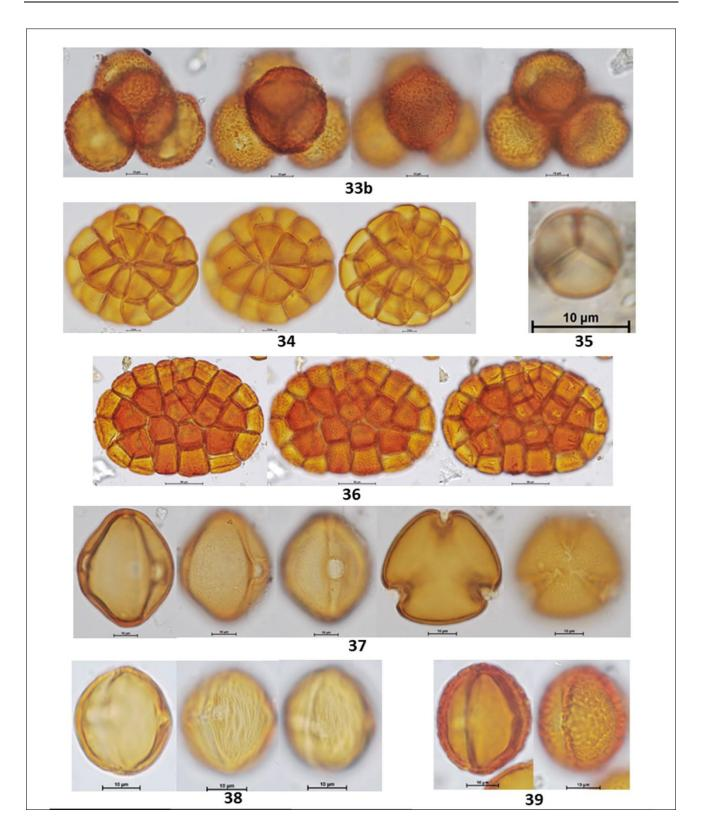


Figure 6. Botanical species 21 to 26 recognized in the honey sample from *Tetragonisca* angustula (Latreille, 1811): Boraginaceae: *Cordia* aff. alliodora (21). Burseraceae: *Bursera simaruba* (22). Cannabaceae: *Celtis* sp. (23). Celastraceae: *Hippocratea volubilis* (24). Combretaceae: *Combretum* sp. (25). Cucurbitaceae: *Gurania* sp. -tetrads- (26a) (Brightfield 1000X/Pictures not in scale).



**Figure 7.** Botanical species 26 to 33 recognized in the honey sample from *Tetragonisca* angustula (Latreille, 1811): Cucurbitacae: *Gurania* sp. -monads- (26b); *Sycios* sp. (27). Euphorbiaceae: *Acalypha* sp. (28); *Chamaesyce* sp. (29); *Croton* sp. (30); *Euphorbia* sp1 (31); *Euphorbia* sp2 (32). Fabaceae-Caesalpinioideae: *Cassia* sp. -monads- (33a) (Brightfield 1000X/Pictures not in scale).



**Figure 8.** Botanical species 33 to 39 recognized in the honey sample from *Tetragonisca* angustula (Latreille, 1811): Fabaceae-Caesalpinioideae: *Cassia* sp. –tetrads- (33b); Inga sp. (34); Mimosa sp. (35); Pithecellobium sp. (36). Fabaceae-Cercidoideae: Bauhinia guianensis (37); Bauhinia aff. divaricata (38). Fabaceae-Papilionoideae: Desmodium sp. (39) (Brightfield 1000X/36 = 400X/Pictures not in scale).

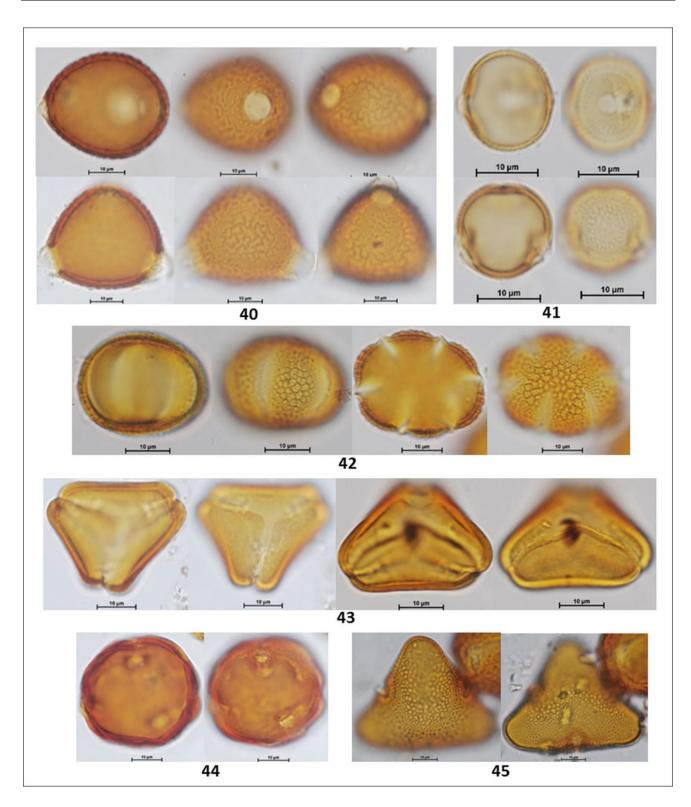
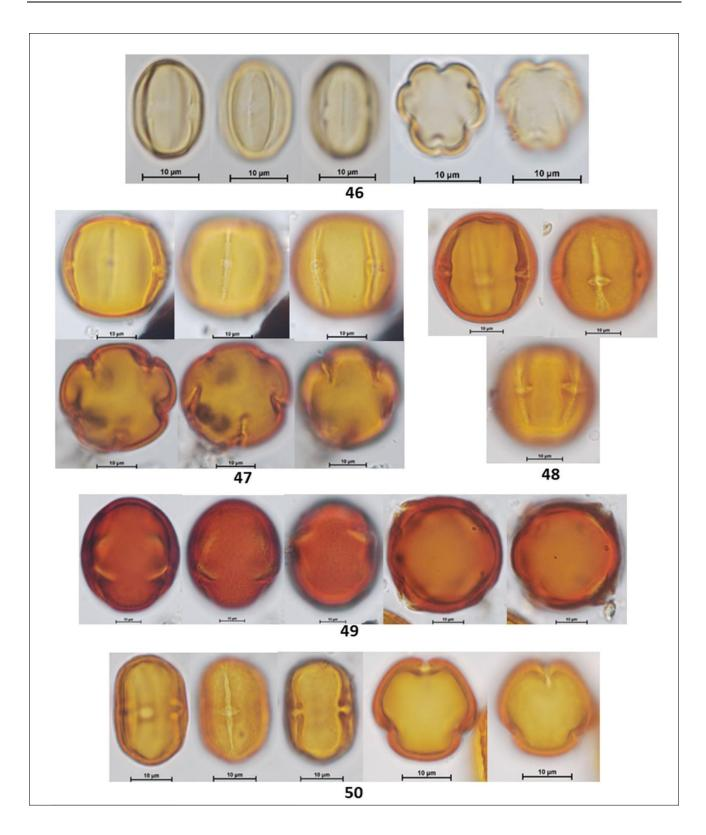
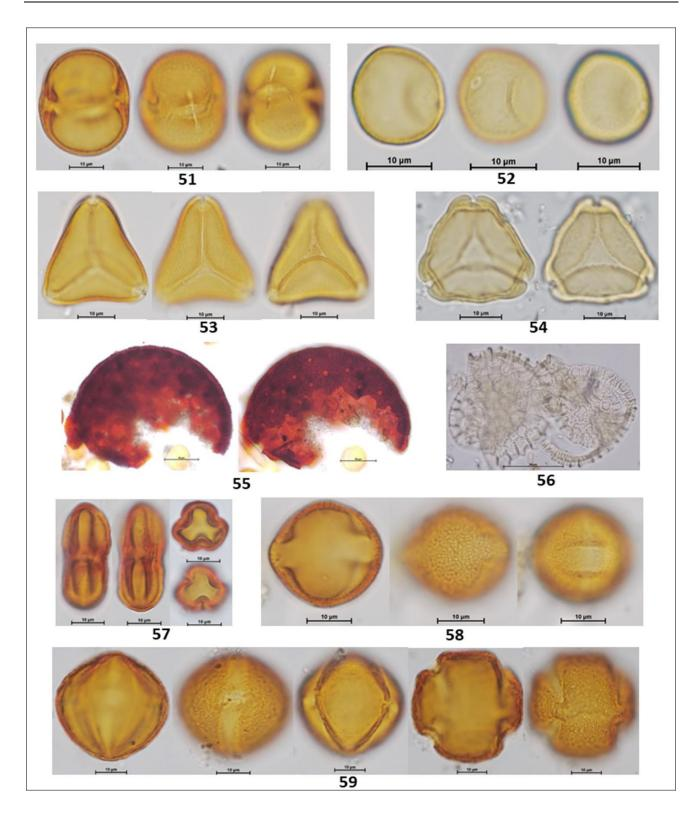


Figure 9. Botanical species 40 to 45 recognized in the honey sample from *Tetragonisca* angustula (Latreille, 1811): Fabaceae-Papilionoideae: *Erythrina* sp. (40); *Gliricidia* sp. (41). Lamiaceae: *Hyptis* sp. (42). Loranthaceae: *Struthanthus* sp. (43). Malpighiaceae: *Tetrapteris* sp. (44). Malvaceae-Bombacoideae: *Bombacopsis* sp. (45) (Brightfield 1000X/Pictures not in scale).



**Figure 10.** Botanical species 46 to 50 recognized in the honey sample from *Tetragonisca angustula* (Latreille, 1811): Melastomataceae: *Miconia* sp. (46). Meliaceae: *Cedrela* sp1 (47); *Cedrela* sp2 (48); aff. *Melia* sp. (49); *Trichilia* sp1 (50) (Brightfield 1000X / Pictures not in scale).



**Figure11.** Botanical species 51 to 59 recognized in the honey sample from *Tetragonisca angustula* (Latreille, 1811): Meliaceae: *Trichilia* sp2 (51). Moraceae: Unknown (52). Myrtaceae: *Miconia* sp. (53); *Syzygium* sp (54). Nyctaginaceae: *Mirabilis jalapa* (55). Passifloraceae: *Passiflora* sp. (56). Phyllanthaceae: *Hieronyma* sp (57). Rubiaceae: Unknown (58); *Coffea arabica* (59) (Brightfield 1000X/55 = 400X/56 = 600X Pictures not in scale).

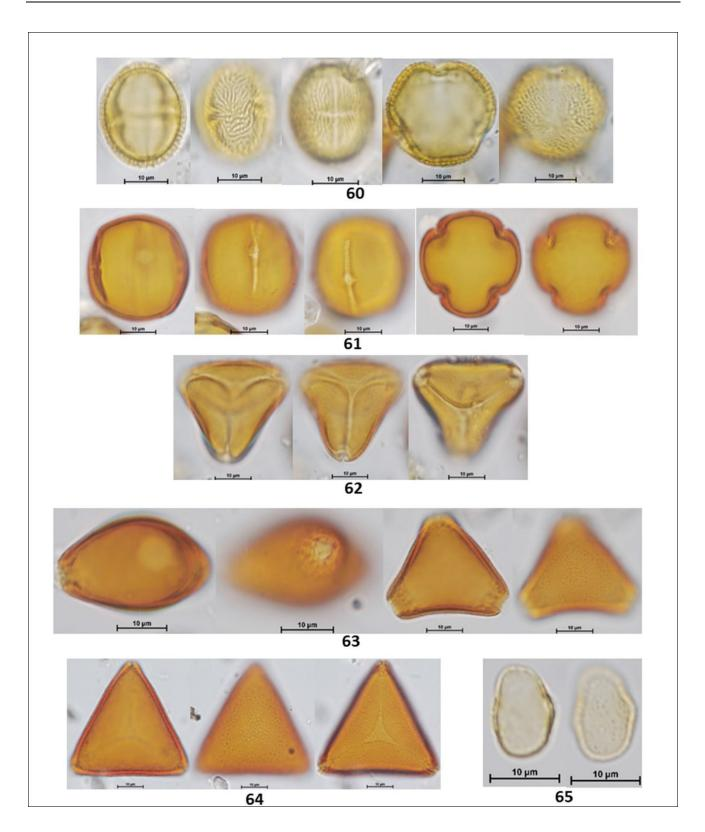
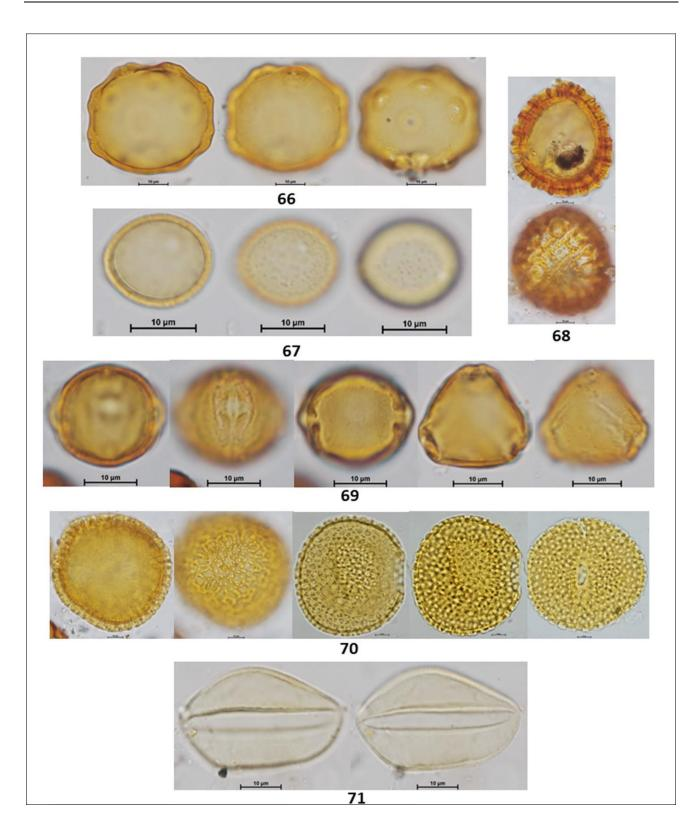
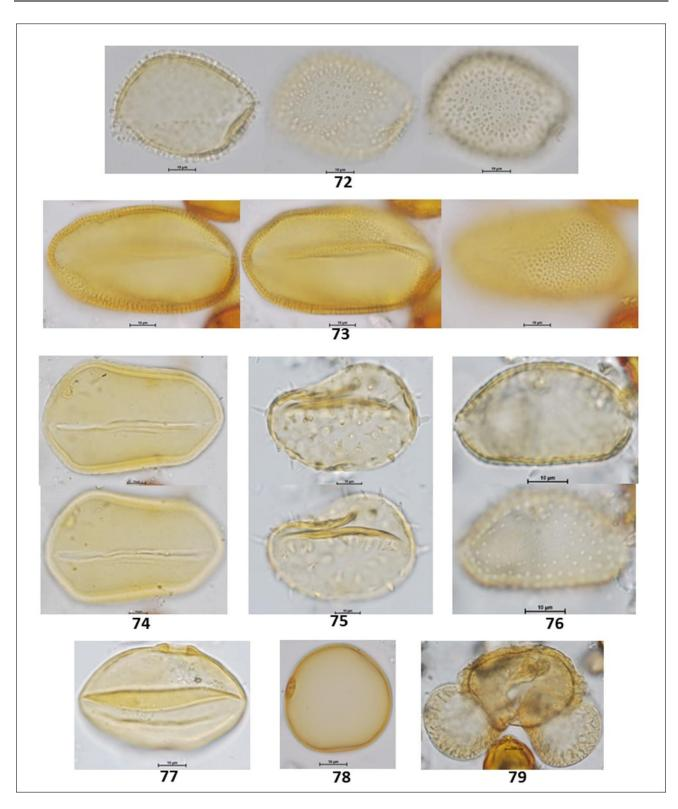


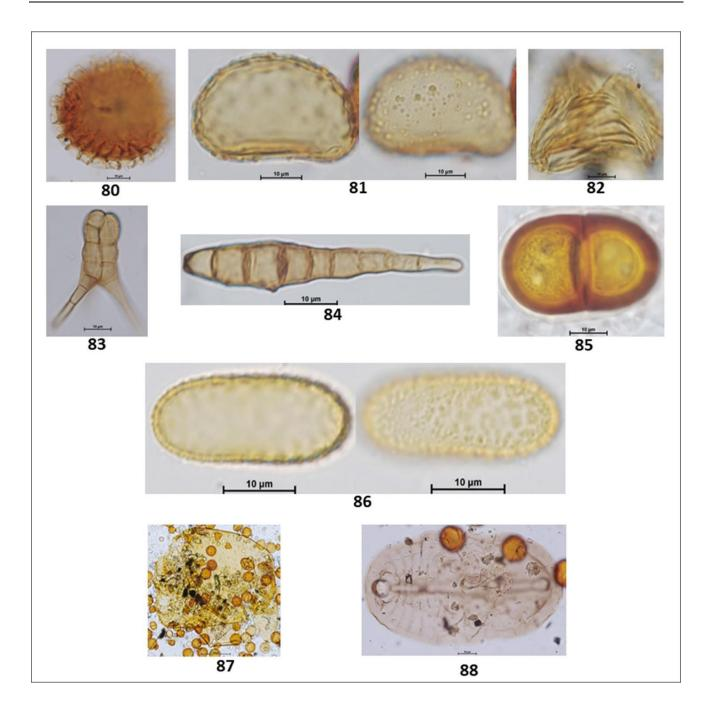
Figure 12. Botanical species 60 to 65 recognized in the honey sample from *Tetragonisca* angustula (Latreille, 1811): Rutaceae: *Zantoxyllum* sp. (60). aff. Salicaceae: *Casearia* guianensis (61). Sapindaceae: *Cupania* sp. (62); *Paullinia* sp. (63); *Serjania* sp. (64). Urticaceae: *Cecropia* sp. (65) (Brightfield 1000X/Pictures not in scale).



**Figure 13.** Botanical species 66 to 71 recognized in the honey sample from *Tetragonisca* angustula (Latreille, 1811): Ulmaceae: Ulmus sp. (66). Urticaceae: Pilea sp. (67). Unknowns: Inaperturate-Reticulate (68). Vochysiaceae: Vochysia sp. (69). MONOCOTYLEDONEAE. Arecaceae: Ammandra decasperma (70); Elaeis aff. oleifera (71) (Brightfield 1000X/Pictures not in scale).



**Figure 14.** Botanical species 72 to 79 recognized in the honey sample from *Tetragonisca* angustula (Latreille, 1811): Arecaceae: *Iriartea* sp. (72); *Phytelephas* sp. (73); *Scheelea* zonensis (74); *Socratea durissima* (75). Commelinaceae: *Commelina* sp. (76). Poaceae: Unknown sp1 (77); Unknown sp2 (78). GYMNOSPERMAE. Pinaceae: *Pinus* sp. (79) (Brightfield 1000X / Pictures not in scale).



**Figure 15.** Taxa related in the honey sample from *Tetragonisca angustula* (Latreille, 1811): PTERIDOPHYTA. Lycopodiaceae: *Lycopodium cernuum* (marker) (80). Polypodiaceae: aff. *Adiantum* sp. (81); *Polypodium* sp. (82). Fungi: *Tetraploa* sp. -form 1- (83); -form 2- (84); Unknown sp1 (85); Unknown sp2 (86). Acari: Unknown sp1 (87); Unknown sp2 (88) (Brightfield 1000X/87 = 200X/88 = 400X/Pictures not in scale).

The biodiversity of pollen morphologies was visualized with the majority (92.5%) of single grains (monads) and 7.5% of composed grains (tetrads and polyads). The Cucurbitaceae *Gurania* sp. (26) and the Fabaceae-Caesalpinioideae: *Cassia* sp. (33) had both monads and tetrads. Other composed grains were very conspicuous in the pollen assemblage. For example, see the inserted picture in Figure 2: *Hippocratea volubilis* (24) (Celastraceae); *Inga* sp. (34), *Mimosa* sp. (35) and *Pithecellobium* sp. (36)

(Fabaceae-Caesalpinioideae). Pollen characteristics (v.gr. shapes, outlines, apertures, sculptural elements, etc.) and definitions were used and adapted [17,18,20]. Variations in aperture types of pollen grains showed 47% colporate taxa (3, 4, 5-colporate and syncolporate classes), 28% porate taxa (1, 2, 3 4, 5-porate, periporate and extraporate classes), 18% colpate (monocolpate, stephanocolpate -3, 6, 12 colpi-, heterocolpate classes), 4% fenestrate and 4% inaperturate. Only one anemophilous taxon (contaminant) *Pinus* sp., had vesiculate pollen. Size was another distinctive feature of pollen grains. *Mirabilis jalapa* (Nyctaginaceae) exhibited the largest measure ca. 245  $\mu$ m and the polyad of *Pithecellobium* sp. 225  $\mu$ m, against *Mimosa* sp. (35) (Fabaceae-Caesalpinioideae) with 9  $\mu$ m. However, most of the taxa reported ranged from 18 to 40  $\mu$ m. Since pictures in Figures 3 to 15 were not in scale, the differences in size of pollen grains were poorly appreciated. However, each caption had its own scale. A proportion of 30% reticulate or psilate surfaces was observed on the taxa identified. 13% corresponded to echinate and similar proportion to scabrate 14% was distributed between striate, verrucate, clavate, baculate and rugulate sculptures.

Palynological descriptions were made for the dominant pollen *Coffea arabica* >45% and the three secondary taxa >3-15% of the pollen spectrum of *Tetragonisca angustula* honey in Table 1.

*Coffea arabica* L. (Rubiaceae) is a nectariferous/polleniferous shrub, see its tetralobate pollen in polar view Figure 11 (59). Grains monad, dimorphic, tricolporate and 4–5 colporate, sometimes exhibiting extra colpus, resembling pericolpate condition. When tri and tetracolporate condition they shape isopolar, radially symmetric; apertures conspicuous, colpus as long as grain, pores circular to slightly lalongate 3  $\mu$ m diameter, exine fine 1.5–2.5 exine 2  $\mu$ m thick, semitectate, sexine reticulate, homobrochate, sometimes resembling rugulate condition, amb circular, grains oblate-spheroidal 39 x 37. When tetra and penta aperturate condition, grains ambitus square with free colpus at poles resembling pericolpate condition, 40  $\mu$ m in size.

*Cassia* sp. L. (Fabaceae-Caesalpinioideae) is a nectariferous/polleniferous tree, see its pollen in Figures 7, 8 (33). Grains isolated -monads- and tetrads. Isolate pollen grains are isopolar monads, radially symmetric, tricolporate; colpus long, contours not well defined, pores endexinic, circular ca. 10  $\mu$ m diameter; exine semitectate 3  $\mu$ m thick, sexine scabrate to micro-baculate, grouping in small patches resembling areolate-like condition almost as verrucae; ambitus circular; grains spheroidal 42  $\mu$ m in size. Pollen grains of *Cassia* sp. may stick together forming a tetrahedral tetrad, measuring 72  $\mu$ m as the largest diameter.

*Paullinia* sp. L (Sapindaceae) ia a nectariferous liana, see its triangular shaped pollen in polar view Figure 12 (63). Grains monad, shape isopolar, radially symmetric, triporate, apertures conspicuous, pores circular 3.0  $\mu$ m diameter, slightly protruding; exine 2  $\mu$ m thick, tectate, sexine reticulate, homobrochate; amb angular, grains oblate, 20 x 32  $\mu$ m.

Vochysia sp. Aubl. (Vochysiaceae) is a nectariferous tree, see its subangular pollen in Figure 13 (69).

Monad, isopolar, radiosymmetric, tricolporate, colpi long, thin having margo ca. 4  $\mu$ m thick, pores slightly protruding, club type, a lalongate 4 x 8  $\mu$ m endoaperture, exine 1.5  $\mu$ m thick, tectate, sexine psilate to slightly foveolate; angular perimeter of a pollen grain in polar view, amb angular, grains suboblate 21 x 25  $\mu$ m.

Plant taxa identified in the pollen spectrum of *T. angustula* honey were explored in Table 1 for the floral resources they represented. From 79 taxa, 27 of them were nectariferous (34%) because they offer nectar, 25 were polleniferous (32%) because they offer pollen, 17 offer both nectar and pollen (22%) and the nutritional source they offer to bees was unknown in 10 (13%) of the taxa.

## 4. Discussion

#### 4.1. Significance of relative frequencies of pollen taxa in the T. angustula honey

Bees forage available resources. They are generalist if using all of them, or specialize on certain plant species for diverse reasons. For example, the sympatric Australian *Tetragonula carbonaria* and the smaller *Austroplebeia australis* share same resources but use them differently [21], this is a trait that may have a phylogeographic origin to reduce or to avoid competition of resource exploitation between these two species. Generalist *T. carbonaria* visited a wide offer of blooming plants, while the *A. australis* specialized on plants with nectars of higher sugar concentrations.

Pollen frequencies below 3% have low contribution for nutrition of the bee colony. They are possibly indicating contamination, admixture with other meliponaries of unknown origin or extraction, and further processing. This was not the case here. Therefore, the 74 taxa observed with pollen frequencies <3% in the slide represent the 94.8% of presence of the plants in the habitat at flight range from the *Tetragonisca angustula* hive. For example, the *Ammandra decasperma* Arecaceae, strongly was probably reported for the first time in Costa Rica. There is no difference on nutritional implications between a rare pollen <1% and a minor pollen (1-3%). However, only four of the 79 plant taxa reported here, exhibited frequencies greater than 3% representing 72% of total pollen counts: *Coffea arabica* (54.3%), *Paullinia* sp. (8.7%), *Vochysia* sp. (4.8%) and *Cassia* sp. (4.2%).

#### 4.2. Ecological implications of the pollen assemblage of T. angustula honey

This small stingless bee has lower flight range than larger bees like *Melipona* spp. Therefore, it is important to have nectariferous and polleniferous flora surrounding *Tetragonisca angustula* meliponaries. This pollen assemblage indicated the presence of lowland tropical forest elements, probably small relicts of secondary forest surrounding open and cultivated areas where coffee pollen dominated in the honey pollen spectrum. Palynological techniques are fundamental to understand the ecology of the bee-plant relationships.

From the 88 palynological morphotypes detected in Figures 3 to 15, 79 were pollen grains and nine were spores, fungi and acari. The latter were low < 1% counts of 300 pollen grains and included the *Lycopodium* marker used in the acetolysis method. For this reason, the total count was 87 taxa.

Looking at the floral resources offered to bees by the plants of Table 1, either nectar, pollen or both, taxa offering only pollen were considered contaminants of honey because they did not provide nectar for honey formation. A high 32 % of polleniferous plants were present in this honey. The origin of that contamination is not immediate. Possibly attributed to the *T. angustula* foraging or inside the nest behavior. The low presence of anemophilous elements like *Alnus* sp., *Corylus* sp., *Pinus* sp. and *Ulmus* sp. showed the transitional lowland tropical floras with those from temperate latitudes.

The ecological roles of meliponine bees in tropical environments are multifactorial, considering diverse variables during foraging trips such as sheer number, morphological diversity, diversity in foraging strategies, generalist foraging habits (polylecty) and flower constancy [6]. An updated review on stingless bee ecology for 'tropical forest residents since the upper Cretaceous' [23]. The urban *T. angustula* singularly abundant in human environments [24] and a plethora of ethnic names [25] with the most peculiar cavity-nesting sites [26] is perhaps evolving since dinosaur scenarios. This docile tiny bee has an ecology of success in a distribution from Mexico to Northern Argentina, possibly of a

T. angustula species complex to be deciphered (MS Engel, personal communication).

All the pollen morphological features were corroborating the richness in plant diversity visited by this small bee *T. angustula*, where the main assemblage corresponded to primary forest with scarce intervention. See few images illustrating the premontane tropical rainforest biome in Alajuela, Costa Rica in Figure 16. This vegetation included Café *Coffea arabica*, Botón de oro *Tithonia diversifolia*, Guarumo *Cecropia peltata*, Mango *Mangifera indica*. Despite the generalist habit of *T. angustula*, the presence of coffee cultivations surrounding this native forest provided the main temporary nectar source and caused and opportunistic foraging behaviour, as evidenced in the unifloral *Coffea arabica* pollen spectrum. Lists of bee flora like the Meso American melliferous native trees [27] so useful for meliponiculturists, were used to prepare a floral calendar with blooming seasons in Costa Rica [14].



Figure 16. Vegetation of the premontane tropical rainforest in Alajuela, the nectar source of honey.

Richness of *T. angustula* honey from a Colombian Andean premontane forest was high in the wet season with preference for Asteraceae herbs, trees and shrub species of Melastomataceae, Sapindaceae and Peraceae families [28]. Their vegetation consisted on secondary forests, sugar cane, banana and livestock grasslands agro systems. Floral selection varied according to seasonal availability for the Colombian maximum 40 species *T. angustula* pollen spectrum of honey in contrast to the 79 species for Costa Rica. In a coffee focal crop from Puerto Rico, high nectar sugar concentrations and high temperatures caused short floral visits (<15s) and increased numbers of bees in blooming coffee caused longer floral visits (16–180 seconds) [29]. Rising caffeine content of nectar was a driver for longer visits on *C. arabica* flowers and lesser on *C. canephora* flowers, whereas floral availability surrounding the coffee plantations and the type of plantation did not predict bee visits as pollinators in coffee cultivars from Puerto Rico. Prado et al. [29] also observed that bees carried pollen loads of *Coffea* sp., either *C. arabica* or *C. canephora*.

# 4.3. Nutritional implications of the pollen spectrum of T. angustula honey

Proximate analysis and phytochemicals of nectar are related to the botanical origin, and therefore they affect the chemical composition of honey regulated by honey standards [30] and broader components analyzed for nutritional and medicinal properties. Expectations of having distinctive chemical components in a coffee honey are valid, as for the unifloral European honeys [31]. However, the physicochemical properties did not characterize unifloral honeys according to their pollen spectra in the Brazilian study comparing *Apis mellifera* and *Tetragonisca angustula* honey [13]. Frequent

*Paullinia* sp. and less frequent *Bombax* sp. and *Gouania* sp. characterized the pollen spectra of honey from the Peruvian Amazon with bioactive compounds of the nectar for their attributed medicinal properties [32].

In the Costa Rican pollen spectrum of *T. angustula* honey (See Table 1), the dominance of Coffea arabica pollen (54.3%) conferred the coffee unifloral attribute. Therefore, an important contribution to the chemical quality and bioactive properties of this T. angustula honey will derive from coffee nectar. Paullinia sp. (8.7%), Vochysia sp. (4.8%) and Cassia sp. (4.2%) were secondary pollen. There are 51 Paullinia spp. Sapindaceae liana species in Costa Rica [33]. From the Vochysiaceae family, Vochysia guatemalensis and Vochysia hondurensis are fast growing species and Vochysia ferruginea a slow growing species used in Costa Rican reforestation programs [34]. Carao Cassia grandis Fabaceae-Caesalpinioideae is an important resource of extrafloral nectar produced by extrafloral nectaries (EFNs) like Cassia fasciculate [35, 36], it means lower counts of pollen in the spectrum representing higher nectar origin of these taxa. Nectar is the principal bee resource of Carao, which is known for the Holy Week harvest of an Apis mellifera dark honey with strong odor, aroma and flavor [37,38]. Floral nectar attracts bees for pollination, but not extrafloral nectar (EFN) which attracts predatory insects for plant protection. However, bees also use EFN to make honey. Cassia, Chamaecrista and Senna have EFN with similar EFN secretory morphologies [39] of specialized plant glands or secretory trichomes and vascularized parenchyma [40]. Honey from extrafloral nectaries have less pollen than floral honey because the resource is not collected as a reward for the pollination service. They have been studied less. Rubber Hevea brasiliensis Euphorbiaceae honey is made with EFN and is popular in India, Indonesia and Guatemala. The EFN botanical origin of rubber honey was identified by its principal pollen as [41]. It was compared with floral honey from Kerala, India. The phytochemicals were similar, but rubber honey was less antioxidant [42]. Rubber honey produced by A. mellifera, A. dorsata and T. itama from Indonesia also had similar phytochemicals [43] The A. *mellifera* honey was darker than A. dorsata and T. itama. Water content was higher in T. itama and A. dorsata honey than A. mellifera. The free acidity of A. dorsata honey duplicated that of A. mellifera, but T. itama honey was the highest.

Trigonelline is a bitter alkaloid in coffee, it was used as a marker of coffee honey. The trigonelline content was 2 to 2.5 times in *Apis mellifera* coffee honey compared to lemon and orange honey [44]. In a Brazilian study, *Apis mellifera* pollen frequencies of coffee honeys were 75–78%, ascorbic acid 295 mg/kg, total flavonoids 3.5 mg QE/kg, caffeine in nectar 1.6 mg/kg and in honey 12 mg/kg [45]. *Coffea arabica* pollen frequencies of 54.4 to 94.2% in Ethiopian coffee honey were positively correlated with caffeine contents  $96 \pm 20$  mg/kg and  $14 \pm 2$  invertase number [46]. This bitter honey moisture content was 17%, HMF 0.4 mg/kg and sugars were 36% fructose, 31% glucose, 1% sucrose, 0.1% turanose and 1% maltose. The content of trigonelline and caffeine in *Apis mellifera* coffee *Coffea robusta* honey samples from Vietnam ranged from 0.3–2.4 mg/kg and 9.0–38.0 mg/kg [47]. This was a brief coffee honey profiling.

## 5. Conclusions and future developments

The pollen spectrum of this *Tetragonisca angustula* unifloral coffee honey was characterized by *Coffea arabica* (54.3%) with the frequencies of 79 identified pollen types, representing 37 families and 67 genera of flowering plants. These visited plants were mostly trees (51%) and herbs (19%). A surprisingly high 32% of the taxa in the pollen spectrum of this honey was from polleniferous flora,

leaving more questions than answers on *T. angustula* behavior for such a biodiverse honey with 79 taxa, 75 < 3% and 25 of them are pollen fingerprints not conducing to nectariferous sources for honey making stingless bees, but polleniferous plants. Moreover, lower pollen frequencies are of less interest in food science -54.3% pollen explained the coffee nectar origin.

An expanded pot-honey sampling is recommended in the coffee lands of Costa Rica agro-systems with *Tetragonisca angustula* meliponiculture. Different harvest seasons related with *Coffea arabica* blooming would optimize timing for this unifloral honey production. It may deserve a protected designation of origin (PDO) for unifloral honeys with >45% *Coffea arabica* frequencies in their pollen spectra, besides the entomological origin of *Tetragonisca angustula*. The guaranteed traditional specialty (GTS) protecting the artisanal production method would be an optional name suggested by the quality policy of the European Union (EU), applicable here for making the most of this unique honey to producers and consumers. More studies are needed to characterize and to investigate biofunctional benefits of unifloral coffee pot-honey produced by the stingless bee *Tetragonisca angustula* as informed before for Colombia [12], and here reported for Costa Rica. Accompanying pollen taxa will also have a role in the chemical composition, sensory characterization and bioactive properties derived by the corresponding assemblages of nectar composition.

## Acknowledgments

Authors would like to thank MSc. Eduardo Herrera Gonzalez for collecting the pot-honey sample, *T. angustula* stingless bee keepers of Mariola from Costa Rica to protect this traditional practice, and for their skills to harvest this honey with culinary, nutritional and medicinal uses. To the team effort for the intercontinental post-harvest experiment networking scientific expertise from Brazil, Costa Rica, Ecuador, Germany, Malaysia, Panama, Spain, Thailand, the United States of America and Venezuela. Dr. David W Roubik kindly transported the *T. angustula* honey from the location of production to the palynological laboratory. The editorial support received was outstanding. To Universidad de Los Andes, Mérida, Venezuela. To Universitá Politecnica delle Marche, Ancona, Italy.

### **Conflict of interest**

Authors declare no conflict of interest.

## References

- 1. Camargo JMF (2008) Biogeografia histórica dos Meliponini (Hymenoptera, Apidae, Apinae) da região Neotropical. In: Vit P (Ed.), *Abejas sin aguijón y valorización sensorial de su miel*, Merida, Venezuela: APIBA-DIGECEX, Universidad de Los Andes, 13–26.
- Roubik DW, Vergara C (2021) Geographical distribution of bees: A history and an update. In: FAO, IZSLT, Apimondia, CAAS (Eds.), *Good beekeeping practices for sustainable apiculture*, Rome, Italy: FAO, Animal Production and Health Guidelines No. 25, 11–13. Available from: https://www.fao.org/3/cb5353en/cb5353en.pdf.
- Michener CD, Grimaldi DA (1988) The oldest fossil bee: Apoid history, evolutionary stasis, and antiquity of social behavior. *Proc Nat Acad Sci* 85: 6424–6426. https://doi.org/10.1073/pnas.85.17.6424

- 4. Engel MS (2000) A new interpretation of the oldest fossil bee (Hymenoptera: Apidae). *Am Mus Novit* 3296: 1–11.
- Roubik DW (2018) 100 Species of meliponines (Apidae: Meliponini) in a parcel of Western Amazonian forest at Yasuní Biosphere Reserve, Ecuador. In: Vit P, Pedro SRM, Roubik DW (Eds.), *Pot-pollen in stingless bee melittology*, Cham, Switzerland: Springer, 189–206. https://doi.org/10.1007/978-3-319-61839-5\_14
- 6. Grüter C (2020) *Stingless bees. Their behaviour, ecology and evolution.* Series: Fascinating Life Sciences. Cham, Switzerland: Springer Nature, 385. https://doi.org/10.1007/978-3-030-60090-7
- 7. Roubik DW (1989) *Ecology and natural history of tropical bees*. New York, NY, USA: Cambridge University Press, 514. https://doi.org/10.1017/CBO9780511574641
- 8. Louveaux J, Maurizio A, Vorwohl G (1978) Methods of mellissopalynology. *Bee World* 59: 139–157. https://doi.org/10.1080/0005772X.1970.11097312
- Vit P, Chuttong B, Zawawi N, et al. (2022) A novel integrative methodology for research on pothoney variations during post-harvest. *Sociobiology* 69: e8251. https://doi.org/10.13102/sociobiology.v64i4.8251
- Iwama S, Melhem TS (1979) The pollen spectrum of the honey of *Tetragonisca angustula angustula* Latreille (Apidae, Meliponinae). *Apidologie* 10: 275–295. https://doi.org/10.1051/apido:19790305
- 11. Vit P (1997) Quality factors and approach to the putative anticataract properties of stingless bee (Apidae: Meliponinae) honey from Venezuela. PhD Thesis. Cardiff, United Kingdom: Cardiff University.
- Obregón D, Rodríguez-C A, Chamorro FJ, et al. (2013) Botanical origin of pot-honey from Tetragonisca angustula Latreille in Colombia. In: Vit P, Pedro SRM, Roubik (Eds.) Pot-honey. A legacy of stingless bees. New York: Springer, 337–346. https://doi.org/10.1007/978-1-4614-4960-7\_23
- Barth OM, Freitas AS, Sousa GL, et al. (2013) Pollen and physicochemical analysis of *Apis* and *Tetragonisca* (Apidae) honey. *Interciencia* 38: 280–285. Available from: https://www.interciencia.net/wp-content/uploads/2017/12/280-c-FREITAS-6.pdf.
- 14. Aguilar I, Gallardo-Flores (2023) Sustainable stingless bee keeping and conservation of bee-plant resources in Costa Rica. In: Vit P, Bankova V, Popova M, et al. (Eds.), *Stingless bee cerumen and propolis,* Cham, Switzerland: Springer Nature (in press).
- 15. Zamora G, Beukelman K, Berg B, et al. (2014) The antimicrobial activity and microbiological safety of stingless bee honeys from Costa Rica. *J Apic Res* 53: 503–513. https://doi.org/10.3896/IBRA.1.53.5.04
- 16. Zamora G (2017) An insight into the antibiofilm properties of Costa Rican stingless bee honeys. *J Wound Care* 26: 168–177. https://doi.org/10.12968/jowc.2017.26.4.168
- 17. Vit P (2005) Melissopalynology Venezuela. Mérida, Venezuela: APIBA-CDCHT, Universidad de Los Andes.
- 18. Punt W, Hoen PP, Blackmore, et al. (2007) Glossary of pollen and spore terminology. *Rev Palaeobot Palynol* 143: 1–81. https://doi.org/10.1016/j.revpalbo.2006.06.008
- 19. Moreno JE, Vergara D, Jaramillo C (2014) Las colecciones palinológicas del Instituto Smithsonian de Investigaciones Tropicales (STRI), Panamá. *Boletín de la Asociación Latinoamericana de Paleobotánica y Palinología* (ALPP) 14: 207–222.

- 20. Roubik DW, Moreno JE (1991) Pollen and spores of Barro Colorado Island. Monograph in Systematic Botany No. 36. St. Louis, Montana: Missouri Botanical Garden.
- 21. Tropicos.org (2022) Missouri Botanical Garden. Available from: https://www.tropicos.org.
- 22. Leonhardt SD, Heard TA, Wallace H (2014) Differences in the resource intake of two sympatric Australian stingless bee species. *Apidologie* 45: 514–527. https://doi.org/10.1007/s13592-013-0266-x
- 23. Roubik DW (2023) Stingless bee (Apidae: Apinae: Meliponini) ecology. *Annu Rev Entomol* 68: 231–56. https://doi.org/10.1146/annurev-ento-120120-103938
- Velez-Ruiz RI, Gonzalez VH, Engel MS (2013) Observations on the urban ecology of the Neotropical stingless bee *Tetragonisca angustula* (Hymenoptera: Apidae: Meliponini). J Melittology 15: 41647. https://journals.ku.edu/melittology/article/view/4528
- 25. Camargo JMF, Pedro SRM (2007) Meliponini Lepeletier 1836. In: Moure JS, Urban D, Melo GAR (Eds.), *Catalogue of bees (Hymenoptera, Apoidea) in the Neotropical Region*, Curitiba, Brasil: Sociedade Brasilera de Entomologia, 272–578.
- 26. Betta E, Vit P, Meccia G, et al. (2023) Volatile and sensory profile of cerumen, plant resin deposit, and propolis of a *Tetragonisca angustula* (Latreille, 1811) nest from Merida, Venezuela. In: Vit P, Bankova V, Popova M, et al. (Eds.), *Stingless bee cerumen and propolis*, Cham, Switzerland: Springer Nature (in press).
- 27. Arce GH, Sánchez LA, Slaa J, et al. (2001) Árboles melíferos nativos de Mesoamérica. Ed. Heredia, Costa Rica: Ed. Herbario Juvenal Valerio Rodríguez.
- Prado MA, Urrego LE, Durán LI, et al. (2021) Effect of climate seasonality and vegetation cover on floral resource selection by two stingless bee species. *Apidologie* 52: 974–989. https://doi.org/10.1007/s13592-021-00881-7
- 29. Prado SG, Collazo JA, Marand MH, et al. (2021) The influence of floral resources and microclimate on pollinator visitation in an agro-ecosystem. *Agric Ecosyst Environ* 307: 107196. https://doi.org/10.1016/j.agee.2020.107196
- CODEX STAN (1987) Standard for Honey. CXS 12-1981 Adopted in 1981. Revised in 1987, 2001. Amended in 2019. Codex Alimentarius. FAO. WHO. International Food Standards, 1–8 (1981) (World-wide standard) Rev. 1. Available from: https://www.fao.org/3/w0076e/w0076e30.htm Five languages https://www.fao.org/fao-who-codexalimentarius/sh.
- Persano-Oddo L, Piro R (2004) Main European unifloral honeys: Descriptive sheets. *Apidologie* 35: S38–S81. https://doi.org/10.1051/apido:2004049
- 32. Paredes R, Bryant VM (2020)Pollen analysis of honey samples from the Peruvian Amazon. *Palynology* 44: 344–354. https://doi.org/10.1080/01916122.2019.1604447
- 33. Flora de Costa Rica. Available from: https://floracostaricensis.myspecies.info/magnoliopsida/paullinia-alata.
- 34. Oficina Nacional Forestal (ONF) (2018) Reforestación. Available from: https://onfcr.org/reforestacion.
- 35. Lieux MH (1972) A melissopalynological study of 54 Louisiana (U.S.A.) honeys. *Rev Palaeobot Palynol* 13: 95–124. https://doi.org/10.1016/0034-6667(72)90039-5
- 36. Kelly CA (1986) Extrafloral nectaries: ants, herbivores and fecundity in *Cassia fasciculate*. *Oecologia* 69: 600–605. https://doi.org/10.1007/BF00410369

- 37. Árboles UGB (2021) *Cassia grandis*. Available from: https://ugbverde.blogspot.com/2021/11/cassia-grandis.html?m=1.
- 38. Promabos (n.d.) Programa de Manejo de Abejas y del Bosque. Árboles melíferos para reforestar. Union Europea, MAG, Universidad de El Salvador, Universiteit Utrecht. Available from: https://www.bio.uu.nl/promabos/arbolesmeliferos/pdf\_files/Carao.
- Melo Y, Córdula E, Machado SR, et al. (2010) Morfologia de nectários em Leguminosae senso lato em áreas de caatinga no Brasil. *Acta Bot Bras* 24: 1034–1045. https://doi.org/10.1590/S0102-33062010000400018
- Giuliani C, Lastrucci L, Cresti L, et al. (2019) The morphology and activity of the extrafloral nectaries in *Reynoutria* x *bohemica* (Polygonaceae). *Plant Biol* 21: 975–985. https://doi.org/10.1111/plb.13004
- Zavala-Olalde A, Colomo-González I, Matalí-Pérez N, et al. (2013) Characterization of four typical honeys from highly diverse tropical ecosystems. J Apic Res 52: 24–34. https://doi.org/10.3896/IBRA.1.52.2.05
- 42. Reshma MV, Shyma S, George TM, et al. (2016) Study on the physicochemical parameters, phenolic profile and antioxidant properties of Indian honey samples from extrafloral sources and multi floral sources. *Int Food Res J* 23: 2021–2028. Available from: http://www.ifrj.upm.edu.my/23%20(05)%202016/(25).pdf.
- 43. Adalina Y, Kusmiati E, Pudjiani M (2020) Phytochemical test and physical chemical properties of rubber honey from three types of bees (*Apis mellifera, Apis dorsata* and *Trigona Itama*). *IOP Conf Ser: Mater Sci Eng* 935: 012007. https://doi.org/10.1088/1757-899X/935/1/012007
- 44. Schievano E, Finotello C, Mammi S, et al. (2015). Preliminary characterization of monofloral *Coffea* spp. honey: Correlation between potential biomarkers and pollen content. *J Agric Food Chem* 63: 5858–5863. https://doi.org/10.1021/jf506359u
- 45. Kadri SM, Zaluski R, Pereira Lima GP, et al. (2016) Characterization of *Coffea arabica* monofloral honey from Espírito Santo, Brazil. *Food Chem* 203: 252–257. https://doi.org/10.1016/j.foodchem.2016.02.074
- 46. Debela H, Belay A (2021) Caffeine, invertase enzyme and triangle test sensory panel used to differentiate *Coffea arabica* and *Vernonia amygdalina* honey. *Food Control* 123: 107857. https://doi.org/10.1016/j.foodcont.2020.107857
- Trinh NTN, Tuan NN, Thanh TD, et al. (2022) Chemical composition analysis and antioxidant activity of *Coffea robusta* monofloral honeys from Vietnam. *Foods* 11: 388. https://doi.org/10.3390/foods11030388



© 2023 the Author(s), licensee AIMS Press. This is an open access article distributed under the terms of the Creative Commons Attribution License (http://creativecommons.org/licenses/by/4.0)