# Captain F.W. Hutton's Bryozoans of New Zealand

# Abigail M. Smith<sup>1</sup>, Mary E. Spencer Jones<sup>2</sup> and Dennis P. Gordon<sup>3</sup>

<sup>1</sup>Department of Marine Science, University of Otago, P.O. Box 56, Dunedin 9054, New Zealand

> <sup>2</sup>Natural History Museum, Cromwell Road, London SW7 5BD, United Kingdom

<sup>3</sup>National Institute of Water & Atmospheric Research, Private Bag 14901, Kilbirnie, Wellington, New Zealand

- 1. Captain F.W. Hutton
- 2. From New Zealand to London
- 3. Hutton's Bryozoans
- 4. Catalogue of Hutton's New Zealand bryozoans
- 5. Conclusions
- 6. Acknowledgements

References

# 1. Captain F.W. Hutton (1836–1905)

Frederick Wollaston Hutton (1836–1905; Figure 1A) was born on 16th November 1836 at Gate Burton, Lincolnshire, England, the second son of the Rev. Henry Frederick Hutton, rector of Spridlington, Lincolnshire and his wife Louisa (Mason 2014), and educated in Southwell, Nottinghamshire and the Naval Academy in Gosport, Hampshire. After serving briefly as a midshipman in the mercantile marine (1851), he studied applied science at King's College, London and later served in the Royal Welsh Fusiliers in the Crimean and Indian wars (1855–1859), though he kept up his interest in geology (Thomson 1885). By 1860, Captain Hutton was back in England and at Sandhurst Staff College and was elected a Fellow of the Geological Society of London. In 1862 he was promoted to Captain (by purchase) while serving with the regiment, the 23rd Foot.

On 4th February 1863 Frederick married Annie Gouger Montgomerie at Trinity Church, Paddington (the service was conducted by the Rev. H.W. Hutton—probably his uncle), and later in 1865 or 1866 (Thomson 1885) he retired from the military. The following year he travelled with his wife and their first two children to New Zealand, where his interest in geology soon found him employed by the Geological Survey and at

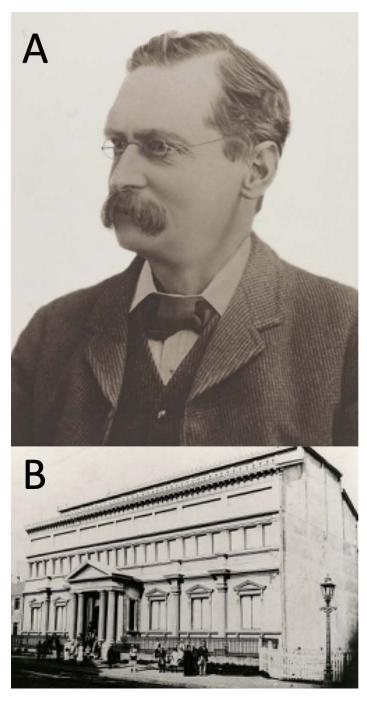


Figure 1. A. Frederick Wollaston Hutton (1836–1905). B. Otago Museum, Dunedin, New Zealand, founded in 1868. This building was completed in 1877, and the photo dates from around 1885. Courtesy of Hocken Collections - Uare Taoka o Hakena, University of Otago.

the Colonial Museum in Wellington. In 1874 he was appointed provincial geologist of Otago, in which capacity he lectured in geology at the University of Otago and was the founding (1868) Curator of the Otago Museum in Dunedin, where he oversaw the construction of a new building (Figure 1B) that opened in 1877 (and remains the location of the current Museum). He was appointed Professor of Biology at Canterbury College (now University of Canterbury) in 1880, and later Curator of the Canterbury Museum. In 1892 he was elected Fellow of the Royal Society, nominated by Australian chemist Archibald Liversidge (1847-1927), New Zealand geologist Sir James Hector (1834-1907), New Zealand naturalist and printer William Colenso (1811–1899) and others, and in 1903–1904 he was the founding President of the New Zealand Institute. Hutton died on a ship sailing from England to New Zealand on 27 October 1905 and he was buried at sea near Cape Town (Liversidge 1905). He is commemorated in the New Zealand Royal Society "Hutton Medal" (earth, plant and animal sciences award for outstanding work by a researcher in New Zealand) and in the scientific names of many creatures, ranging from freshwater fish Gobiomorphus huttoni (Ogilby) to Hutton's Shearwater Puffinus huttoni Matthews (Parton 1993).

Hutton is one of the founders of natural science in New Zealand (Dawson 1994; Russell 1996), renowned for his reports—620 of them (Dawson, 1994)—on goldfields, fossils, fauna of New Zealand, and geology of the South Island and Stewart Island. He described many marine and terrestrial New Zealand animals, particularly snails (Hutton 1873; Marshall 1995) and fish (Russell 1996), culminating in his *Index Faunae Novae Zealandiae* (Hutton 1904). He is also notable in being the first scientist working in New Zealand to discuss and support Darwin's theory of natural selection in conversation and in print (Stenhouse 1990).

#### 2. From New Zealand to London

Hutton retained a strong connection to Britain through his memberships of the Geological Society of London and the Zoological Society of London. At that time, it was common for colonial museums to send duplicates, exchanges, or even type material to Britain or Ireland. Much of Hutton's collection lodged in the Natural History Museum in London (NHMUK) dates from a shipment in 1874 (Brown 1952). Hutton noted in a letter to J.E. Gray (NHM Archives letter DF200/4) that "a great many of these are types of my new species." Russell (1996) described neglect, poor storage, and careless transport as having damaged and destroyed many of Hutton's fish types lodged in New Zealand, so that the London material is sometimes all that remains. Large numbers of fish specimens were sent from the Otago Museum both to the Natural History Museum, London and to the Smithsonian Institution in Washington, D.C. (Russell 1996). The Natural History Museum catalogue reveals that amphibians, birds, fish, snakes, molluscs, sponges and bryozoans were all received from Hutton (registered under 1875.1.5.1-129 and 1875.1.12.1-11). Bryozoa were registered as "1875.1.5." followed by numbers below 83.

In October 1946, Mr David A. Brown (a native New Zealander who was working with bryozoans at the Natural History Museum, London towards his Ph.D. at the Imperial College in London) wrote to the New Zealand Geological Survey asking for the types of Hutton's species. A note dated 1946 in the Register at NHMUK (possibly in Anna B. Hastings' handwriting) states "they replied that there are none of Hutton's Polyzoa in the Museum at Wellington." Gray's copy of Hutton's 1873 catalogue contains a pencil note on the front page which states that some of Hutton's material found its way to the Berlin Museum, but only molluscs. Brown (1952, p. 6) later commented that the NHMUK specimens were better labelled and curated than material in the Dominion Museum (now Te Papa Tongarewa National Museum of New Zealand) of New Zealand, and he designated lectotypes. It appears that he did not know about Hutton's material at Otago Museum.

Examination of bryozoan material in the four largest museums in New Zealand—Auckland War Memorial Museum (AM), Te Papa Tongarewa National Museum of New Zealand (NMNZ) in Wellington, Canterbury Museum in Christchurch (CM) and Otago Museum in Dunedin (OM)—revealed that at least some of Hutton's material, including types, are lodged at Otago Museum and Te Papa Tongarewa National Museum of New Zealand. Alongside the NHMUK material, many of the types of Hutton's bryozoans have been found.

## 3. Hutton's Bryozoans

Hutton's first foray into the Bryozoa (or Polyzoa as he termed them) appeared in his 1873 Catalogue of the Marine Mollusca of New Zealand (Hutton 1873). He listed 91 species, of which 26 were newly described. In 1877 he published 23 corrections and additions, including three new species (Hutton 1877). Hutton (1878) listed 24 bryozoan species from South Australia, describing six new species, two of which are still valid (Gordon and Parker 1991). In his *Manual of the New Zealand Mollusca* (Hutton 1880), some 101 bryozoans (as Polyzoa) were listed, and a further four species described. This list was revised ten years later (Hutton 1891), tallying 133 species in New Zealand, and Hutton stated that "a nearly complete collection of my types has also been submitted to Miss Jelly for comparison and identification..." In fact, he delayed publication of that list of New Zealand bryozoans in order to have Jelly's (1889) work before him. In the same introduction (Hutton 1891, p. 102), he noted "that several of my new species of 1873 have been redescribed and renamed by Mr Hincks or Mr Waters. In all these cases my names must be taken as synonyms, for the descriptions were not accompanied by figures." Hutton's final list, with additions and modifications, was included in the *Index Faunae* Novae Zealandiae (a complete list of all the animals recorded so far in New Zealand) (Hutton 1904). Bryozoa (Polyzoa) occupied pages 293 to 299, with a total of 160 species (126 cheilostomes, 29 cyclostomes, 2 ctenostomes, 2 phylactolaemates, and 1 entoproct) listed.

Through the three decades and five publications (see reference list) in which he worked on bryozoans, Hutton frequently changed his mind as to the identity of various New Zealand species. To his credit, he was ruthless in discarding his own names in favour of earlier authors when appropriate. In total, 259 species are mentioned in all five of his bryozoan lists (Appendix Table).

## 4. Catalogue of Hutton's New Zealand Bryozoans

Hutton described over 30 new bryozoan species from New Zealand (Hutton 1873, 1877, 1880), of which 25 are considered valid. We list here his New Zealand species in taxonomic order by their most current names, and provide a brief synonymy, including especially all of Hutton's references. We give Hutton's description and lists of where his (and other) New Zealand material can be found, as well as updated distribution information, and comments. Where possible we provide images of the type material and accompanying labels.

Phylum Bryozoa Class Gymnolaemata Allman, 1856 Order Ctenostomata Busk, 1852

Family Flustrellidridae Bassler, 1953

#### Elzerina binderi (Busk, 1861)

Farciminaria binderi Busk, 1861, p. 156.

*Muscaria armata* Hutton, 1873, p. 93 [*Muscaria* gen. nov.]: Hutton 1880, p. 186; 1891, p. 107.

Flustrella binderi (Busk, 1861): Hutton 1891, p. 107; Hamilton 1898, p. 197; Hutton 1904, p. 293.

Flustrellidra binderi (Busk, 1861): Macken 1958, p. 103.

Elzerina binderi (Busk, 1861; Cook 1964, p. 294 (cum syn.)

<u>Description</u>: "Branches robust, flattened; cells oval, convex, arranged in longitudinal rows which are divided by elevated ridges; cells in the same series contiguous; a long curved smooth spine by the side of every alternate cell; aperture small, transverse, oval, the lower lip prominent. Avicularia —— (?). Polyzoarium about an inch in height, brown. When viewed by transmitted light, pale brown, with the lips of the aperture dark brown. Motanau [sic]. On the roots of *Boltenia pedunculata*." (Hutton 1873, p. 93).

<u>Material</u>: Holotype of *Elzerina binderi* is NHMUK 1890.8.27.3 Busk Collection, a specimen from Kirchenpauer, locality Sydney, Australia.

The type of *M. armata* Hutton could be NMNZ PZ.000002, a bushy colony loose in a small plastic box (Figure 2A). See also NHMUK 1875.1.5.62, a (paratype?) Hutton specimen



Figure 2. Type specimens of A. Muscaria armata, PZ.000002, National Museum of New Zealand; B. Beania swainsoni, A.88.95, Otago Museum; C. Beania swainsoni, PZ.000011, National Museum of New Zealand. Scale bars are in mm.

sent on exchange. NHMUK also has 1886.11.17.2 and others from New Zealand (Cook 1964).

Comments: Busk (1861) credited the species to Harvey (who named an alga with the same species name) but without a published reference (p. 156). Cook (1964) and Cook et al. (2018) report *E. binderi* from the Sydney area and New Zealand from the Wairarapa southwards. Hamilton (1898) found it in Napier, Wellington, Dunedin and Foveaux Strait. This species is common enough in New Zealand nearshore waters (Probert et al. 1979) to be figured and described by in a recent field guide to the New Zealand seashore (Carson & Morris 2017, pp. 265 and 269).

## Family Vesiculariidae Hincks, 1880.

#### Amathia biseriata Krauss, 1837

Amathia biseriata Krauss, 1837, p. 23.

Beania swainsoni Hutton, 1873, p. 91: Hutton 1880, p. 185.

Amathia swainsoni (Hutton, 1873): Hutton 1891, p. 107 [after consultation with E.C.

Jelly]; Hamilton 1898, pp 194, 197; Hutton 1904, p. 294.

*Amathia biseriata* Krauss, 1837: Macken 1956, p. 19, figs 1–2; Gordon & Spencer Jones 2013, pp. 83–86, figs 14–18.

<u>Description</u>: "Polyzoarium erect, phytoid, dichotomously branched, sub-corneous; cells sub-continuous, one arising from the top of another; costae eight to twelve. From the collection of the late W. Swainson, Esq." (Hutton 1873, p. 91).

Material: Holotype (presumed, det. D. Gordon & P. Taylor 1988): Otago Museum A.88.95 card-mounted specimen (Figure 2B). (Although Dennis Gordon and Paul Taylor examined this material together (D. Gordon, pers. comm.), all the labels only say D. Gordon).

The existence of that holotype means that the lectotype of Macken (1956) cannot stand; it is located in the Museum of New Zealand Te Papa Tongarewa, specimen NMNZ PZ.000011, card-mounted (Fig. 2C); PZ.000014 *Beania swainsoni* has no locality given but presumably is from Cook Strait, dried but now in 70% ethanol.

Otago Museum: A.88.96 welled cardboard slide; no locality but presumably from Dunedin area (Gordon & Spencer Jones 2013).

NHMUK: three specimens from New Zealand (Busk Coll. 1899.7.1.4319, 4400, 4401) with no obvious connection with Hutton (see Gordon & Spencer Jones 2013).

Comments: William John Swainson (1789–1855)—not to be confused with New Zealand's second Attorney General William Swainson (1809–1884)—was an English naturalist who travelled the world collecting insects, plants, fish, and birds. He emigrated to New Zealand in 1841, possibly being the first Fellow of the Royal Society to move there, and established a home in the Hutt Valley, from which he collected local material until his death in 1855. Gordon and Spencer Jones (2013) point out that this species has not been recorded in New Zealand in the 20<sup>th</sup> or 21<sup>st</sup> centuries. It does occur in Australia (Cook et al. 2018, p. 51).

## Order Cheilostomata Busk, 1852

#### Family ?Membraniporidae Busk, 1852

## Membranipora brunnea Hutton, 1873

Membranipora brunnea Hutton, 1873, p. 96.

*Membranipora brunnea* Hutton, 1873: Hutton 1880, p. 190; Hutton 1891, p. 104; Hutton 1904, p. 296.

Original Description: "Cells broadly oval, with a single spine at the centre of each side projecting over the front; ovicells flattened with a median ridge; a cup-shaped avicularium on each side just below it. Brown. On *Turritella rosea*." (Hutton 1873, p. 96).

Material: None found.

<u>Comments</u>: WORMS correctly lists this as *species inquirenda*. The description doesn't obviously correspond to known New Zealand anascans. Whereas *Retevirgula acuta* 

(Hincks, 1885) has a single spine either side of the opesia (Gordon 1986, p. 30 and plate 4), the colony is not brown and the other stated characters do not coincide. In the absence of figures or type material, we cannot know what species was intended by Hutton.

### Family Foveolariidae Gordon & Winston in Winston, 2005

#### Odontionella tessellata (Hutton, 1873)

*Membranipora tessellata* Hutton, 1873, p. 96: Hutton 1880, p. 190; Waters 1881, p. 329. *Odontionella cyclops* var. *tessellata*: Brown 1952, p. 83.

Foveolaria (Odontionella) cyclops: Gordon 1986, p. 36, plate 8B–E. Non Odontionella cyclops (Busk, 1854).

<u>Description</u>: "Cells oval, arrangement quincunc [sic], front rounded above with the sides and bottom flat, margin rough with short projecting denticulations; interspaces granular; ovicells flat, granular. Common; incrusting dead shells, &c." (Hutton 1873, p. 96).

Material: Type of *Membranipora tessellata*: NMNZ PZ.000007, large colony encrusting an old piece of *Celleporaria agglutinans* (Figure 3A). Possible syntype: NMHUK1875.1.5.68 sent by Hutton on "colonial exchange."

Also: NMHUK1875.1.5.29, 1875.1.5.34; OM A.88.145.

Comments: *M. tessellata* has frequently been regarded as synonymous with *Odontionella cyclops* (Busk, 1854) (see synonymy). Thanks to the courtesy of Dr Paul D. Taylor, who examined the lectotype of *O. cyclops* (NHMUK 1854.11.15.220), it is apparent that *O. tessellata* is distinguished most readily by the presence of short gymnocystal projections encroaching above the proximal end part of the membranous frontal wall. The species is encrusting and erect, foliose and branching. Secondary calcification, which is aragonitic, can be extremely variable (Smith & Girvan 2010). *O. tessellata* is more southern in its distribution compared to *O. cyclops*.

#### Family Macroporidae Uttley, 1949

#### Macropora grandis (Hutton, 1873)

Lepralia grandis Hutton, 1873, p. 98: Hutton 1880, p. 193; Hutton 1891, p. 104.

Lepralia urceolata Hutton, 1873, p. 97: Hutton 1880, p. 192; Hutton 1891, p. 104.

*Monoporella crassatina* Waters, 1882, p. 270 pl. VII, fig. 8: Hutton 1891, p. 104; Hamilton 1898 p. 195; Hutton 1904, p. 297.

Macroporina grandis (Hutton, 1873): Uttley 1949, p. 178 pl, 39, figs 1–2,

*Macropora grandis* (Hutton, 1873): Brown 1952, p. 135, figs 78–79; Gordon 1970, p. 313; Uttley & Bullivant 1972, p. 25; Gordon 1984, p. 57; Gordon 1986, p. 73.

#### Descriptions:

L. urceolata: "Cells large (.04 inch), ovate, ventricose immersed behind; surface finely granular without any pores; mouth simple, scarcely thickened, sub-orbicular, lower lip



Figure 3. Type specimens of A.

Membranipora tessellata, PZ.000007,
National Museum of New Zealand; B.
Lepralia urceolata, PZ.000005,
National Museum of New Zealand; C.
Lepralia grandis, PZ.000008, National
Museum of New Zealand. Scale bars
are in mm.





straight; from four to seven spines on the upper margin. On dead shells." (Hutton 1873, p. 97)

L. grandis: "Cells large (.04 inch), ovate, ventricose; surface shining, sub-granular often with one or two longitudinal wrinkles, and with distant pores; mouth simple, slightly thickened, sub-orbicular, with the lower lip flattened; ovicell? Pale brown. Common on dead shells." (Hutton 1873, p. 98)

Material: Type specimens: NMNZ PZ.000005 *L. urceolata* (Figure 3B) and PZ.000008 *L. grandis* (Figure 3C). In both cases dry, encrusting on shell, not mounted. Brown (1952) chose as lectotype NHMUK 1875.1.5.27, but it can now only be a syntype. See also NHMUK 1875.1.5.24 (part). There are plenty of specimens in the NIWA invertebrate collections (see Gordon 1984, 1986).

<u>Comments</u>: This species really is "grandis" with zooids easily visible to the naked eye. Distribution New Zealand.

## Family Catenicellidae Busk, 1852

#### Pterocella scutella (Hutton, 1880)

Catenicella alata Hutton, 1873 p. 89 (non Thomson (1858, p. 80, pl. 6, fig. 4)).

*Catenicella scutella* Hutton, 1880, p. 181 (nom. nov. for *C. alata* Hutton, non Thomson): Hutton 1891, p. 103; Hamilton 1898, p. 194; Hutton 1904, p. 294.

Pterocella scutella (Hutton, 1880): Gordon 1989, pp. 22-23.

<u>Description</u>: "Cells ovate, narrowed below; lateral processes projecting horizontally and forwards from the whole length of the cell; mouth round, simple, with a thickened rim, placed in the upper part of the cell; surface smooth, with a single median pore (fenestra?) and occasionally another on each side of it. Lyall Bay." (Hutton 1873, p. 89).

Material: Lectotype: Otago Museum A 88.86 designated by D. P. Gordon (Figure 4A). Invertebrate collections at NIWA from various places in New Zealand, see Gordon (1989) Comments: Gordon (1989) noted that Hutton's original specimen of *C. scutella* from Lyall Bay is not lodged at NMHUK or Te Papa NMNZ—but that he found it in the Otago Museum collection and designated specimen A.88.86 the lectotype. Gordon (1989) points out that this specimen is Busk's *Catenicella carinata* (Busk 1852; MacGillivray 1879) which was later called *Pterocella harmeri*, but that *scutella* is the senior synonym. Gordon (1989) lists the distribution of *Pterocella scutella* as Three Kings, Napier, Wanganui, Cook Strait, Fiordland, Stewart Island; 24–220 m. Also Victoria, Bass Strait. World Register of Marine Species list gives this species as "(Hutton, 1891)" but it should be "(Hutton, 1880)".

### Family Hippothoidae Busk, 1859

#### Antarctothoa buskiana (Hutton, 1873)

Diachoris buskiana Hutton, 1873, p. 94.




Figure 4. Type specimens of A. Catenicella alata, A.88.86, Otago Musem; B. Diachoris buskiana, A.88.104, Otago Museum; C. Diachoris buskiana, PZ.000004, National Museum of New Zealand. Scale bars are in mm.

Diachoris buskiana Hutton, 1873: Hutton 1880, p. 188.

Diachoris buskiana Hutton, 1873: Jelly 1889, p. 228.

Schizoporella hyalina (Linnaeus, 1767): Hutton 1891, p. 106; Hutton 1904, p. 297.

*Celleporella buskiana* (Hutton, 1873): Gordon et al. 2009 p. 291; OM specimen labelled by D. Gordon 1988.

Antarctothoa buskiana (Hutton, 1873): Bock & Gordon 2019a; Gordon 2020, p. 471.

<u>Description</u>: "Cells semi-erect, membranous, oval, open in front; mouth circular, with a projecting lower lip, and often a small nodule in the centre; nodule and lower lip granulated, the rest finely transversely striated; connecting tubular processes short, about eleven to each cell. Lyall's Bay. Encrusting seaweeds, loosely attached." Hutton, 1873, p. 94.

#### Material:

Lectotype (here designated): Otago Museum A88.104—encrusted seaweed glued to card (Figure 4B).

Paralectotypes: NMNZ PZ.000004, tiny fragments in glue on a card (Figure 4C); NHMUK 1875.1.5.78, split into two boxes—second box says it is *Schizoporella hyalina* var. *discreta*.

<u>Comment</u>: Our choice of lectotype is the largest and most complete specimen in a New Zealand-based collection (Otago Museum), and it was from Dunedin that Hutton sent syntype material to London. Named after George Busk.

#### Antarctothoa cancer (Hutton, 1873)

Lepralia cancer Hutton, 1873 p. 97.

Lepralia cancer Hutton, 1873: Hutton 1880, p. 192.

Lepralia cancer Hutton, 1873: Jelly 1889, p. 228.

Schizoporella hyalina var. cornuta Busk, 1854 (BMC ii p. 84): Hutton 1891, p. 106.

Hippothoa cancer (Hutton, 1873): note in NHM catalogue.

Celleporella cancer (Hutton, 1873): Gordon et al. 2009, p. 291.

Antarctothoa cancer (Hutton, 1873): Hughes et al. 2008; Bock and Gordon 2019b; Gordon 2020, p. 472.

Hippothoa cornuta var. holostoma Levinsen, 1909, p. 278, pl. 21, fig. 8.

<u>Description</u>: "Cells ovate, sub-immersed, separated by depressed lines; surface coarsely granular; lower lip produced into a mucronate hollowed process, which covers the mouth, and is transversely striated; a short blunt incurved spine on each side of the mouth; in the fertile cells the lower lip is not mucronate but rounded, and the spines are absent; ovicells globose, coarsely granular. Lyall's Bay. On *Fuci*." (Hutton 1873, p. 97).

Lectotype (here designated): OM A.88.110 an encrusted alga glued to card (Figure 5A). Paralectotypes: OM A88.111; NHMUK 1875.1.5.22 dry slide sent by Hutton.

Comments: Distribution Wellington, Napier, Leigh.

#### Family Arachnopusiidae Jullien, 1888

#### Arachnopusia unicornis (Hutton, 1873)

Eschara unicornis Hutton, 1873 p. 99.

*Eschara unicornis* Hutton, 1873: Hutton 1880, p. 194; Hutton 1891, p. 106; Hutton 1904, p. 298.

*Cribrilina monoceros* (Busk, 1879): Waters 1887, p. 52; Hamilton 1898, pp. 196, 198. *Arachnopusia unicornis* (Hutton, 1873): Brown 1952, p. 175; Brown 1954, p. 424; Uttley

& Bullivant 1972, p. 22; Gordon 1984, p. 69; Gordon 1989, p. 28.

<u>Description</u>: "Polyzoarium expanded; cells short with a few large pores on the surface; interstices finely granulated; mouth sub-orbicular, flattened below, lower lip produced into a rather incurved spout; a single spine on the right or left side of the mouth." Hutton, 1873, p. 99).

Material: Lectotype chosen by D. Brown (1952, p. 175): NMNZ PZ.00006 (Figure 5C). Paralectotype (det. D. Gordon May 1988): Otago Museum A88.126 (Figure 5B).

Other: OM specimen A88.67.

NIWA invertebrate collections have many specimens of this species (see Gordon, 1989).

<u>Comments</u>: Common throughout New Zealand. NMHUK material of this species mainly comes from Australia. Very variable in appearance.



Figure 5. Type specimens of A. Lepralia cancer, A.88.110, Otago Museum; B. Eschara unicornis, A.88.126, Otago Museum; C. Eschara unicornis, PZ.000006, National Museum of New Zealand. Scale bars are in mm.

## Family Romancheinidae Jullien, 1888

## Escharoides angela (Hutton, 1873)

Lepralia angela Hutton, 1873, p. 96.

Lepralia angela Hutton, 1873: Hutton 1880, p. 191

Lepralia variolosa Hutton, 1873 p. 97: Hutton 1880, p. 191.

*Mucronella praestans* Hincks, 1882 p. 168: Waters 1881, p. 329; Hutton 1891, p. 105; Hamilton 1898, p. 195.

Escharoides angela (Hutton, 1873): Brown 1952, p. 298 cum syn.; Gordon 1984, p. 71; Gordon 1989, p. 31.

<u>Description</u>: "Cells ovate, immerse, with radiating grooves; mouth cub-orbicular, the lower lip prolonged into a deep spout-like projecting sinus; a spoon-shaped avicularium on each side just below the mouth, directed horizontally outwards; ovicell large, globose, granular." (Hutton 1873, p. 96).

Material: Lectotype: NHMUK 1875.1.5.28 specimen was mentioned by Waters 1881 p. 329, and then chosen as lectotype by Brown (1952 p. 298).

NHMUK 1946.9.2.1 is identified as *Mucronella angela* Hutton; collection locality unknown,

Numerous samples in NIWA invertebrate collections (see Gordon 1984, 1989)

<u>Comments</u>: Bright orange in life, common in the NZ intertidal. Endemic to NZ; distribution from Kermadec Ridge to Fiordland and Foveaux Strait (Gordon 1989).

## Hippomenella vellicata (Hutton, 1873)

Lepralia vellicata Hutton, 1873, p. 98.

Lepralia vellicata Hutton, 1873: Hutton 1880, p. 193.

Lepralia rectilineata Hincks, 1883, p. 201: Hutton 1891, p 105.

*Hippomenella vellicata* (Hutton, 1873): Brown 1952, pp. 278–281, figs 209–210; Gordon 1984, p. 77; Gordon et al 1994, p. 245.

<u>Description</u>: "Cells immersed, areolate; mouth higher than broad, rounded at the top and contracted in the middle, the lower lip arched slightly upwards and raised; ovicell globose, areolate." (Hutton 1873, p. 98).

Material: Lectotype of Brown (1952) NHMUK 1875.1.5.23 two pieces.

Paralectotype Otago Museum A.88.109, det. D. Gordon May 1988, dried on card (Figure 6A).

NHMUK 1875.1.5.30 on a shell is also from Hutton. Material in NIWA invertebrate collection (Gordon 1989).

<u>Comments</u>: This is the "cornflake coral" that is common on Otago shelf and elsewhere in New Zealand. Distribution from Three Kings to Otago, also Tertiary fossil in New Zealand, Juan Fernandez Island (Brown 1952; Gordon 1984).

#### Family Smittinidae Levinsen, 1909

#### Parasmittina delicatula (Busk, 1884)

Hemeschara fairchildi Hutton, 1873, p. 100 (part).

Smittia unispinosa Waters, 1889, p. 15: Hutton 1891, p. 105; Hamilton 1898, p. 195.

Smittina unispinosa (Waters, 1889): Brown 1952, p. 327–329 cum syn.

Parasmittina unispinosa (Waters, 1889): Powell 1967, p. 330.

Mucronella delicatula Busk, 1884, p. 156

*Parasmittina delicatula* (Busk, 1884): Gordon 1984, p. 95, pl. 35A; Gordon & Mawatari 1992, p. 33; Gordon & Mills 2016, p. 32.

<u>Description</u> "Cells ovate, immersed, granular, punctured round the edge; mouth simple, lower lip straight or with a sinus; occasionally with an avicularium on one side of the mouth; ovicell globose, granular. White. Cook Strait. Forming an easily detached crust on dead shells." (Hutton 1873, p. 100).

<u>Material</u>: The type of *Parasmittina delicatula* (Busk) is NHMUK 1887.12.9.620 in the Challenger Collection, collected in Honolulu, Hawaii.

NHMUK 1875.1.5.32 comprises two specimens sent by Hutton, who seems to have described them both as *H. fairchildi*. Brown (1952) selected one as the lectotype for *Smittina* (now *Hippomonavella*) *flexuosa*; and the other was re-registered as *Smittina unispinosa* Waters, NHMUK 1947.9.10.1. The former specimen (NHMUK 1875.1.5.32)



Figure 6. Type specimens of A. Lepralia vellicata, A.88.109, Otago Museum; B. Eschara flexuosa, A.88.127, Otago Museum. Scale bars are in mm.

was designated by Brown as the lectotype for *Hemeschara fairchildi* (Brown, 1952, p. 326).

Otago Museum has a specimen of *P. delicatula* from St Vincent's Gulf, South Australia A88.172, coll. B. Tate and sent to Hutton for identification.

Comments: Encrusts shells, rocks, piles, but comes off easily. Found throughout NZ, Australia, Hawaii, Japan (Gordon & Mills 2016). "Fairchildi" might refer to Capt. John Fairchild (?–1898), master of several government steamers in New Zealand during the 1800s.

## Family Bitectiporidae MacGillivray, 1895

## Hippomonavella flexuosa (Hutton, 1873)

Eschara flexuosa Hutton, 1873, p. 99.

Eschara flexuosa Hutton, 1873: Hutton 1880, p. 184.

Lepralia flexuosa (Hutton, 1873): Hamilton 1898, p. 195; Hutton 1904, p. 297.

Smittina flexuosa (Hutton, 1873): Brown 1952, pp. 325–326 cum syn.; Macken 1958, p. 105.

Hippomonavella flexuosa (Hutton, 1873): Gordon 1989, p. 56, pl. 29E.

<u>Description</u>: "Foliaceous, infundibuliform, much waved, springing from a broad base; cells elongated, granular, separated by one or two rows of pores; mouth transverse, oval; a large spoon-shaped avicularium in the centre, below the lower lip." (Hutton 1873, p. 99)

<u>Material:</u> Lectotype by Brown (1952) is Hutton's NHMUK 1875.1.5.32 A, selected for Smittina (now Hippomonavella) flexuosa.

Paralectotype: Otago Museum A88.127, a small dry piece in a cardboard slide. Labelled by D. Gordon & P. Taylor May 1988 (Figure 6B).

NIWA invertebrate collections, see Gordon (1989).

<u>Comments</u>: Gordon (1989) describes the distribution as from Cook Strait to Foveaux Strait.

#### Family Microporellidae Hincks, 1879

## Microporella pellucida (Hutton, 1873)

Lepralia pellucida Hutton, 1873, p. 97.

Microporella pellucida (Hutton, 1873): Hutton 1891, p. 105; Hutton 1904, p. 297.

<u>Description</u>: "Cells ovato-ventricose, smooth, thin, translucent, a pore in the centre; mouth nearly terminal, oblong, transverse, with four or five long spines on its upper margin; ovicell —(?). On *Fuci*." (Hutton 1873, p. 97).

Material: none found.

<u>Comments</u>: This was probably a species of *Fenestrulina*, species of which were formerly included in *Microporella*; Hutton mentions no avicularia and many species of *Fenestrulina* are pellucid (transparent). It was not listed by Hamilton (1898), but was included in Hutton's (1904) *Index*. It must be regarded as a *species inquirenda*.

## Family Celleporidae Johnston, 1838

#### Celleporaria agglutinans (Hutton, 1873)

Cellepora agglutinans Hutton, 1873, p. 99.

*Cellepora agglutinans* Hutton, 1873: Hutton 1877, p. 24; Hutton 1880, p. 194; Hutton 1891, p. 106; Hamilton 1898, p. 196; Hutton 1904, p. 298.




Figure 7. Type specimens of A. Cellepora agglutinans, PZ.000009, National Museum of New Zealand; B. Cellepora agglutinans, A.88.120, Otago Museum. Scale bars are in mm.

*Cellepora ampliata* Hutton, 1873; Hutton 1880, p. 194; Hutton 1891, p. 106; Hutton 1904, p. 298.

*Celleporaria agglutinans*: Bradstock & Gordon 1983, p. 160; Gordon 1989, p. 33, plate 16A–C.

Holoporella ampliata (Hutton, 1873): Brown 1952, p. 369.

Celleporaria ampliata (Hutton, 1873): WoRMs.

<u>Description</u>: "Massive, free, enclosing serpulae, &c.; cells agglomerated, vertical, finely granulated, ovate; mouth sub-orbicular, lower lip flattened, sometimes produced into a short incurved spout. Lyall's Bay." Hutton 1873, p. 99.

<u>Material</u>: Type: NMNZ PZ.000006. A large loose colony with traces of glue, plus six balsa slides with various small specimens (which look like Uttley's working slides) (Figure 7A).

Syntype (proposed here as Lectotype): Otago Museum A88.120, a small colony piece glued to cardboard (Figure 7B).

Syntypes: NHMUK 1875.1.5.42 four balsa slides, one dry specimen sent by Hutton. NIWA invertebrate collections has many specimens of this species (see Gordon 1989). Other material: NHMUK 1977.5.6.3 Whitten specimen. NHMUK 1845.6.18.134 Sinclair specimen referred to in Brown (1952, p. 369).

Comments: Brown (1952) considered the NHMUK specimens to be syntypes. Whitten (1979) chose them as lectotypes, but his actions are invalid as his study was unpublished. Gordon (1989) did not comment on type specimens. As the Otago Museum specimen is the largest and most complete, we propose it as the lectotype. Common around New Zealand, also South Australia. One of the important large structure-forming ecosystem engineers found on the NZ mid-shelf (Bradstock & Gordon 1983; Batson & Probert 2000; Wood et al. 2012). Can be very large and heavy.

Cellepora ampliata was described by Hutton (1873) as "Massive, free; cells agglomerated, vertical, smooth, ovate, with a row of large punctures round the margin; mouth ovate or sub-orbicular, thin. Lyall's Bay." NHMUK 1845.6.18.134 comprises one very old specimen labelled as "a zoophyte on Mytilus" from New Zealand sent by Dr A. Sinclair. Brown (1952, p. 369) referred to this specimen as Holoporella ampliata (Hutton, 1873). Possibly because the specimen is somewhat eroded, the suboral umbo with an asymmetrically placed transverse avicularium at its base, characteristic of C. agglutinans, is not abundantly in evidence. It is, however, present in enough zooids (examined using SEM by Dr Paul D. Taylor) to show that this species is identical to C. agglutinans. Although C. ampliata is described immediately prior to C. agglutinans in Hutton's text, the latter binominal is well-enough known in the literature to be retained. Cellepora ampliata effectively constitutes a nomen oblitum.

## Galeopsis porcellanicus (Hutton, 1873)

Pustulipora porcellanica Hutton, 1873, p. 102.

*Pustulipora porcellanica* Hutton, 1873: Hutton 1877, p. 361; Hutton 1878, p. 126; Hutton 1880, p. 198.

*Haswellia auriculata* Busk, 1884: Hutton 1891, p. 106; Hamilton 1898, p. 196; Hutton 1904, p. 298.

Galeopsis porcellanicus (Hutton, 1873): Gordon 1989, pp. 67–68 (cum syn.).

<u>Description</u>: "Branches slender, spreading, smooth; cells rathe distant, wholly immersed, orifice sub-orbicular, neither raised nor margined; branches cylindrical, sometimes anastomosing. Lyall's Bay." (Hutton 1873, p. 102)

<u>Material</u>: In the absence of any type material, Gordon (1989) designated as the Neotype specimen H541, held at NIWA, Wellington.

<u>Comments</u>: This species is common all around New Zealand, especially on northern shelves, also a Plio-Pleistocene fossil.

# Class Stenolaemata Borg, 1926 Order Cyclostomata Busk, 1852

## Family Horneridae Smitt, 1867

#### Retihornera squamosa (Hutton, 1873)

Hornera squamosa Hutton, 1873, p. 101.

Hornera squamosa Hutton, 1873: Hutton 1876, p. 360.

*Hornera gouldiana* Busk, 1859 (*nomen nudem*), p. 95: Hutton 1873, p. 101; Hutton 1876, p. 360; Busk 1886, p. 17; Jelly 1889, p. 113.

Retihornera gouldiana (Busk, 1859) (nomen nudem), p.95: Hutton 1880, p. 197.

Retihornera squamosa (Hutton, 1873): Jelly, 1899, p. 113.

Retihornera foliacea MacGillivray, 1868 [sic]: Hutton 1877, p. 25.

*Hornera foliacea* McGillivray, 1868 [*sic*]: Hutton 1890, p. 107; Hamilton 1898, p. 197; Hutton 1904, p. 299; Androsova 1968, p. 41.

<u>Description</u>: "Foliaceous, waved, infundibuliform, reticulated; mouths of the cells sub-orbicular, with a raised and scarcely thickened margin; interspaces finely granulated and with slightly raised, scaly longitudinal lines; back finely granulated, with slight raised, rather scaly lines; fenestrae small; branches compressed. White or pale brown. Chatham Islands only. The cells are more distant than in the last [*H. gouldiana Busk*]." (Hutton 1873, p. 101)

<u>Material</u>: Syntypes: MacGillivray's *Hornera foliacea* specimens comprise eleven syntypes held at National Museum of Victoria under number F45480.

The type of *Hornera squamosa* Hutton appears to be NHMUK 1875.1.5.39 from the Chatham Islands (Figure 8B).

NMNZ PZ.000023 Hornera gouldiana Busk from Chatham Islands (Figure 8A).

In addition NHMUK and OM hold many specimens of this species from Otago shelf and Stewart Island, where it is very common.

Comments: *H. squamosa* was described by Hutton as "Chatham Islands only" but *H. foliacea* is very common on shelves around southern NZ and southern Australia (e.g., Probert et al. 1979; Smith et al. 2008; Bock et al. 2018) and even Antarctica. It is known in the fossil record from the Lower Miocene and Pliocene.

We use *R. squamosa* here for the New Zealand species, as it will be proposed in a paper currently in preparation (Smith et al. *in prep*.), based on skeletal and molecular criteria.

# Family Cinctiporidae Boardman, Taylor & McKinney, 1992

#### Cinctipora Hutton, 1873

Type species: Cinctipora elegans Hutton, 1873 by monotypy

<u>Description</u>: "Polyzoarium erect, ramose; branches dichotomous or irregularly divided, free, cylindrical; cells immersed; mouths attached to the stem and to one another, forming circles round it; cell walls thin, punctured internally." (Hutton, 1873 p. 102).




Figure 8. Type specimens of A. Hornera gouldiana, PZ.000023, National Museum of New Zealand; B. Hornera squamosa, 75.1.5.39, Museum of Natural History, UK; C. Cinctipora elegans, PZ.000012, National Museum of New Zealand. Scale bars are in mm, SEM scale bar is 1 mm.

#### Cinctipora elegans Hutton, 1873

Cinctipora elegans Hutton, 1873, p. 103.

*Cinctipora elegans* Hutton, 1873: Hutton 1880, p. 198; Hutton 1891, p. 107; Hamilton 1898, p. 196; 1904, p. 299; Boardman et al. 1992, pp. 56–58 (cum syn.).

<u>Description</u>: "Cells arranged quincuncially, minutely granular, the septum between two cells prolonged upwards into a narrow rib running up the centre of the tube in the row above. White." (Hutton 1873, p. 103)

Material: Holotype: NMNZ PZ.000012 has a label saying "*Cinctipora* gen. nov." and a red dot signifying holotype status (Figure 8C). It is accompanied by PZ.000162 from Stewart Island.

A lectotype was described and figured by Boardman et al. (1992): NHMUK 1875.1.5.37a (dry, slides, peels) (specimen a is the lectotype, b-f are paralectotypes). They were apparently unaware of the specimen at Te Papa Tongarewa Museum of New Zealand.

<u>Comments</u>: This species is extremely common throughout southern New Zealand in midshelf depths (50–80 m).




Figure 9. Type specimens of A. Pustulipora purpurascens, A.88.134, Otago Museum; B. Pustulipora proboscidea, PZ.000028, National Museum of New Zealand. Scale bars are in mm.

## Family Diaperoeciidae Canu, 1918

#### Diaperoecia purpurascens (Hutton, 1877)

*Pustulipora proboscidae* [sic] Milne-Edwards, 1838, p. 24: Hutton 1873, p. 102. [Error for *proboscidea*.]

Pustulipora purpurascens Hutton, 1877, p. 361: Hutton 1880, p. 198.

Entalophora purpurascens (Hutton, 1877): Hutton 1891, p. 107; Hutton 1904, p. 299.

Mecynoecia purpurascens (Hutton, 1877): sometimes found on labels.

Diaperoecia purpurascens (Hutton, 1877): Taylor et al. 2015, pp. 527–528 (cum syn.).

<u>Description</u>: "Irregularly branched; branches spreading, slender; cells numerous, granular; mouths projecting, recurved, slightly contracted; purplish." (Hutton 1880, p. 198)

<u>Material</u>: Holotype OM A.88.134, a dry specimen glued to black card labelled *Pustulipora* purpurescens (sic, presumably a typographic label transcribing error); also contains a

D.P. Gordon & P D Taylor label calling it *Mecynoecia purpurascens* (Figure 9A).

NMNZ PZ.000028 *Pustulipora "probsocidae* [sic]" Milne-Edwards—one large colony mounted on black card (Figure 9B).

<u>Comments</u>: This is a widespread and common species found on the shelf around New Zealand, and as a fossil back to the Late Pliocene (Taylor et al. 2015).

## Family Hastingsiidae Borg, 1944

## Telopora dentata (Hutton, 1880)

Tennysonia stellata Busk, 1875, p. 34: Hutton 1873, p. 103.

Not *T. stellata*, "intermediate between *Discoporella* and *Defranceia*": Hutton 1877, p. 361.

Defranceia [sic] dentata non Busk: Hutton 1880, p. 199.

Defrancheia [sic] dentata (Hutton, 1880): Hutton 1891, p. 107.

Defranchia [sic] dentata (Hutton, 1880): Hutton 1904, p. 299.

Defranceia [sic] dentata (Hutton, 1880): Jelly 1889, p. 81.

Telopora watersi (Harmer, 1915): Gordon et al. 2009, p. 293.

<u>Descriptions</u>: "Fronds much curled; tubes with thin mouths, slender, erect, rather closer towards the margin, but ceasing altogether before reaching it. Cape of Good Hope." (Hutton 1873, p. 103). "Capitulum broadly expanded, lobed, and curled; cells in elevated branching rows, which form a denticulated margin to the lobes; mouths slender, erect, rather closer towards the margin, but ceasing altogether before reaching it. Stewart Island." (Hutton 1880, p. 199).

Material: Hutton's type, MNZ PZ.000027 (Figure 10A), is labelled *Tennysonia stellata*. It comprises a large compound colony of a species that has been previously been identified as *Telopora watersi* (Harmer, 1915), a species that is otherwise known only from Indonesia. If the two species are confirmed to be identical, Hutton's name takes precedence.

<u>Comments</u>: At first Hutton (1873) ascribed this specimen to the South African species <u>Tennysonia stellata</u> though that species name was not published by Busk until 1875; whether he was aware of it via correspondence or an early draft is unclear (their descriptions are quite different). Busk himself was dubious about the species, stating it was probably <u>Heteropora</u> (Busk, 1875, p. 34). Hutton (1877) then renamed it <u>Defranceia dentata</u> (not of Busk).

Hutton (1880) noted in a footnote: "The name of this genus is too much like *Defranchia* (Millet.) [a gastropod]" (Hutton, 1880 p. 199), and indeed he spells the genus three different ways in three different lists. Jelly (1888) spelled it *Defranceia dentata*.

We here include *Telopora* in the Hastingsiidae based on several morphological characters in common, including autozooids mostly in lobed fascicles, a variety of mural spines including palmate, and a laterally arcuate ooeciostome closely adnate to an autozooidal peristome. *Tennysonia stellata* is a current valid taxon (Taylor et al. 2011); *Defrancia* Bronn, 1825 is now *Apsendesia* (Frondiporidae) according to WoRMS.




Figure 10. Type specimens of A. Tennysonia stellata, PZ.000027, National Museum of New Zealand; B. Alecto racemosa (arrow b), PZ.000005, National Museum of New Zealand. Scale bars are in mm. Because these specimens were complex, we have included SEMs, the scale bar for them is one mm.

## 'Hastingsia'? racemosa (Hutton, 1873)

Alecto racemosa Hutton, 1873, p. 103.

Alecto racemosa Hutton, 1873: Hutton 1880, p. 198.

Stomatopora racemosa (Hutton, 1873): Hutton 1891, p. 102.

<u>Description</u>: "Large, branched; cells in clusters for from two to ten together, irregularly

placed." (Hutton 1873 p. 103)

Material: Holotype: NMNZ PZ.000003, one of two small infertile colonies attached to an eroded shell (Fig 10B). One colony appears to be an *Annectocyma*, but the larger colony corresponds to *A. racemosa*, having, as in Hutton's (1873, p. 103) description "cells in clusters of from two to ten together, irregularly placed". The label accompanying the card to which the specimen is glued has a red spot and specifically says: TYPE. It is not clear when the type designation was assigned. In the NMNZ specimen register there is a handwritten note quoting remarks made elsewhere by G.H. Uttley (undated, but evidently 1954, based on reproduced dated notes above it on the same page): "TYPE. 'Small attached specimen. This contains a cyclostomatous polyzoa which answers to Hutton's very brief and inadequate description (1873, p. 103). I have not seen it before. It should be named *Stomatopora racemosa* Hutton, 1873.' Slide 86. Dr Uttley."

The exact genus for this specimen is open for discussion; P.D. Taylor suggests 'Hastingsia'. The Antarctic type species of Hastingsia is distinctive, but at least one New Zealand species that resembles Hastingsia in colonial (but not zooidal) morphology (i.e., 'Hastingsia' whitteni) is genetically congruent with Diaperoecia (Taylor et al. 2015).

#### Family Tubuliporidae Busk, 1859

## Tubulipora glomerata Hutton, 1873

Tubulipora glomerata Hutton, 1873, p. 103.

Tubulipora fungia Couch, 1844, p. 107: Hutton 1877, p. 361.

*Tubulipora glomerata* Hutton, 1873: Hutton 1880, p. 198; Hutton 1891, p. 107; Hutton 1904, p. 199.

<u>Description</u>: "Encrusting, irregular, wart-shaped, thick; tubes crowded, irregularly placed." (Hutton, 1873, p. 103)

<u>Material</u>: NHMUK has several specimens of *Tubuliporafungia* Couch (e.g. 1875.5.29.40), all from the north Atlantic (Labrador, UK, Norway, Faroes).

<u>Comments</u>: It is unlikely that the material from New Zealand was *T. fungia*; we have found no Pacific specimens. With no reference to *T. glomerata* since 1904, a minimal description, no figure, and no type (possibly no specimens at all), its status is *species inquirenda*.

## Tubulipora? disposita (Hutton, 1873)

Alecto disposita Hutton, 1873, p. 103.

Alecto disposita Hutton, 1873: Hutton 1880, p. 198.

Idmonea serpens Linnaeus: Hutton 1891, p. 102.

<u>Description</u>: "Slightly branched, irregular; cells prominent, arranged in parallel rows; margin defined." (Hutton 1873 p. 103)

Material: none found

Comments: In synonymising A. disposita with "Idmonea serpens" it seems apparent that

Hutton's species may have belonged to *Tubulipora*. *Idmonea serpens* Linnaeus has long been recognised as a junior subjective synonymy of now-called *Tubulipora liliacea* (Pallas) (Harmer 1899; Hayward and Ryland 1985), but no material in this Atlantic species has been found from New Zealand. With no material, brief description, and no further references, the species' status is *inquirenda*.

#### 5. Conclusions

Captain F.W. Hutton was a true natural scientist, publishing widely in geology, evolution, and cataloguing many plant and animal taxa in his adopted home of New Zealand. Despite not specialising in the study of Bryozoa, and only mentioning them in five of his 620 publications, he was able to identify and recognise many as new. These, and the associated specimens, persist as a legacy to this dedicated naturalist.

In particular: eighteen New Zealand species listed here are well-known, well-used species with valid names and well-defined characters. Some of them are extremely common and important ecosystem engineers (e.g., *Cinctipora elegans*, *Hippomenella vellicata*, *Celleporaria agglutinans*). Along the way, we have encountered confusion regarding the type specimens, which we have tried to resolve. Three of Hutton's species are suitable for *nomen dubium* or *inquirenda* status: we have been unable to find specimens in collections, there are no figures, and the names are no longer in use. There are also species which would repay a more detailed investigation (here given as *species inquirenda*). We hope that this catalogue inspires taxonomists to take on some of the challenges posed by the bryozoans of Captain F. W. Hutton.

# 6. Acknowledgements

We thank the Hocken Library, University of Otago for images of F.W. Hutton and Otago Museum. We are very grateful to the Otago Museum for access to the Hutton collection, particularly Kane Fleury and Emma Burns, and to Dr. Bruce Marshall, Te Papa Tongarewa National Museum of New Zealand for access to the New Zealand national collections. We thank Paul Taylor, Natural History Museum, London, UK for scanning electron microscopy of some critical specimens; he and an anonymous reviewer provided helpful suggestions on the manuscript.

#### References

Allman, G.J. 1856. A Monograph of the Freshwater Polyzoa, including all the known species, both British and foreign. The Ray Society, London.

Androsova, E.I. 1968. Bryozoans of the orders Cyclostomata and Ctenostomata of the Antarctic and Subantarctic. *Issledovaniya Fauny Morei* **6**(14), 35–84. [In Russian. Transl. Israel Progrn scient. Transl., Jerusalem No. 5659: 33–83, by Gordon, E.D.,

- Mercado, A. & Raveh, M., Rezultaty Biologichestikh Issledovaniy Sovetskoy Antarkticheskoy ...]
- Bassler, R.S. 1953. *Treatise on Invertebrate Paleontology Part G. Bryozoa*. The Geological Society of America, Boulder, and The University of Kansas, Lawrence.
- Batson, P.B. and Probert, P.K. 2000. Bryozoan thickets off Otago Peninsula. *New Zealand Fisheries Assessment Report* **2000/46**, 1–31.
- Boardman, R.S., McKinney, F.K. and Taylor, P.D. 1992. Morphology, anatomy and systematics of the Cinctiporidae, new family (Bryozoa: Stenolaemata). *Smithsonian Contributions to Paleobiology* **70**, 1–81.
- Bock, P. and Gordon, D. 2019a. World List of Bryozoa. *Antarctothoa buskiana* (Hutton, 1873). Accessed through: World Register of Marine Species at: <a href="http://www.marinespecies.org/aphia.php?p=taxdetails&id=850358">http://www.marinespecies.org/aphia.php?p=taxdetails&id=850358</a> on 2019-07-30
- Bock, P. and Gordon, D. 2019b. World List of Bryozoa. *Antarctothoa cancer* (Hutton, 1873). Accessed through: World Register of Marine Species at: <a href="http://www.marinespecies.org/aphia.php?p=taxdetails&id=850337">http://www.marinespecies.org/aphia.php?p=taxdetails&id=850337</a> on 2019-07-29
- Bock, P.E., Taylor, P.D., Hayward, P.J. and Gordon, D.P. 2018. Class Stenolaemata, Order Cyclostomata, pp. 1–32. *In P.L. Cook*, P.E. Bock, D.P. Gordon and H.J. Weaver (eds) *Australian Bryozoa Volume 2: Taxonomy of Australian Families*. CSIRO, Clayton South.
- Borg, F. 1926. Studies on Recent cyclostomatous Bryozoa. *Zoologiska Bidrag fran Uppsala* **10**, 181–507.
- Borg, F. 1944. The stenolaematous Bryozoa. *Further Zoological Results of the Swedish Antarctic Expedition 1901–1903* **3**(5), 1–276, 16 pls.
- Bradstock, M. and Gordon, D.P. 1983. Coral-like bryozoan growths in Tasman Bay, and their protection to conserve commercial fish stocks. *New Zealand Journal of Marine and Freshwater Research* **17**, 159–163.
- Bronn, H.G. 1825. System der urweltlichen Pflanzenthiere durch Diagnose, Analyse und Abbildung der Geschlechter erlautert. J.C.B. Mohr, Heidelberg.
- Brown, D.A. 1952. *The Tertiary Cheilostomatous Polyzoa of New Zealand*. Trustees of the British Museum (Natural History), London.
- Brown, D.A. 1954. Polyzoa from a submerged limestone off the Three Kings Islands, New Zealand. *Annals and Magazine of Natural History*, ser. 12, **7**, 415–437.
- Busk, G. 1852. An account of the Polyzoa, and sertularian zoophytes, collected in the voyage of the Rattlesnake, on the coasts of Australia and the Louisiade Archipelago, &c., pp. 343–402. In J. MacGillvray (ed.) Narrative of the Voyage of H.M.S. Rattlesnake, commanded by the late Captain Owen Stanley . . . 1846–1850; including discoveries and surveys in New Guinea, the Louisiade Archipelago, etc., to which is added the account of Mr E. B. Kennedy's expedition for the exploration of the Cape York Peninsula [including Mr W. Carron's narrative]. Volume 1. T.W. Boone, London.
- Busk, G. 1854. *Catalogue of marine Polyzoa in the Collection of the British Museum, II. Cheilostomata (part)*. Trustees of the British Museum (Natural History), London.

- Busk, G. 1859. *A Monograph of the Fossil Polyzoa of the Crag*. The Paleontographical Society, London.
- Busk, G. 1861. Zoophytology. Descriptions of new or imperfectly known Polyzoa. No.1. *Quarterly Journal of Microscopical Science*, n.s. **1**, 153–156.
- Busk, G. 1875. *Catalogue of marine Polyzoa in the collection of the British Museum, III. Cyclostomata*. Trustees of the British Museum (Natural History), London.
- Busk, G. 1884. Report on the Polyzoa collected by H.M.S. Challenger during the years 1873–76. Part 1. The Cheilostomata. *Report on the Scientific Results of the Voyage of H.M.S. Challenger*, *Zoology* **10**(30), i–xxiv, 1–216, 36 pls.
- Canu, F. 1918. Les ovicelles des Bryozoaires cyclostomes. Etudes sur quelques familles nouvelles et anciennes. *Bulletin de la Société Géologique de France*16, 324–335.
- Carson, S. and Morris R. 2017. *Collins Field Guide to the New Zealand Seashore*. Harper Collins, Auckland.
- Cook, P.L. 1964. Notes on the Flustrellidridae (Polyzoa, Ctenostomata). *Annals and Magazine of Natural History* **7**, 279–300.
- Cook, P.L., Bock, P.E. and Gordon, D.P. 2018. Class Gymnolaemata, Order Ctenostomata, pp. 33–60. *In P.L. Cook*, P.E. Bock, D.P. Gordon and H.J. Weaver (eds) *Australian Bryozoa Volume 2: Taxonomy of Australian Families*. CSIRO, Clayton South.
- Couch, R.Q. 1844. A Cornish fauna: being a compendium of the natural history of the county intended to form a companion to the collection in the Royal Institution of Cornwall. Part III. The zoophytes and calcareous corallines. The Royal Institution of Cornwall, Truro.
- Dawson, E.W. 1994. F.W. Hutton (1836–1905). Pioneer New Zealand naturalist: a bibliography & taxonomic analysis. *Occasional Papers of the Hutton Foundation New Zealand* 5, 1–149.
- Gordon, D.P. 1967. A report on the ectoproct Polyzoa of some Auckland shores. *Tane (Journal of the Auckland University Field Club)* **13**, 43–76.
- Gordon, D.P. 1984. The marine fauna of New Zealand: Bryozoa: Gymnolaemata from the Kermadec Ridge. *New Zealand Oceanographic Institute Memoir* **91**, 1–198.
- Gordon, D.P. 1986. The marine fauna of New Zealand: Bryozoa: Gymnolaemata (Ctenostomata and Cheilostomata Anasca) from the western South Island continental shelf and slope. *New Zealand Oceanographic Institute Memoir* **95**, 1–121.
- Gordon, D.P. 1989. The marine fauna of New Zealand: Bryozoa: Gymnolaemata (Cheilostomida Ascophorina) from the western South Island continental shelf and slope. *New Zealand Oceanographic Institute Memoir* **97**, 1–158.
- Gordon, D.P. 2020. New Hippothoidae from Australasia. Zootaxa 4750, 451476.
- Gordon D.P. and Mawatari S. F. 1992. Atlas of marine-fouling Bryozoa of New Zealand ports and harbours. *New Zealand Oceanographic Institute Miscellaneous Publication* **107**, 1–52.
- Gordon, D. P. and Mills, S. 2016. *Bountiful Bryozoans: a guide to the bryozoans of New Zealand*, Version 1, 2016. National Institute of Water and Atmosphere, New Zealand. Gordon, D.P. and Parker, S.A. 1991. Discovery and identity of 110-year-old Hutton

- collection of South Australian Bryozoa. *Records of the South Australian Museum* **25**, 121–128.
- Gordon, D. P. and Spencer Jones, M. 2013. The amathiiform Ctenostomata (phylum Bryozoa) of New Zealand including four new species, two of them of probable alien origin. *Zootaxa* **3647**, 75–95.
- Gordon, D.P., Stuart, I.G. and Collen, J.D. 1994. Bryozoan fauna of the Kaipuke Siltstone, northwest Nelson: a Miocene homologue of the modern Tasman Bay coralline bryozoan grounds. *New Zealand Journal of Geology and Geophysics* **36**, 239–247.
- Gordon, D.P., Taylor, P.D. and Bigey, F.P. 2009. Phylum Bryozoa moss animals, sea mats, lace corals, pp. 271–297. *In D.P. Gordon (ed.) New Zealand Inventory of Biodiversity. Volume One. Kingdom Animalia: Radiata, Lophotrochozoa, Deuterostomia.* Canterbury University Press, Christchurch.
- Hamilton, A. 1898. A list of Recent and fossil Bryozoa collected in various parts of New Zealand. *Transactions of the New Zealand Institute* **30**, 192–199.
- Harmer, S.F. 1899. On the development of *Tubulipora*, and on some British and northern species of this genus. *Quarterly Journal of Microscopical Science*, n.s., **41**,73–157, pls 8–10.
- Harmer, S.F. 1915. The Polyzoa of the Siboga Expedition. Part 1. Entoprocta, Ctenostomata and Cyclostomata. *Siboga Expeditie* 28a, i–vi, 1–180, pls. 1–12.
- Hayward, P.J. and Ryland, J.S. 1985. Cyclostome bryozoans. *Synopses of the British Fauna*, n.s., **34**, 1–147.
- Hincks, T. 1879. On the classification of the British Polyzoa. *Annals and Magazine of Natural History*, ser. 5, **3**, 153–164.
- Hincks, T. 1880. A History of the British Marine Polyzoa. Van Voorst, London.
- Hincks, T. 1882. Contributions towards a general history of the marine Polyzoa. X. Foreign Cheilostomata (miscellaneous). *Annals and Magazine of Natural History*, ser. 5, **10**, 160–170, pls 7–8.
- Hincks, T. 1883. Contributions towards a general history of the marine Polyzoa. XI. Foreign Cheilostomata (miscellaneous). *Annals and Magazine of Natural History*, ser. 5, **11**, 193–202, pls 6–7.
- Hincks, T. 1885. Contributions towards a general history of the marine Polyzoa. XIV. Polyzoa from New Zealand and Australia. XV. Cheilostomata Miscellanea. *Annals and Magazine of Natural History*, ser. 5, **15**, 244–257, pls 7–9.
- Hughes, R.N., Gómez, A., Wright, P.H., Moyano, H.I., Cancino, J.M, Carvalho, G.R. and Lunt, D.H. 2008. Molecular phylogeny supports division of the 'cosmopolitan' taxon *Celleporella* (Bryozoa; Cheilostomata) into four major clades. *Molecular Phylogenetics and Evolution* **46**, 369–374.
- Hutton, F.W. 1873. Catalogue of the Marine Molluscs of New Zealand, with Diagnoses of Species. Dominion Museum, Wellington.
- Hutton, F.W. 1877. Corrections and additions to the list of Polyzoa in the Catalogue of the Marine Mollusca of New Zealand (1873). *Transactions of the New Zealand Institute* **9**, 358–361.

- Hutton, F.W. 1878. On some South Australian Polyzoa. *Papers and Proceedings and Report of the Royal Society of Tasmania for 1877–1878*, 23–25.
- Hutton, F.W. 1880. *Manual of New Zealand Mollusca*. New Zealand Geological Survey, Wellington
- Hutton, F.W. 1891. Revised List of the Marine Bryozoa of New Zealand. *Transactions of the New Zealand Institute* **23**, 102–107.
- Hutton, F.W. 1904. *Index Faunae Novae Zealandiae*. Philosophical Institute of Canterbury New Zealand, Dulau & Co., London.
- Jelly, E.C. 1889. Synonymic Catalogue of Marine Bryozoa. Dulau & Co., London.
- Johnston, J. 1838. *A History of the British Zoophytes*. W.H. Lizars, Edinburgh, London & Dublin.
- Jullien, J. 1888. Bryozoaires. *Mission scientifique du Cap Horn 1882–1883* **6** (Zoologie 3), 1–92, 15 pls.
- Krauss, C.F.F. 1837. Beitrag zur Kenntniss der Corallineen und Zoophyten der Südsee, nebst abbildungen der neuen Arten. E. Schweizerbart, Stuttgart, 37 p., 1 pl.
- Levinsen, G.M.R. 1909. *Morphological and Systematic Studies on the Cheilostomatous Bryozoa*. Nationale Forfatterers Forlag, Copenhagen.
- Linnaeus, C. 1767. Systema Naturae per Regna tria Naturae, secundum Classes, Ordines, Genera, Species, cum characteribus. Differentiis, synonymis, locis. Tomus 2. Ed. 12, reformata. Laurentiae Salvii, Holmiae.
- Liversidge, A. 1905. Obituary Notice: Captain Hutton F.R.S. *Journal of the Proceedings of the Royal Society of New South Wales* **39**, 139–141.
- MacGillivray P.H. 1869. Descriptions of some new genera and species of Australian Polyzoa; to which is added a list of species found in Victoria. *Transactions and Proceedings of the Royal Society of Victoria* **9**, 126–148.
- MacGillivray, P.H. 1879. [Polyzoa.] pp. 15–35, pls 24–26. *In* F. McCoy (ed.) *Prodromus of the Zoology of Victoria*. Vol. 1, Decade 3. Government Printer, Melbourne.
- MacGillivray, P.H. 1895. A monograph of the Tertiary Polyzoa of Victoria. *Transactions of the Royal Society of Victoria*, n.s., **4**, 1–166, pls 1–22.
- Macken, J. 1956. Studies on the Recent Bryozoa of New Zealand: I On some members of the Ctenostomata. *Records of the Dominion Museum* **3**, 19–26.
- Macken, J.E. 1958. Studies on the Recent Bryozoa of New Zealand: II a preliminary checklist of marine Bryozoa from Cook Strait. *Records of the Dominion Museum* 3, 101–107.
- Marshall, B.A. 1995. Molluscan and brachiopod taxa introduced by F.W. Hutton in the New Zealand Journal of Science. *Journal of the Royal Society of New Zealand* **25**, 495–500.
- Mason, A. 2004. Hutton, Frederick Wollaston. *Oxford Dictionary of National Biography*. Oxford University Press, Oxford. <a href="https://doi.org/10.1093/ref:odnb/34079">https://doi.org/10.1093/ref:odnb/34079</a>
- Milne-Edwards, H. 1838. Mémoire sur les Crisies, les Hornères et plusieurs autres Polypes. *Annals des Sciences naturelles* **9**, 193–238.
- Parton, H.N. 1993. Hutton, Frederick Wollaston. Dictionary of New Zealand Biography,

- Vol 2. *Te Ara the Encyclopedia of New Zealand*. https://teara.govt.nz/en/biographies/2h59/hutton-frederick-wollaston (accessed 5 June 2019)
- Powell, N.A. 1967. Polyzoa (Bryozoa) Ascophora from north New Zealand. *Discovery Reports* **34**, 199–393, 17 pls.
- Probert, P.K., Batham E.J. and Wilson, J.B. 1979. Epibenthic macrofauna off southeastern New Zealand and mid-shelf bryozoan dominance. *New Zealand Journal of Marine and Freshwater Research* **13**, 379–392.
- Russell, B.C. 1996. Type specimens of New Zealand fishes described by Captain F.W. Hutton F.R.S. (1836–1905). *Journal of the Royal Society of New Zealand* **26**, 215–236.
- Ryland, J.S. 1975. Parameters of the lophophore in relation to populations structure in a bryozoan community, pp. 363–393. *In* H. Barnes (ed.) *Proceedings of the 9th European Marine Biology Symposium*. Aberdeen University Press, Aberdeen.
- Smith, A.M. and Girvan, E. 2010. Understanding a bimineralic bryozoan: Skeletal structure and carbonate mineralogy of *Odontionella cyclops* (Foveolariidae: Cheilostomata: Bryozoa) in New Zealand. *Palaeogeography*, *Palaeoclimatology*, *Palaeoecology* **298**, 113–122.
- Smith, A.M., Taylor, P.D. and Spencer, H.G. 2008. Resolution of taxonomic issues in the Horneridae (Bryozoa: Cyclostomata), pp. 359–411. *In* P.N. Wyse Jackson and M.E. Spencer Jones (eds) *Annals of Bryozoology* 2, International Bryozoology Association, Dublin.
- Smith, A.M., Batson, P.B., Waeschenbach, A., Taylor, P.D., Jenkins, H., and Gordon, D.P. in prep. Unexpected high trans-Tasman species diversity of the bryozoan family Horneridae (Cyclostomata: Cancellata).
- Smitt, F.A. 1867. Kritisk förteckning öfver Skandinaviens Hafs-Bryozoer. II. *Öfversigt af Kongliga Vetenskaps-Akademiens Förhandlingar* **23** (Suppl.), 395–534, pls 3–13.
- Stenhouse, J. 1990. Darwin's Captain: F.W. Hutton and the nineteenth century Darwinian debate. *Journal of the History of Biology* **23**, 411–442.
- Taylor, P.D., Waeschenbach, A. and Florence, W.K. 2011. Phylogenetic position and systematics of the bryozoan *Tennysonia*: further evidence for convergence and plasticity in skeletal morphology among cyclostome bryozoans. *Zootaxa* **3010**, 58–68.
- Taylor, P.D, Waeschenbach, A., Smith, A.M. and Gordon, D.P. 2015. In search of phylogenetic congruence between molecular and morphological data in bryozoans with extreme adult skeletal heteromorphy. *Systematics and Biodiversity* **13**, 525–544.
- Thomson, C.W. 1858. On new genera and species of Polyzoa in the collection of Professor W.H. Harvey. *Natural History Review and Quarterly Journal of Science* **5** (*Proceedings of Societies*), 134–147.
- Thomson, G.M. 1885. Biographical notices. II.—Frederick Wollaston Hutton. *New Zealand Journal of Science* **2**, 301–306.
- Uttley, G.H. 1949. The Recent and Tertiary Polyzoa (Bryozoa) in the collection of the Canterbury Museum, Christchurch. *Records of the Canterbury Museum* 5, 167–192, pls 34–39.
- Uttley, G.H. and Bullivant, J.S. 1972. Biological Results of the Chatham Islands 1954

- Expedition. Part 7. Bryozoa Cheilostomata. *New Zealand Oceanographic Institute Memoir* **57**, 1–61.
- Waters, A.W. 1881. On fossil chilostomatous Bryozoa from south-west Victoria, Australia. *Quarterly Journal of the Geological Society of London* **37**, 309–347, pls 14–18.
- Waters, A.W. 1882. On fossil chilostomatous Bryozoa from Mount Gambier, South Australia. *Quarterly Journal of the Geological Society of London* **38**, 257–276, pls 7–9.
- Waters, A.W. 1887. On Tertiary chilostomatous Bryozoa from New Zealand. *Quarterly Journal of the Geological Society of London* **43**, 40–72, pls 6–8.
- Whitten, R.F. 1979. Systematics and Ecology of Northern Hauraki Gulf Bryozoa. PhD Thesis, unpublished, Geology, University of Auckland, 512 pp.
- Winston, J.E. 2005. Re-description and revision of Smitt's "Floridan Bryozoa" in the collection of the Museum of Comparative Zoology, Harvard University. *Virginia Museum of Natural History Memoir* 7, i–x, 1–147.
- Wood, A.C.L., Probert, P.K., Rowden, A.A. and Smith, A.M. 2012. Complex habitat generated by marine bryozoans: a review of its distribution, structure, diversity, threats and conservation. *Aquatic Conservation: Marine and Freshwater Ecosystems* 22, 547–563.

## Appendix Table: All bryozoans from Hutton's publications

Ordered by higher taxon and then alphabetically; inq. = species inquirenda. Clues to actual or likely identity (column 5) are found in: Hutton's later works (1891, 1904); the known or likely provenance of specimens (Otago and Wellington); published synonymies (Brown 1952; Gordon 1984, 1986, 1989; Gordon and Parker 1991; Gordon and Spencer Jones 2013), and examination of Hutton specimens in the Otago Museum and NMNZ (Te Papa Tongarewa). In some instances (e.g. Halophila johnstonii, Catenicella perforata), Hutton cited Busk's (1852) attributions of species to New Zealand that are not actually known in the fauna (ditto for Hamilton 1898); Hutton did not see specimens of all the species recorded in his lists.

Hutton Citation	Hutton Species Attribution	Basis of Hutton Record	Hutton's Comparative Geographical Attribution	Likely Current Identity
ENTOPROCTA				
Hutton 1904, p. 293	Pedicellinopsis gracilis Sars	Hilgendorf, Trans New Zealand Inst xxx: 218		Barentsia matsushimana or Barentsia sp.
PHYLACTOLAEMATA				
Hutton 1873, p. 104; Hutton 1880, p. 179; Hutton 1904, p. 293	Plumatella aplinii MacGillivray	MacGillivray, Trans Roy Soc Vic 1860:204	Homebush Creek, Malvern Hills, under stones, Australia	Plumatella bushnelli?
Hutton 1904, p. 293	Plumatella repens Allman	Hamilton, Trans New Zealand Inst xii: 302		Plumatella repens
CYCLOSTOMATA				
Hutton 1873, p. 103; Hutton 1880, p. 198	Alecto disposita	sp. nov. Hutton 1873		Tubulipora? disposita inq.
Hutton 1873, p. 103; Hutton 1880, p. 198	Alecto racemosa	sp. nov. Hutton 1873		'Hastingsia'? racemosa
Hutton 1873, p. 103; Hutton 1880, p. 198; Hutton 1891, p. 107; Hutton 1904, p. 299	Cinctipora elegans	gen. nov., sp. nov. Hutton 1873		Cinctipora elegans
Hutton 1873, p. 101	Crisia aculeata Hassall	Johnston, Brit Zooph: 285	Lyall Bay, Europe	Crisia setosa
Hutton 1891, p. 106	Crisia denticulata var. patagonica d'Orbigny	Busk, Cat Mar Polyz BM iii:.8		Crisia margaritacea?
Hutton 1873, p. 100	<i>Crisia eburnea</i> Linnaeus	Johnston, Brit Zooph: 283	Europe, California	<i>Crisia</i> sp.
Hutton 1876, p. 360; Hutton 1880, p. 195; Hutton 1891, p. 106; Hutton 1904, p. 298	<i>Crisia edwardsiana</i> d'Orbigny	Busk, Cat Cyclost Polyz BM 1875: 5	Lyall Bay, Australia, S America	Bicrisia edwardsiana
Hutton 1880, p. 195; Hutton 1904, p. 298	Crisia patagonica or Crisia denticulata var. patagonica d'Orbigny	Voy Amer Merid, Polypiers: 7	Lyall Bay, S America	Crisia margaritacea?

Hutton 1890, p. 107; Hutton 1904, p. 298	Crisina hochstetteriana Stoliczka	Stoliczka, Voy Novara: 113		Idmidronea? sp. 1
Hutton 1880, p. 199; Hutton 1890, p. 107; Hutton 1904, p. 299	Defrancheia dentata also spelled Defranceia	sp. nov. Hutton 1880	Stewart Island	Telopora dentata
Hutton 1890, p. 107; Hutton 1904, p. 299	Diastopora patina (Lamarck)	Gray in Dieff NZ ii: 295		Plagioecia sp.
Hutton 1890, p. 107; Hutton 1904, p. 299	Diastopora perangulata Waters	Waters, Quart Jnl Geol Soc 43: 343		Plagioecia? sp.
Hutton 1904, p. 299	Diastopora sarniensis Norman	Norman, Ann Mag Nat Hist 3 xiii: 89		Plagioecia sarnienis
Hutton 1904, p. 299	Diastopora suborbicularis Hincks	Hincks, Brit Mar Pol: 464		Microeciella cf. ridleyi
Hutton 1880, p. 199	Discoporella ciliata Busk	Busk, Cat Mar Polyz BM iii: 31	Cape of Good Hope	Disporella pristis
Hutton 1878, p. 25	Discoporella fimbriatae Busk	Busk, Cat Mar Polyz BM iii: 32	Gulf St Vincent, South Australia; S America	Disporella pristis
Hutton 1873, p. 104; Hutton 1877, p. 361	Discoporella hispida Johnson	Johnson, Brit Zooph: 268		Disporella pristis
Hutton 1877, p. 361; Hutton 1878, p. 25; Hutton 1880, p. 199	Discoporella novae-zealandiae Busk	Cat Mar Polyz BM iii: 32	Gulf St Vincent, South Australia	Disporella novaehollandiae
Hutton 1891, p. 107; Hutton 1904, p. 299	Entalophora intricaria Busk	Cat Mar Polyz BM iii: 22		Diaperoecia sp. 1
Hutton 1891, p. 107; Hutton 1904, p. 299	Entalophora purpurascens	sp. nov. Hutton 1876		Diaperoecia purpurascens
Hutton 1891, p. 107; Hutton 1904, p. 299	Entalophora raripora d'Orbigny	Stoliczka, Voy Novara: 102		Diaperoecia sp. 2
Hutton 1891, p. 107	Fascicularia tubipora Busk	Busk, Crag Pol: 130; Waters, Quart Jnl Geol Soc 43: 344		Fasciculipora fruticosa?
Hutton 1891, p. 107	Heteropora pelliculata Waters	Waters, Jnl Roy Micr Soc ii: 390		'Heteropora' neozelanica
Hutton 1891, p. 107; Hutton 1904, p. 299	Hornera foliacea MacGillivray	Busk, Cat Mar Polyz BM iii: 19;		Hornera foliacea
Hutton 1904, p. 299	Hornera frondiculata Lamouroux	Hamilton, Trans New Zealand Inst xxx: 197		Hornera foliacea
Hutton 1873, p. 101; Hutton 1877, p. 360	Hornera gouldiana Busk	Busk, Crag Poly: 95	Chatham Is, Australia?	Hornera foliacea
Hutton 1873, p. 101; Hutton 1876, p. 360	Hornera squamosa	sp. nov. Hutton 1873	Chatham Islands only	Hornera foliacea

	1			
Hutton 1873, p. 101; Hutton 1880, p. 197; Hutton 1891, p. 107; Hutton 1904, p. 299	Hornera striata Milne Edwards	Stoliczka, Voy Novara: 107		Hornera robusta?
Hutton 1873, p. 102; Hutton 1880, p. 196	Idmonea giebeliana Stoliczka	Stoliczka, Voy Novara: 115		Hastingsia giebeliana
Hutton 1877, p. 361	Idmonea marionensis Busk	Busk, Cat Mar Polyz BM iii: 13	fossil, Orakei	Exidmonea? sp.
Hutton 1890, p. 106; Hutton 1904, p. 298	<i>Idmonea milneana</i> d'Orbigny	Stoliczka, Voy Novara: 114		Nevianipora? sp.
Hutton 1877, p. 360; Hutton 1880, p. 196; Hutton 1890, p. 106; Hutton 1904, p. 298	Idmonea radians (Lamarck)	Busk, Cat Mar Polyz BM iii: 11	NZ	Crisina? sp.
Hutton 1878, p. 25;	Idmonea radians (Lamarck)	Busk, Cat Mar Polyz BM iii: 11	Australia	Mesonea radians
Hutton 1891, p. 106; Hutton 1904, p. 298	Idmonea ramosa (d'Orbigny)	Waters, Quart Jnl Geol Soc 43: 339		Platonea sp.
Hutton 1891, p. 107; Hutton 1904, p. 298	Idmonea serpens (Linnaeus)	Busk, Cat Mar Polyz BM iii:25		Tubulipora? sp.
Hutton 1904, p. 299	Lichenopora clypeiformis d'Orbigny	Hamilton, Trans New Zealand Inst xxx: 197		indeterminate
Hutton 1891, p. 107; Hutton 1904, p. 299	Lichenopora holdsworthii Busk	Busk, Cat Mar Polyz BM iii: 33		Disporella novaehollandiae?
Hutton 1891, p. 107; Hutton 1904, p. 299	Lichenopora neozelanica [sic] Busk	Busk, Cat Mar Polyz BM iii: 32		Disporella novaehollandiae
Hutton 1904, p. 299	Lichenopora pristis MacGillivray	MacGillivray, Cat Vic Poly: 336		Disporella pristis
Hutton 1873,, p. 103	Patinella verrucaria Milne-Edwards	Gray in Dieff NZ ii: 295	NZ	Disporella? sp.
Hutton 1873, p. 102; Hutton 1877, p. 361	Pustulipora delicatula Busk	Busk, Crag Poly: 108	Australia	non-bryozoan
Hutton 1873, p. 102; Hutton 1880, p. 197	Pustulipora haastiana Stoliczka	Stoliczka, Voy Novara: 102	Common	Diaperoecia purpurascens
Hutton 1877, p. 361; Hutton 1880, p. 197	Pustulipora parasitica Busk	Busk, Cat Mar Polyz BM iii: 21	Bass Strait	Diaperoecia parasitica
Hutton 1873, p. 102; Hutton 1877, p. 361; Hutton 1880, p. 198	Pustulipora porcellanica	sp. nov. Hutton 1873	Lyall Bay	Galeopsis porcellanicus
Hutton 1878, p. 25	Pustulipora porcellanica	sp. nov. Hutton 1873	South Australia	Galeopsis victoriensis?

Hutton 1873, p. 102; Hutton 1877 p 361	Pustulipora proboscidea Milne-Edwards			Diaperoecia purpurascens
Hutton 1877 p 361; Hutton 1880, p. 198	Pustulipora purpurascens	sp. nov. Hutton 1876		Diaperoecia purpurascens
Hutton 1878, p. 25; Hutton 1880, p. 197	Retihornera foliacea MacGillivray	MacGillivray, Cat Vic Poly	Chatham Is; Gulf St Vincent, South Australia	Hornera foliacea
Hutton 1880, p. 197	Retihornera gouldiana Busk	Busk, Crag Polyz: 95	Chatham Is, Australia	Hornera foliacea
Hutton 1904, p. 299	Stromatopora major Johnston	Hamilton ,Trans New Zealand Inst xxx: 197		Annectocyma sp.
Hutton 1891, p. 107; Hutton 1904, p. 299	Stromatopora racemosa	sp. nov. Hutton 1873		'Hastingsia'? racemosa
Hutton 1891, p. 107; Hutton 1904, p. 299	Supercystis digitata d'Orbigny	Busk, Cat Mar Polyz BM iii: 37		Telopora lobata?
Hutton 1873, p. 103; Hutton 1877, p. 361	Tennysonia stellata	non-Busk but no new name given		Telopora dentata
Hutton 1891, p. 107; Hutton 1904, p. 299	Tubulipora biduplicata Waters	Waters, Quart Jnl Geol Soc 43: 343		Desmediaperoecia biduplicata
Hutton 1878, p. 25; Hutton 1880, p. 197	Tubulipora flabellaris Johnston	Johnston, Brit Zooph: 274	Gulf St Vincent, South Australia	Tubulipora sp.
Hutton 1873, p. 103; Hutton 1877, p. 361; Hutton 1880, p. 198; Hutton 1891, p. 107; Hutton 1904, p. 199.	Tubulipora glomerata	sp. nov. Hutton 1873		Tubulipora glomerata inq.
CTENOSTOMATA				
Hutton 1891, p. 107; Hutton 1904, p. 294	Amathia swainsoni	sp. nov. Hutton 1873		Amathia biseriata
Hutton 1891, p. 107; Hutton 1904, p. 293	Flustrella binderi Harvey	Busk, QJMS i: 156		Elzerina binderi
CHEILOSTOMATA				
Hutton 1904, p. 298	Adeonellopsis parvipunctata [sic] MacGillivray	Hamilton, Trans New Zealand Inst xxx: 196		Adeonellopsis gemina
Hutton 1880, p. 184; Hutton 1891, p. 103; Hutton 1904, p. 294	Aetea dilatata Busk	Busk, Cat Pol BM i: 31	Torres Strait, Foveaux Strait	Aetea dilatata
Hutton 1891, p. 103	Beania bilaminata (Hincks)	Hincks, Ann Mag Nat Hist 5 vii: 44		Beania bilaminata
Hutton 1891, p. 103;	Beania elongata (Hincks)	Hincks, Ann Mag Nat Hist 5 xv: 244		Beania elongata

Hutton 1891, p. 103;	Beania inermis (Busk)	Busk, Cat Mar Polyz BM i: 54		<i>Beania</i> n. sp. 1
Hutton 1891, p. 103;	Beania magellanica (Busk)	Busk, Cat Mar Polyz BM i :54		Beania magellanica + serrata
Hutton 1873, p. 91; Hutton 1880, p. 185	Beania swainsoni	sp. nov. Hutton 1873	Coll of W Swainson	Amathia biseriata
Hutton 1873, p. 92; Hutton 1880, p. 186; Hutton 1891, p. 103; Hutton 1904, p. 295	<i>Bicellaria tuba</i> Busk	Busk, Cat Mar Polyz BM i: 42	Lyall Bay, Bass Strait 45 fathoms	<i>Cornucopina</i> sp.
Hutton 1891, p. 103; Hutton 1904, p. 295	Bugula avicularia (Linnaeus)	Busk, Cat Mar Polyz BM i: 45		Bugula stolonifera?
Hutton 1873, p. 93; Hutton 1880, p. 186; Hutton 1891, p. 103; Hutton 1904, p. 295	Bugula dentata (Lamouroux)	Busk, Cat Mar Polyz BM i: 46	NZ, Australia, South Australia, S Africa	Virididentula dentata
Hutton 1891, p. 103; Hutton 1904, p. 295	Bugula johnstoniae (Gray)	Gray in Dieffenbach NZ ii: 292		<i>Bugula</i> sp.
Hutton 1873, p. 92; Hutton 1880, p. 186; Hutton 1891, p. 103; Hutton 1904, p. 295	Bugula neritina (Linnaeus)	Busk, Cat Mar Polyz BM i: 44	Lyall Bay, Australia, Red Sea, Auckland Islands, Rio de Janeiro	Bugula neritina
Hutton 1873, p. 93; Hutton 1877, p. 359; Hutton 1880, p. 186; Hutton 1904, p. 295	Bugula prismatica Gray	Gray in Dieffenbach NZ ii: 292	Motanau Canterbury, Ocean Beach Dunedin, NZ	Bugula prismatica
Hutton 1873, p. 91; Hutton 1880, p. 185; Hutton 1904, p. 295	Caberea boryi Audouin	Hamilton, Trans New Zealand Inst xxx: 194	Lyall Bay, England, S Africa, S America, Cumberland Is.	Caberea zelandica
Hutton 1873, p. 92; Hutton 1880, p. 185	Caberea lata Busk	Busk, Cat Mar Polyz BM i: 39	Australia	Amastigia? sp.
Hutton 1891, p. 103; Hutton 1904, p. 295	Caberea lyalli Busk	Busk, Challenger Rpts xxx: 29		Caberea zelandica
Hutton 1891, p. 103; Hutton 1904, p. 295	Caberea rostrata Busk	Busk, Challenger Rpts xxx: 28		Caberea rostrata
Hutton 1878, p. 23	Caberea rudis Busk	Busk, Cat Mar Polyz BM i:38	Gulf St Vincent, South Australia	Caberea dichotoma
Hutton 1891, p. 103; Hutton 1904, p. 294	Caberea texta (Lamarck)	Hincks, Ann Mag Nat Hist 5 viii: 50		Amastigia? sp.
Hutton 1877, p. 360; Hutton 1880, p. 189; Hutton 1891, p. 104; Hutton 1904, p. 296	Calwellia bicornis Wyville Thomson	Wyville Thomson, Nat Hist Rev 1858 i: 91	NZ	Calwellia bicornis

Hutton 1873, p. 94; Hutton 1880, p. 187	Carbasea cyathiformis MacGillivray	MacGillivray, Trans Phil Inst Vict 1859, p. 97	Lyall Bay, Australia	'Carbasea' indivisa
Hutton 1873, p. 94; Hutton 1880, p. 187	Carbasea episcopalis Busk	Busk, Cat Mar Polyz BM ii: 52	Lyall Bay, Bass Strait 45 fathoms	Euthyroides episcopalis
Hutton 1873, p. 94; Hutton 1880, p. 187	Carbasea indivisa Busk	Busk, Cat Mar Polyz BM ii: 53	NZ	'Carbasea' indivisa
Hutton 1904, p. 295	Carbasea moselyi Busk	Busk, Challenger Rpts x: 56		Onchoporoides moseleyi
Hutton 1873, p. 93; Hutton 1880, p. 187	Carbasea pisciformis Busk	Busk, Cat Mar Polyz BM ii: 50	NZ, Cook Strait, South Australia	indeterminate
Hutton 1880, p. 181; Hutton 1891, p. 103; Hutton 1904, p. 294	Catenicella cornuta Busk	Busk, Cat Mar Polyz BM i: 11	NZ, Bass Strait	Cornuticella cornuta
Hutton 1873,, p. 89	Catenicella alata Wyville Thomson	Hamilton, Trans New Zealand Inst xxx: 199	Lyall Bay	Pterocella scutella
Hutton 1873, p. 88; Hutton 1880, p. 180	Catenicella aurita Busk	Busk, Cat Mar Polyz BM i: 8	Cook Strait (Lyall Bay), Campbell Island, Bass Strait	Claviporella aurita
Hutton 1877, p. 359; Hutton 1880, p. 182; Hutton 1891, p. 103; Hutton 1904, p. 294	Catenicella carinata Busk	Busk, Cat Mar Polyz BM i: 12	NZ, Bass Strait	Pterocella scutella
Hutton 1873, p. 88; Hutton 1880, p. 180; Hutton 1891, p. 102; Hutton 1904, p. 294	Catenicella cribraria Busk	Busk, Cat Mar Polyz BM i: 9	Lyall Bay, Bass Strait 45 fathoms	Paracribricellina cribraria
Hutton 1891, p. 103; Hutton 1904, p. 294	Catenicella crystallina Wyville Thomson	Wyville Thomson, Nat Hist Rev 1858		Scalicella crystallina
Hutton 1873, p. 89; Hutton 1880, p. 181; Hutton 1891, p. 103; Hutton 1904, p. 294	Catenicella elegans Busk	Busk, Cat Mar Polyz BM i: 10	Port Cooper, Banks Peninsula, Bass Straits 47 fth, South Africa, Port Dalrymple	Catenicella elegans
Hutton 1877, p. 358; Hutton 1880, p. 181	Catenicella geminata Wyville Thomson	Wyville Thomson, Nat Hist Rev 1858: 147	NZ, Australia	Claviporella aurita
Hutton 1873, p. 88; Hutton 1880, p. 180; Hutton 1891, p. 102; Hutton 1904, p. 294	Catenicella hastata Busk	Busk, Cat Mar Polyz BM i: 7	Lyall Bay, Bass Strait 45 fathoms	Costaticella bicuspis
Hutton 1873, p. 89; Hutton 1880, p. 180; Hutton 1891, p. 102	Catenicella margaritacea Busk	Busk, Cat Mar Polyz BM i: 9	Lyall Bay, Swan Island, Australia	Orthoscuticella margaritacea

Hutton 1878, p. 24	Cellepora tubigera Busk	Busk, Crag Poly: 64		Celleporaria cristata
Hutton 1873, p. 89; Hutton 1880, p. 182; Hutton 1891, p. 103; Hutton 1904, p. 294	Cellularia cuspidata Busk	Busk, Cat Mar Polyz BM i: 19	Lyall Bay, Australia	Bugulopsis monotrypa
Hutton 1880, p. 182	Cellularia monotrypa Busk	Busk, Rattlesnake: 368	NZ, Bass Strait	Bugulopsis monotrypa
Hutton 1904, p. 297	Chorizopora brongniartii Audouin	Hamilton, Trans New Zealand Inst xxx: 195		Chorizopora sp.
Hutton 1904, p. 294	Claviporella aurita Busk	Busk, Cat Mar Polyz BM i: 8		Claviporella aurita
Hutton 1891, p. 103; Hutton 1904, p. 294	Claviporella geminata Wyville Thomson	Wyville Thomson, Nat Hist Rev 1858		Claviporella aurita
Hutton 1904, p. 296	Cribrilina figularis Johnston	Hamilton, Trans New Zealand Inst xxx: 196		Valdemunitella huttoni
Hutton 1891, p. 106; Hutton 1904, p. 296	Cribrilina monoceros Busk	Busk, Challenger Rpts xxx: 133		Arachnopusia unicornis
Hutton 1904, p. 296	Cribrilina radiata Moll	Busk, Challenger Rpts x :131		<i>Cribrilaria</i> sp.
Hutton 1904, p. 295	Diachoris bilaminata Hincks	Hincks, Ann Mag Nat Hist 5 vii: 44		Beania bilaminata
Hutton 1873, p. 94; Hutton 1880, p. 188	Diachoris buskiana	sp. nov. Hutton 1873	Lyall Bay	Antarctothoa buskiana
Hutton 1904, p. 295	Diachoris elongata Hincks	Hincks, Ann Mag Nat Hist 5 xv: 244		Beania elongata
Hutton 1873, p. 94; Hutton 1880, p. 188; Hutton 1904, p. 295	Diachoris inermis Busk	Busk, Cat Mar Polyz BM i: 54	NZ, Straits of Magellan	<i>Beania</i> n. sp. 1
Hutton 1904, p. 295	Diachoris intermedia Hincks	Hincks, Ann Mag Nat Hist 5 viii: 74		Beania intermedia
Hutton 1873, p. 94; Hutton 1880, p. 188; Hutton 1904, p. 295	Diachoris magellanica Busk	Busk, Cat Mar Polyz BM i: 54	NZ, Straits of Magellan	Beania magellanica

Hutton 1878, p. 24	Cellepora tubigera	Busk, Crag Poly:		Celleporaria
11utton 1070, p. 21	Busk	64		cristata
Hutton 1873, p. 89; Hutton 1880, p. 182; Hutton 1891, p. 103; Hutton 1904, p. 294	Cellularia cuspidata Busk	Busk, Cat Mar Polyz BM i: 19	Lyall Bay, Australia	Bugulopsis monotrypa
Hutton 1880, p. 182	Cellularia monotrypa Busk	Busk, Rattlesnake: 368	NZ, Bass Strait	Bugulopsis monotrypa
Hutton 1904, p. 297	Chorizopora brongniartii Audouin	Hamilton, Trans New Zealand Inst xxx: 195		Chorizopora sp.
Hutton 1904, p. 294	Claviporella aurita Busk	Busk, Cat Mar Polyz BM i: 8		Claviporella aurita
Hutton 1891, p. 103; Hutton 1904, p. 294	Claviporella geminata Wyville Thomson	Wyville Thomson, Nat Hist Rev 1858		Claviporella aurita
Hutton 1904, p. 296	Cribrilina figularis Johnston	Hamilton, Trans New Zealand Inst xxx: 196		Valdemunitella huttoni
Hutton 1891, p. 106; Hutton 1904, p. 296	Cribrilina monoceros Busk	Busk, Challenger Rpts xxx: 133		Arachnopusia unicornis
Hutton 1904, p. 296	Cribrilina radiata Moll	Busk, Challenger Rpts x :131		Cribrilaria sp.
Hutton 1904, p. 295	Diachoris bilaminata Hincks	Hincks, Ann Mag Nat Hist 5 vii: 44		Beania bilaminata
Hutton 1873, p. 94; Hutton 1880, p. 188	Diachoris buskiana	sp. nov. Hutton 1873	Lyall Bay	Antarctothoa buskiana
Hutton 1904, p. 295	Diachoris elongata Hincks	Hincks, Ann Mag Nat Hist 5 xv: 244		Beania elongata
Hutton 1873, p. 94; Hutton 1880, p. 188; Hutton 1904, p. 295	Diachoris inermis Busk	Busk, Cat Mar Polyz BM i: 54	NZ, Straits of Magellan	<i>Beania</i> n. sp. 1
Hutton 1904, p. 295	Diachoris intermedia Hincks	Hincks, Ann Mag Nat Hist 5 viii: 74		Beania intermedia
Hutton 1873, p. 94; Hutton 1880, p. 188; Hutton 1904, p. 295	Diachoris magellanica Busk	Busk, Cat Mar Polyz BM i: 54	NZ, Straits of Magellan	Beania magellanica

Hutton 1873, p. 93; Hutton 1880, p. 187	Flustra papyracea Ellis	Busk, Cat Mar Polyz BM i: 48	Lyalls Bay, Britain	Beania bilaminata
Hutton 1873, p. 92; Hutton 1880, p. 186	Halophila johnstoniae Gray	Gray in Dieffenbach NZ ii: 292	Lyall Bay, Bass Strait	Bugula sp.
Hutton 1891, p. 106; Hutton 1904, p. 298	Haswellia auriculata (Busk)	Busk, Challenger Rpts xxx:173		Galeopsis porcellanicus
Hutton 1873, p. 100; Hutton 1880, p. 195	Hemeschara fairchildi	sp. nov. Hutton 1873	Cook Strait, Campbell's Island	Parasmittina delicatula
Hutton 1904, p. 294	Hippothoa divaricata Lamouroux	Hamilton, Trans New Zealand Inst xxx: 196		Hippothoa pacifica
Hutton 1891, p. 106; Hutton 1904, p. 294	Hippothoa flagellum Manzoni	Manzoni, Bry Plioc Italy iv: 6		Hippothoa flagellum
Hutton 1873, p. 96; Hutton 1880, p. 191	Lepralia angela	sp. nov. Hutton 1873		Escharoides angela
Hutton 1873, p. 98; Hutton 1880, p. 192	Lepralia areolata Busk	Busk, Cat Mar Polyz BM ii: 82	Straits of Magellan, 10-20 fath	indeterminate
Hutton 1873, p. 97; Hutton 1880, p. 192	Lepralia cancer	sp. nov. Hutton 1873	Lyall Bay	Antarctothoa cancer
Hutton 1878, p. 23	Lepralia candida MacGillivray	MacGillivray, Trans Phil Soc VIc iv: 98	Gulf St Vincent, South Australia	Arachnopusia unicornis
Hutton 1873, p. 96; Hutton 1880, p. 191	<i>Lepralia ciliata</i> Linnaeus	Busk, Cat Mar Polyz BM ii: 75; Johnston Brit Zooph: 279	Britain, Mediterranean, America, Australia	Microporella agonistes?
Hutton 1891, p. 105; Hutton 1904, p. 297	Lepralia cincta Hincks	Hincks, Am Mag Nat Hist 5 xv: 254		Bitectipora cincta
Hutton 1878, p. 23	Lepralia elegans MacGillivray	MacGillivray, Trans Phil Soc VIc iv: 166	Gulf St Vincent, South Australia	Adeonellopsis sulcata
Hutton 1891, p. 105; Hutton 1904, p. 297	Lepralia flexuosa	sp. nov. Hutton 1873		Hippomonavella flexuosa
Hutton 1891, p. 105; Hutton 1904, p. 297	Lepralia foraminigera Hincks	Hincks, Am Mag Nat Hist 5 vi: 109		Eurystomella foraminigera
Hutton 1873, p. 98; Hutton 1880, p. 193	Lepralia grandis	sp. nov. Hutton 1873	common on dead shells	Macropora grandis
Hutton 1873, p. 98; Hutton 1880, p. 193	Lepralia hyalina Busk	Busk, Cat Mar Polyz BM ii: 84	Britain, California, Greenland, Cape of Good Hope, Falkland Is, not NZ	Antarctothoa spp.
Hutton 1891, p. 106	Lepralia hyalina var cornuta Busk	Busk, Cat Mar Polyz BM ii: 84		Antarctothoa cancer

Hutton 1873, p. 93; Hutton 1880, p. 187	Flustra papyracea Ellis	Busk, Cat Mar Polyz BM i: 48	Lyalls Bay, Britain	Beania bilaminata
Hutton 1873, p. 92; Hutton 1880, p. 186	Halophila johnstoniae Gray	Gray in Dieffenbach NZ ii: 292	Lyall Bay, Bass Strait	Bugula sp.
Hutton 1891, p. 106; Hutton 1904, p. 298	Haswellia auriculata (Busk)	Busk, Challenger Rpts xxx: 173		Galeopsis porcellanicus
Hutton 1873, p. 100; Hutton 1880, p. 195	Hemeschara fairchildi	sp. nov. Hutton 1873	Cook Strait, Campbell's Island	Parasmittina delicatula
Hutton 1904, p. 294	Hippothoa divaricata Lamouroux	Hamilton, Trans New Zealand Inst xxx: 196		Hippothoa pacifica
Hutton 1891, p. 106; Hutton 1904, p. 294	Hippothoa flagellum Manzoni	Manzoni, Bry Plioc Italy iv: 6		Hippothoa flagellum
Hutton 1873, p. 96; Hutton 1880, p. 191	Lepralia angela	sp. nov. Hutton 1873		Escharoides angela
Hutton 1873, p. 98; Hutton 1880, p. 192	Lepralia areolata Busk	Busk, Cat Mar Polyz BM ii: 82	Straits of Magellan, 10-20 fath	indeterminate
Hutton 1873, p. 97; Hutton 1880, p. 192	Lepralia cancer	sp. nov. Hutton 1873	Lyall Bay	Antarctothoa cancer
Hutton 1878, p. 23	Lepralia candida MacGillivray	MacGillivray, Trans Phil Soc VIc iv: 98	Gulf St Vincent, South Australia	Arachnopusia unicornis
Hutton 1873, p. 96; Hutton 1880, p. 191	Lepralia ciliata Linnaeus	Busk, Cat Mar Polyz BM ii: 75; Johnston Brit Zooph: 279	Britain, Mediterranean, America, Australia	Microporella agonistes?
Hutton 1891, p. 105; Hutton 1904, p. 297	Lepralia cincta Hincks	Hincks, Ann Mag Nat Hist 5 xv: 254		Bitectipora cincta
Hutton 1878, p. 23	Lepralia elegans MacGillivray	MacGillivray, Trans Phil Soc VIc iv: 166	Gulf St Vincent, South Australia	Adeonellopsis sulcata
Hutton 1891, p. 105; Hutton 1904, p. 297	Lepralia flexuosa	sp. nov. Hutton 1873		Hippomonavella flexuosa
Hutton 1891, p. 105; Hutton 1904, p. 297	Lepralia foraminigera Hincks	Hincks, Ann Mag Nat Hist 5 vi: 109		Eurystomella foraminigera
Hutton 1873, p. 98; Hutton 1880, p. 193	Lepralia grandis	sp. nov. Hutton 1873	common on dead shells	Macropora grandis
Hutton 1873, p. 98; Hutton 1880, p. 193	Lepralia hyalina Busk	Busk, Cat Mar Polyz BM ii: 84	Britain, California, Greenland, Cape of Good Hope, Falkland Is, not NZ	Antarctothoa spp.
Hutton 1891, p. 106	Lepralia hyalina var cornuta Busk	Busk, Cat Mar Polyz BM ii: 84		Antarctothoa cancer

Hutton 1873, p. 98;	Lepralia hyalina	var. nov. Hutton		Antarctothoa
Hutton 1880, p. 193	var D	1872	Lyall Bay	delta
Hutton 1873, p. 97; Hutton 1880, p. 191; Hutton 1891, p. 105; Hutton 1904, p. 297	Lepralia lyallii Busk	Busk, Cat Mar Polyz BM ii :75	NZ	indeterminate
Hutton 1873, p. 98; Hutton 1880, p. 192	<i>Lepralia malusii</i> Busk	Busk, Cat Mar Polyz BM ii: 83	Britain, S America, Falkland Is	Fenestrulina disjuncta?
Hutton 1873, p. 97; Hutton 1880, p. 191	<i>Lepralia nitida</i> Busk	Busk, Cat Mar Polyz BM ii: 76	Britain	Valdemunitella huttoni
Hutton 1904, p. 297	Lepralia pallasiana Moll	Hincks, Brit Mar Poly: 297		Cryptosula pallasiana
Hutton 1873, p. 97; Hutton 1880, p. 192	Lepralia pellucida	sp. nov. Hutton 1873	on Fuci	Fenestrulina pellucida inq.
Hutton 1873, p. 98; Hutton 1880, p. 192	Lepralia pertusa Busk	Busk, Cat Mar Polyz BM ii: 80; Johnston Brit Zooph 311	Britain, Australia	Bitectipora cincta
Hutton 1891, p. 105; Hutton 1904, p. 297	Lepralia poissonii (Audouin)	Hincks, Ann Mag Nat Hist 5 viii: 63		Crepidacantha crinispina
Hutton 1891, p. 105; Hutton 1904, p. 297	Lepralia rectilineata Hincks	Ann Mag Nat Hist 5 xi: 110		Hippomenella vellicata
Hutton 1873, p. 96; Hutton 1880, p. 191	Lepralia reticulata MacGillivray	Busk, Cat Mar Polyz BM ii: 66	Britain	Buffonellaria biavicularis
Hutton 1878, p. 23	Lepralia spicea	sp. nov. Hutton 1877	Gulf St Vincent, South Australia	Mucropetraliella ellerii
Hutton 1878, p. 23	Lepralia tatei	sp. nov. Hutton 1877	Gulf St Vincent, South Australia	Didymosella larvalis
Hutton 1878, p. 24	Lepralia baccata	sp. nov. Hutton 1877	Gulf St Vincent, South Australia	Adeonellopsis baccata
Hutton 1878, p. 24	Lepralia pocula	sp. nov. Hutton 1877	Gulf St Vincent, South Australia	Mychoplectra pocula
Hutton 1873, p. 97; Hutton 1880, p. 192	Lepralia urceolata	sp. nov. Hutton 1873	on dead shells	Macropora grandis
Hutton 1873, p. 97; Hutton 1880, p. 191	Lepralia variolosa Busk	Busk, Cat Mar Polyz BM ii: 75	Lyall Bay, Britain	Escharoides angela
Hutton 1873, p. 98; Hutton 1880, p. 193	Lepralia vellicata	sp. nov. Hutton 1873		Hippomenella vellicata
Hutton 1873, p. 97; Hutton 1880, p. 192	Lepralia ventricosa Hassall	Busk, Cat Mar Polyz BM ii: 78	Lyall Bay, Britain	Escharella spinosissima
Hutton 1873, p. 101; Hutton 1880, p. 196	Margaretta barbata Lamarck	Lamarck, Anim. Sans Vert. ii: 178; <i>M. cereoides</i> Gray in Dieff NZ ii: 293	Lyall Bay, Cape of Good Hope	Margaretta barbata

Hutton 1891, p. 104; Hutton 1904, p. 295	Membranipora spinosa (Quoy and Gaimard)	Waters, Ann Mag Nat Hist 5 xx: 181		Chaperia spp.
Hutton 1891, p. 104; Hutton 1904, p. 296	Membranipora acuta Hincks	Hincks, Ann Mag Nat Hist 5 xv: 249		Retevirgula acuta
Hutton 1873, p. 96; Hutton 1880, p. 190; Hutton 1891, p. 104; Hutton 1904, p. 296	Membranipora brunnea	sp. nov. Hutton 1873	On Turritella rosea	'Membranipora' brunnea Inq.
Hutton 1878, p. 23	Membranipora? cincta	sp. nov. Hutton 1877	Gulf St Vincent, South Australia	Diploporella alata
Hutton 1873, p. 96; Hutton 1880, p. 190	Membranipora cyclops Busk	Busk, Cat Mar Polyz BM ii: 61		Odontionella cyclops
Hutton 1891, p. 104; Hutton 1904, p. 296	Membranipora hians Hincks	Hincks, Ann Mag Nat Hist 5 xv: 248		Odontionella cyclops
Hutton 1891, p. 104	Membranipora hians var. occultata Waters	Waters, Quart Jnl Geol Soc 43: 48		Odontionella cyclops
Hutton 1878, p. 23	Membranipora lacroixi Savigny	Busk, Cat Mar Polyz BM i: 60	Gulf St Vincent, South Australia	Conopeum sp.
Hutton 1873, p. 96; Hutton 1880, p. 190; Hutton 1891, p. 104; Hutton 1904, p. 295	Membranipora lineata (Linnaeus)	Busk, Cat Mar Polyz BM ii: 58	Europe, Greenland	Corbulella corbula
Hutton 1873, p. 96; Hutton 1880, p. 190	Membranipora magnilabris Busk	Busk, Cat Mar Polyz BM ii: 62	S Africa, Atlantic	Steginoporella magnifica
Hutton 1891, p. 104; Hutton 1904, p. 296	Membranipora maorica (Stoliczka)	Stoliczka, Voy Novara: 153		? Cellaria sp. [Chaperia maorica is Miocene]
Hutton 1873, p. 95; Hutton 1880, p. 190; Hutton 1891, p. 104; Hutton 1904, p. 295	Membranipora membranacea (Linnaeus)	Busk, Cat Mar Polyz BM ii: 56	Lyall Bay, Europe, Australia	Membranipora membranacea
Hutton 1873, p. 95; Hutton 1880, p. 190; Hutton 1891, p. 104; Hutton 1904, p. 295	Membranipora pilosa (Linnaeus)	Gray in Dieff NZ ii: 292; Johnston, Brit Zooph: 280; Busk Cat Mar Polyz BM ii: 56	Lyall Bay, Europe, Australia	Electra scuticifera and/or E. oligopora
Hutton 1891, p. 104; Hutton 1904, p. 296	Membranipora pura Hincks	Hincks, Ann Mag Nat Hist 5 vi:1 5		'Membranipora' pura (= gen. nov.)
Hutton 1891, p. 104; Hutton 1904, p. 296	Membranipora roborata Hincks	Hincks, Ann Mag Nat Hist 5 viii: 69		Menipea vectifera

Hutton 1904, p. 296	Membranipora serrata MacGillivray	Hamilton, Trans New Zealand Inst xxx: 195		<i>Gregarinidra</i> sp. nov.
Hutton 1891, p. 104; Hutton 1904, p. 296	Membranipora solidula Hincks	Hincks,Brit Mar Polyz: 158; Waters, Quart Jnl Geol Soc 43: 46		Corbulella fossa
Hutton 1873, p. 96; Hutton 1880, p. 190	Membranipora tessellata	sp. nov. Hutton 1873	Common on dead shells	Odontionella tessellata
Hutton 1891, p. 104; Hutton 1890, p. 104; Hutton 1904, p. 295	Membranipora trifolium (Wood)	Busk, Crag Pol: 32		Amphiblestrum blandum?
Hutton 1891, p. 104; Hutton 1904, p. 296	Membranipora valdemuniata Hincks	Hincks, Ann Mag Nat Hist 5 xv:248		Valdemunitella valdemunita
Hutton 1890, p. 105; Hutton 1904, p. 297	Membraniporella nitida (Johnston)	Johnston, Brit Zooph: 277		Valdemunitella huttoni
Hutton 1877, p. 359; Hutton 1880, p. 182; Hutton 1891, p. 103; Hutton 1904, p. 294	<i>Menipea buskii</i> Wyville Thomson	Wyville Thomson, Nat Hist Rev 1858: 151	NZ, South Australia	? Tricellaria aculeata
Hutton 1873, p. 90; Hutton 1880, p. 182; Hutton 1891, p. 103; Hutton 1904, p. 294	Menipea cirrata (Lamouroux)	Gray in Dieff NZ ii: 292; Busk Cat Mar Polyz BM i: 21	NZ, South Africa	indeterminate
Hutton 1891, p. 103; Hutton 1904, p. 294	Menipea crystallina (Gray)	Gray in Dieff: 293; Busk, Cat Mar Polyz BM i: 28		Emma crystallina and/or E. triangula
Hutton 1904, p. 294	Menipea patagonica Busk	Busk, Cat Mar Polyz BM i: 22		? Bugulopisis monotrypa
Hutton 1891, p. 103; Hutton 1904, p. 294	Menipea tricellata (Busk)	Busk, Cat Mar Polyz BM i: 28		Emma tricellata?
Hutton 1891, p. 105; Hutton 1904, p. 296	<i>Micropora</i> <i>elongata</i> Hincks	Hincks, Ann Mag Nat Hist 5 ix: 86		<i>Micropora</i> sp.
Hutton 1891, p. 105; Hutton 1904, p. 296	Micropora lepida Hincks	Hincks, Ann Mag Nat Hist 5 viii: 59; Waters, QJG 43: 51		Opaeophora Iepida
Hutton 1891, p. 105; Hutton 1904, p. 296	Microporella ciliata (Pallas)	Busk, Cat Mar Polyz BM ii: 73		Microporella agonistes?
Hutton 1904, p. 297	Microporella coscinophora var mucronata MacGillivray	Hamilton ,Trans New Zealand Inst xxx: 195		Adeonellopsis macewindui

Hutton 1891, p. 105; Hutton 1904, p. 297	Microporella decorata var. angustipora Hincks	Hincks, Ann Mag Nat Hist 5 xv: 249		Calloporina angustipora
Hutton 1891, p. 105; Hutton 1904, p. 297	Microporella malusii Audouin	Busk, Cat Mar Polyz BM ii: 83		Fenestrulina thyreophora?
Hutton 1891, p. 105; Hutton 1904, p. 297	Microporella malusii var. disjuncta Hincks	Hincks, Ann Mag Nat Hist 5 xv: 249		Fenestrulina disjuncta
Hutton 1891, p. 105; Hutton 1904, p. 297	Microporella pellucida	sp. nov. Hutton 1873		Fenestrulina pellucida Inq.
Hutton 1891, p. 105; Hutton 1904, p. 297	Microporella yarraensis Waters	Waters, Quart Jnl Geol Soc 37: 331		Adeonellopsis gemina
Hutton 1891, p. 104; Hutton 1904, p. 297	Monoporella crustatina or crastatina Waters	Waters, Quart Jnl Geol Soc 38:270		Macropora grandis
Hutton 1891, p. 104; Hutton 1904, p. 297	Monoporella disjuncta Manzoni	Manzoni, Bry Plioc Italy i: 5;		<i>Chaperia</i> spp.
Hutton 1891, p. 105; Hutton 1904, p. 297	Mucronella bi- incisa var bicuspis Hincks	Hincks, Ann Mag Nat Hist 5 xi: 110		Mobunula bicuspis
Hutton 1891, p. 105; Hutton 1904, p. 297	Mucronella diaphana var armata Hincks	Hincks, Ann Mag Nat Hist 5 x: 98		Exochella armata
Hutton 1904, p. 297	Mucronella peachii var octodentata Hincks	Hincks, Brit Mar Poly: 361		Escharella spinosissima
Hutton 1891, p. 105; Hutton 1904, p. 297	Mucronella praestans Hincks	Hincks, Ann Mag Nat Hist 5 x :99		Escharoides angela
Hutton 1891, p. 105; Hutton 1904, p. 297	Mucronella tricuspis Hincks	Hincks, Ann Mag Nat Hist 5 viii: 66		Exochella jullieni?
Hutton 1891, p. 105; Hutton 1904, p. 297	Mucronella variolosa (Johnston)	Johnston, Brit Zooph: 278		Escharoides angela
Hutton 1873, p. 93; Hutton 1880, p. 186	Muscaria armata	gen. nov., sp. nov. Hutton 1873	Motanau Canterbury	Elzerina binderi
Hutton 1873, p. 91; Hutton 1877, p. 359; Hutton 1880, p. 184	Onchopora hirsuta Lamouroux	Lamouroux, Hist de Polyp cor: 126	Lyall Bay	Cellaria pilosa
Hutton 1891, p. 105; Hutton 1904, p. 297	Porella malleolus Hincks	Hincks, Ann Mag Nat Hist 5 xiii: 361		? Smittina rosacea
Hutton 1904, p. 296	Retepora monilifera forma munita Hincks	Hincks, Trans Roy Soc Vic xx: 108		indeterminate

	Retepora avicularis	Hamilton, Trans		Phidolopora
Hutton 1904, p. 296	MacGillivray	New Zealand Inst xxx: 196		avicularis
Hutton 1873, p. 100; Hutton 1880, p. 195; Hutton 1891, p. 105	Retepora cellulosa Linnaeus	Busk, Cat Mar Polyz BM ii: 93	Chatham Is, Europe, Cape Horn, Australia	Hippellozoon novaezelandiae
Hutton 1878, p. 25;	Retepora cellulosa Linnaeus			Triphyllozoon munitum
Hutton 1904, p. 296	Retepora fissa MacGillivray	Waters, Ann Mag Nat Hist 6: 18		? Reteporella sp.
Hutton 1904, p. 296	Retepora novae- zealandiae Waters	Waters, Jnl Linn Soc xxv: 270		Hippellozoon novaezelandiae
Hutton 1878, p. 25	Retepora phoenica Busk		Bass Strait	Petralia undata
Hutton 1904, p. 298	Rhynchopora bispinosa Johnston	Hincks, Brit Mar Poly: 385		Rhynchozoon zealandicum
Hutton 1873, p. 91; Hutton 1880, p. 184	Salicornaria farciminoides Johnston	Johnston, Hist Brit Zooph: 355	Europe, South Africa, Australia	Cellaria immersa
Hutton 1873, p. 91; Hutton 1880, p. 184	Salicornaria malvinensis Busk	Busk, Cat Mar Polyz BM ii: 18	S America, Falkland Is	Cellaria immersa
Hutton 1873, p. 91	Salicornaria hirsuta	sp. nov. Hutton 1873	Lyall Bay	Cellaria pilosa
Hutton 1891, p. 106; Hutton 1904, p. 297	Schizoporella areolata (Busk)	Busk, Cat Mar Polyz BM ii: 82		indeterminate
Hutton 1904, p. 298	Schizoporella auriculata Hassall	Hassall, Ann Mag Nat Hist i ix: 411		Parkermavella punctigera
Hutton 1891, p. 106; Hutton 1904, p. 298	Schizoporella biaperta (Michelin)	Hincks, Brit Mar Poly: 255		Buffonellaria regenerata
Hutton 1891, p. 106; Hutton 1904, p. 298	Schizoporella biserialis Hincks	Hincks, Ann Mag Nat Hist 5 xv: 250		Rogicka biserialis
Hutton 1891, p. 106; Hutton 1904, p. 298	Schizoporella cinctipora Hincks	Hincks, Ann Mag Nat Hist 5 xi: 109		Schizosmittina cinctipora
Hutton 1891, p. 106; Hutton 1904, p. 298	Schizoporella cinctipora var. personata Waters	Waters, Quart Jnl Geol Soc 43: 67		indeterminate
Hutton 1891, p. 106	Schizoporella circinata (MacGillivray)	MacGillivray, Cat Vic Pol: 1887		<i>Phonicosia</i> n. sp.
Hutton 1904, p. 298	Schizoporella conservata Waters	Hincks, Ann Mag Nat Hist 5 x: 165		Chiastosella watersi

Hutton 1891, p. 106; Hutton 1904, p. 298	Schizoporella cribrilifera Hincks	Hincks, Ann Mag Nat Hist 5 xv: 250		Celleporina cribrillifera
Hutton 1891, p. 106; Hutton 1904, p. 297	Schizoporella hyalina (Linnaeus)	Busk, Cat Mar Polyz BM ii: 84		Antarctothoa spp.
Hutton 1891, p. 106; Hutton 1904, p. 297	Schizoporella hyalina var. cornuta Busk	Busk, Cat Mar Polyz BM ii: 84		Antarctothoa cancer
Hutton 1891, p. 106	Schizoporella scintillans Hincks	(sent by Miss Jelly)		Stephanollona scintillans
Hutton 1904, p. 298	Schizoporella sinuosa var armata Hincks	Hincks, Brit Mar Poly: 267		indeterminate
Hutton 1904, p. 298	Schizoporella spectabilis Hincks	Hincks, Ann Mag Nat Hist 6 vii: 292		Fovoporella spectabilis
Hutton 1891, p. 106; Hutton 1904, p. 297	Schizoporella marsupifera Busk	Busk, Challenger Rpts xxx:165		indeterminate
Hutton 1880, p. 183; Hutton 1891, p. 103; Hutton 1904, p. 294	Scrupocellaria scrupea Van Beneden	Busk, Cat Mar Polyz BM i: 24	NZ, Europe	Scrupocaberea ornithorhyncus
Hutton 1873, p. 90; Hutton 1880, p. 183	Scrupocellaria scruposa Linnaeus		Lyall Bay, Europe	Scrupocaberea ornithorhyncus
Hutton 1891, p. 105; Hutton 1904, p. 297	Smittia napierii Waters	Waters, Ann Mag Nat Hist 6 iv: 17		Exochella conjuncta
Hutton 1891, p. 105; Hutton 1904, p. 297	Smittia reticulata (J. McGillivray)	MacGillivray, Ann Mag Nat Hist 1 ix: 467		Smittoidea maunganuiensis
Hutton 1904, p. 297	Smittia trispinosa Johnston	Hincks, Brit Mar Poly: 353		Parasmitiina aotea
Hutton 1891, p. 105; Hutton 1904, p. 297	Smittia unispinosa Waters	Waters, Ann Mag Nat Hist 6 iv: 15		Parasmittna delicatula
Hutton 1891, p. 104	Steganoporella magnalabris (Busk)	Busk, Cat Mar Polyz BM ii: 62		Steginoporella magnifica
Hutton 1891, p. 104; Hutton 1904, p. 296	Steganoporella neozelanica (Busk)	Busk, Quart Jnl Micro Soc i: 155		Steginoporella neozelanica
Hutton 1891, p. 103; Hutton 1904, p. 296	Tubucellaria hirsuta (Lamouroux )	Busk, Challenger Rpts xxx: 100		Margaretta barbata
Hutton 1891, p. 104; Hutton 1904, p. 295	Tubucellaria opuntioides (Pallas)	Busk, Challenger Rpts xxiv: 7		Margaretta barbata
Hutton 1877, p. 360; Hutton 1880, p. 189	Vincularia neo- zelandica Busk	Busk, J Micr Sci ns I: 155	NZ	Steginoporella neozelanica

Hutton 1878, p. 25	Vincularia maorica (Stoliczka)	Stoliczka, Voy Novara: 153	Miocene of Auckland; St Vincents Bay South Australia Australia	Cellaria australis [not Chaperia maorica]
--------------------	-----------------------------------	-------------------------------	--	--