ACE AESDirect Sample Shipment

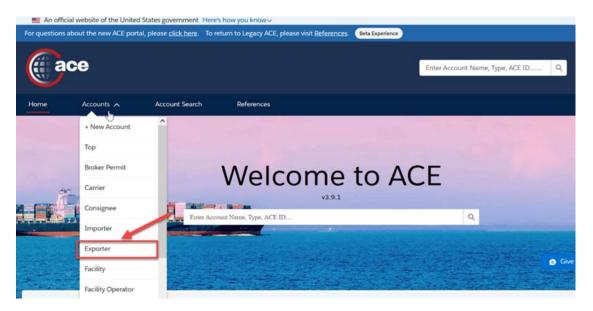
Please use this document as a guide on how to file your shipments in ACE AESDirect. A shipment is defined as goods shipped from one USPPI to one consignee in a single country of destination, on a single carrier, on the same day, valued over \$2500 per Schedule B, or regardless of value when a license is required. This is a sample shipment and the information is fictitious. All guide notes are in blue ink. It will help you to review this document thoroughly, along with the help information, prior to contacting AES Support.

Note: This is just an example. Do not duplicate the information that appears in this document.

To register for ACE, you would need to obtain an Employer Identification Number (EIN). For information on how to receive an EIN, please refer to the following <u>documentation</u>. For more information on how to register for ACE AESDirect, click <u>here</u>.

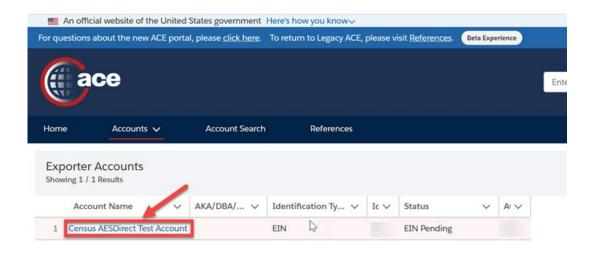
In order to begin, access the modernized ACE Portal at <u>https://ace.cbp.gov</u> and follow the indicated steps on the page to log in.

Once you are on the ACE Portal Homepage, select "Exporter" under the "Accounts" drop-down menu.





Select the appropriate Exporter account by clicking the hyperlink for the account under the "Account Name" column.



On the right side of the screen, select "Submit AES Filing" to launch AESDirect.

Home Accounts 🗸 Acc	count Search Reference	ces			
K Back					
Account Navigation	Account Name Census AESDirect	Test Account			Submit AES Filing
ACE ID:	Record Type Name Exporter	ACE ID	EIN	Status EIN Pending	
Census AESDirect Test Account EIN:	Details Contacts	Addresses			

NOTE: Please disable or turn off your browser's pop-up blocker in order to access the ACE AEDirect Filing Portal.



Create Export Filing

The first screen in ACE AESDirect is the Shipment Manager. The Shipment Manager will show all of the high level information on previously submitted shipments in ACE. In order to begin filing a shipment, select the green **Create Export Filing** button.

Shipment Manager		+ Create Export Filing 2 Create from Template Amend Accepted Filing
Show Filters	Create Export Filing will take you to the Electronic Export Information	
Filings Updated in: Last 3 Months	page to begin a shipment.	Clear Filters
Showing 1 to 10 of 17 Filings		Search 3 Reset
lî Shipment Ref. # lî lî Last lî lî lễ Last Filer ID [Count] Status Action ITN Last Updated Update	lî Export lî lî d By Date USPPI USPPI ID	11 Uf Shipment Consignee Destination Actions

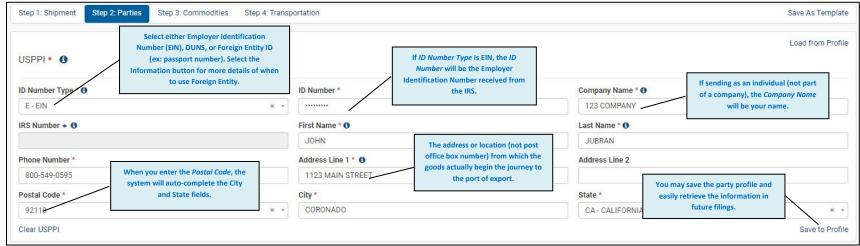
Shipment Information – Mandatory Section

Step 1: Shipment Step 2: Parties Step 3: Commodities St	tep 4: Transportation		ne information icon for planation of the field.		At any point, you ma template for future s	-	* Required Field Cone Save As	litional Field
Email Response Address(es) * ① ENTER COMMA (,) SEPARATED A Mode of Transport (MOT) * ② 40 - AIR Departure Date * ① 03/21/2022 Inbond Type * ①	es. For S, the Aaii". Port of Export * O 1305 - BWI AIRPOR	TDOC RT	Shipment Refere is a unique identificatio to the shipment by the purposes. The reus prohibit Indicate where the goods journey to the port of	n number assigned filer for reference se of the SRN is ted. begin their	Filing Option * 2 - PREDEPARTURE Port of Unlading + Country of Destination JP - JAPAN Import Entry # + 6	Filing C The Po foreign remov A field may b on previou	ystem will autofill the Dption as Predeparture. Det of Unlading is the port in a country where the goods ar ed from the exporting carrier decome greyed out based is information reported. the field is not required.	e
70 - MERCHANDISE NOT SHIPPED INBOND Original ITN ① Is this a Routed Transaction? * ① ○ Yes ● No Are USPPI and Ultimate Consignee companies related? * ① ○ Yes Does shipment contain hazardous material? * ① ○ Yes ● No	* * The Original ITN is the ITN associa a previously filed shipment th replaced or divided and for w additional shipment(s) must be No	nat is /hich			utton to move to the next atively, you may click the tabs above.			
Clear Shipment						Close Step 2:	Parties 🗲 Print View	Submit Filing



Parties Information (USPPI) – Mandatory Section

The USPPI is the person or legal entity in the United States that receives the primary benefit from the export transaction. The **USPPI address** must be the address where goods begin their journey to the Port of Export. It MUST be an address located in the United States or Puerto Rico.



Parties Information (Ultimate Consignee) – Mandatory Section

The Ultimate Consignee is the person, party or designee that is located abroad and actually receives the export shipment. This party may be the end-user or Foreign Principal Party in Interest (FPPI).

Ultimate Consignee * 🕚		Select a <i>Consignee Type</i> from the options. For more details of each option, select the	
Sold En Route? * 🖲 💿 Yes 🖲 No	Consignee Type * 🕤 D - DIRECT CONSUMER	Information button.	
ID Number Type optional for Ultim Please Select They can be	ID Number 🖲		pany Name * Z COMPANY
First Name 🕄	Last Name 🔁	Phon	e Number
Address Line 1 * 🟮	Address Line 2	Count	try *
1 PURCHASE PLACE		JP -	- JAPAN
Postal Code 🔹 🕄	City * 🕄	State	You may save the party profile and easily retrieve this information in
Please Select	* OKINAWA	Ple	ase Select future filings.
Clear Ultimate Consignee			Save to Profile



Parties Information (Intermediate Consignee) – Conditional Section

The Intermediate Consignee is the person or entity in the foreign country that acts as an agent for the principal party in interest with the purpose of effecting delivery of items to the Ultimate Consignee. This section requires information similar to the "Ultimate Consignee" section.

Parties Information (Authorized Agent) – Conditional Section

The Authorized Agent is the person in the United States who is authorized by the principal party in interest to file the EEI. If the USPPI is filing, there is not an Authorized Agent; there is only a carrier.

Note: The Intermediate Consignee and Authorized Agent are conditional sections. Populate them ONLY if they are applicable.



Commodities Information – Mandatory section

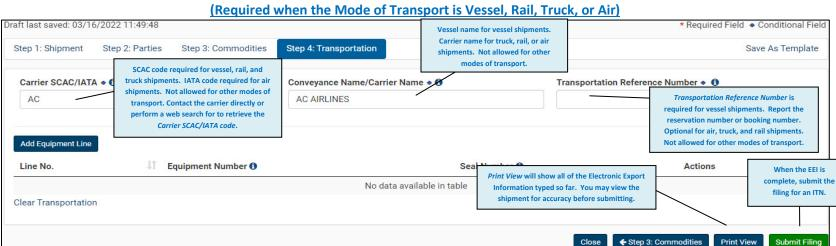
By default, you will be taken to the **Line 1 Details** tab to enter the information for your commodity. At any point, select **Line Summary** to view the high-level information of all of the created commodity lines for the shipment.

Step 1: Shipment Step 2: Parties Step 3: Commodities	Step 4:	Transportation				Save As Template		
Line Summary - Line 1 Details		<i>ne Summary</i> will show you all mmodity lines that have been						
		created.		E Sev	ve Line 🛑 Delete Line	+ Add New Line		
Line 1 Details Department of Commerce License	>	Line 1 Details						
Quickly navigate to any create	d	Export Information Code * ()		Schedule B or HTS Numbe	er 🔹 🛈 [Schedule B Search Engine]	Commodity Description *		
commodity line.	ŭ	OS - ALL OTHER EXPORTS	Х т	1905.31.0000	X v	MINIATURE CHOCOLATE CHIP COOKIES		
		1st Quantity 🔹 🛈	1st UOM + ()	2nd Quantity 🔹 🕄	2nd UOM + 0	Origin of Goods 🔹 🚯		
		840	KG *		•	D - DOMESTIC * *		
		Value of Goods (whole US Doll	ars) * 🛈	Shipping Weight (whole Kilograms) 🔹 🕄		ECCN + 0		
		3500		840				
		License Type Code/License Ex	emption Code * 0					
		C33 - NLR NO LICENSE REQUIRED, OR ONLY CONTROLLE * *						
Additional sections will appear depending on previous selections.		Does this filing require Particip	oating Government agency data? 🟮 🔾	Yes O No				
		\				If you have additional commodities, click "Add New Line" and complete Line 2 Details.		
		Department of Com						
		Exemption Code •			License Value + 0			
		NLR						
				巴 Sav	ve Line 💼 Delete Line	+ Add New Line		
					Clos	e ← Step 2: Parties Step 4: Transportation → Print View Submit Filing		

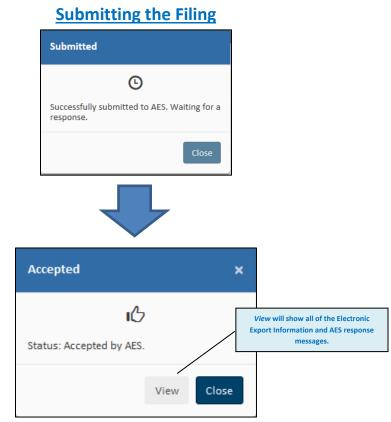


Line 1 Details	1 st UOM will autofill based on the Schedule B or HTS Number. If UOM is "X" then no units are required so	Schedule B or HTS Number + 🕄 [Schedule B S	The Schedule B Search Er help you correctly class commodity.	· · · · · · · · · · · · · · · · · · ·
OS - ALL OTHER EXPORTS	leave 1 st Quantity blank.	1905.31.0000	× v	MINIATURE CHOCOLATE CHIP COOKIES
1st Quantity ◆ ● 840 Value of Goods (whole US Dollars 3500 License Type Code/License Exem C33 - NLR NO LICENSE REQUIRE Does this filing require Participation	ption Code * 🕄	Shipping Weight (whole Kilograms) * 0 840 Shipping Weight may be required or optional depending on the		CCN ♦ 🔁
Department of Comme	erce License - NLR NO LICENSE	•	se Value 🔶 🕄	

<u>Transportation Information – Conditional section</u>







Your shipment has been submitted and accepted by AES. Select **View** for the full Electronic Export Information including the assigned Internal Transaction Number (ITN). The ITN will also appear in the Shipment Manager.

You will receive a confirmation e-mail with either your ITN or Fatal Error(s).

If you receive a Fatal Error(s), your shipment has not been accepted and you will not receive the ITN. You cannot move your export until you obtain an ITN. Please fix all errors and re-submit the filing. Utilize Appendix A of the Automated Export System Trade Interface Requirements (AESTIR) located at https://www.cbp.gov/trade/aes/aestir/appendices to correct your error(s). Once your error(s) have been corrected, resubmit the shipment and an ITN will be assigned.



View Electronic Export Information

	ITN: X20	xport Informa	tion			e bill of lading, air	
	TDOC E	waybill, or other commercial loading documents					
NOTIFICATION:974:8HIPMENT ADDED	0						
1a. U.S. PRINCIPAL PARTY (USPPI) 123 COMPANY 1123 MAIN STREET, CORONADO, CA 9	2118, US	b. USPPI EIN (
c. RELATED PARTIES TO TRANSACTION Non-Related		2a. DATE OF EXPORTATION 2022-03-21					
5. ITN CREATED 2022-03-16			c. ITN LAST LPDATED 2022-03-16				
3. TRANSPORTATION REFERENCE NO.		EQUIDMENT			D(C)		
44. ULTIMATE CONSIGNEE NAME, ADORESS AND TYPE XYZ COMPANY 1 PURCHASE PLACE, OKINAWA, JP ULTIMATE CONSIGNEE TYPE: D - DIRECT CONSUMER b. INTERMEDIATE CONSIGNEE NAME AND ADORESS			EQUIPMENT NUMBER(S) SEAL NUMBER(S) SA, FORWARDING AGENT NAME AND ADDRESS				
6. STATE OF ORIGIN/FTZ NO. MD - MARYLAND		7. COUNTRY OF ULTIMATE DESTINATION JP - JAPAN					
8. METHOD OF TRANSPORTATION 40 - AIR		9. EXPORTING CARRIER/ODNVEYANCE NAME AC AIRLINES					
10. PORT OF EXPORT 1305 - BWI AIRPORT		11. PORT OF U	11. PORT OF UNLADING 12. CONTA Only)		RIZED (Vessel		
13. CARRIER IDENTIFICATION CODE AC		14. SHIPMEN SAMPLES					
15. ENTRY NUMBER		16. HAZARDOUS MATERIALS NO					
17. IN BOND CODE 70 - MERCHANDISE NOT SHIPPED INE	IOND	18. ORIGINAL	ITN				
19. ROUTED EXPORT TRANSACTION NO							
20. SCH B/HTS DESCRIPTION of COMMOD	ITIES		c	2	215	6	
a. b. c. SOHEDULE B/HTS NUMBER SEQ NBR		d. QUANTITY - UNIT(S)	e. SHIPPING WEICHT (KG)	1. VIN/PRODUCT NUMBER/VEHICLE TITLE NUMBER	g. VALUE (U.S. Dollars, omit cants) Salling price or cost if not sold	4	
1 D MINIATURE CHOCOLATE C EXPORT INFO CODE: 08 HTS: 1905.31.0000 LICENSE NUMBER: NLR LICENSE CODE: C33	HIP COOKIES	840 KG	840		3500		

