# Clock-directed Modular Code-generation for Synchronous Data-flow Languages

Dariusz Biernacki

Jean-Louis Colaço

Univ. of Worclaw (Poland)

Prover Technologies (France)

Grégoire Hamon

Marc Pouzet

The MathWorks (USA)

Université Paris-Sud (France)

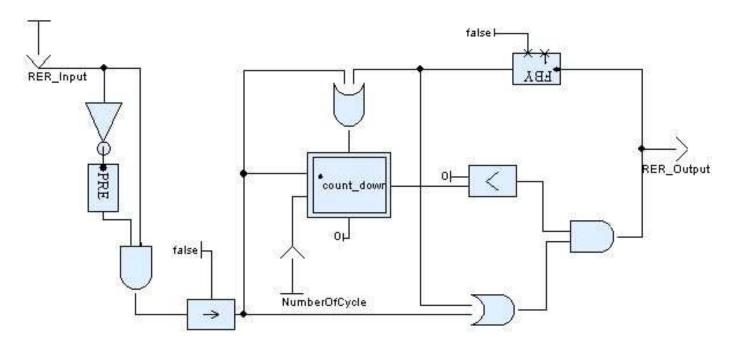
LCTES, Tucson

June 13th, 2008

### A certified compiler for Lustre

Develop a certified compiler for synchronous block-diagram formalisms as found in SCADE/Lustre or a subset of Simulink with the help of the proof assistant Coq

Very popular formalism for embedded software (and in particular critical systems)



#### **Existing certification:**

- the existing SCADE compiler is "qualified" DO-178B (level A)
- this is mainly "process-based": introduce more "functional" certification?
- this would allow to put more formal verification on the source code

### **Motivations (first step)**

Code generation from synchronous block-diagram has been addressed in the early 80's and is part of "folklore"

Nonetheless, a minimal and precise description of how code-generation is made in industrial compilers is missing

First build a reference compiler, as small as possible, in (mostly) a purely functional way and based on local rewriting rules

- formalize the code generation into imperative sequential code (e.g., C)
- as small as possible but realistic (the code should be efficient)

#### as a way to:

- build a certified compiler inside a proof assistant
- complement previous works on the extension/formalization of synchronous languages

#### **Code Generation**

### **Principle:**

A stream function  $f: Stream(T) \to Stream(T')$  is compiled into a pair:

ullet an initial state and a transition function:  $\langle s_0:S,f_t:S imes T o T' imes S
angle$ 

a stream equation y=f(x) is computed sequentially by  $y_n,s_{n+1}=f_t(s_n,x_n)$ 

#### An alternative (more general) solution:

- an initial state:  $s_0:S$
- a value function:  $f_v: S \times T \to T'$
- a state modification ("commit") function:  $f_s: S \times T \to S'$

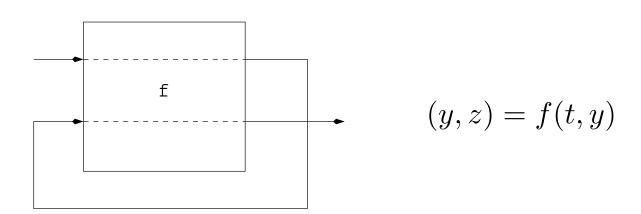
#### **Final remarks:**

- this generalises to MIMO systems
- in actual implementations, states are modified in place
- synchrony finds a very practicle justification here: a data-flow can be implemented as a single scalar variable

#### **Modular Code Generation**

- produce a transition function for each block definition
- compose them together to produce the main transition function
- static scheduling following data-dependences

But modular sequential code generation is not always feasible even in the absence of causality loops



This observation has led to two different approaches to the compilation problem

### **Two Traditional Approaches**

#### **Non Modular Code Generation**

- full static inlining before code generation starts
- enumeration techniques into (very efficient) automata ([Halbwachs et all., Raymond PhD. thesis, POPL 87, PLILP 91])
- keeps maximal expressiveness but at the price of modular compilation and the size of the code may explode
- difficult to find the adequate boolean variables to get efficient code in both code and size

#### Modular code generation

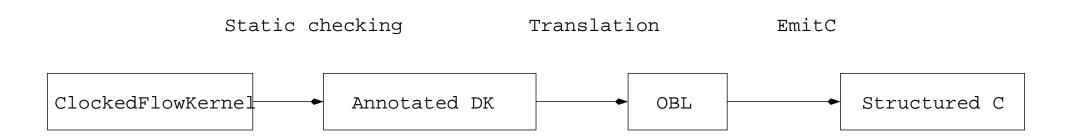
- mandatory in industrial compilers
- no preliminary inlining (unless requested by the user)
- imposes stronger causality constraints: every feedback loop must cross an explicit delay
- well accepted by SCADE users and justified by the need for tracability

Between the two, it is possible to decompose a function into a minimal set of atomic functions (Raymond, 1988).

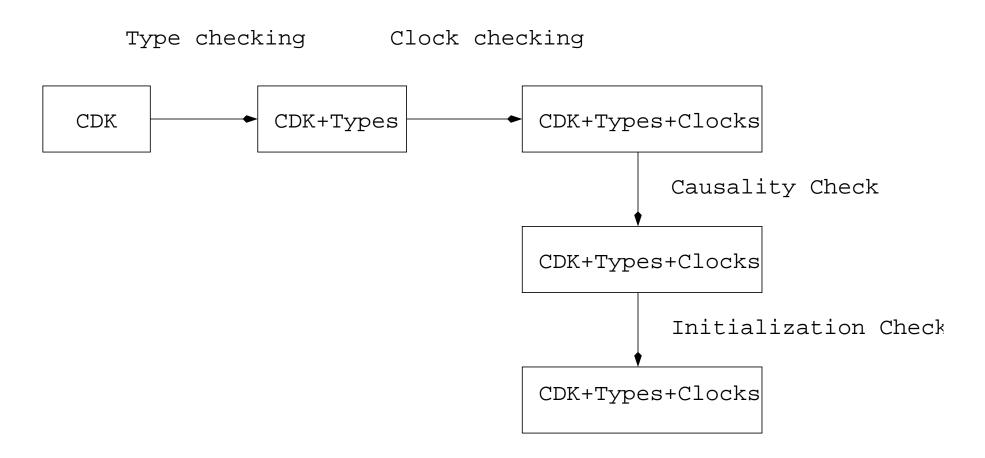
### **Proposal**

- a compiler where everything can be "traced" with a precise semantics for every intermediate language
- introduce a basic clocked data-flow language as the input language
- general enough to be used as a input language for Lustre
- be a "good" input language for modern ones (e.g., mix of automata and data-flow as found in SCADE 6 or Simulink/StateFlow)
- provides a slightly more general notion of clocks
- and a reset construct
- compilation through an intermediate "object based" intermediate language to represent transition function
- provide a translation into imperative code (e.g., structured C, Java)

# **Organisation of the Compiler**



# **Static Checking**



### **A Clocked Data-flow Basic Language**

A data-flow kernel where every expression is explicitely annotated with its clock

$$\begin{array}{lll} a & ::= & e^{ct} \\ e & ::= & v \mid x \mid v \text{ fby } a \mid a \text{ when } C(x) \\ & & \mid op\left(a,...,a\right) \mid f\left(a,...,a\right) \text{ every } a \\ & & \mid \operatorname{merge} x\left(C \to a\right) \ldots \left(C \to a\right) \\ D & ::= & pat = a \mid D \text{ and } D \\ pat & ::= & x \mid \left(pat,...,pat\right) \\ \\ d & ::= & \operatorname{node} f(p) = p \text{ with var } p \text{ in } D \\ \\ p & ::= & x : ty; ...; x : ty \\ \\ v & ::= & C \mid i \\ \\ ck & ::= & \operatorname{base} \mid ck \text{ on } C(x) \\ \\ ct & ::= & ck \mid ct \times ... \times ct \\ \end{array}$$

#### **Informal Semantics**

h	True	False	True	False	• • •
$\overline{x}$	$x_0$	$x_1$	$x_2$	$x_3$	•••
y	$y_0$	$y_1$	$y_2$	$y_3$	• • •
v fby $x$	$\mid v \mid$	$x_0$	$x_1$	$x_2$	•••
x + y	$x_0 + y_0$	$x_1 + y_1$	$x_2 + y_2$	$x_3 + y_3$	• • •
$z=x$ when $\operatorname{True}(h)$	$x_0$		$x_2$		•••
$t=y$ when ${\tt False}(h)$		$y_1$		$y_3$	•••
merge $h$	$x_0$	$y_1$	$x_2$	$y_3$	• • •
$(\mathtt{True}  o z)$					
$\_\_\_(\texttt{False} \to t)$					

- z is at a slower rate than x. We say its clock is ck on True(h)
- the merge constructs needs its two arguments to be on complementary clocks
- statically checked through a dedicated type system (clock calculus)

### **Derived Operators**

if 
$$x$$
 then  $e_2$  else  $e_3$  = merge  $x$  
$$({\tt True} \to e_2 \; {\tt when} \; {\tt True}(x))$$
 
$$({\tt False} \to e_3 \; {\tt when} \; {\tt False}(x))$$

$$y=e_1 \rightarrow e_2$$
 =  $y=\inf init$  then  $e_1$ else  $e_2$  and  $init=$  True fby False

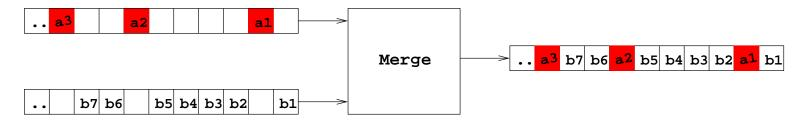
$$pre(e) = nil fby e$$

#### **Example** (counter)

node counting (tick:bool; top:bool) = (o:int) with var v: int in o = if tick then v else 0 -> pre o + v and v = if top then 1 else 0

### **N-ary Merge**

merge combines two complementary flows (flows on complementary clocks) to produce a faster one:



Originaly introduced in Lucid Synchrone (1996), now in SCADE 6

**Example:** merge c (a when c) (b whenot c)

#### **Generalization:**

- ullet can be generalized to n inputs with a specific extension of clocks with enumerated types
- the sampling e when c is now written e when True(c)
- the semantics extends naturally and we know how to compile it efficiently
- thus, a good basic for compilation

### Reseting a behavior

 in Lustre, the "reset" behavior of an operator must be explicitly designed with a specific reset input

```
node count() returns (s:int);
let
  s = 0 fby s + 1
tel;

node resetable_counter(r:bool) returns (s:int);
let
  s = if r then 0 else 0 fby s + 1;
tel;
```

- painful to apply on large model
- propose a primitive that applies on node instance and allow to reset it

### **Modularity and reset**

Specific notation in the basic calculus:  $f(a_1,...,a_n)$  every c

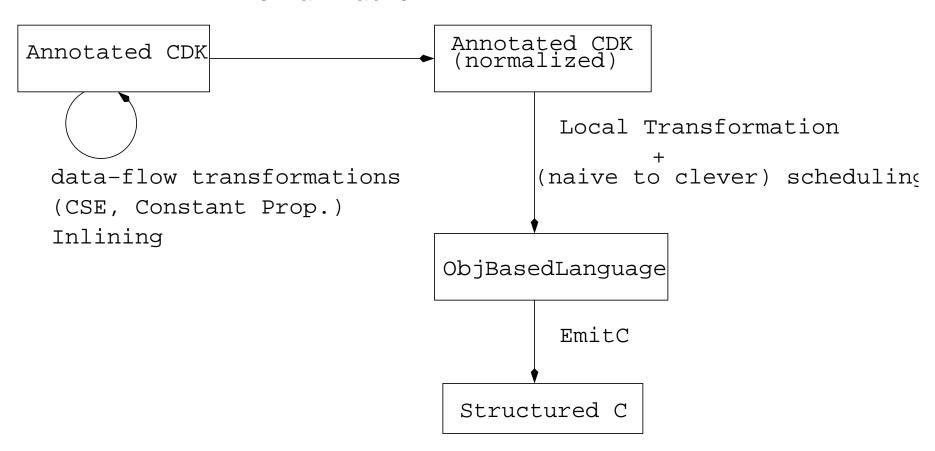
- ullet all the node instances used in the definition of node f are reset when c is true
- ullet the reset is "asynchronous": no clock constraint between the condition c and the clock of the node instance

#### is-it a primitive construct? yes and no

- modular translation of the basic language with reset into the basic language without reset ([PPDP00], with G. Hamon)
- essentially a translation of the initialization operator ->
- $\bullet$   $e_1 \rightarrow e_2$  becomes if c then  $e_1$  else  $e_2$
- very demanding to the code generator whereas it is trivial to compile!
- useful translation for verification tools, basic for compilation
- thus, a good basic for compilation

#### **Translation**

#### Normalization



### **Putting Equations in Normal Form**

- prepare equations before the translation
- extract delays from nested expressions by a linear traversal
- equations are transformed such that delays are extracted from nested computation.

#### **Normal Form:**

$$\begin{array}{lll} a & ::= & e^{ck} \\ e & ::= & a \ \text{when} \ C(x) \mid op \ (a,...,a) \mid x \mid v \\ \\ ce & ::= & \text{merge} \ x \ (C \rightarrow ca) \ ... \ (C \rightarrow ca) \mid e \\ \\ ca & ::= & ce^{ck} \\ \\ eq & ::= & x = ca \mid x = (v \ \text{fby} \ a)^{ck} \\ \\ & \mid (x,...,x) = (f \ (a,...,a) \ \text{every} \ x)^{ck} \\ \\ D & ::= & D \ \text{and} \ D \mid eq \end{array}$$

### **Example**

$$z = ((((4 \text{ fby } o) * 3) \text{ when } \mathsf{True}(c)) + k)^{ck \text{ on } \mathsf{True}(c)}$$
 and  $o = (\mathsf{merge}\ c\ (\mathsf{True} \to (5 \text{ fby } (z+1)) + 2)$  
$$(\mathsf{False} \to ((6 \text{ fby } x)) \text{ when } \mathsf{False}(c)))^{ck}$$

is rewritten into:

$$z=(((t_1*3) ext{ when } ext{True}(c))+k)^{ck} ext{ on } ext{True}(c)$$
 and  $o=( ext{merge } c ext{ (True} o t_2+2)$  
$$( ext{False} o t_3 ext{ when } ext{False}(c)))^{ck}$$
 and  $t_1=(4 ext{ fby } o)^{ck}$  and  $t_2=(5 ext{ fby } (z+1))^{ck} ext{ on } ext{True}(c)$  and  $t_3=(6 ext{ fby } x)^{ck}$ 

### **Intermediate Language**

$$\begin{array}{lll} d & ::= & \mathsf{class}\, f = \\ & & \mathsf{\langle memory}\, m, \\ & & \mathsf{instances}\, j, \\ & & \mathsf{reset}()\, \mathsf{returns}\, () \, = \, S, \\ & & \mathsf{step}\, (p)\, \mathsf{returns}\, (p) = \mathsf{var}\, p \, \mathsf{in}\, S \rangle \\ S & ::= & x := c \, | \, \mathsf{state}\, (x) \, := \, c \, | \, S \, ; \, S \, | \, \mathsf{skip} \\ & & | \, o.\mathsf{reset}\, | \, (x,...,x) = o.\mathsf{step}\, (c,...,c) \\ & | \, \mathsf{case}\, (x) \, \{C:S;...;C:S\} \\ c & ::= & x \, | \, v \, | \, \mathsf{state}\, (x) \, | \, op(c,...,c) \\ v & ::= & C \, | \, i \\ j & ::= & o:f,...,o:f \\ p,m & ::= & x:t,...,x:t \end{array}$$

#### **Intermediate Language**

- the minimal need to represent transition functions
- we introduce an ad-hoc intermediate language to represent them
- it has an "object-based" flavor (with minimal expressiveness nonetheless)
- static allocation of states only
- it can be trivially translated into a imperative language
- we only need a subset set of C (functions and static allocation of structures, very simple pointer manipulation)

### **Principles of the translation**

- hierarchical memory model which corresponds to the call graph: one local memory for each function call
- every function defines a machine (a "class")
- the translation is made by a linear traversal of the sequence of normalized and scheduled equations
- ullet control-structure (invariant): a computation on clock ck is executed when ck is true
- ullet a guarded equations  $x=e^{ck}$  translates into a control-structure E.g., the equation:

$$x = (y+2)^{\text{base on } C_1(x_1) \text{ on } C_2(x_2)}$$

is translated into a piece of control-structure:

case 
$$(x_1)$$
 { $C_1$  : case  $(x_2)$  { $C_2$  :  $x = y + 2$ }}

### **Clock-directed code generation**

local generation of a control-structure from a clock

$$Control(\mathtt{base},S) = S$$
 
$$Control(ck \ \mathtt{on} \ C(x),S) = Control(ck,\mathtt{case} \ (x) \ \{C:S\})$$

merge them locally

$$egin{aligned} Join(\, {\it case}\,\,(x)\,\,\{C_1:S_1;...;C_n:S_n\},\ &\it case}\,\,(x)\,\,\{C_1:S_1';...;C_n:S_n'\})\ &\it = {\it case}\,\,(x)\,\,\{C_1:Join(S_1,S_1');...;C_n:Join(S_n,S_n')\}\ &\it Join(S_1,S_2)=S_1;S_2 \end{aligned}$$

 control-optimization: find a static schedule of the equations which gather equations guarded by related clocks

### **Example (modularity)**

- each function is compiled separately
- a function call needs a local memory

```
node count(x:int) returns (o:int)
let
  o = 0 fby o + x;
tel
node condact(c:bool;input:int) returns (o:int)
var v: int;
let
  v = count(input when true(c));
  o = merge c (true -> v)
               (false -> (0 fby o) when false(c));
tel
```

```
class condact {
 x_2 : int; x_4 : count;
  reset() {
   x 4.reset();
   mem x_2 = 0;
  step(c : bool; input : int) returns (o : int) {
   x_3 : int;
    switch (c) {
      case true :
        (x_3) = x_4.step(input);
        o = x_3;
      case false :
       o = mem(x_2);
    };
    mem x_2 = o; }
```

# **MiniLustre in Numbers**

Administrative code	Abstract syntax + printers	546
	Lexer&Parser	335
	main (misc, symbol tables, loader)	285
Basis	graph	74
	scheduling	67
	type checking	269
	clock checking	190
	causality check	30
	normalization	95
	translate (to ob)	136
Emitters to concrete languages	(C, Java and Caml)	arround 300 each
Optimizations	Inline + reset	250
	Dead-code Removal	42
	Data-flow network minimization	162

### **Extensions (towards a full language)**

Purely DataFlow Language

+
automata, signals,
loop iteration, richer clocks,
etc.

Clocked DataFlow Language

- extend the source language with new programming constructs
- translation semantics into the basic data-flow language
- this is essentially the approach taken in Lucid Synchrone and the ReLuC compiler of SCADE
- clocks play a central role
- simple and gives very good code
- reuse of the existing code generator (adequate in the context of a certification process)

### Formal Certification (Coq development)

In parallel, we have implemented MiniLustre in the programming language of Coq + parts in Caml

- some part are directly programmed in Coq (2000 loc): E.g., translation function, checking clock/type annotation
- others (administrative) or less structural (e.g., scheduling) kept in Caml
- type and clock inference also done (4000 loc of Coq)

The semantics of the source and target with proof of equivalence between the two are done on paper (one year to find the adequate combination).

Proofs in Coq are under way

#### **Conclusion**

#### **Results**

- a minimal description of modular code-generation
- formalize and simplifies the compilation techniques we have developed for the ReLuC compiler (with Esterel-Technologies) used for SCADE 6

#### **Current**

- Coq development of the semantics preservation
- finish the Coq programming of the reference compiler (combines translation validation, e.g., for the clever scheduling of equations) and certified compilation)

#### **Future (longer term)**

- mixed systems (data-flow systems + mode-automata)
- source-to-source transformation into the data-flow system
- translation semantics (as done in ReLuC [EMSOFT'05, EMSOFT'06])