

E-ISSN: 2320-7078 P-ISSN: 2349-6800 JEZS 2019; 7(3): 1301-1308 © 2019 JEZS Received: 19-03-2019 Accepted: 23-04-2019

N'Dépo OR

Laboratoire d'Amélioration et de la Protection Agricole, Université Jean Lorougnon Guédé, BP 150 Dalao, Côted'Ivoire

Minhibo MY

Centre National de Recherche Agronomique (CNRA), 01 BP 1740 Abidjan 01, Côte d'Ivoire

N'Goran A

Centre National de Recherche Agronomique (CNRA), 01 BP 1740 Abidjan 01, Côte d'Ivoire

Hala NF

Centre National de Recherche Agronomique (CNRA), 01 BP 1740 Abidjan 01, Côte d'Ivoire

Coulibaly A

 Laboratoire d'Amélioration et de la Protection
 Agricole, Université Jean
 Lorougnon Guédé, BP 150
 Dalao, Côte-d'Ivoire
 Centre National de Recherche
 Agronomique (CNRA), 01 BP
 1740 Abidjan 01, Côte d'Ivoire

Soro S

Laboratoire d'Amélioration et de la Protection Agricole, Université Jean Lorougnon Guédé, BP 150 Dalao, Côted'Ivoire

Yéboue NL

Laboratoire d'Amélioration et de la Protection Agricole, Université Jean Lorougnon Guédé, BP 150 Dalao, Côted'Ivoire

Correspondence N'Dépo OR

Laboratoire d'Amélioration et de la Protection Agricole, Université Jean Lorougnon Guédé, BP 150 Dalao, Côted'Ivoire

Journal of Entomology and Zoology Studies

Available online at www.entomoljournal.com



Host plants associated with tephritidae in Côte d'Ivoire and discovery of a new fruit fly species: Dacus longistylus

N'Dépo OR, Minhibo MY, N'Goran A, Hala NF, Coulibaly A, Soro S and Yéboue NL

Abstract

Host plants associated with Tephritidae in Côte d'Ivoire and discovery of a new fruit fly species: *Dacus longistylus* Fruit flies are a major entomological problem in Côte d'Ivoire. The fruit flies attack wild plants and cultivated plants that are the foci of re-infestations of orchards. The aim of this study is to inventory the host plants and flies associated with them. Various fruit species are collected and incubated in the laboratory. The collected larvae form the fruits are reared and the adult flies emerged are identified. Thirteen species of fruit flies have been identified and associated with twenty-nine fruit species. The fleshy fruits are the most attacked. *Bactrocera dorsalis* is the majority species with an average of 176.87 \pm 90.28 individuals, followed by *Ceratitis cosyra* with 50.9 \pm 33.76 individuals. The Bactrocera dorsalis is strongly represented in the mango. The species *Dacus longistylus* is identified for the first time in Côte-d'Ivoire and is associated only with Sodom Apple. The rate attack of fruit fluctuates between 10 and 100% and the level of fruit infestation varies from one fruit to another.

Keywords: Fruit flies, attack, host plants, Dacus longistylus

1. Introduction

West Africa had enormous potential for export crops. Among these export crops, mango (Mangifera indica L.) represented the most exportation (Anonymous, 2007)^[1]. According to these authors, mango is at the forefront of fruit production in West Africa. For their nutritional and commercial value, fruits contribute to the improvement of social well-being and the health status of populations (Ouedraogo, 2007)^[2]. In addition to these nutritional values, mango products are suppliers of employment and important currencies to the actors (N'Dépo et al., 2010) ^[3]. Unfortunately, these fruits exported are attacked significantly by fruit flies. These dreaded pests attack a wide range of host plants including berries, citrus fruits and wild crops (Mwatawala et al., 2006, Ndiaye 2009, N'Dépo et al., 2015, Niang 2017)^[4, 5, 6, 7]. The direct damage to the fruits is materialized by egg-laying under the skin of the fruit followed by rotting and falling fruits. In mango orchards, the damage has increased with the presence of the orientale fruit fly, Bactrocera dorsalis (N'Dépo, 2010)^[8]. This specie is one of the most devastating in the world and the most dangerous of the genus Bactrocera according to Toshiyaki et al. (2016) [9]. Fruit flies are responsible for important damage and many interceptions of infected fruit containers at European ports. In most West African countries, B. dorsalis populations are very low to missing in the orchards during the dry season (Vayssières et al., 2015)^[10]. These populations reach their peak of growth during the mango production period. It is therefore important to research and characterize the non-preferential areas that harbored flies and serve as the primary source of orchard infestation. The objective of this study was to update the list of host plants for fruit flies in Côte d'Ivoire.

2. Material and Methods

2.1 Study site

The study was conducted from 2005 to 2007, from 2008 to 2009 and from May to June 2017 in four different agro-ecological regions of Côte-d'Ivoire (Figure 1).

The southern region (subequatorial type climate) with the following localities prospected: Abidjan (Marc Delorme station, 5°20 'N - 4°01' W, annual averages of temperature 25.69 \pm 3.3°C and 1625 mm of rain), dominant floristic species are the coconut tree with the

- presence of some fruit trees, Azaguié (fruit production station, 5°37' N 4°02' W, annual averages of temperature 27 ± 1.4 °C and 1500 mm of rain). Azaguié area has been for decades a fruit production area (banana, pineapple, papaya, mango), citrus (orange, lemon, pomelo, mandarin, tangelo) and vegetables. It had prospered in fruit and citrus production under the control of the Research Institute for Fruits and Citrus (IRFA) current CNRA, with its experimental plots sheltered the importance of fruit species and tropical citrus fruits.
- The central region (transitional climate between the subequatorial climate and the Sudanese climate) these are the localities of Yamoussoukro ($6^{\circ}48'$ N $5^{\circ}17'$ W, annual averages of temperature 27,14 ± 2,53°C and 1100 mm of rain), Katiola ($8^{\circ}08'$ N- $5^{\circ}06'$ W, annual averages of 27.2 ± 3.1°C and 1000 mm of rain). The vegetation is dominated by grassy savanna with the presence of rhun palms commonly named *Borassus flabellifer* and rattan palms. There are also crops trees: mango, cocoa, coffee, cashew and some citrus (Orange, mandarin, grapefruit).
- The northern region (Sudanese type climate), the main export mango production area with the localities of

Korhogo (Lataha station, 9°34' N - 5°37' W, annual averages of temperature $24.42 \pm 0.5^{\circ}$ C and 928.85 mm of rain) and Sinematiali (9°55 'N - 5°22' W, annual averages of temperature $24.42 \pm 0.5^{\circ}$ C and 928.85 mm of rain). The vegetation is savanna wooded type. There are also varieties of mango trees (*Kent, Amelie, Brooks, Palmer, Smith, Valencia* etc.), citrus trees, papayas, cashew trees, African locust bean, shea and other wild fruit trees.

The western central region with Daloa (6°55' N - 6°30' W, annual average temperatures between 21°C and 36°C and 1000 to 1500 mm of rain) has the same climate as the center. The vegetation is a dense forest with a regressive evolution. There are cash crops including cocoa, coffee, oil palm, cashew and rubber. During this study, the fruits collection was done lasting the rainy season.

2.2 Material

2.2.1 Vegetal material

Various fruits are collected. The number of trees visited is a function of the diversity, density and the fruits availability during collection (Table 1).

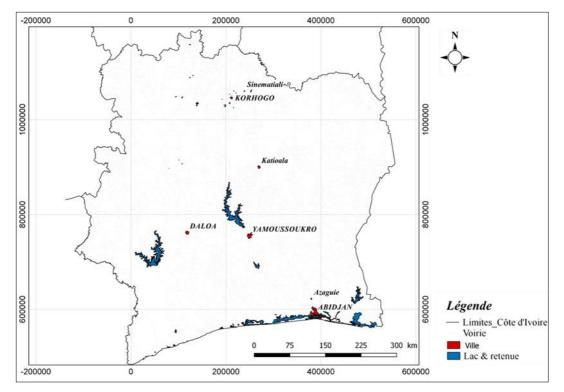


Fig 1: Prospected localities during fruits sampling in Côte d'Ivoire

Table 1: Sampled fruit species and their areas of origin

Localities	Fruit species	Scientific name	Botanical family					
	Custard apple	Annona recticulata	Annonaceae					
	Star fruit	Averrhoa carambola	Oxalidaceae					
	Soursop	Annona diversifolia	Annonaceae					
	Papaya	Carica papaya	Caricaceae					
	Tangelo	Citrus x tangelo	Rutaceae					
	Orange	Citrus sinensis	Rutaceae					
Azaguié	Eggfruit	Pouteria campechiana	Sapotaceae					
-	Grapefruit	Citrus x paradisi	Rutaceae					
	Sapodilla	Achra sapota	Sapotaceae					
	Bigarad	Citrus aurantium	Rutaceae					
	Wild mango	Irvingia gabonensis	Irvingiaceae					
	Combava	Citus hystrix	Rutaceae					
	Malay apple	Syzygium malaccense	Myrtaceae					

	Milk fruit	Chrysophyllum cainito	Sapotaceae					
	Bilimbi	Averrhoa bilimbi	Oxalidaceae					
	Douka	Tieghemella africana	Sapotaceae					
	Grapefruit	Citrus grandis	Rutaceae					
	Jew plum	Spondias dulcis	Anacardiaceae					
	Rose-apple	Syzygium jambos	Myrtaceae					
	Mangousteen	Garcinia mangoustana	Clusiaceae Passifloraceae					
	Grenadilla	Passiflora edulis						
	Banana	Musa sp	Musaceae					
	Mango	Mangifera indica	Anacardiaceae					
	Papaya	Carica papaya	Caricaceae					
A 1.: J:	Avocado	Persea americana	Lauraceae					
Abidjan	Cattle stick	Carpolobia lutae	polygalaceae					
	Melon	Cucumis melo	Cucurbitaceae					
	Coffee	Coffeae arabica	Rubiaceae					
Yamoussoukro	Mango	Mangifera indica	Anacardiaceae					
	Papaya	Carica papaya	Caricaceae					
	Coffee	Coffeae arabica	Rubiaceae					
Katiola	Guava	Psidium goyava	Myrtaceae					
	Mango	Mangifera indica	Anacardiaceae					
	papaya	Carica papaya	Caricaceae					
	Sodom apple	Calotropis procera	Apocynaceae					
Korhogo	Wild custard-apple	Annona senegalensis	Annonaceae					
Komogo	Cucumber	Cucumis sativus	Cucurbitaceae					
	Pumpkin	Cucurbita pepo	Cucurbitaceae					
	Cashew nut	Anacardium occidentale	Anacardiaceae					
	Shea	Vitellaria paradoxa	sapotaceae					
Daloa	Sodom apple	Calotropis procera	Apocynaceae					
Dalla	Yellow mombin	Spondias mombin	Anacardiaceae					

2.2.2 Incubation and breeding equipment of fruit flies

It consists of plastic basins, sand sterilized by heating in an oven, muslin cloths and breeding boxes.

2.2.3 Fly identification equipment

It's a binocular loupe brand "*MOTIC*" with 10 X 20 magnification and fruit fly identification guide (Ekesi and Billah, 2007)^[11].

2.3 Methods

2.3.1 Fruit collection, incubation and breeding fruit fly

The ripe fruits were essentially selected, those bearing attack traces and those dragging on the ground. Fruit collection is done every two weeks. The fruits are classified by variety and weighed before incubation. Each variety of fruit is deposited on the sand previously wet in a container. The fruits and the container were closed by a muslin cloth following the same model of N'Dépo et al. (2009 and 2010) [12, 3]. On Each container it's noted on the label: variety of fruit, number of fruits, origin, collection date and the fruit weight. The containers are put under a shelter far from the sun's rays. Container supports are brushed with oil to avoid the predators action of ants on the larvae. The rotting fruits are dissected in water and the larvae are recovered by flotation. The pupae and the larvae buried in the container sand are recovered and put in breeding boxes containing sand previously humidified until the emergence of adult flies. The flies are then identified using the binocular loupe and identification guide in the laboratory.

2.3.2 Identification of fruit flies

Fruit flies emerging from different fruits were identified using a binocular loupe brand "*MOTIC*", 10x20 magnification and identification guide (Ekesi and Billah, 2007) ^[11]. For certain

species with identification Uncertain, the samples were shipped at the Royal Museum of Central Africa of Tervuren (RMCA) in Belgium for confirmation.

2.3.4 Statistical exploitation of data

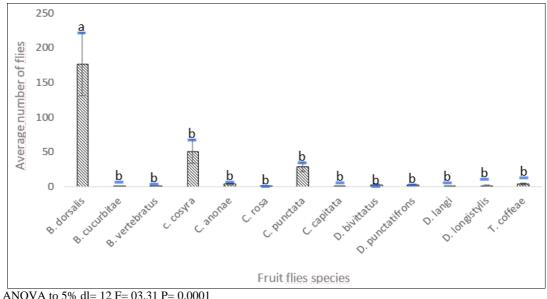
The relative abundance of fruit flies, the rate of infestation and attack of the different fruits are subjected to an analysis of variance (ANOVA) at the threshold of 5% using the software *STATISTICA* v.7.1. The averages obtained are classified according to the Student Newmann Keuls test. The host-plant and fruit fly relationship is analyzed by Correspondence Factor Analysis after a transformation of the data with the square root function.

3. Results and Discussion

3.1 Results

3.1.1 Inventory of emerged fruit flies

Thirteen (13) fruit fly species have been identified in the fruits. These include Zeugodacus cucurbitae, Bactrocera dorsalis, Ceratitis anonae, Ceratis cosyra, Ceratitis capitata, Ceratitis punctata, Ceratitis rosa, Dacus bivittatus, Dacus punctatifrons, Dacus langi, Dacus longistylus, Dacus vertebratus, and Trirhithrium coffeae. Among these species, B. dorsalis is mostly represented with an average of 176.87 \pm 90.28 individuals. It's followed by C. cosyra with an average of 50.9 \pm 33.76 individuals and C. punctata with 28.03 \pm .13,78 flies. The other species were minority with a relative abundance fluctuating between 0.05 ± 0.03 and 04.35 ± 03.06 flies (Figure 2). Statistical treatments reveal a highly significant difference ($P \le 0.01$) between species abundance. At the level of the minority species, D. longistylus has been identified for the first time in Côte d'Ivoire and found on a single fruit species the Sodom apple (Calotropis procera) belonging to the family Apocynaceae (Figure 3).



ANOVA to 5% dl= 12 F= 03.31 P= 0.0001Averages followed by the same letter are not statistically significant

Fig 2: Average number of flies per species in all fruits from June 2005 to May 2007 and September 2008 to August 2009 and May to June 2017






a: Egg laying of *Dacus longistylus* on the apple Sodom b: Larvae of *Dacus longistylus* in the Sodom apple


Fig 3: Damage of Dacus longistylus on the Sodom apple

3.1.2 Description of Dacus longistylus (Wiedemann, 1830)

D. longistylus has a color ranging from light brown to dark brown through to dark brown for other individuals. The head: has antennas consisting of three segments each and three triangle-shaped ocelli at the top of the head with a pale silvery yellow front. The wings are transparent with a characteristic apical spot at the Sub-costal vein (Figure 4a). There are no spots on the anal stripe of wing. The thorax is devoid of

thoracic features. There is a typical triangle-like (dark yellow or pale yellow) spot at the base of the scutum that extends almost one-third of its length (Figure 4b). The scutellum is pale yellow to dark yellow with two yellow marking (katatergite and anatergite) on each side of the thorax. The legs are colored pale yellow with black spots at each femur and terminated with claws (Figure 4c). The abdomen has tergites (segments) colored with brown bands and merged at their ends. In the female, it is terminated by a slender ovipositor and disproportionate hence the name "longistylus" (Figure 4d)





a: Wing spot; b: Thoracic spot; c: Spotted legs; d: Disproportionate Ovipositor

Fig 4: Few traits of recognition of Dacus longistylus

3.1.3 Fruit flies host plants' inventory

A total of 3 436 fruits divided in seventeen (17) families and thirty-five (35) species were collected and incubated. 21 793 fruit flies emerged from twenty-nine (29) fruit species on 35 fruit species collected. They are divided into thirteen (13) species of fruit flies belonging to four genera which are *Ceratitis, Bactrocera, Dacus* and *Trirhithrium* (Table 2). Only Rose-apple (*Syzygium jambos*), Granadilla (*Passiflora edulis*), douka (*Tieghemella africana*), bilimbi (*Averrhoa bilimbi*), Mangosteen (*Garcinia mangoustana*) and Jew plum (*Spondias dulcis*) have not hosted fruit flies. *B. dorsalis* is the majority species (Figure 5) and is strongly represented in mango (83.45%) followed by *C. cosyra* with 15.15%. It has

been found in 23 fruit species. The other species, although minor in comparison with the latter, have higher or lower proportions in the fruits collected, including *C. punctata* with 98.45% in the "eggfruit. *D. longistylus* is present only in Sodom apple (*C. procera*) (100%). The infeodation status of fruit flies to certain fruit species has been brought out by factorial correspondence analysis. This analysis shows that *T. coffeae* is associated to coffee, *C. cosyra* is in cattle stick, custard apple and Mango. *C. punctata* is associated to eggfruit, Citrus, Sapodilla and wild custard apple. *D. bivittatus* is present in Papaya and pumpkin and *B. dorsalis* is strongly associated with Mango (Figure 6).

	Sapodilla (<i>Achra</i> sanota)	(Anacarduium	Soursop (Annona diversifolia)	Custard apple (Annona recticulata)	Wild c.apple (Annona conocaloneic)	Cattle stick (Carpolobia lutea)	Star fruit (Averrhoa caramhola)	Sodom apple (<i>Calotropis procera</i>)	Papaya (<i>Carica</i> papava)	Grapefruit (<i>Citrus</i> arandis)	Combava (Citrus hvstrir)	Orange (<i>Citrus sinensis</i>)	Bigarad (Citrus x aurantum).	Grapefruit (<i>Citrus x</i> naradisi)	Tangelo (<i>Citrus x</i> tangelo)	Coffee (Coffeae arabica)	Melon (Cucumis melo)	Cucumber (<i>Cucumis</i>	Pumpkin (Cucurbita neno)	Wild mango(<i>Irvingia</i>	Mango (M <i>angifera</i> indica)	Avocado (<i>Persea</i> americana)	Gava (Psidium goyava)	eggfruit (<i>Pouteria</i> campechiana)	(Chrysophullum	Malay apple (Svzvoium malaccense)	Shea (<i>Vitellaria</i> naradova)		Y ellow mombin (Snondia momhin)
Zc	-	-	-	-	-	-	-	-	-	-	-	01	-	-	-	-	-	15	01	-	02	-	-	-	-	-	-		-
Bd	01	05	186	28	-		01		239	67	-	43	108	34	06	-	-	-	07	39	13243	82	02	01	01	10	04	11	01
Cca	-	-	-	-	-	24		-	-	-	-	01	-	-	-	-	-	-	-	-	-	-	-		-	-	-	-	-
Ca	02	-	246	09	-	-	-	-	-	-	-		04	17	-	-	-	-	-	-	-	-	-	13	-	-	-	-	-
Cc	-	-	-	421	-	680	-	-	-	-	-	-	-		-	-	-	-	-	-	2916	-	-	02	-	-	02	-	-
Ср	54	-	-	-	37	-	-	-	-	-	05	124	439	03	04	-	-	-	-	-	235	-	-	1444	-	-	-	-	-
Cr	-	-	-	-	-	-	-	-	-	-	-	-	-	-	-	-	-	-	-	-	04	-	-	-	-	-	-	-	-
Db	-	-	-	-	-	-	-		172	-	-	-	-	-	-	-	-	-	41	-	28	-	-	-	-	-	-	01	-
Dl	-	-	03	-	-	-	-	-	-	-	-	-	-	-	-	-	-	-	-	-	10	-	-	-	-	-	-	-	-
Dlo	-	1	-	-	-	-	I	128	-	-	-	1	-	-	-	1	-	I	-	-	-	-	-	-	I	-	-	-	-
Dp	-	-	-	-	-	-	I	-	-	-	-	1	-	-	-	1	-	I	-	-	227	-	-	-	I	-	-	-	-
Dv	-	1	-	-	-	-	I	-	-	-	-	1	-	-	-	1	25	I	-	-	-	-	-	-	I	-	-	-	-
Tc	-	-	-	-	-	-	-	-	-	-	-	-	-	-	-	344	-	-	-	-	-	-	-	-	I	-	-	-	-

NB : - : Absence de mouches des fruits

Zc : Zeugodacus cucurbitae, Bd : Bactrocera dorsalis, Cca : Ceratitis capitata, Ca : Ceratitis anonae, Cc : Ceratitis cosyra, Cp : Ceratitis punctata, Cr : Ceratitis rosa, Db : Dacus bivittatus, Dl : Dacus langi, Dlo : Dacus longistylus, Dp : Dacus puctatifrons, Dv : Dacus vertebratus, Tc: Trithrum coffeae

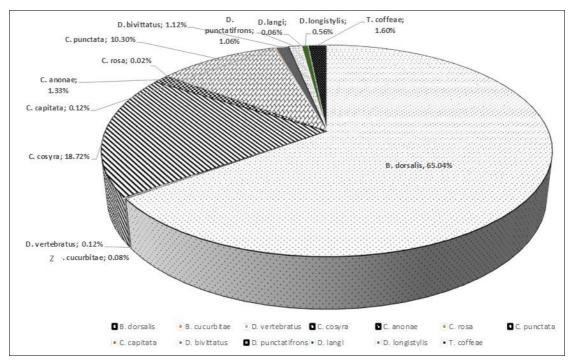
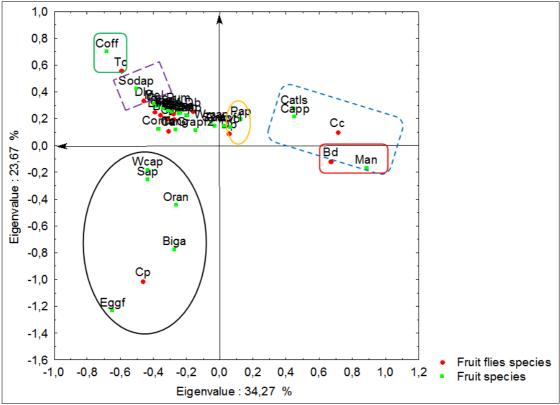


Fig 5: Proportion of flies in fruits



Bi : Bactrocera invadens, Zc : B. cucurbitae, Ca : Ceratitis anonae, Cc : C. cosyra, Cca : C. capitata, Cp : C. punctata, Cr : C. rosa, Db : Dacus bivittatus, Dl : D. langi, Dp : D. punctatifrons, Dv : D. vertebratus, Dlo : D. longistylus, Tc : Trirhithrum coffeae.

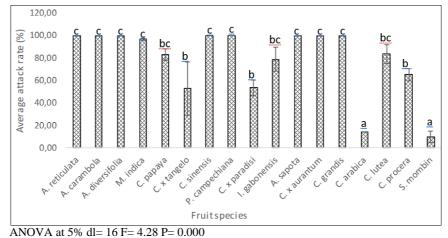
Sap : *Sapodilla*, Casn : *Cashew nut*, Starf : *Star fruit*, Avo : *Avocado*, Sodap: Sodom apple, Oran: Orange, Wman: Wild mango, Biga: Bigarad, She: Shea, Mel: Melo, Man: Mango, Eggf: Eggfruit, Pap : Papaya, Gav : Gava, Cof : Coffee, Com : Combava, Sour :Soursop, Capp : Custard apple, Wcap : Wild custard apple, Grapf2 : Grapefruit (*C. paradisi*), Tang : Tangelo, Grapf1 : Grapefruit (*C. grandis*), Cuc : Cucumber, Pum : Pumpkin, Mel : Melo, Ban : Banana sp, Yelm : Yellow mombin, Mapp : Malay apple, Milkf : Milk fruit.

Fig 6: Correspondence of flies to favorite fruit-hosts

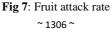
3.1.4 Attack and fruit infestation rate

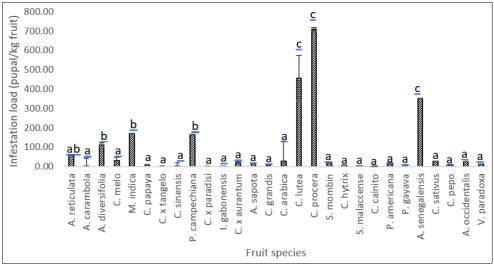
Fruits bearing fruit flies have a rate of attack and load (infestation) varying from one plant to another depending on their availability and the quantities collected. At the level of attacks, this rate fluctuates between 10 and 100%. Statistical treatments reveal a highly significant difference ($P \le 0.01$, F= 4.28) between fruit attacks. Except the other fruits, the coffee and yellow mombin have the lowest attack rates 14.28% and 10% respectively (Figure 7). The other fruit species present a strong attack rate varying between 52.67 and 100 % (Figure

7). Two groups are distinguished regarding to the level of infestation or fruit infestation loads. The first have low infestation rate ranging from 0.065 to 32.35 pupae / kg. fruit and the second group of fruit varieties with an infestation rate of more than 50 pupae / kg. fruit. Among these latter, the sodom apple, cattle stick, wild apple, eggfruit and soursop have loads of 708.91 pupae, 456.82 pupae, 352.38 pupae, 165.5 pupae and 112.41 pupae / kg. fruit respectively (Figure 8). Statistical treatments reveal a highly significant difference ($P \le 0.01$, F= 1.91) between fruit infestations.



Averages followed by the same letter are not statistically significant





ANOVA at 5% dl= 27 F= 1.91 P= 0.01

Averages followed by the same letter are not statistically significant

Fig 8: Fruit infestation rate

3.2 Discussion

Various fruit fly species have been identified on a wide range of collected fruit-hosts. Most of these fly species except Dacus longistylus have already been observed in other parts of Africa (Mwatawala et al., 2004, Vayssières et al., 2004 and 2005, DAAF, 2013) [13, 14, 15, 16] and also in Côte d'Ivoire (Hala, 2001)^[17]. These polyphagous insects attack host fruits with a presence rate depending of plants species. Indeed, the high abundance of B. dorsalis in a fruit-host would explain the preferential host status compared to the circumstantial hosts. This is the case of the mango with a strong infestation of B. dorsalis and C. cosyra because mango orchards, during production, are invaded by a large population of fruit flies so that the fruits are strongly attacked. Also B. dorsalis goes an important distance for searching host plants Our results were similar to those of Vayssières et al. (2015)^[10] in Benin and Keita et al. (2016)^[18] in Mali, who observed during their work an important population of B. dorsalis and C. cosyra in mango orchards. B. dorsalis was lies found on 23 fruit species in addition to mango. This could be explained by its status as polyphagous insect and super competitor and its great ability to adapt to environmental conditions. Indeed, this important range of host plants would serve as reservoirs and refuges to fruit flies' populations. Our results were similar to the result of Ndiaye (2009)^[5]; Ouedraogo et al. (2010)^[19]; Simde and Dakouo (2017)^[20] in Burkina-Faso, where they showed the major role played by alternative host plants in the fruit fly proliferation in non-mango production periods and consequently the re-infestation of mango orchards at the appropriate time. According to Ducky et al. (2004) [21] an intense interspecific competition between B. dorsalis and other native species would cause displacement of other species to other host plants and ecological niches and consequently increase the number of host fruit species. Also, circumstantial host plants would play a key role in the reinfestation cycle of mango orchards and other orchards. As for the newly identified sodom apple tree as a potential host of Tephritidae, it did not host any other fruit fly species except D. longistylus. This may be due to its high toxicity (Maroyi, 2012; Sylvie 2013) ^[22, 23] which inhibits the development of eggs and larvae of sensitive flies. Indeed, all parts of the plant are toxic, however, the white sap in which the contents are higher, contain a complex mixture of chemical compounds, among which cardiotonic glycosides (cardenolides) some of which are steroidal cardiac poisons (Sylvie, 2013, AISAGARDEN, 2010-2018, Anonymous, 2018a, Anonymous, 2018b) ^[23, 24, 25, 26]. Thus, Anonymous (2018b) ^[26] confirms the toxicity of said plant by administering the latex to a mammal. This latex, administered experimentally, was lethal in goats, at the rate of 1 ml / kg per os or 0.005 ml / kg parenterally. The high abundance of *D. longistylus* in the sodom-apple would explain it by an exceptional adaptation and a resistance to the toxicity of this plant.

4. Conclusion

Thirteen fruit fly species have been emerged in the fruits in Côte d'Ivoire. Among them the specie *D. longistylus* has been identified for the first time. Twenty-nine fruit species were identified the fruit flies' host plants in Côte d'Ivoire. The specie *B. dorsalis* is mostly represented in fruits and it's strongly associated with Mango. The attack rate of fruit fluctuates between 10 and 100%. The level of fruit infestation varies from one fruit to another. Fruit flies activity could compromise the agricultural sector in Côte d'Ivoire.

5. References

- 1. Anonymes. La mangue, une filière phare en Afrique de l'Ouest : mangue/ mouches des fruits. Fiche introductive, Groupe de travail. Communauté de pratiques sur l'horticulture en Afrique Sub-saharienne (Cop-Horti), 2007, 2p.
- Ouedraogo SN. Etude des attaques des mouches des fruits (Diptera: Tephritidae) sur la mangue dans la province du Kénédougou (Ouest du Burkina-Faso). Mémoire de Diplômes d'Etude Approfondie (DEA), Université Polytechnique de Bobo-Dioaulasso, 2007, 57p.
- N'Dépo OR, Hala NF, Gnago A, Allou K, Kouassi KP, Vayssières JF *et al.* Inventaire des mouches des fruits de trois régions Agro-écologiques et plantes-hôtes associées à l'espèce nouvelle *Bactrocer (Bactrocera) invadens* Drew *et al.* (Diptera: Tephritidae) en Côte d'Ivoire. European Journal of Scientific Research. 2010; 46(1):63-72.
- 4. Mwatawala MW, De Meyer M, Makundi RH, Maerere

PA. Biodivresity of fruit flies (Diptera: Tephritidae) in orchards in different agro-écological zones of the Morogoro, Tanzania. Fruits. 2006; 61(5):321-332.

- Ndiaye O. Plantes-hôtes et foyers de réinfestation des mouches des fruits : facteurs phénologiques, morpho physiologiques déterminants sur les infestations de la mangue. Résumé du mémoire de DEA : Agronomie et protection des cultures, Université de Thiès, Agritrop, 2009, 76p.
- N'Dépo OR, Hala NF, N'Da AA, Coulibaly F, Kouassi PK, Vayssières JF *et al.* Effective chemical control of fruit flies (Diptera : Tephritidae) pests in mango orchards in northern Côte-d'Ivoire. Int. J Biol. Chem. Sci. 2015; 9(3):1299-1307.
- Niang O. Identification des plantes hôtes et évaluation des populations endogènes de parasitoïdes de mouches des fruits dans le Centre du Sénégal. Résumé. Projet de lutte contre les mouches des fruits, CORAF/WECARD, 2016-2017, 1p.
- N'Dépo OR. Biologie et écologie de Bactrocera invadens Drew, Tsuruta et White, 2005 (Diptera : Tephritidae), principal déprédateur des vergers fruitiers en Côted'Ivoire : possibilité de lutte chimique raisonnée contre les mouches des fruits. Mémoire de Doctorat de Thèse Unique, Université de Cocody-Abidjan (Côte d'Ivoire), 2010, 177p.
- 9. Toshiyuki D, Guy JH, Timothy GG, Anthony RC, Peter AF, Domingos RC *et al.* Phytosanitary treatments against *Bactrocera dorsalis* (Diptera : Tephritidae): current station and future prospects. Journal of Economic Entomoly Advance Access, 2016, 1-13.
- Vayssières JF, De Meyer M, Ouagoussounon I, Sinzogan A, Adandonon A, Korie S *et al.* Seasonal abundance of mango fruit flies (Diptera : Tephritidae) and ecological implications for their Management in mango.and cashew orchards in Benin (Centre & North). Journal of Economic Entomology. 2015; 5(108):2213-2230.
- Ekesi S, Billah MK. A field guide to the management of economically important Tephritid fruit flies in Africa. ICIPE Science Press, 2nd edition, Nairobi, Kenya, 2007, 34p.
- N'Dépo OR, Hala NF, Allou K, Aboua LR, Kouassi KP, Vayssières JF *et al.* Abondance des mouches des fruits dans les zones de production fruitière de Côte d'Ivoire: dynamique des populations de *Bactrocera invadens* (Diptera : Tephritidae). Fruits. 2009; 64(5):313-324.
- 13. Mwatawala MW, White IM, Maerere PA, Sekondo FJ, De Meyer M. A new invasive *Bactrocera* species (Diptera : Tephritidae) in Tanzania. African Entomology. 2004; 12(1):154-156.
- 14. Vayssières JF, Fatogoma S, Moussa N. Inventaire des espèces de mouches des fruits (Diptera : Tephritidae) inféodées au manguier au Mali et essai de lutte raisonnée. Fruits, 2004; 59(1):1-14.
- Vayssières JF, Georg G, Orphée L, Dossa P, Akponon C. A new *Bactrocera* species in Benin among fruit fly (Diptera : Tephritidae) species. Fruits. 2005; 60(6):371-377.
- Daaf. Mouches des fruits et fruits-hôtes. Fiche d'information, Direction de l'Alimentation, de l'Agriculture et de la Forêt de la Réunion (DAAF), 2013, 4p.
- 17. Hala NF. Lutte contre les mouches des fruits. Convention CNRA/ ICIPE, Rapport d'exécution technique 2000,

CNRA, 2001, 11p.

- Keita YF, Sodio BA, Quilici S, Maiga HM, Chiroleu F, Diarra B *et al.* Relations entre facteurs climatiques et mouches des fruits (Diptera : Tephritidae) dans une zone soudanienne au Mali. Cahiers du CBRST, Environnement et Sciences de l'Ingénieur., N° 9, 2016, 12p.
- Ouedraogo SN, Vayssières JF, Dabiré AR, Lefèvre CR. Fruitiers locaux hôtes des mouches des fruits (Diptera : Tephritidae) inféodées au manguier dans l'ouest du Burkina-Faso : identification et taux d'infestation. Fruit, Vegetable and Cereal Science and Biotechnology. 2010, 36-41.
- Simde R, Dakouo D. Plantes-hôtes et détection des mouches des fruits en période hors production de mangues dans la région des Hauts-Bassins du Burkina-Faso. Agronomie Africaine Sp. 2017; 29(1):99-108.
- 21. Duyck PF, David P, Quilici S. A review of relationships between interspecific competition and invasions in fruit flies (Diptera: Tephritidae). Ecological Entomology. 2004; 29:511-520.
- 22. Maroyi A. *Calotropis procera* (Aiton) W.T. Aiton. *In* : Schmelzer GH and Gurib-Fakim, A (Eds). Prota 11(2) : Médicinal plants/Plantes médicinales 2. *PROTA*, Wageningen, Pays Bas, 2012, 2p.
- 23. Sylvie J. Le pommier de sodome-Calotropis procera, plante médicinale Touareg, 2013, 2p.
- 24. Aisagarden. Le goût des plantes rares : *Calotropis procera* (pommier de sodome/ Arbre à couilles) Graine. https:// www.alsaigarden.com/fr/. 06 Avril 2018.
- 25. Anonymes. Pommier de sodome (*Calotropis procera*). 06 Avril, 2018a, 5p.
- 26. Anonymes. Toxiplante *Calotropis*. https://www.toxiplante.fr. 06 Avril, 2018b, 2p.