JOURNAL OF Evolutionary Biology

Coming to America: multiple origins of New World geckos

T. GAMBLE*†, A. M. BAUER‡, G. R. COLLI§, E. GREENBAUM‡¹, T. R. JACKMAN‡, L. J. VITT¶ & A. M. SIMONS†**

*Department of Genetics, Cell Biology and Development, University of Minnesota, Minneapolis, MN, USA

Department of Biology, Villanova University, Villanova, PA, USA

¶Sam Noble Oklahoma Museum of Natural History and Department of Zoology, University of Oklahoma, Norman, OK, USA

** Department of Fisheries, Wildlife and Conservation Biology, University of Minnesota, St. Paul, MN, USA

Keywords:

biogeography; dispersal; Gekkota; phylogeny; South America; Squamata; vicariance.

Abstract

Geckos in the Western Hemisphere provide an excellent model to study faunal assembly at a continental scale. We generated a time-calibrated phylogeny, including exemplars of all New World gecko genera, to produce a biogeographical scenario for the New World geckos. Patterns of New World gecko origins are consistent with almost every biogeographical scenario utilized by a terrestrial vertebrate with different New World lineages showing evidence of vicariance, dispersal via temporary land bridge, overseas dispersal or anthropogenic introductions. We also recovered a strong relationship between clade age and species diversity, with older New World lineages having more species than more recently arrived lineages. Our data provide the first phylogenetic hypothesis for all New World geckos and highlight the intricate origins and ongoing organization of continental faunas. The phylogenetic and biogeographical hypotheses presented here provide an historical framework to further pursue research on the diversification and assembly of the New World herpetofauna.

Introduction

The South American flora and fauna is long thought to have evolved *in situ*, subsequent to Gondwanan vicariance, followed by a long period of isolation (Raven & Axelrod, 1974; Duellman, 1979; Simpson, 1980; Gentry, 1982). Recent use of time-calibrated phylogenies have altered this view, and ample evidence indicates many plant and animal lineages dispersed to South America through a variety of routes after the physical separation from Africa (Carranza *et al.*, 2000; Pennington & Dick, 2004; Renner, 2004; Sanmartin & Ronquist, 2004; Poux *et al.*, 2006; Vidal *et al.*, 2008; Voelker *et al.*, 2009). Indeed, recognizing the importance of overseas dispersal in the assembly of regional floras and faunas has been called a 'counter-revolution' in biogeography (de Queiroz, 2005). It is clear that the reptile fauna of South America, for example, has its origins via both Gondwanan vicariance and overseas dispersal (Duellman, 1979; Bauer, 1993: Noonan & Chippindale, 2006). Some groups, such as skinks (Whiting et al., 2006), blindsnakes (Vidal et al., 2010) and amphisbaenians (Vidal et al., 2008), have particularly complex histories with multiple independent entries into the Western Hemisphere. Similarly, it has long been hypothesized that New World geckos as a whole are composed of several disparate elements (Darlington, 1957; Kluge, 1967, 1969; Vanzolini, 1968; Bauer, 1993). This has been corroborated by recent molecular phylogenetic studies showing a vicariant origin for one clade, the Sphaerodactylini (Gamble et al., 2008b) and several independent, trans-Atlantic dispersals in the gekkonid genera Tarentola (Carranza et al., 2000) and Hemidactylus (Carranza & Arnold, 2006).

Geckos are particularly well suited as models to study faunal origins and subsequent diversification in the Western Hemisphere. First, geckos are a geologically ancient group (Kluge, 1987; Conrad & Norell, 2006), meaning that Gondwanan vicariance likely influenced their global distribution. Second, many gecko lineages are

[†]Bell Museum of Natural History, University of Minnesota, St. Paul, MN, USA

[§]Departamento de Zoologia, Universidade de Brasília, Brasília, DF, Brazil

Correspondence: Tony Gamble, Department of Genetics, Cell Biology

and Development, University of Minnesota, 6-160 Jackson Hall,

³²¹ Church St SE, Minneapolis, MN 55455, USA.

Tel.: +1 612 626 4259; fax: +1 612 626 6140;

e-mail: gambl007@umn.edu

¹Present address: Department of Biological Sciences, University of Texas at El Paso, El Paso, TX, USA.

accomplished overseas dispersers, with numerous species distributed on volcanic and coral islands around the world (Bauer, 1994; Carranza *et al.*, 2000; Austin *et al.*, 2004; Rocha *et al.*, 2007). Most gecko species posses a suite of characteristics that makes them amenable to overseas dispersal, including hard-shelled eggs resistant to desiccation (Dunson & Bramham, 1981; Dunson, 1982), eggs that tolerate short-term immersion in sea water (Brown & Alcala, 1957) and a complex, digital-adhesive mechanism (Russell, 2002) that allows geckos to hold on to vegetation and other flotsam. More recently, anthropogenic activities have spread many gecko species across the globe, and several New World gecko species are clearly the result of this human-mediated transportation (Kluge, 1969; Lever, 2003; Fuenmayor *et al.*, 2005).

Geckos are also interesting models to study the relationship between lineage age and species diversity. because they likely arrived in the New World multiple times over tens of millions of years. No consensus exists as to the generality of this relationship, and some studies have found a strong relationship between clade age and diversity (Stephens & Wiens, 2003; Wiens et al., 2006b, 2009; McPeek & Brown, 2007), whereas others have not (Magallon & Sanderson, 2001; Ricklefs, 2006; Seehausen, 2006; Ricklefs et al., 2007). The relationship between clade age and diversity can involve the order in which lineages arrive in a region, with potentially higher species diversity for early dispersers, associated with ecological release because of lack of competitors and exploitation of empty niches (Walker & Valentine, 1984; Schluter, 2000; Moore & Donoghue, 2007). Additionally, the length of time a clade has to diversify in a region, the so-called 'time-for-speciation effect', may influence species diversity, with older clades having more time to accumulate species than younger clades (Cracraft, 1985; Stephens & Wiens, 2003; Wiens et al., 2006b; McPeek & Brown, 2007). Knowledge of such a relationship in a clade can guide future research and help formulate testable ecological and biogeographical hypotheses.

We conducted a phylogenetic analysis of gekkotan lizards, including exemplars of all described New World genera, with the following objectives: (i) provide a phylogenetic hypothesis for geckos of the Western Hemisphere; (ii) estimate divergence dates for all New World gecko lineages and use that time-calibrated phylogeny to evaluate the relative contribution of dispersal and vicariance in the origins of the New World gecko fauna; and (iii) determine whether clade age is correlated with species richness in New World gecko lineages.

Materials and methods

Phylogenetic analyses

We extracted genomic DNA from muscle, liver or tail clips using the DNeasy Blood & Tissue kit (Qiagen, Valencia, CA, USA). We used PCR to amplify portions of five nuclear protein-coding genes: recombination-activating gene 1 (*RAG1*), recombination-activating gene 2 (*RAG2*), oocyte maturation factor MOS (*C-MOS*), acetylcholinergic receptor M4 (*ACM4* or *CHRM4*) and phosducin (*PDC*). Primers, PCR conditions and sequencing conditions are detailed elsewhere (Bauer *et al.*, 2007; Gamble *et al.*, 2008a), and all PCRs were run with negative controls. We aligned sequences using T-Coffee (Notredame *et al.*, 2000), and all sequences were translated to amino acids using MACCLADE 4.08 (Maddison & Maddison, 1992) to confirm alignment and gap placement.

We analysed the concatenated dataset using maximum likelihood (ML) with the program RAXML 7.0.3 (Stamatakis, 2006). Data were partitioned by both gene and codon (15 partitions) using the general time reversible (GTR) + Γ model for each partition. All partitions were assigned GTR-based models as these are the only models utilized in RAXML (Stamatakis, 2006). All other model parameters were estimated from the data. We assessed nodal support using nonparametric bootstrapping (Felsenstein, 1985) with 1000 pseudoreplicates.

Phylogenetic hypothesis testing

The thorough sampling of New World gecko taxa allowed us to test several phylogenetic and biogeographical hypotheses. Alternative phylogenetic hypotheses were produced using the topology constraint function in RAXML. We compared the alternative phylogenetic hypotheses to the optimal ML tree using the Shimodaira–Hasegawa test (SH test) (Shimodaira & Hasegawa, 1999) implemented in RAXML, with data partitioned as before. We also tested alternative phylogenetic hypotheses in a Bayesian framework. We used the filter option in PAUP* (Swofford, 2002) to calculate the posterior probabilities of the constrained trees in the posterior distribution of trees from the BEAST analysis described later (Huelsenbeck *et al.*, 2002).

Tree calibration and dating

We estimated divergence dates using a Bayesian uncorrelated relaxed clock as implemented in BEAST 1.4.8 (Drummond *et al.*, 2006; Drummond & Rambaut, 2007). We used a Yule prior on speciation rates and partitioned the dataset by codon with GTR + I + G model for each partition. Model selection was determined using the Akaike information criterion (AIC) as implemented in JMODEL-TEST (Posada, 2008). Calibration choice is described in the following text. We conducted three independent analyses of 10 000 000 generations each, logging trees every 1000 generations. Output was analysed using Tracer (Rambaut & Drummond, 2007), and all runs, minus burn-in, were combined to estimate topology and divergence times.

We assessed the consistency of our divergence date calibrations using the fossil cross-validation method of Near *et al.* (2005). This method identifies inconsistent

fossil calibration points in analyses with multiple calibrations by examining the agreement between each calibration point and all other fossils in the analysis (Near *et al.*, 2005). This was carried out using each calibration, on its own, to estimate ages of the other calibrations, the so-called 'molecular age' of the calibration. Each fossil calibration was assessed using F-tests, and only calibrations that minimized the difference between the fossil age and the 'molecular age' were used. Cross-validation analyses were conducted in r8s (Sanderson, 2003) using penalized likelihood with the TN algorithm and maximum likelihood tree. The program r8s has a tendency to unrealistically push back the age of the root when calibrations are close to the tips of the phylogeny (Hugall et al., 2007). We countered this artefact during our crossvalidation analyses by imposing a maximum age for squamates using the oldest known squamate fossil, Tikiguania estesi, from the late Triassic, 230 Ma (Datta & Rayz, 2006).

We assessed eight fossil and biogeographical calibrations to constrain nodes in the divergence date analyses, and most of these calibrations were used in previously published studies (Vidal & Hedges, 2005; Wiens et al., 2006a; Gamble et al., 2008b). Three of these calibrations were excluded from further analyses by the fossil crossvalidation described previously. The excluded calibrations were the following: (i) the minimum age for the divergence between Euleptes and the clade containing Teratoscincus, Quedenfeldtia and Aristelliger as 22.5 Ma using fossil Euleptes (Agusti et al., 2001; Muller, 2001); (ii) a minimum age for the Gekkonoidea at 55 Ma using the oldest known fossils of hard-shelled gecko eggs from Wyoming (Hirsch, 1996); and (iii) a minimum age for the Iguania/Anguimorpha divergence using the fossil Parviraptor estesi, 144 Ma (Rieppel, 1994). The remaining calibrations and settings were used in the BEAST analyses: (iv) an exponential prior representing the minimum age for the Helodermatidae/Anguidae split using the fossil Primaderma nessovi, 99 Ma (Nydam, 2000); (v) an exponential prior representing the minimum age for the Paradelma orientalis/Pygopus nigriceps split, calibrated using the fossil Pygopus hortulanus, 20 Ma (Hutchinson, 1997; Jennings et al., 2003); (vi) an exponential prior representing the divergence between the Sphaerodactylus cinereus group, represented in this study by Sphaerodactylus elegans (Hass, 1991), and its sister taxon was calibrated with amber-preserved Sphaerodactylus sp., 20 Ma (Kluge, 1995; Iturralde-Vinent & MacPhee, 1996); (vii) a normal prior was used for the Teratoscincus scincus/Teratoscincus roborowskii split calibrated with the Tien Shan-Pamir uplift in western China, 10 Ma (Tapponnier et al., 1981; Abdrakhmatov et al., 1996; Macey et al., 1999). Finally, as mentioned previously (viii), we used a uniform prior to set the maximum age for squamates using the oldest known squamate fossil, T. estesi, 230 Ma (Datta & Rayz, 2006).

We compared the posterior distribution from the results of our **BEAST** analyses to the prior distribution to

ascertain the signal strength in our data (Drummond *et al.*, 2006). The prior distribution was estimated by conducting a **BEAST** analysis without data sampling only from the prior distribution.

Biogeographical analyses

We estimated ancestral distributions for Gekkota with both parsimony and likelihood ancestral state reconstruction methods in Mesquite (Maddison & Maddison, 2008). We incorporated phylogenetic uncertainty into our ancestral state reconstruction by summarizing ancestral states over a random subsample of 5000 post-burn-in trees from the BEAST analyses (Lutzoni et al., 2001). Ancestral states were summarized onto the BEAST consensus tree. We performed three separate analyses that used two different coding schemes. First, we coded species distributions as a binary character, Old World vs. New World. This simplistic scenario was appropriate because we used it primarily to identify where on the phylogeny lineages moved into the New World. For the likelihoodbased analyses, we used both the 1-rate MK1 model (Lewis, 2001) and the asymmetric 2-rate model (Schluter et al., 1997; Pagel, 1999), and used the likelihood ratio test to determine which model provided the best fit for the data. Second, we coded species distributions in a more biogeographically realistic manner, with species assigned to one of the following five biogeographical areas: North America/Central America; Africa/Madagascar including the Arabian peninsula and Socotra archipelago; South America/Caribbean; Europe/Asia including India; and Australia/Oceania, which included New Caledonia, New Guinea, New Zealand and Pacific Islands. We used the 1-rate MK1 model for this second analysis.

We explored the number and directionality of transitions between the Old World and New World using the 'Summarize State Changes Over Trees' function in Mesquite (Maddison & Maddison, 2008). We summarized ancestral states over a random subsample of 5000 of the post-burn-in trees from the BEAST analyses using a parsimony reconstruction model. We used parsimony because Mesquite does not count transitions among states in a likelihood framework if they are equivocal with this function. This can underestimate the actual number of transitions that have occurred over the phylogeny. In a parsimony framework, on the other hand, multiple equally parsimonious reconstructions exist, which eliminates the problem of equivocal reconstructions at a node and provides a more realistic count of potential character transitions.

Clade age and species richness

We estimated the relationship between the number of species in each New World gecko lineage and the amount of time that lineage occupied the region. Several interpretations exist for estimating the timing of colonization of a lineage to a new region (Poux et al., 2005). The extremes are to equate colonization age with stem-clade age or the timing of cladogenesis with the sister taxon in the ancestral region (Vences et al., 2003; Vidal et al., 2008) or to associate colonization age with crown-clade age or the timing of the first cladogenic event within the new region (Yoder et al., 2003; Barker et al., 2004). Conservatively, actual colonization occurs sometime between these two values (Poux et al., 2005, 2006). We were unable to estimate the crown-clade age for all New World lineages because we had only one representative taxon for several of our lineages. We therefore used stem-clade age of each New World lineage as a proxy for the timing of colonization. We estimated species richness for each New World lineage using data from the Reptile Database (Uetz, 2010b). We also incorporated potential increases in species richness in some taxa from the data presented here, specifically in the genera *Pseudogonatodes*, Coleodactylus and Phyllopezus. Finally, we excluded Hemidactylus haitianus and Hemidactylus mabouia from the analyses as they most likely arrived in the Americas via anthropogenic means (see Conclusions).

Results

Phylogenetic analyses

We estimated a maximum likelihood phylogeny from the combined molecular data using fragments of five nuclear protein-coding genes: *RAG1, RAG2, C-MOS, ACM4* and *PDC* (Fig. S1; Table S1). The dataset consisted of 2652 aligned characters of which, within Gekkota, 1802 characters were variable and 1497 characters were parsimony-informative. Sequence alignment was unambiguous, and unique indels in these genes have been commented on elsewhere (Townsend *et al.,* 2004; Gamble *et al.,* 2008a,b; Geurgas *et al.,* 2008). Portions of the phylogeny with short, internal branches were generally poorly supported. This was the case at the base of each of the following clades: Sphaerodactylidae, Phyllodactylidae and Gekkon-idae. Phylogenetic relationships among higher-level

gekkotan clades and among outgroup taxa were largely concordant with previously published phylogenies at well-supported nodes (Han *et al.*, 2004; Townsend *et al.*, 2004; Vidal & Hedges, 2005; Gamble *et al.*, 2008a,b).

Phylogenetic hypothesis testing

We tested several a priori and a posteriori hypotheses related to biogeography, previously proposed phylogenetic hypotheses, and taxonomy (Table 1). The biogeographical hypotheses constrained closely related New World taxa as monophyletic. Monophyly in these clades could potentially result in simpler biogeographical scenarios, e.g. one colonization event vs. two. We considered two biogeographical hypotheses. First, New World Phyllodactylidae, exclusive of species in the Tarentola *americana* clade. form a monophyletic group and dispersed to the New World just once. This a posteriori hypothesis compared a clade consisting of Bogertia, Garthia, Gymnodactylus, Homonota, Phyllodactylus, Phyllopezus and Thecadactylus to our optimal tree, where Thecadactylus was excluded from this clade. We also considered the hypothesis that the Hemidactylus lineages, represented by Hemidactylus brasilianus and Hemidactylus palaichthus, formed a clade and colonized the New World just once. We could not reject either of these hypotheses using the likelihoodbased SH test, but both were rejected by the Bayesian test.

Phylogenetic analyses also produced several unexpected relationships inconsistent with either prior published phylogenetic hypotheses or taxonomy. Several of these previously published hypotheses could not be rejected with the SH test, but were rejected with the Bayesian method. These included: *Aeluroscalabotes felinus* as the sister taxon to the remaining Eublepharidae (Grismer, 1988; Jonniaux & Kumazawa, 2008); monophyly of *Phyllopezus*, excluding *Bogertia*; and monophyly of *Coleodactylus*. Two other hypotheses could not be rejected using either test. These included: (i) *T. americana* as the sister taxon to remaining *Tarentola* (Carranza *et al.*, 2000, 2002) and (ii) monophyly of *Saurodactylus*. Finally, monophyly of a *Homonota* + *Garthia* clade (Kluge, 1964,

Table 1 Results of testing alternative phylogenetic hypotheses using the likelihood-based Shimodaira–Hasegawa test (SH) test in RAXMLand Bayesian posterior probabilities from the BEAST analysis.

Hypothesis	Likelihood	Difference in likelihood	Significant with SH test?	Posterior probability
Best maximum likelihood tree	-63 384.26043	n/a	n/a	n/a
Saurodactylus monophyly	-63 384.33134	-0.07090	No	0.5663
Phyllopezus monophyly	-63 385.24020	-0.97976	No	0.0451
Tarentola americana sister taxon to remaining Tarentola	-63 385.68739	-1.42696	No	0.2061
Thecadactylus forms clade with other New World Phyllodactylidae	-63 386.68409	-2.42366	No	0.0009
Aeluroscalabotes sister taxon to remaining Eublepharidae	-63 387.38857	-3.12814	No	0.0042
Coleodactylus monophyly	-63 393.88910	-9.62867	No	0.0093
Hemidactylus brasilianus + Hemidactylus palaichthus	-63 398.20652	-13.94609	No	0.0000
Garthia + Homonota	-63 418.55371	-34.29328	Yes	0.0000

© 2010 THE AUTHORS. J. EVOL. BIOL. 24 (2011) 231-244 JOURNAL OF EVOLUTIONARY BIOLOGY © 2010 EUROPEAN SOCIETY FOR EVOLUTIONARY BIOLOGY

Table 2 New World gecko lineages recovered in the phylogenetic analyses and their most likely route of entry into the WesternHemisphere. Clade number refers to Figs 1 and 2. Citations refer to other published sources that have used phylogenies to identify theindicated taxa as independent New World lineages.

Clade	Таха	Posterior Stem Age (95% Cl) (Ma)	Origin	New World species diversity	Citations
1	Coleonyx	74 (55–93)	Beringean landbridge	7	Grismer (1988); Jonniaux & Kumazawa (2008)
2	Aristelliger	68 (49–88)	Trans-Atlantic dispersal/North Atlantic land bridge	8	Gamble et al. (2008b)
3	Coleodactylus, Gonatodes, Lepidoblepharis, Pseudogonatodes & Sphaerodactylus	98 (82–114)	Gondwanan vicariance	152	Gamble <i>et al.</i> (2008b)
4	Thecadactylus	72 (58–87)	Trans-Atlantic dispersal/North Atlantic land bridge	2	This study
5	Tarentola americana	12 (7–17)	Trans-Atlantic dispersal	2	Carranza <i>et al.</i> (2000)
6	Bogertia, Garthia, Gymnodactylus, Homonota, Phyllodactylus & Phyllopezus	67 (53–81)	Trans-Atlantic dispersal/North Atlantic land bridge	71	This study
7	Hemidactylus haitianus	4 (1-8)	Anthropogenic dispersal	1	Carranza & Arnold (2006); Weiss & Hedges (2007)
8	Hemidactylus mabouia	2.5 (1–5)	Anthropogenic dispersal	1	Kluge (1969); Carranza & Arnold (2006)
9	Hemidactylus palaichthus	23 (16–30)	Trans-Atlantic dispersal	2	Carranza & Arnold (2006)
10	Hemidactylus brasilianus	15 (9–21)	Trans-Atlantic dispersal	1	Carranza & Arnold (2006)
11	Lygodactylus klugei	25 (16–35)	Trans-Atlantic dispersal	2	This study

1993, 2001) was rejected by both the SH test and the Bayesian analysis.

Tree calibration and dating

We estimated divergence dates using a Bayesian uncorrelated relaxed clock, with five fossil and biogeographical calibrations (Fig. 1; Table 2; Fig. S3). Fossil cross-validation rejected the use of three additional calibrations (Fig. S2). Divergence dates were largely concordant with other published studies (Vidal & Hedges, 2005; Gamble et al., 2008b). The topology from the BEAST analysis was congruent with the RAXML analysis at well-supported nodes. Examination of 95% confidence intervals surrounding the stem age for New World gecko clades showed that only the age of Sphaerodactylini overlapped with the timing of the separation of South American and African continents, whereas other New World gecko lineages were younger. Comparing the posterior estimates of clade age to the prior distributions (Fig. S3) showed the sequence data had a strong influence on clade age estimates and divergence times were not overwhelmed by our calibration priors.

Biogeographical analyses

We recovered multiple independent origins of New World geckos (Figs 1 and 2; Table 2; Figs S3–S6). Ancestral areas were difficult to interpret at several nodes, particularly when the ancestral area was considered equivocal or when a node was poorly supported, e.g. the node in

question was not recovered in many of the sampled Bayesian trees (Table 1). We compared results from the two coding schemes: coding biogeographical areas as a binary character, e.g. Old World and New World, or as five biogeographical regions, and both analyses were largely congruent, although there were more equivocally reconstructed nodes with the five character analysis. For this reason, we focus on the binary reconstruction for the remainder of the paper. The 1-rate MK1 model (-lnL =50.81168372) had a rate of 0.00213. The asymmetric 2-rate model (-lnL = 49.76389421) had a forward rate of 0.00259, e.g. Old World to New World transition, and a backward rate of 0.00076, New World to Old World transition. No significant difference was detected between the 1-rate and 2-rate models using a likelihood ratio test (difference $-\ln L = 1.047789$, d.f. = 1, P = 0.1477).

The majority of Old World/New World divergences originated in the Old World with subsequent dispersal to the Western Hemisphere. Using parsimony, we estimated 10 transitions from the Old World to the New World (min = 7, max = 13) and 1 transition from the New World to the Old World (min = 0, max = 5) (Fig. S7). Two of these entries into the New World, represented by *H. mabouia* and *H. haitianus*, likely resulted from human-mediated dispersal (see Conclusions).

Clade age and species richness

We recovered a positive relationship between age and species richness of each New World lineage using linear regression (with species richness log-transformed;

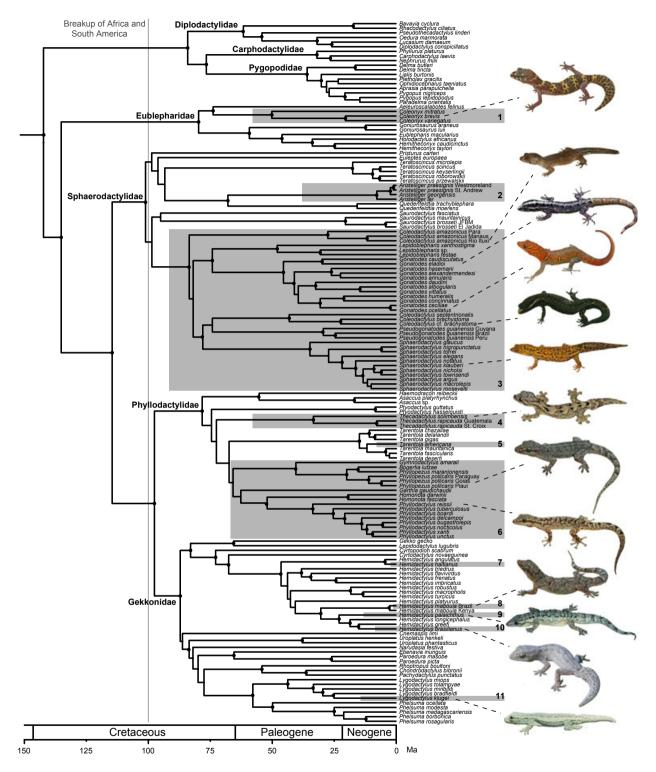


Fig. 1 Time-calibrated gecko phylogeny using a Bayesian uncorrelated relaxed clock, with five fossil and biogeographic calibrations. Grey boxes indicate New World species and clade numbers are referred to in Table 1. Black circles at nodes indicate clades with maximum likelihood bootstrap support > 70. The grey vertical line indicates timing of the Africa/South America split. Photos by LJV and TG.

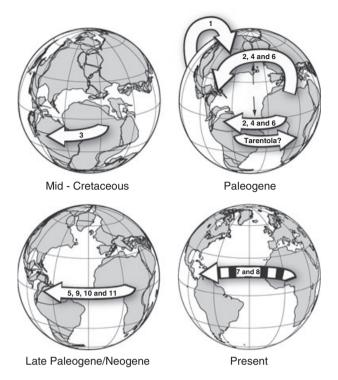


Fig. 2 Biogeographical hypotheses for the origins of New World geckos at four different historical periods. Numbers inside lines refer to New World clades in Fig. 1. Dashed line indicates likely human-mediated dispersal.

 $r^2 = 0.5972$; P = 0.0146; Fig. 3) and nonparametric Spearman-rank correlation ($\rho = 0.7050$; P = 0.0339). Older New World clades had more species overall than more recently arrived lineages.

Conclusions

Phylogeny of new world geckos

Phylogenetic relationships among gekkotan families were congruent with previously published hypotheses (Donnellan et al., 1999; Han et al., 2004; Townsend et al., 2004; Gamble et al., 2008a,b). We confirmed placement of the New World genera Bogertia, Garthia and Gymnodactylus as members of the Phyllodactylidae (Gamble et al., 2008a). Within gekkotan families, we recovered several unexpected relationships. These were tested a posteriori against the traditional taxonomies or previous phylogenetic hypotheses and, in almost all cases, we could not reject the alternative hypotheses using the likelihood-based SH test. Conversely, most alternative hypotheses had very low Bayesian posterior probabilities. Differences between the likelihood and Bayesian methods for hypothesis testing have been reported elsewhere (Buckley, 2002), and the SH test in particular is known

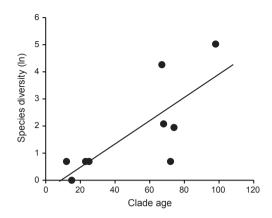


Fig. 3 The relationship between clade age and log-transformed species richness for each New World gecko lineage. Clade age is based on the stem age of each New World lineage calculated as the time of divergence with its closest Old World relative.

to be conservative (Strimmer & Rambaut, 2002). The short internal branch lengths involved in differentiating alternative hypotheses can also reduce the accuracy of phylogenetic reconstruction and, subsequently, make distinguishing among alternative hypotheses difficult (Jackman et al., 1999; Slowinski, 2001; Poe & Chubb, 2004). The only alternative hypothesis rejected by both tests was the sister-group relationship of Garthia and Homonota. These South American genera have been synonymized in the past (Kluge, 1965, 2001), but we recovered Garthia as the sister taxon to a strongly supported clade, consisting of Homonota and Phyllodactylus. Our results verify previous morphological work (Abdala & Moro, 1996; Abdala, 1998) and should remove any lingering doubts as to the validity of Garthia.

Both Phyllopezus and Coleodactylus were polyphyletic with regard to other described genera. Exemplars of Coleodactylus amazonicus, for example, were recovered as the sister taxon to the remaining Sphaerodactylini, a clade consisting of Gonatodes, Lepidoblepharis, Pseudogonatodes, Sphaerodactylus and the remaining sampled Coleodactylus species: C. brachystoma, C. cf. brachystoma and C. septentrionalis. This relationship was well supported, and the alternative hypothesis of a monophyletic Coleodactylus had a very low posterior probability in the Bayesian analysis, although a monophyletic Coleodactylus could not be rejected by the SH test. Geurgas et al. (2008) recovered a monophyletic Coleodactylus in their phylogenetic analysis of the genus using both mitochondrial and nuclear genes, but the relationship was poorly supported. These results suggest additional work is needed to clarify the taxonomy and monophyly of these New World gecko genera.

Our results provide evidence that we still have a poor understanding of species richness among Neotropical geckos. We included multiple exemplars from different

© 2010 THE AUTHORS, J. EVOL. BIOL. 24 (2011) 231-244

localities for several individual species in our analyses. In most cases, large genetic divergences existed among individuals from different localities, with genetic distance as great or greater than distances among recognized sister species within our dataset (Fig. 1). This suggests undescribed species-level diversity in the following currently recognized species: C. amazonicus, Phyllopezus pollicaris, Pseudogonatodes guianensis and Thecadactylus rapicauda. Undescribed diversity within some of these taxa has been reported by others, e.g. C. amazonicus (Geurgas et al., 2008) and T. rapicauda (Kronauer et al., 2005), but is newly reported for P. guianensis and P. pollicaris. Other studies have shown that current knowledge of amphibian species richness in the Neotropics may be dramatically underestimated (Fouquet et al., 2007), so it is no surprise that the same could be said for reptiles. Indeed, 19 species of gecko have been described from the Western Hemisphere since 2000 (Uetz, 2010a). Our preliminary results, along with results of Geurgas et al. (2008) and Geurgas & Rodrigues (2010), suggest that gekkotan species-level diversity in the Neotropics is still under-reported, perhaps substantially so.

Biogeography of New World geckos

We used our phylogeny, along with the molecular clock analyses and ancestral area reconstruction, to generate a hypothesis for origins of geckos in the Western Hemisphere. Our data suggest multiple independent origins of New World geckos via several routes, including vicariance, dispersal and human-mediated transport.

We confirmed the Gondwanan origin of the oldest New World lineage (clade 3, Fig. 1) that diverged from the its closest Old World relative, the North African *Saurodactylus*, approximately 82–114 Ma. Gamble *et al.* (2008b) recovered similar divergence dates between Sphaerodactylini and *Saurodactylus* using nonparametric rate smoothing that lacked non-gekkotan calibrations. These dates broadly overlap with the separation of Africa and South America 99–112 Ma (Parrish, 1993; Maisey, 2000; Eagles, 2007). Evidence that West Africa and eastern South America maintained a connection until this time is strengthened by the existence of shared faunal components between the two regions (Buffetaut & Taquet, 1979; Maisey, 2000; Sereno *et al.*, 2003, 2004).

Terrestrial dispersal via a Beringean land bridge was the most likely point of entry for the ancestors of the eublepharid genus *Coleonyx* (clade 1, Fig. 1). Dispersal to the New World could have occurred any time after the divergence between *Coleonyx* and its closest Old World relative, the Southeast Asian *Aeluroscalabotes*, between 55 and 93 Ma and was likely facilitated by warm climatic cycles during the late Paleocene and early Eocene (Peters & Sloan, 2000; Sanmartin *et al.*, 2001; Thomas, 2004).

Several New World clades (clades 2, 4 & 6, Fig. 1) show clear evidence of trans-Atlantic dispersal. The timing of these events allows for overseas rafting or terrestrial dispersal via an intermittent land bridge connecting Europe to North America from the late Cretaceous to the late Eocene (Sanmartin *et al.*, 2001; Smith *et al.*, 2006). The presence of a high-latitude European gecko fossil from the Eocene (Bauer *et al.*, 2005) and noneublepharid, gecko eggshell fossils from western North America from the same period (Hirsch, 1996) certainly make the land bridge hypothesis a possibility. Dispersal via trans-Atlantic landbridge would still require overseas dispersal to South America and proto-Caribbean islands from North America.

Poor phylogenetic resolution at the base of Phyllodactylidae made it difficult to distinguish among several alternative biogeographical hypotheses surrounding the origin of its three New World lineages. Given our optimal topology, two equally likely biogeographical hypotheses exist, each involving multiple trans-Atlantic dispersal events (Fig. 4). Hypothesis 1 involves three separate dispersals from the Old World to the New World in the ancestors of clades 4, 5 and 6, respectively. Hypothesis 2 involves a single dispersal to the New World of the ancestor of the clade containing 4, 5 & 6, followed by dispersal back to the Old World by the ancestor of Tarentola and another westward trans-Atlantic trip by the ancestor of T. americana (clade 5). One way of testing these alternative scenarios is to compare a 1-rate transition model, where transitions between the Old and New World are equally likely, favouring Hypothesis 2, to a 2-rate model, where movement between the Old and New World is asymmetric and potentially unidirectional, favouring Hypothesis 1. We found no significant difference between these two models and, therefore, cannot reject the bidirectionality of dispersal rates between Africa and the Americas. Whereas westward trans-Atlantic dispersal from Africa to South America is the most commonly seen pattern in vertebrates (Vidal et al., 2010), dispersal in the opposite direction is common in invertebrates and plants (Sanmartin & Ronquist, 2004). It should also be noted that trans-Atlantic dispersal in either direction involved much shorter distances during the timeframe of basal divergences within Phyllodactylidae, and such trips could be accomplished in a matter of weeks (Houle, 1998, 1999). The overseas dispersal of Neotropical Tarentola (clade 5) to the New World 7–17 Ma is well established (Carranza et al., 2000) and involves trans-Atlantic dispersal in both hypotheses.

Presence of three New World lineages within Gekkonidae cannot be attributed to human-mediated transport. The lineage represented here by *Lygodactylus klugei* most likely arrived in South America via trans-Atlantic dispersal, and the remaining *Lygodactylus* species are found in sub-Saharan Africa and Madagascar. The New World species, *L. klugei* and *Lygodactylus wetzeli*, had been hypothesized to be allied with the New World sphaerodactylid geckos and placed in a separate genus, *Vanzoia* (Smith *et al.*, 1977). Morphological data suggest South American *Lygodactylus* are allied with African *Lygodactylus*

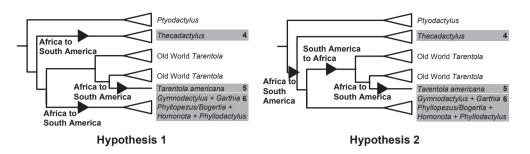


Fig. 4 Two equally parsimonious biogeographical hypotheses for the origins of New World Phyllodactylidae. Arrows indicate dispersal events. Grey boxes enclose New World species and clade numbers are referred to in Fig. 1.

(Bons & Pasteur, 1977), a hypothesis corroborated by the molecular data and analyses presented here.

Two lineages of the widespread genus *Hemidactylus* appear to have arrived in the New World via trans-Atlantic dispersal. Carranza & Arnold (2006) provided convincing evidence that the clades containing *H. palaichthus* and *H. brasilianus* resulted from an ancient, trans-Atlantic dispersal. Applying a sequence evolution rate of 1.35–3.2%/my to their data, Carranza & Arnold (2006) hypothesized that the ancestors of *H. palaichthus* and *H. brasilianus* dispersed from the Old World to the Neotropics, at most between 6 and 16 Ma. This is within the bounds of our estimated divergences dates for these two lineages from their Old World sister taxa, 7.4–21.9 Ma.

We included both New World and Old World exemplars of H. mabouia and H. haitianus/Hemidactylus angulatus in our dataset. Presence of these species in the New World has been attributed to human-mediated dispersal (Kluge, 1969; Carranza & Arnold, 2006; Weiss & Hedges, 2007). Our results are similar to recently published results utilizing molecular data (Carranza & Arnold, 2006; Weiss & Hedges, 2007; Bauer et al., 2010), and we also found little genetic variance between trans-Atlantic exemplars within these two species. Hemidactylus haitianus was recently synonymized with H. angulatus based on this close relationship (Weiss & Hedges, 2007), but H. angulatus appears to be a species complex (Carranza & Arnold, 2006; Bauer et al., 2010). A full revision of this group is warranted before such nomenclatural changes should be considered.

North and South America have quite different biogeographical histories with varying levels of biotic exchange occurring between the two continents (Simpson, 1980). We recovered several instances of movement between South America and the Caribbean with North America. All North American taxa arrived from South America or the Caribbean with the exception of *Coloeonyx*, which, as mentioned previously, arrived in North America via a Beringean land bridge. Our taxon sampling within most genera that occur on both continents was not complete enough to accurately estimate the timing of this movement. It appears though that in at least one instance, *Phyllodactylus,* dispersal into North America predated the connection of North and South America via the Panamanian land bridge 3 mya (Cody *et al.,* 2010).

Clade age and species richness

We found that older New World gecko lineages possessed more species than more recent arrivals. The idea that older clades would have more species than younger clades is not new (Wallace, 1878; Darlington, 1957; Fischer, 1960). Several empirical studies support this phenomenon, describing an increase in species diversity over time (Stephens & Wiens, 2003; Wiens et al., 2006b, 2009; McPeek & Brown, 2007). Indeed, in many animal lineages, it appears that clade age alone is a sufficient explanation for species richness (McPeek & Brown, 2007). Other studies have found no relationship between clade age and species richness (Magallon & Sanderson, 2001; Ricklefs, 2006; Seehausen, 2006; Ricklefs et al., 2007). One possible explanation for the lack of a relationship between clade age and species richness is that species diversity in a region is ecologically limited and there is a maximum number of species that a given region can support (Pianka, 1966: Rabosky, 2009a.b). This ecological limit hypothesis predicts a relationship between clade age and species richness in younger clades but the relationship will disappear over time as clades reach their carrying capacity (Rabosky, 2009a).

Several likely explanations for a positive relationship between clade age and species richness in New World geckos emerge. The first involves the 'time-for-speciation effect' (Stephens & Wiens, 2003), that is, more recently arrived lineages (e.g. clades 5, 9, 10 & 11) have simply not had time necessary to accumulate species. Another explanation is that early gekkotan lineages could have increased diversification rates because of lack of competitors and the exploitation of empty niches or lack of predators (Walker & Valentine, 1984; Schluter, 2000; Moore & Donoghue, 2007). Other organisms have shown increased diversification rates associated with movement into new regions (Cracraft, 1985; Slowinski & Guyer, 1993; Weir, 2006; Moore & Donoghue, 2007; Wiens, 2007; Van Bocxlaer *et al.*, 2010), and New World geckos

could certainly follow this pattern. Another explanation is that potentially available niches may have already been occupied by earlier gecko lineages resulting in decreased speciation rates and/or increased extinction rates in the recently arrived lineages. This last scenario could result in a near permanent suppression of species diversity in more recent arrivals and help maintain a clade age and species diversity relationship over time. Differentiating between these hypotheses is beyond the scope of the current paper and dataset, and none of these explanations are mutually exclusive.

It is also possible that the relationship between clade age and species richness is simply an artefact based on the presence of newly arrived lineages. The positive relationship between clade age and species richness in New World geckos appears to be strongly influenced by the very small number of species in clades occupying the lower left hand corner of Fig. 3. These are the four most recently arrived New World gecko lineages represented in our dataset by: T. americana; H. palaichthus; H. brasilianus; and L. klugei (clades 5, 9, 10 and 11). The clade age/species richness relationship breaks down if these recently arrived lineages are removed revealing large disparities in species richness among the older New World lineages. Thecadactylus, Coleonyx and Aristelliger (clades 1, 2 and 4), for example, have substantially fewer extant species than the clade consisting of Bogertia, Garthia, Gymnodactylus, Homonota, Phyllodactylus and Phyllopezus (clade 6) even though these four clades diverged from their Old World sister taxa at about the same time. This variation in species richness among clades of similar age is evidence that clade age alone is not responsible for the number of species in any individual New World gecko lineage and that speciation and extinction rates are also important in determining the number of species in a particular clade. The ecological limit hypothesis predicts an apparent relationship between clade age and species richness when older clades have reached saturation but younger clades are still growing (Rabosky, 2009a). The pattern we observe in New World geckos is consistent with this hypothesis.

Acknowledgments

Many thanks to F. K. Barker, S. Jansa, K. Kozak, B. Moore, T. Near, D. Rabosky and the U of MN Sytematics Discussion Group for helpful comments and discussion on earlier versions of the manuscript. J. Aherns, L. Avila, R. Babb, W. Böhme, J. Boone, R. Brumfield and LSU Museum of Natural Science Collection of Genetic Resources, J. Campbell, S. Carranza, M. Forstner, G. Rivas, F. Glaw, L. L. Grismer, D. J. Harris, T. Heagy, W. B. Jennings, K. Krysko, J. McGuire, M. Morando, B. Murphy, B. Noonan, M. T. Rodrigues, R. Sadlier, S. Salvidio, J. Simmons, J. Sites, J. Sommers, M. Vences, J. Vindum, G. Watkins-Colwell, J. Wiens, A.Wynn, and H. Zaher kindly provided tissues from material in their

care. Support for this research was provided by NSF grant 'Phylogenetics, Biogeography and Evolution of the Geckos of the World' (DEB 0515909) to A.M.B. and T.R.J.; Department of Fisheries, Wildlife & Conservation Biology to A.M.S.; and Dayton/Wilkie Fund, Bell Museum of Natural History to T.G. T.G. was partially supported by Grant Number T32DE007288 from the National Institute of Dental & Craniofacial Research. Fieldwork conducted by L.J.V. and J. P. Caldwell was supported by NSF grants DEB 9200779, DEB 9505518, and DEB 0415430. Fieldwork conducted by G.R.C. was covered by IBAMA permit 027/2003-CGFAU/LIC and supported by Programa Nacional de Diversidade Biológica PROBIO/MMA, project 'Paisagens e biodiversidade: uma perspectiva integrada para o inventário e conservação da Serra do Cachimbo', and by a research fellowship (#302343/88-1) from Conselho Nacional de Desenvolvimento Científico e Tecnológico (CNPq).

References

- Abdala, V. 1998. Análisis cladístico de las especies del género Homonota (Gekkonidae). Rev. Esp. Herpetol. 12: 55–62.
- Abdala, V. & Moro, S. 1996. Cranial musculature of South American Gekkonidae. J. Morphol. **229**: 59–70.
- Abdrakhmatov, K.Y., Aldazhanov, S.A., Hager, B.H., Hamburger, M.W., Herring, T.A., Kalabaev, K.B. *et al.* 1996. Relatively recent construction of the Tien Shan inferred from GPS measurements of present-day crustal deformation rates. *Nature* 384: 450–453.
- Agusti, J., Cabrera, L., Garces, M., Krijgsman, W., Oms, O. & Pares, J.M. 2001. A calibrated mammal scale for the Neogene of Western Europe: state of the art. *Earth–Sci. Rev.* **52**: 247–260.
- Austin, J.J., Arnold, E.N. & Jones, C.G. 2004. Reconstructing an island radiation using ancient and recent DNA: the extinct and living day geckos (*Phelsuma*) of the Mascarene islands. *Mol. Phylogenet. Evol.* **31**: 109–122.
- Barker, F.K., Cibois, A., Schikler, P., Feinstein, J. & Cracraft, J. 2004. Phylogeny and diversification of the largest avian radiation. *Proc. Natl Acad. Sci. USA* **101**: 11040–11045.
- Bauer, A.M. 1993. African–South American relationships: a perspective from the Reptilia. In: *Biological Relationships Between Africa and South America* (P. Goldblatt, ed.), pp. 244– 288. Yale University Press, New Haven.
- Bauer, A.M. 1994. Familia Gekkonidae (Reptilia, Sauria) part I Australia and oceania. Das Tierreich 109: i-xiv, 1–306.
- Bauer, A.M., Bohme, W. & Weitschat, W. 2005. An Early Eocene gecko from Baltic amber and its implications for the evolution of gecko adhesion. J. Zool. 265: 327–332.
- Bauer, A.M., De Silva, A., Greenbaum, E. & Jackman, T.R. 2007. A new species of day gecko from high elevation in Sri Lanka, with a preliminary phylogeny of Sri Lankan *Cnemaspis* (Reptilia: Squamata: Gekkonidae). Mitteilungen aus dem Museum für Naturkunde in Berlin. *Zool. Reihe Suppl.* **83**: 22–32.
- Bauer, A.M., Jackman, T.R., Greenbaum, E., Giri, V.B. & de Silva, A. 2010. South Asia supports a major endemic radiation of *Hemidactylus* geckos. *Mol. Phylogenet. Evol.* 57: 343–352.
- Bons, J. & Pasteur, G. 1977. Solution histologique a un probleme de taxinomic herpetologique interessant les rapports

paleobiologiques de l'Amerique du Sud et de l'Afrique. *C R Acad. Sci. Paris* **248**: 2547–2550.

- Brown, W.C. & Alcala, A.C. 1957. Viability of lizard eggs exposed to sea water. *Copeia* **1957**: 39–41.
- Buckley, T.R. 2002. Model misspecification and probabilistic tests of topology: evidence from empirical data sets. *Syst. Biol.* **51**: 509–523.
- Buffetaut, E. & Taquet, P. 1979. An early Cretaceous terrestrial crocodilian and the opening of the South Atlantic. *Nature* **280**: 486–487.
- Carranza, S. & Arnold, E.N. 2006. Systematics, biogeography, and evolution of *Hemidactylus* geckos (Reptilia : Gekkonidae) elucidated using mitochondrial DNA sequences. *Mol. Phylogenet. Evol.* **38**: 531–545.
- Carranza, S., Arnold, E.N., Mateo, J.A. & Lopez–Jurado, L.F. 2000. Long-distance colonization and radiation in gekkonid lizards, *Tarentola* (Reptilia : Gekkonidae), revealed by mitochondrial DNA sequences. *Proc. R. Soc. Lond. B Biol.* **267**: 637–649.
- Carranza, S., Arnold, E.N., Mateo, J.A. & Geniez, P. 2002. Relationships and evolution of the North African geckos, *Geckonia* and *Tarentola* (Reptilia : Gekkonidae), based on mitochondrial and nuclear DNA sequences. *Mol. Phylogenet. Evol.* 23: 244–256.
- Cody, S., Richardson, J.E., Rull, V., Ellis, C. & Pennington, R.T. 2010. The great American biotic interchange revisited. *Ecography* **33**: 326–332.
- Conrad, J.L. & Norell, M.A. 2006. High-resolution X-ray computed tomography of an early Cretaceous gekkonomorph (Squamata) from Öösh (Övörkhangai; Mongolia). *Hist. Biol.* 18: 405–431.
- Cracraft, J. 1985. Biological diversification and its causes. *Ann. Mo. Bot. Gard.* **72**: 794–822.
- Darlington, P.J. 1957. *Zoogeography: The Geographical Distribution of Animals*, 1st edn. John Wiley and Sons, Inc., London, England.
- Datta, P.M. & Rayz, S. 2006. Earliest lizard from the Late Triassic (Carnian) of India. J. Vertebr. Paleontol. 26: 795–800.
- Donnellan, S.C., Hutchinson, M.N. & Saint, K.M. 1999. Molecular evidence for the phylogeny of Australian gekkonoid lizards. *Biol. J. Linn. Soc.* 67: 97–118.
- Drummond, A.J. & Rambaut, A. 2007. BEAST: Bayesian evolutionary analysis by sampling trees. *BMC Evol. Biol.* **7**: 214.
- Drummond, A.J., Ho, S.Y.W., Phillips, M.J. & Rambaut, A. 2006. Relaxed phylogenetics and dating with confidence. *PLoS Biol.* **4**: 699–710.
- Duellman, W.E. 1979. The South American Herpetofauna: a panoramic view. In: *The South American Herpetofauna: Its Orgin Evolution and Dispersal* (W.E. Duellman, ed.), pp. 1–28. Museum of Natural History, The University of Kansas, Lawrence, Kansas.
- Dunson, W.A. 1982. Low water vapor conductance of hardshelled eggs of the gecko lizards *Hemidactylus* and *Lepidodactylus. J. Exp. Zool.* **219**: 377–379.
- Dunson, W.A. & Bramham, C.R. 1981. Evaporative water loss and oxygen consumption of three small lizards from the Florida Keys: Sphaerodactylus cinereus, S. notatus, and Anolis sagrei. Physiol. Zool. 54: 253–259.
- Eagles, G. 2007. New angles on South Atlantic opening. *Geophys. J. Int.* **168**: 353–361.
- Felsenstein, J. 1985. Confidence-limits on phylogenies an approach using the bootstrap. *Evolution* **39**: 783–791.

- Fischer, A.G. 1960. Latitudinal variations in organic diversity. *Evolution* **14**: 64–81.
- Fouquet, A., Gilles, A., Vences, M., Marty, C., Blanc, M. & Gemmell, N.J. 2007. Underestimation of species richness in Neotropical frogs revealed by mtDNA analyses. *PLoS ONE* **2**: e1109.
- Fuenmayor, G.R., Ugueto, G., Bauer, A.M., Barros, T. & Manzanilla, J. 2005. Expansion and Natural History of a successful colonizing gecko in Venezuela (Reptilia: Gekkonidae: *Hemidactylus mabouia*) and the discovery of *H. frenatus* in Venezuela. *Herpetol. Rev.* 36: 121–125.
- Gamble, T., Bauer, A.M., Greenbaum, E. & Jackman, T.R. 2008a. Out of the blue: a novel, trans-Atlantic clade of geckos (Gekkota, Squamata). *Zool. Scr.* **37**: 355–366.
- Gamble, T., Bauer, A.M., Greenbaum, E. & Jackman, T.R. 2008b. Evidence for Gondwanan vicariance in an ancient clade of gecko lizards. *J. Biogeogr.* **35**: 88–104.
- Gentry, A.H. 1982. Neotropical Floristic Diversity Phytogeographical Connections between Central and South America, Pleistocene Climatic Fluctuations, or an Accident of the Andean Orogeny. *Ann. Mo. Bot. Gard.* **69**: 557–593.
- Geurgas, S.R. & Rodrigues, M.T. 2010. The hidden diversity of *Coleodactylus amazonicus* (Sphaerodactylinae, Gekkota) revealed by molecular data. *Mol. Phylogenet. Evol.* 54: 583–593.
- Geurgas, S.R., Rodrigues, M.T. & Moritz, C. 2008. The genus Coleodactylus (Sphaerodactylinae, Gekkota) revisited: a molecular phylogenetic perspective. Mol. Phylogenet. Evol. 49: 92–101.
- Grismer, L.L. 1988. Phylogeny, taxonomy, classification, and biogeography of eublepharid geckos. In: *Phylogenetic Relationships of the Lizard Families* (R. Estes & G. Pregill, eds), pp. 369– 469. Stanford University Press, Stanford, CA.
- Han, D., Zhou, K. & Bauer, A.M. 2004. Phylogenetic relationships among gekkotan lizards inferred from C-mos nuclear DNA sequences and a new classification of the Gekkota. *Biol. J. Linn. Soc.* 83: 353–368.
- Hass, C.A. 1991. Evolution and biogeography of West-Indian *Sphaerodactylus* (Sauria, Gekkonidae) a molecular approach. *J. Zool.* **225**: 525–561.
- Hirsch, K.F. 1996. Parataxonomic classification of fossil chelonian and gecko eggs. J. Vertebr. Paleontol. 16: 752–762.
- Houle, A. 1998. Floating islands: a mode of long-distance dispersal for small and medium sized terrestrial vertebrates. *Divers. Distrib.* **4**: 201–216.
- Houle, A. 1999. The origin of platyrrhines: an evaluation of the antarctic scenario and the floating island model. *Am. J. Phys. Anthropol.* **109**: 541–559.
- Huelsenbeck, J.P., Larget, B., Miller, R.E. & Ronquist, F. 2002. Potential applications and pitfalls of Bayesian inference of phylogeny. *Syst. Biol.* **51**: 673–688.
- Hugall, A.F., Foster, R. & Lee, M.S.Y. 2007. Calibration choice, rate smoothing, and the pattern of tetrapod diversification according to the long nuclear gene RAG-1. *Syst. Biol.* **56**: 543–563.
- Hutchinson, M.N. 1997. The first fossil pygopod (Squamata, Gekkota), and a review of mandibular variation in living species. *Mem. Queensl. Mus.* **41**: 355–366.
- Iturralde–Vinent, M.A. & MacPhee, R.D.E. 1996. Age and paleogeographical origin of Dominican amber. *Science* **273**: 1850–1852.
- Jackman, T.R., Larson, A., de Queiroz, K. & Losos, J.B. 1999. Phylogenetic relationships and tempo of early diversification in *Anolis* lizards. *Syst. Biol.* **48**: 254–285.

^{© 2010} THE AUTHORS. J. EVOL. BIOL. 24 (2011) 231-244

- Jennings, W.B., Pianka, E.R. & Donnellan, S. 2003. Systematics of the lizard family pygopodidae with implications for the diversification of Australian temperate biotas. *Syst. Biol.* 52: 757–780.
- Jonniaux, P. & Kumazawa, Y. 2008. Molecular phylogenetic and dating analyses using mitochondrial DNA sequences of eyelid geckos (Squamata : Eublepharidae). *Gene* **407**: 105–115.
- Kluge, A.G. 1964. A revision of the South American Gekkonid lizard genus *Homonota* Gray. *Am. Mus. Novit.* **2193**: 1–41.
- Kluge, A.G. 1965. Noteworthy records of the gekkonid lizard genus *Homonota* Gray from Argentina. *Bull. South. Calif. Acad. Sci.* **64**: 127–131.
- Kluge, A.G. 1967. Higher taxonomic categories of gekkonid lizards and their evolution. *Bull. Am. Mus. Nat. Hist.* 135: 1–60.
- Kluge, A.G. 1969. The evolution and geographical origin of the New World *Hemidactylus mabouia–brookii* complex (Gekkonidae, Sauria). *Miscellaneous Publications Museum of Zoology University of Michigan* 138: 1–78.
- Kluge, A.G. 1987. Cladistic relationships in the Gekkonoidea (Squamata, Sauria). Misc. Publ. Mus. Zool. Univ. Mich. 173: 1–54.
- Kluge, A.G. 1993. *Gekkonoid Lizard Taxonomy*. International Gecko Society, San Diego, CA.
- Kluge, A.G. 1995. Cladistic relationships of sphaerodactyl lizards. *Am. Mus. Novit.* **3139**: 1–23.
- Kluge, A.G. 2001. Gekkotan lizard taxonomy. *Hamadryad* **26**: i-ii, 1–209.
- Kronauer, D.J.C., Bergmann, P.J., Mercer, J.M. & Russell, A.P. 2005. A phylogeographically distinct and deep divergence in the widespread Neotropical turnip-tailed gecko, *Thecadactylus rapicauda*. *Mol. Phylogenet. Evol.* **34**: 431–437.
- Lever, C. 2003. *Naturalized Reptiles and Amphibians of the World*. Oxford University Press, New York.
- Lewis, P.O. 2001. A likelihood approach to estimating phylogeny from discrete morphological character data. *Syst. Biol.* **50**: 913–925.
- Lutzoni, F., Pagel, M. & Reeb, V. 2001. Major fungal lineages are derived from lichen symbiotic ancestors. *Nature* **411**: 937–940.
- Macey, J.R., Wang, Y.Z., Ananjeva, N.B., Larson, A. & Papenfuss, T.J. 1999. Vicariant patterns of fragmentation among gekkonid lizards of the genus *Teratoscincus* produced by the Indian collision: a molecular phylogenetic perspective and an area cladogram for Central Asia. *Mol. Phylogenet. Evol.* **12**: 320–332.
- Maddison, W.P. & Maddison, D.R. 1992. MacClade, Analysis of Phylogeny and Character Evolution. Sinauer, Sunderland, MA.
- Maddison, W.P. & Maddison, D.R. 2008. Mesquite: a modular system for evolutionary analysis.
- Magallon, S. & Sanderson, M.J. 2001. Absolute diversification rates in angiosperm clades. *Evolution* **55**: 1762–1780.
- Maisey, J.G. 2000. Continental break up and the distribution of fishes of Western Gondwana during the Early Cretaceous. *Cretaceous Res.* **21**: 281–314.
- McPeek, M.A. & Brown, J.M. 2007. Clade age and not diversification rate explains species richness among animal taxa. Am. Nat. 169: E97–E106.
- Moore, B.R. & Donoghue, M.J. 2007. Correlates of diversification in the plant clade dipsacales: geographic movement and evolutionary innovations. *Am. Nat.* **170**: S28–S55.
- Muller, J. 2001. A new fossil species of *Euleptes* from the early Miocene of Montaigu, France (Reptilia, Gekkonidae). *Amphib.-Reptil.* 22: 341–348.
- Near, T.J., Meylan, P.A. & Shaffer, H.B. 2005. Assessing concordance of fossil calibration points in molecular clock studies: an example using turtles. *Am. Nat.* 165: 137–146.

- Noonan, B.P. & Chippindale, P.T. 2006. Vicariant origin of Malagasy reptiles supports late cretaceous Antarctic land bridge. Am. Nat. 168: 730–741.
- Notredame, C., Higgins, D.G. & Heringa, J. 2000. T–Coffee: a novel method for fast and accurate multiple sequence alignment. J. Mol. Biol. 302: 205–217.
- Nydam, R.L. 2000. A new taxon of helodermatid–like lizard from the Albian–Cenomanian of Utah. *J. Vertebr. Paleontol.* **20**: 285–294.
- Pagel, M. 1999. The maximum likelihood approach to reconstructing ancestral character states of discrete characters on phylogenies. *Syst. Biol.* 48: 612–622.
- Parrish, J.T. 1993. The paleogeography of the opening South Atlantic. In: *The Africa-South America Connection* (W. George & R. Lavocat, eds), pp. 8–27. Clarendon Press, Oxford, UK.
- Pennington, R.T. & Dick, C.W. 2004. The role of immigrants in the assembly of the South American rainforest tree flora. *Philos. Trans. R. Soc. Lond. B Biol. Sci.* **359**: 1611–1622.
- Peters, R.B. & Sloan, L.C. 2000. High concentrations of greenhouse gases and polar stratospheric clouds: a possible solution to high-latitude faunal migration at the latest Paleocene thermal maximum. *Geology* 28: 979–982.
- Pianka, E.R. 1966. Latitudinal gradients in species diversity: a review of concepts. *Am. Nat.* **100**: 33–46.
- Poe, S. & Chubb, A.L. 2004. Birds in a bush: five genes indicate explosive evolution of avian orders. *Evolution* 58: 404–415.
- Posada, D. 2008. jModelTest: phylogenetic model averaging. *Mol. Biol. Evol.* **25**: 1253–1256.
- Poux, C., Madsen, O., Marquard, E., Vieites, D.R., de Jong, W.W. & Vences, M. 2005. Asynchronous colonization of Madagascar by the four endemic clades of primates, tenrecs, carnivores, and rodents as inferred from nuclear genes. *Syst. Biol.* 54: 719–730.
- Poux, C., Chevret, P., Huchon, D., de Jong, W.W. & Douzery, E.J.P. 2006. Arrival and diversification of caviomorph rodents and platyrrhine primates in South America. *Syst. Biol.* 55: 228– 244.
- de Queiroz, A. 2005. The resurrection of oceanic dispersal in historical biogeography. *Trends Ecol. Evol.* **20**: 68–73.
- Rabosky, D.L. 2009a. Ecological limits and diversification rate: alternative paradigms to explain the variation in species richness among clades and regions. *Ecol. Lett.* **12**: 735–743.
- Rabosky, D.L. 2009b. Ecological limits on clade diversification in higher taxa. *Am. Nat.* **173**: 662–674.
- Rambaut, A. & Drummond, A.J. 2007. Tracer, version 1.5 Distributed by authors.
- Raven, P.H. & Axelrod, D.I. 1974. Angiosperm biogeography and past continental movements. *Ann. Mo. Bot. Gard.* **61**: 539– 673.
- Renner, S. 2004. Plant dispersal across the tropical Atlantic by wind and sea currents. *Int. J. Plant Sci.* **165**: S23–S33.
- Ricklefs, R.E. 2006. Global variation in the diversification rate of passerine birds. *Ecology* 87: 2468–2478.
- Ricklefs, R.E., Losos, J.B. & Townsend, T.M. 2007. Evolutionary diversification of clades of squamate reptiles. J. Evol. Biol. 20: 1751–1762.
- Rieppel, O. 1994. The Lepidosauromorpha: an overview with special emphasis on the Squamata. In: In the Shadow of the Dinosaurs: Early Mesozoic Tetrapods (N.C. Fraser & H.D. Sues, eds), pp. 23–37. Cambridge University Press, New York, NY.

- Rocha, S., Posada, D., Carretero, M.A. & Harris, D.J. 2007. Phylogenetic affinities of Comoroan and East African day geckos (genus *Phelsuma*): Multiple natural colonisations, introductions and island radiations. *Mol. Phylogenet. Evol.* 43: 685–692.
- Russell, A.P. 2002. Integrative functional morphology of the gekkotan adhesive system (Reptilia: Gekkota). *Integr. Comp. Biol.* **42**: 1154–1163.
- Sanderson, M.J. 2003. r8s: inferring absolute rates of molecular evolution and divergence times in the absence of a molecular clock. *Bioinformatics* **19**: 301–302.
- Sanmartin, I. & Ronquist, F. 2004. Southern Hemisphere biogeography inferred by event-based models: plant versus animal patterns. *Syst. Biol.* **53**: 216–243.
- Sanmartin, I., Enghoff, H. & Ronquist, F. 2001. Patterns of animal dispersal, vicariance and diversification in the Holarctic. *Biol. J. Linn. Soc.* **73**: 345–390.
- Schluter, D. 2000. *The Ecology of Adaptive Radiations*. Oxford University Press, Oxford, UK.
- Schluter, D., Price, T., Mooers, A.Ø. & Ludwig, D. 1997. Likelihood of ancestor states in adaptive radiation. *Evolution* **51**: 1699–1711.
- Seehausen, O. 2006. African cichlid fish: a model system in adaptive radiation research. Proc. R. Soc. Lond. B Biol 273: 1987–1998.
- Sereno, P.C., Sidor, C.A., Larsson, H.C.E. & Gadow, B. 2003. A new notosuchian from the early Cretaceous of Niger. *J. Vertebr. Paleontol.* **23**: 477–482.
- Sereno, P.C., Wilson, J.A. & Conrad, J.L. 2004. New dinosaurs link southern landmasses in the Mid-Cretaceous. *Proc. R. Soc. Lond. B Bio* 271: 1325–1330.
- Shimodaira, H. & Hasegawa, M. 1999. Multiple comparisons of log-likelihoods with applications to phylogenetic inference. *Mol. Biol. Evol.* 16: 1114–1116.
- Simpson, G.G. 1980. Splendid Isolation: The Curious History of South American Mammals. Yale University Press, New Haven, CT.
- Slowinski, J.B. 2001. Molecular polytomies. *Mol. Phylogenet. Evol.* **19**: 114–120.
- Slowinski, J.B. & Guyer, C. 1993. Testing whether certain traits have caused amplified diversification – an improved method based on a model of random speciation and extinction. *Am. Nat.* **142**: 1019–1024.
- Smith, H.M., Martin, R.L. & Swain, T.A. 1977. A new genus and two new species of South American geckos (Reptilia: Lacertilia). *Pap. Avulsos Zool. (Sao Paulo)* **30**: 195–213.
- Smith, T., Rose, K.D. & Gingerich, P.D. 2006. Rapid Asia-Europe-North America geographic dispersal of earliest Eocene primate *Teilhardina* during the Paleocene-Eocene Thermal Maximum. *Proc. Natl Acad. Sci. USA* 103: 11223– 11227.
- Stamatakis, A. 2006. RAxML-VI-HPC: maximum likelihoodbased phylogenetic analyses with thousands of taxa and mixed models. *Bioinformatics* 22: 2688–2690.
- Stephens, P.R. & Wiens, J.J. 2003. Explaining species richness from continents to communities: the time-for-speciation effect in emydid turtles. *Am. Nat.* 161: 112–128.
- Strimmer, K. & Rambaut, A. 2002. Inferring confidence sets of possibly misspecified gene trees. *Proc. R. Soc. Lond. B Biol* 269: 137–142.
- Swofford, D. 2002. PAUP*. Phylogenetic Analysis Using Parsimony (*and other methods). Sinauer, Sunderland, MA.

- Tapponnier, P., Mattauer, M., Proust, F. & Cassaigneau, C. 1981. Mesozoic ophiolites, sutures, and large-scale tectonic movements in Afghanistan. *Earth Planet. Sci. Lett.* **52**: 355–371.
- Thomas, D.J. 2004. Evidence for deep-water production in the North Pacific Ocean during the early Cenozoic warm interval. *Nature* **430**: 65–68.
- Townsend, T.M., Larson, A., Louis, E. & Macey, J.R. 2004. Molecular phylogenetics of Squamata: the position of snakes, Amphisbaenians, and Dibamids, and the root of the Squamate tree. *Syst. Biol.* **53**: 735–757.
- Uetz, P. 2010a. The original descriptions of reptiles. *Zootaxa* **2334**: 59–68.
- Uetz, P. 2010b. The TIGR Reptile Database. Available at: http:// www.reptile-database.org/, Accessed July, 1 2010.
- Van Bocxlaer, I., Loader, S.P., Roelants, K., Biju, S.D., Menegon, M. & Bossuyt, F. 2010. Gradual adaptation toward a rangeexpansion phenotype initiated the global radiation of toads. *Science* **327**: 679–682.
- Vanzolini, P.E. 1968. Geography of the South American Gekkonidae (Sauria). Arq. Zool. (Sao Paulo) 17: 85–112.
- Vences, M., Vieites, D.R., Glaw, F., Brinkmann, H., Kosuch, J., Veith, M. et al. 2003. Multiple overseas dispersal in amphibians. Proc. R. Soc. Lond. B Biol. 270: 2435–2442.
- Vidal, N. & Hedges, S.B. 2005. The phylogeny of squamate reptiles (lizards, snakes, and amphisbaenians) inferred from nine nuclear protein–coding genes. *C. R. Biol.* **328**: 1000– 1008.
- Vidal, N., Azvolinsky, A., Cruaud, C. & Hedges, S.B. 2008. Origin of tropical American burrowing reptiles by transatlantic rafting. *Biol. Lett.* 4: 115–118.
- Vidal, N., J., M., M., M., S., D., R., B.W., R., T. et al. 2010. Blindsnake evolutionary tree reveals long history on Gondwana. *Biol. Lett.* 6: 558–561.
- Voelker, G., Rohwer, S., Outlaw, D.C. & Bowie, R.C.K. 2009. Repeated trans-Atlantic dispersal catalysed a global songbird radiation. *Glob. Ecol. Biogeogr.* 18: 41–49.
- Walker, T.D. & Valentine, J.W. 1984. Equilibrium models of evolutionary species diversity and the number of empty niches. Am. Nat. 124: 887–899.
- Wallace, A.R. 1878. *Tropical Nature and Other Essays*. Macmillan and Co., London.
- Weir, J.T. 2006. Divergent timing and patterns of species accumulation in lowland and highland Neotropical birds. *Evolution* **60**: 842–855.
- Weiss, A.J. & Hedges, S.B. 2007. Molecular phylogeny and biogeography of the Antillean geckos *Phyllodactylus wirshingi*, *Tarentola americana*, and *Hemidactylus haitianus* (Reptilia, Squamata). *Mol. Phylogenet. Evol.* **45**: 409–416.
- Whiting, A.S., Sites, J.W., Pellegrino, K.C.M. & Rodrigues, M.T. 2006. Comparing alignment methods for inferring the history of the new world lizard genus *Mabuya* (Squamata: Scincidae). *Mol. Phylogenet. Evol.* 38: 719–730.
- Wiens, J.J. 2007. Global patterns of diversification and species richness in amphibians. *Am. Nat.* **170**: S86–S106.
- Wiens, J.J., Brandley, M.C. & Reeder, T.W. 2006a. Why does a trait evolve multiple times within a clade? Repeated evolution of snakelike body form in squamate reptiles *Evolution* **60**: 123–141.
- Wiens, J.J., Graham, C.H., Moen, D.S., Smith, S.A. & Reeder, T.W. 2006b. Evolutionary and ecological causes of the latitudinal diversity gradient in hylid frogs: treefrog trees unearth the roots of high tropical diversity. *Am. Nat.* 168: 579–596.

^{© 2010} THE AUTHORS. J. EVOL. BIOL. 24 (2011) 231-244

- Wiens, J.J., Sukumaran, J., Pyron, R.A. & Brown, R.M. 2009. Evolutionary and biogeographic origins of high tropical diversity in old world frogs (Ranidae). *Evolution* 63: 1217–1231.
- Yoder, A.D., Burns, M.M., Zehr, S., Delefosse, T., Veron, G., Goodman, S.M. *et al.* 2003. Single origin of Malagasy Carnivora from an African ancestor. *Nature* **421**: 734–737.

Supporting information

Additional Supporting Information may be found in the online version of this article:

Figure S1 Maximum likelihood tree of gekkotan taxa from the RAXML analysis.

Figure S2 Results of fossil cross-validation showing the effect of removing individual calibrations on the difference between fossil age and estimated molecular age.

Figure S3 Time-calibrated phylogeny of geckos with 95% credibility intervals of the posterior divergence times and joint prior divergence times.

Figure S4 Ancestral area reconstruction using parsimony and distributions coded as binary characters.

Figure S5 Ancestral area reconstruction using maximum likelihood with distributions coded as a binary character.

Figure S6 Ancestral area reconstruction using maximum likelihood with distributions coded as one of five biogeographic regions.

Figure S7 The number of biogeographical transitions between the Old World and New World calculated for 5000 Bayesian trees using parsimony.

Table S1 Details of material examined.

As a service to our authors and readers, this journal provides supporting information supplied by the authors. Such materials are peer-reviewed and may be reorganized for online delivery, but are not copy-edited or typeset. Technical support issues arising from supporting information (other than missing files) should be addressed to the authors.

Received 2 September 2010; revised 25 October 2010; accepted 28 October 2010

JOURNAL OF Evolutionary Biology

VOLUME 24 ISSUE 2 FEBRUARY 2011





