ECOSYSTEMS AND BIODIVERSITY OF THE ARABIAN GULF + + + + SAUDI ARABIAN WATERS

Fifty Years of Scientific Research

A Publication by Saudi Aramco and King Fahd University of Petroleum & Minerals

Chief Editors

Dr. Khaled A. Al-Abdulkader¹, Dr. Ronald A. Loughland¹ and Dr. Mohammed A. Qurban²

¹Environmental Protection Department, Saudi Aramco ²Center for Environment & Water, King Fahd University of Petroleum & Minerals

Photography

Applaudo Grupa d.o.o.

Maps Production Syed Azher Hussain

Publishing Coordination Meerja Humayun Baig

Production and Direction Bruno Nicolis

Design and Layout Roberto Chillon

Printing and Binding Papergraf – Piazzola sul Brenta (Padova), Italy

© 2019 Saudi Aramco & King Fahd University of Petroleum & Minerals

All right reserved. No part of this publication may be reproduced, stored in a retrieval system or transmitted in any form or by any means, electronic, mechanical, photocopying, recording or otherwise, except brief extracts for the purpose of review, without the prior permission in writing of Saudi Aramco.

ISBN: 978-603-02-7862-6

Dr. Khaled A. Al-Abdulkader, Dr. Ronald A. Loughland, and Dr. Mohammed A. Qurban

ECOSYSTEMS AND BIODIVERSITY OF THE ARABIAN GULF



SAUDI ARABIAN WATERS

Fifty Years of Scientific Research



جامعة الملك فهد للبترول والمعادن King Fahd University of Petroleum & Minerals





Preface

For nearly five decades, the King Fahd University of Petroleum and Minerals (KFUPM) has partnered with Saudi Aramco to document and explore the wondrous ecosystem that exists in the Arabian Gulf. The book before you offers a comprehensive and up to date guide on the fruits of that work and its findings.

Through its pages, marine scientists, decision makers, students and indeed anyone with an interest in marine environmental protection, will have access to a wealth of scientific information.

The Arabian Gulf is environmentally challenged because of the natural stressors of salinity and temperature fluctuations. Rapid population growth and associated developmental activities along its coasts, particularly those related to the urban and industrial development, are adding additional stress on the Arabian Gulf's fragile environment.

The partnership between KFUPM and Saudi Aramco, has resulted in a greater understanding of the Arabian Gulf's natural ecosystems, ensuring greater protection of biodiversity and natural resources. The backbone of this partnership has been the Marine Environmental Sustaining Research Program, which has produced fundamental knowledge on the Arabian Gulf's marine environment. In addition, detailed and in-depth environmental impact assessments have been systematically conducted for proposed development projects as well as environmental monitoring during construction and commencement of operations, all contributing to our knowledge of the ecosystems. This information has contributed to the protection of the ecosystems and the development of a fisheries management framework in the Arabian Gulf.

We are grateful for the collaboration and efforts of the interdisciplinary teams of the Environmental Protection Department of Saudi Aramco and the Marine Studies Section of KFUPM in preparation of this book. A deep and sincere appreciation is extended to each and every person who, for nearly five decades, has played a part in this partnership in marine environment protection. This book is a testament to your hard work and our collective desire to preserve the beautiful ecosystem that flourishes in the Arabian Gulf.

AMIN H. NASSER Saudi Aramco President & CEO



Foreword

he Arabian Gulf has always been a special component of the Kingdom's economy and culture. Aside from its rich oil and gas resources, it is also an important source of food and water, and is a major transportation point. But not to be undermined or forgotten is the fact that it also supports vital and thriving ecosystems. In its waters are seagrass, coral reefs, salt marshes, and mangroves, as well as intertidal and subtidal sediments and deeper water areas. These interacting habitats provide the essential components for a vibrant and productive marine ecosystem. However impressive this may sound, the Arabian Gulf is also facing natural and human-induced stress, such as elevated seawater temperature and salinity; coupled with coastal urbanization and rapid industrialization. These stresses, if not managed, can impact the long-term ecosystem services currently provided by the Arabian Gulf.

Scientific research on its marine environment is the result of collaboration between industry and academia. It was in 1982 that the Environmental Protection Department of Saudi Aramco and the Marine Studies Section of the King Fahd University of Petroleum and Minerals began joint research into the Arabian Gulf's ecosystem. This partnership involved the development of research programs to study the Arabian Gulf's ecosystem values, interactions, and reduce the impact of stress. Currently, the sixth phase of this sustaining research program is focusing on the biodiversity status across the Arabian Gulf's ecosystems. This book gathers the results and the major scientific findings of this long-term collaborative program and provides a detailed, updated review on the state of the marine ecosystems and biodiversity of the Western Arabian Gulf. For anyone who has an interest in the topic, it serves as the current definitive work, and is a reminder of the importance of marine ecosystems.

PROF. SAHEL N. ABDULJAUWAD Rector of King Fahd University of Petroleum & Minerals







Chapter Five Use of the Natural Resources

Chapter Six

Impacts on Ecosystems: Mitigation and Management

569

515



Chapter Seven Management of the Gulf's Ecosystems:The Way Forward

547

45 I

References

616

Appendix





Thadickal V. Joydas¹ and Angel Borja²

Introduction

The benthic ecosystem is a complex of living organisms, their physical environment and all their interrelationships in the bottom of a body of water. The marine benthic environment extends from intertidal regions down to the deepest parts of the sea. The organisms living in the seabed ecosystem are called benthos and include a wide range of plants, animals, and microbes. The benthic communities form an important component of all kinds of aquatic food webs. The term "phytobenthos" is used when referring to the plant members (i.e., various algae and aquatic plants), whereas "zoobenthos" is applied in reference to all consumers (i.e., benthic protozoans and metazoans). "Benthic microflora" (bacteria, fungi, and many protozoans) constitute the decomposer community. The zoobenthos is divided into three functional groups, infauna, epifauna, and hyper-benthos (i.e., those organisms living within the substratum, on the surface of the substratum and just above it, respectively) (Pohle and Thomas, 2001). According to size, benthic animals are divided into three groups such as: (i) macrobenthos (between 63 μ and 0.5 mm or 1 mm), and (iii) microbenthos, (those organisms that are not retained in the finest sieve used for meiobenthos separation and include bacteria and most protozoans) (Mare, 1942).

Marine benthic communities are generally dependent on primary production in the overlying water column for their energy. Consequently, the distribution and abundance of benthic organisms depend on water column processes, which affect the transfer of organic material between benthic and pelagic systems (Davis and Payne, 1984; Fowler and Knauer, 1986; Townsend and Cammen, 1988). The contribution of energy through benthic algal production is restricted to the euphotic zones.

The benthic ecosystem plays a significant role in the functioning of the marine ecosystem. Many ecosystem processes such as carbon cycling and burial are mediated by infaunal invertebrates through their mechanistic processes such as bioturbation (Solan, et al., 2008), which stimulates the release of nutrients from the sediment (Ieno, et al., 2006). The feeding, burrowing, and tube construction of infaunal benthos tend to influence particle transport, while irrigation of burrow structures influences water and solute exchange (Solan, et al., 2008).

The phytoplankton biomass, phytoplankton production, and system metabolism are enhanced in the shallow coastal areas with increased nutrient loading from the sediment (Boynton, et al., 1982; Cloern,

² AZTI-Tecnalia; Marine Research Division; Herrera Kaia, Portualdea z/g, 20110 Pasaia, Spain.



¹ Center for Environment & Water, Research Institute, King Fahd University of Petroleum & Minerals, Dhahran, Kingdom of Saudi Arabia. Email: *tvjoydas@kfupm.edu.sa*.

2001). Megafauna also directly contribute to organic matter recycling by stripping organic matter in the debris from the sediment (Smallwood, et al., 1999; Jeffreys, et al., 2009). The megafauna also have indirect effects upon ecosystem processes through predation and disturbance of meio- and macrofaunal taxa (Ambrose, 1993; Hudson and Wigham, 2003). In marine sediments, microbes mineralize organic material by transferring electrons from organic molecules (electron donors) to other chemical species (electron acceptors). In undisturbed sediments, organic mineralization by microbes occurs in a vertically stratified manner that follows the sequence of energy yields from available electron acceptors. As a result, specific biogeochemical reactions are characteristic of specific sediment layers.

The sediment water interface is one of the most important transition zones for solute exchange; it is characterized by steep gradients and extensive spatial and temporal heterogeneity (Fenchel, 1969). As diagenetic reactions in surface sediments are dramatically affected by biogenic activity, decomposition of sedimentary organic matter and nutrient remineralization can be rapidly accelerated within the biogenic mixing zone (Forster and Graf, 1995; Aller, et al., 2001), resulting in a vertical color transition from brown at the sediment surface to olive black at depth (Fenchel, 1969).

Benthic communities are considered to be good indicators of ecosystem health because of their sedentary nature and longevity, which provides long-term exposure to toxic substances, and the presence of diverse taxa, which can respond to multiple types of stress (Jewett, et al., 1999). Because they are relatively sessile, the status and well-being of marine benthic communities can be used to determine the response to several kinds of environmental conditions, e.g., eutrophication, or effects of man-made perturbations (Pearson and Rosenberg, 1978; Guidetti, et al., 2000; Hampel, et al., 2009).

As such, in the western Arabian Gulf, more than the pelagic zone, the seabed presents the greatest diversity and productivity (Sheppard and Borowitzka, 2011). This coast supports a variety of benthic habitats, which are distributed in intertidal and subtidal habitats. Both soft and hard substrata are seen in these habitats. Intertidal habitats include mangroves, sandy beaches, patchy rock shorelines, protected tidal flats associated with coastal embayments and lagoons. Subtidal habitats include sandy, muddy, seagrass beds, coral reefs, and rocky habitats.

The benthic ecosystem of the western Arabian Gulf incurred severe damage from the 1991 Gulf oil spill (Jones, et al., 1998). The spill devastated the intertidal and nearshore subtidal habitats from Kuwait to Abu Ali Island in the south, Figure 3.71. Although, recovery was reported from a majority of the open water benthic habitats within five years (Price, 1998), accumulated oil in the sheltered bays slowed the recovery until it was incorporated into deeper sediment layers. Since the 1991 event, no major oil spill has occurred in this area; however, currently, other human activities, such as oil-related development activities, wastewater discharges, dredging and land reclamation, are causing stress to the benthic ecosystems of the Gulf (Zainal, et al., 2012). For example, large-scale coastal habitat modification by dredging, construction of causeways and artificial islands and converting shallow, productive marine areas into land for homes, recreation, and industrial facilities are major threats to the Gulf's ecosystem sustainability (Munawar, et al., 2002; Khan, 2007; Jones, et al., 2007; Sheppard, et al., 2010).

This chapter reviews what is known about the various benthic habitats of the western Arabian Gulf with a special reference to the communities living in each habitat.



Methods of Obtaining Data

The majority of the data used for this chapter are based on several field studies conducted by King Fahd University of Petroleum and Minerals (KFUPM) and Saudi Aramco over the past 30 years in the Saudi waters of the Arabian Gulf. Where the KFUPM/Saudi Aramco data are not available, available literature was used as the data source.

Visual and quadrat surveys were employed by the KFUPM/Saudi Aramco field teams in the intertidal rocky shores. Grabs (normally vanVeen grab of 0.1 m² bite area) were used to obtain macrobenthic samples from the subtidal soft bottom. During the 1970s and 1980s, diver operated scoops (0.1 m²) were used for collecting nearshore sediment samples. Divers used to push this device through the sediment so that the upper 10 cm of the sediment would be brought into the scoop.

Several methods have been used for biotope surveys also. This includes the conventional visual observation and photographic documentation by SCUBA divers and snorkelers, as well as the modern methods such as a submersible camera and remotely operated vehicles. In the past, grab methods were used to collect the sediment samples and to observe the seabed features in the deeper regions.

Distribution of Ecosystems

The major benthic habitats of the Saudi coast of the Arabian Gulf include intertidal area and subtidal areas, Figure 3.71. Generally, the intertidal area in the open coast is sandy and is protected from strong wave action by the subtidal shallows that usually occur in front of them. The sheltered bays of Manifa, Musallamiyah, Khursaniyah, Abu Ali, Tarut Bay and the Gulf of Salwa contain large areas of tidal flats, which appear as mud flats, sand flats and rock flats (see Chapters 3.3 and 3.4). The tidal flats occupy 30% to 40% of the various bays in the western Gulf (Basson, et al., 1977). Mangroves are confined to only four regions, including Tarut Bay-Dammam, Gurmah Island, Abu Ali Island and Khafji area (KFUPM/RI, 1994; Saenger, 2011) (see Chapter 3.6). Rocky intertidal regions are of limited occurrence and are mostly fragmented, and often intermixed with sand. Intertidal rock flats occur extensively in the Gulf of Salwa.

In the subtidal region, the largest proportion of seabed by far in terms of area comprises of soft sandy or muddy substrata. Sand is normally seen from the immediate subtidal levels to a depth of 7 m to 10 m; below the sandy zone, mud gradually increases and predominates. Tidal deltas occur in most of the bay systems along the Saudi Arabian Gulf coast and are extensive in Tarut Bay. Erosional forces produce these deltas, which are modified by the presence of seagrass beds. There are offshore sand deposits at depths down to at least 30 m. These offshore deposits occur around coral reefs and islands where the structures break the tidal water movements and retain sand. The coral breakdown products also add to the surrounding sand bottom. A rocky bottom is a common feature of the immediate subtidal region of the open coast, which is seen as patches, bands and boulders. Both the rough and smooth rocky bottoms are seen in the western Gulf (Basson, et al., 1977).

Seagrass beds occupy large areas of sandy and silty sand substrata in the shallow depths (see Chapter 3.7). The depth range of seagrass is generally limited by light penetration in the Gulf and it is normally to



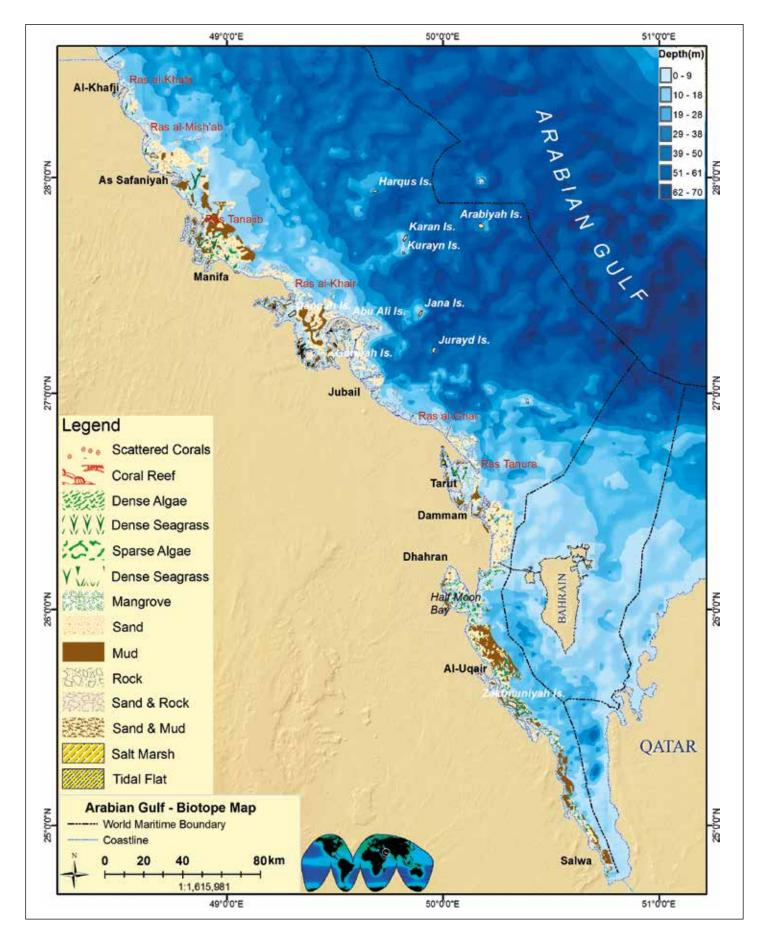


FIGURE 3.71. Biotope map of the Saudi coast of the Arabian Gulf (KFUPM/RI, 2014a).



a depth of 10 m to 12 m. Seagrass occurs as sparse to dense patches from Safaniyah to Salwa in the Saudi coast. Seagrass beds are quite common in sheltered bays.

Coral reefs have a scattered distribution in the western Arabian Gulf and the distribution is salinity dependent (see Chapter 3.10). Because salinity increases southward, the number of coral reefs decreases gradually from Abu Ali south to Ras Tanura and decline dramatically further south (Basson, et al., 1977; IUCN, 1988; Coles and McCain, 1990; KFUPM/RI, 2014a). Although species diversity is lower, coral reefs flourish around the offshore islands of Jana, Jurayd, Karan, Kurayn, Harqus, and Al Arabiyah, Figure 3.71.

In the Arabian Gulf, artificial reefs, which include planned artificial reefs (reef structure built for attracting fishes) and non-planned artificial habitats (such as oil and gas infrastructure, sunken vessels, waste materials and coastal development) provide habitats for a variety of organisms (KFUPM/RI, 1994; Feary, et al., 2011). The offshore oil platforms in the Arabian Gulf, ranging from single well or flare tripods to large gas-oil separation plants (GOSPs), offer an unusual combination of vertical and hard bottom environments for settlement and colonization by assemblages of fishes and invertebrates derived from different habitats (KFUPM/RI, 2013a, 2014b).

Abiotic Characteristics

The distribution of benthic communities is controlled by bottom water and seabed characteristics. The seawater characteristics of the Arabian Gulf are determined by the shallow depths, extreme air temperatures, high evaporation rates, and restricted oceanographic connection of the Gulf with the Arabian Sea, through the Straits of Hormuz (Hunter, 1982). The resulting seawater condition is harsh, with a range of temperature and salinity extremes exceeding most other marine areas in the world. Bottom water temperatures are generally in the range of 16 °C to 36 °C in the nearshore and 17 °C to 34 °C in the offshore areas (KFUPM/RI, 2013a, 2013b, 2014a). Extreme water temperature variations are unique features of the sheltered water bodies such as the Manifa-Tanajib Bay System (MTBS) (18 °C to 36 °C) and the Gulf of Salwa (17 °C to 40 °C), (Coles and McCain, 1990; Coles and Fadlallah, 1991; Jones, et al., 1998; KFUPM/RI, 2014a). Salinity shows a spatial variation with a range of 38 to 42 in the region north of al-Khobar, but increases dramatically southward. Open water salinities in the Gulf of Salwa range from 52 in the north to 63 in the south, with no indications of vertical salinity stratification (KFUPM/RI, 2014a).

Because the water related parameters are explained in Chapter 2, this section focuses only on the characteristics of the substrata and the major contaminants in the sediment.

Sediment Texture

Sediment texture is one of the most important factors controlling the distribution of benthic invertebrates. Several studies have correlated the distribution of infaunal invertebrates with sediment texture, leading to the generalization of distinct association between animals and specific sediment types (Peterson, 1913; Ford, 1923; Davis, 1925; Jones, 1950; Sanders, 1958; Jansson, 1967; Johnson, 1977). A



predominant generalization proposed by Sanders (1958) was that suspension feeders were more abundant in sandy environments and deposit feeders were more abundant in muddy environments.

In the Arabian Gulf, sediments and their characteristics generally follow distributions that align with the northwest-southwest axis of the Gulf. Sediment types include coarse to fine sands, muddy sands, and fine mud particles. Wagner and van der Togt (1973) classified 14 major sediment types in the Arabian Gulf, 12 of which were essentially carbonated. In the shallow region (≤ 10 m depth), sand mixed with lamellibranch, gastropod, and foraminiferan remains is the predominant sediment type. Coral and algal fragments make up some of the coarse and fine sands in this region. In the depth below 10 m, mud fractions predominates (10% to 98%). These offshore sediments have a grade from skeletal, oolitic, and pelletoidal sands through an irregular zone of compound grain sands, to widespread skeletal muddy sands, and finally in-basin center muds with a high content of noncalcareous material.

Studies have shown a significant positive correlation (r=0.63; P<0.001) between depth and mean grain size (MGS Φ) indicating a decrease in mean size with depth (KFUPM/RI, 2006a; Joydas, et al., 2012). These studies showed the occurrence of three types of sediments along the depth gradient, Figure 3.72. At \leq 10 m depth (shallow depth zone) sediments were of large grain size (sand) with MGS 1.62 ± 0.71 Φ and moderately sorted or moderately well sorted sediment. At 11 m to 28 m depth (intermediate depth zone) sediments were of small grain size (mixed sand and mud) with MGS 4.87 ± 2.16 Φ and poorly sorted or

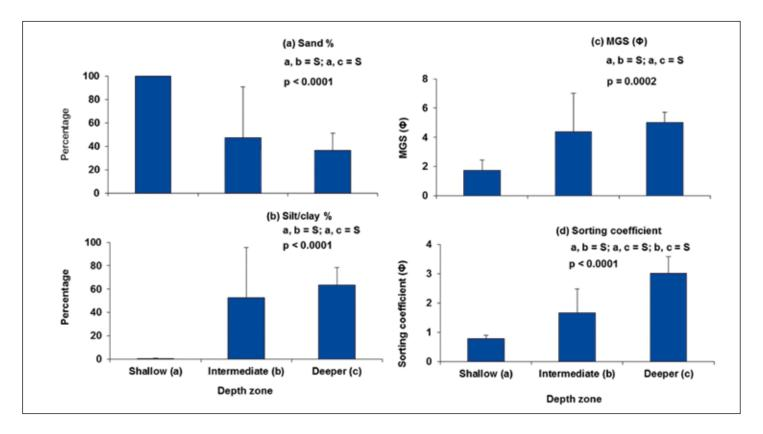


FIGURE 3.72. Distribution of (a) sand%, (b) silt/clay%, (c) mean grain size, and (d) sorting coefficient in the three different depth zones of the Arabian Gulf study area. The results of one-way ANOVA are shown by p value. "S" denotes a significant variation between the pairs as shown by post-hoc Tukey/Kramer tests (KFUPM/RI, 2006a; Joydas, et al., 2012).



very poorly sorted sediment, plotted on the right lower side. At ≥ 29 m (deeper depth zone), sediments were of small grain size (mud) with MGS 4.98 \pm 0.75 Φ and very poorly sorted sediment. According to Wagner and van der Togt (1973), the decreasing sediment grain size with increasing depth, the result of increasing protection from wave action in the center of the basin, cause the transport of only fine materials to the center of the Gulf basin.

The sheltered inner bays, for example, MTBS, are sandy at their openings, but the sediment grain size tends to decrease inwards, Figure 3.71. The primary sediment supply to the relatively calm interior of the inner bays is the finer, suspended sediments carried by tidal flows.

The major single source of Gulf sediments is the calcareous shells and skeletons of marine organisms, which account for 47% of the sediments in the entire Gulf (Emery, 1956). Wind-driven dust is a major source of fine sediments in the coastal areas of the western Gulf, especially during *shamal* (northwesterly wind) conditions. Particle sizes are primarily in the silt size fraction with virtually all of the remainder being clay size particles. Analysis of dust collected on shipboard from the Gulf (Emery, 1956) showed it to be more than 80% calcareous calcite, with most of the remaining terrigenous material to be feldspar. Minor sources include direct chemical precipitation and sediments from the Tigris-Euphrates River system and evaporites that are deposited during the evaporation of seawater.

Total Organic Carbon in the Sediment

The nutritional quality of sediment measured as organic carbon is one of the major factors determining the standing stock and composition of the benthic communities. The level of total organic carbon (TOC) in a marine ecosystem plays a significant role in the accumulation and release of different micropollutants, and it also acts as an indicator of organic pollution (Khalaf, et al., 1981;Al-Ghadban, et al., 1994). The TOC content in the Arabian Gulf is mainly contributed by organic matter from biological productivity as well as petroleum origin. The Arabian Gulf has received fairly high amounts of organic material from the 1991 Gulf oil spill, which accounted for 0.5% to 1.5% TOC compared to the 0.5% natural background level (Al-Ghadban, et al., 1994).

A recent study on TOC in the Saudi coast of Arabian Gulf showed values ranging from 0.3% to 3.40%, Figure 3.73 (KFUPM/RI, 2014b). Although statistically not significant, an increase in the percentage of TOC with an increase in water depth was observed. Generally, the TOC showed an affinity toward finer grain size (r=0.362; P<0.01). The association between organic matter and grain size is considered to be due to the adsorption capacity of organic matter onto clays and the similarity in the settling velocity of organic particles and clay (Kemp, 1971).

Contaminants in the Sediment

The Arabian Gulf is considered to be one of the most human impacted regions in the world and a recent evaluation designates the Gulf as a young sea in decline (Sheppard, et al., 2010). One of the reasons for this deterioration is the oil-related activities and the discharge of pollutants such as hydrocarbons and metals. Annually, around 2 million barrels of oil are spilled from routine discharges of ballast, tanker slops



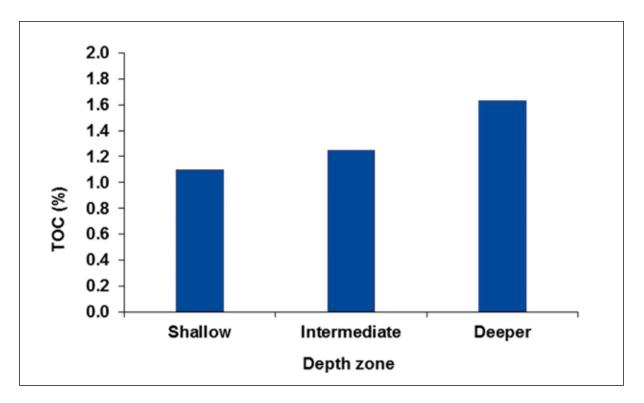


FIGURE 3.73. Distribution pattern of sediment TOC (in percentage mean+SE) in the western Arabian Gulf (KFUPM/RI, 2014b).

and from 800 oil and gas platforms (Butayban, 2005). Nonetheless, no single incident other than the 1991 Gulf oil spill has caused extensive damage to the western Gulf coast. The spill, which was the largest oil spill in history, with an estimated release of 6 to 8 million barrels of Kuwait crude oil, heavily affected the coastal areas located between Ras Al-Khafji in the north and Ras Abu Ali in the south of the Saudi Arabian coast (Readman, et al., 1992, 1996; Literathy, 1993; Tawfiq and Olsen, 1993; Michel, et al., 1993; Sadiq and McCain, 1993; Price, 1998). Metals are the next most serious pollutant in the Arabian Gulf and are introduced to the water through industrial effluents, brine discharges, coastal modifications and oil pollution (Naser, 2013).

The concentrations of hydrocarbons in the Arabian Gulf reported for sediment and tissues varied in samples taken before and after the 1991 spill, Table 3.26. Prior to the 1991 Gulf oil spill, total petroleum hydrocarbon (TPH) concentrations in the sediment ranged from non detectable to nearly 300 mg kg⁻¹, with high concentrations occurring sporadically. Following the 1991 Gulf oil spill, the intertidal regions and sheltered bays were severely affected by the spill (Readman, et al., 1992, 1996; Fowler, et al., 1993; Hayes, et al., 1993; Al-Lihaibi and Al-Omran, 1996; Massoud, et al., 1996, 1998; Al-Lihaibi and Ghazi, 1997; Banat, et al., 1998). About one year after the spill, the TPH concentrations up to 47,000 mg kg⁻¹ were reported from the sheltered habitats like tidal flats, marshes and mangroves of Saudi Arabia (Sauer, et al., 1993). Eleven years after the oil spill, TPH concentration in subtidal sediments of the Saudi offshore region were within the range of non-detectable levels to 500 mg kg⁻¹ dry weight while, sheltered bays such as Abu Ali and Manifa Bay showed high levels of TPH (ND to 89,000 mg kg⁻¹) (KFUPM/RI 2003). Fourteen years after the spill incident, de Mora, et al. (2010) reported TPH concentrations ranging from 6 to 238 mg kg⁻¹ from the surface sediments of the coastal region of Saudi Arabia with the highest from the Abu Ali region.



	TT	РН	-	TPAHs	Source	
Location	Sediments (mg kg ⁻¹)	Tissue (mg kg ⁻¹ dry wt)	Sediments (ng g ⁻¹)	Tissue (ng g ⁻¹ dry wt)		
Bahrain (W. Coast)	0.5-8.6	13.1-18.5ª	_	_	Fowler (1985)	
Bahrain (E. Coast)	43.2	41.8-84.3 ^b	_	—	Fowler (1985)	
Kuwait	1.0–291	_	_	—	Zarba, et al. (1985)	
Kuwait (subtidal)	_	2.3-5.3 ^f	32-1,670	145-1,320 ^f	De Mora, et al. (2010)	
KSA (intertidal)	ND-148	_	_	—	KFUPM/RI (1988c)	
KSA (subtidal)	0.07-5.4	3.3–287°	_	_	KFUPM/RI (1987)	
KSA (offshore)	ND-6.8	_	_	_	KFUPM/RI (1988c)	
KSA (Abu Ali Bay)	1.0-2,500	_	3-59,300	_	Michel, et al. (1993)	
KSA (Abu Ali Bay)	0.2-47,000	_	_	_	Sauer, et al. (1993)	
KSA (Manifa Bay)	13,000-19,000	_	_	_	Sauer, et al. (1993)	
KSA (Sheltered bays)		16-480 ^{c,d,e}	5000-175,000	89,000-240,0000 ^{c,d}	Fowler, et al. (1993)	
KSA (offshore)	ND500	_	ND-5,681	_	KFUPM/RI (2003)	
KSA (Manifa Bay)	ND-89,000	_	_	_	KFUPM/RI (2003)	
KSA (offshore)	_	—	10-29	—	KFUPM/RI (2013a)	
KSA (subtidal)	6-238	26–28°	12.6-125	112-153°	De Mora, et al. (2010)	

TABLE 3.26. Hydrocarbon concentrations reported for sediment and tissues in the western Arabian Gulf. Note: TPH: total petroleum hydrocarbon; TPAH: total Polycyclic Aromatic Hydrocarbons; ND: non detectable; wt: weight, KSA: Kingdom of Saudi Arabia.

^a Concentrations in rock scallops (*Spondylus* sp.).

^b Concentrations in pearl oyster (*Pinctata margaritifera*). ^c Concentrations in mud clam (*Meretrix meretrix*).

^dConcentration in clam (*Tapes sulcarius*).

^eConcentration in cockle (*Trachycardium lacunosum*).

^fConcentration in venus clam (*Circentia callipyga*).

One year after the 1991 Gulf oil spill, the levels of total polycyclic aromatic hydrocarbons (TPAHs) up to 175,000 ng g⁻¹ (dry weight) were reported by Fowler, et al. (1993) from the sheltered muddy basins along the Saudi Arabian coast. Eleven years after the spill, TPAH concentrations in the offshore sediment were found to vary from ND to 5,681 ng g⁻¹ dry weight with the highest value recorded off Abu Ali (KFUPM/RI, 2003). Fourteen years after the spill, a high PAH concentration of 1,670 ng g⁻¹ was reported from Kuwait, while comparatively lower (up to 125 ng g⁻¹) concentrations were recorded from the Saudi region (de Mora, et al., 2010). Recent studies showed that the total PAHs in the Saudi region are within the range of 9.5 ng g⁻¹ to 29.4 ng g⁻¹ (KFUPM/RI, 2013a).

Prior to the oil spill, the levels of TPH in bivalve tissues ranged from 3.3 mg kg⁻¹ to 287 mg kg⁻¹ in various parts of the western Arabian Gulf, Table 3.26. Fowler, et al. (1993) reported concentrations as high as 480 mg kg⁻¹ about one year after the spill. Recent studies (de Mora, et al., 2010) showed that the tissue levels of TPH in bivalves were generally below 6 mg kg⁻¹ in the western Arabian Gulf. The levels of PAHs in bivalves recorded one year after the spill ranged from 27,000 ng g⁻¹ to 240,000 ng g⁻¹ in the Saudi coast (Fowler, et al., 1993). The highest concentration was observed in the clam *Tapes sulcarius*. The more recent



studies in Asiatic clam *Meretrix meretrix* showed total PAHs in the range of 112 ng g⁻¹ to 153 ng g⁻¹ dry weight in Saudi waters (de Mora, et al., 2010).

Various studies reported from the Saudi coast of the Arabian Gulf (Table 3.27) and a recent review (Naser, 2013) indicated that generally the levels of metals in this region are within the natural background levels found in other offshore areas and the elevated levels in most cases are associated with land-based anthropogenic activities such as oil refineries and desalination plants. The concentrations of Cd and Ni had occasionally exceeded from the guideline values prior to the 1991 Gulf oil spill (KFUPM/RI, 1983; Sadiq and Zaidi, 1985; Linden, et al., 1990). Following the spill, elevated levels of V, Ni, Cr and Pb were noted by Fowler, et al. (1993) at the heavily contaminated areas such as Ras Al-Mishab, Ras Al-Tanajib and Ras al-Khair. KFUPM/RI (2003) estimated the metal concentrations in sediment in the Saudi territorial region and found that the concentration of Cr, Cu, Ni, Pb,V and Zn were comparable to the baseline values of 1983 and 1985 (KFUPM/RI, 1983; Sadiq and Zaidi, 1985; Linden, et al., 1990) from the Saudi Arabian coast, and are less than the values reported for the period between 1992 and 1994, immediately after the 1991 Gulf oil spill.

Studies have shown that in the western Arabian Gulf, the highest concentrations of metals are present offshore rather than in nearshore areas (KFUPM/RI, 2003, 2013a). This results from the affinity of the metals to the finer sediment particles (Thorne and Nickless, 1981; Basaham and Lihaibi, 1993), and in the western Arabian Gulf, generally, sediment is silt/clay below 10 m depth. Naser (2013) reported a trend of decreasing metal concentrations from north to south in the Arabian Gulf, which was correlated to the increasing particle size from the north to the south.

Metals/References	Cd	Cr	Cu	Fe	Ni	Pb	v	Zn	Hg	Se	As
Guideline value NOAA ERL*	1.2	81	34		21	47			0.15		8.2
Guideline value ISQG ERL**	0.7	52.3	18.7			30.2		124	0.13	2	7.24
KFUPM/RI (1983)	3.22-4.9	7.32-40.5	_	_	23.7-50.4	0.7-3.0	_	_	0.004-0.03	_	_
Sadiq and Zaidi (1985)	2.5-5	3.4-53	5.6-16.6	_	20.5-64.6	0.6-4.2	3.4-29.3	4.2-22.6	_	_	_
Linden, et al. (1990)	0.02-5	_	1.3-16.6	_	0.4-65	0.6-15.1	0.1-56.4	1-51	_	_	_
Al-Arfaj and Alam (1993)	<1-6.9	4.7-24.2	2.5-7.9	—	3.2-39.1	8.4-35.8	4.5-31.1	2.4-20.1	_	_	_
Basaham and Al-Lihaibi (1993)	_	4-63	3-16	553-9,925	6-54	_	3-26	13-65	_	_	_
Fowler, et al. (1993)	0.089-0.21	24.6-99.2	3.1-5.5	3,374-11,003	7.86-27.8	1.7-4.4	10.2-26.2	3.41-10.2	_	_	4.61-22.7
Alam, et al. (1998)	1.9-15.2	2.4-56.1	0.7-17.4	344-15,598	5.6-84.2	14.3-50.1	6.8-31.1	2.3-43.4	_	_	_
KFUPM/RI (2003)	ND-1.8	0.29-48	ND-18	51-12,000	0.4-60	ND-6.2	0.19-25	ND-24	ND-0.07	ND-3.9	ND-11
KFUPM/RI (2013a)	0.2-0.7	4.8-59.6	2.6-20.7	588-19,377	5.2-74.1	4-52.5	4.1-46.7	1.7-934	ND-0.03	_	_

TABLE 3.27. Metal concentrations (mg kg⁻¹ dry weight) in sediment recorded from the Saudi Arabian coast of Arabian Gulf.

* The Marine Sediment Quality Guideline (MSQG) values suggested by NOAA, which designate an Effects Range Low (ERL).

** Canadian Interim Marine Sediment Quality Guideline (ISQG); ND. Not detected.



Prior to the 1991 Gulf oil spill, the reported concentrations of metals from the tissue of marine organisms were generally low, except some higher values (up to 139 mg kg⁻¹) noted for copper in mud clam *Meretrix meretrix* from Tarut Bay and Manifa Bay (KFUPM/RI, 1987). The 1991 Gulf oil spill caused the increase in Cu, Pb and Zn in the tissue of pearl oysters *Pinctada radiata* and the gastropod *Lunella coronatus* in Kuwait during 1994 (Buo-Olayan and Subrahmanyam, 1997). KFUPM/RI (2003) reported that the concentrations of Hg, Pb, Cd, Ni and Cr in tissue samples of demersal fishes were within the World Health Organization (WHO) permissible concentrations. However, the concentration of non-oil related metals As and Hg exceeded the WHO permissible level of 17 mg kg⁻¹ and 2.2 mg kg⁻¹ dry weight, respectively, in demersal fish groups such as sharks, rays, catfishes and lobsters (KFUPM/RI, 2003). Naser (2013), in a recent review, noted the high concentrations reported by De Mora, et al. (2004) for Zn (4,290 μg g⁻¹ dry weight),V (7.3 μg g⁻¹ dry weight) and Pb (3.9 μg g⁻¹ dry weight) in *Parl oysters* near the oil refinery in Bahrain and by Al-Yahya, et al. (2011) for Pb (2.49 μg g⁻¹ dry weight) in *M. meretrix* exceeded the maximum permissible level (1.5 μg g⁻¹ dry weight) recommended by European Union standards along the Saudi coast.

Flora

Microalgae

Microalgae are mainly seen as algal mats, which are distributed in the intertidal and subtidal environments of the western Arabian Gulf. The growth and distribution of the microalgae depend on light and nutrient availability. Cyanobacteria form the major component of the algal mat. The dominant species reported from the mud flats of the western Arabian Gulf are *Microcoleus chthonoplastes, Oscillatoria nigro-viridis*, and *Lyngbya aestuarii*, *Chrococcus* sp., *Schizothriz* sp. and *Phormidium* sp, (Al-Thukair and Al-Hinai, 1993; Al-Mohanna, et al., 2007). A detailed description of microalgae is provided in Chapter 3.5.

Macroalgae

Macroalgae (seaweeds) are seen in the nearshore region usually attached to hard substratum, though they can even be found on sand where wave or current disturbances is low and where dead shells or dead fragments of corals provide attachment points (Sheppard and Borowitzka, 2011). Some of the most common taxa include *Caulerpa taxifolia* (Green algae), *Sargassum latifolium, Hormophysa triquetra, Padina* sp., and *Colpomenia sinuosa* (brown algae), *Laurencia* sp. (red algae). A remarkable feature of the macroalgae in the western Arabian Gulf is its seasonality, where brown algae such as *Colpomenia sinuosa, Hormophysa triquetra* and *Sargassum latifolium* completely cover corals and reef surfaces on inshore reefs during winter months, and disappear during spring warming (KFUPM/RI, 1988a, 1994; Coles, 1988). Despite being virtually covered by algal growth and restricted from light for at least a month during the winter, reef corals, mostly *Porites compressa*, are apparently undamaged and maintain high live coverage throughout the year. On offshore reefs where a greater number of coral species occur, the seasonal pattern of algal vs. coral dominance is less pronounced, probably resulting from the less extreme seasonal temperatures offshore. Subsequently, in deeper water at some offshore reefs, an opposite annual cycle of summer blooms of the algae *Dictyota* sp. and *Lobophora variegata* alternating with winter reductions of the coverage of these algae is found (KFUPM/RI, 1988a; Coles and Tarr, 1990). Chapter 3.5 provides a detailed description of macroalgae.



Seagrasses

Only three seagrass species viz. *Halodule uninervis, Halophila stipulacea* and *Halophila ovalis* have been reported from the western Arabian Gulf (Basson, et al., 1977; SATTL, 1982; KFUPM/RI, 1986, 1988b). A detailed description of the seagrass is presented in Chapter 3.7. Seagrass beds support diverse and productive benthic fauna. The benthic communities associated with the seagrass beds are discussed in the Seagrass section of this book.

Fauna

Meiofauna

Meiofaunal studies have been rather neglected in the western Arabian Gulf due to the lack of expertise in this field. Meiofauna have been the subject of intense quantitative study elsewhere, however, due to the important role they play in the marine food chains (McIntyre, 1969; Gerlach, 1971; Coull and Bell, 1979). Despite their small size, the mieobenthos can exhibit high turnover of biomass and are taxonomically diverse. In this section, meiofaunal samples collected from the offshore regions of the Saudi waters of the Arabian Gulf are discussed.

The identification of the specimens was carried out only to the major group level; however, as many as 19 taxa were recorded from the samples collected from the western Arabian Gulf where depth ranged from 13 m to 69 m, Table 3.28. Nematodes (47%) dominated the samples followed by polychaetes (29%) and copepods (14%). At a given station, the number of taxa ranged from 6 to 13. The density was within a range of 22 ind.10 cm⁻² to 82 ind.10 cm⁻² with a mean \pm SD of 170 \pm 231 ind.10 cm⁻². In general, a decrease in number of taxa and density of nematodes and total meiobenthos with increases in depth (p<0.05) was noticed in the study area. This can be a result of the preference of meiobenthic taxa to sandy substratum, which is prevalent in the shallower nearshore region.

Таха	Density	Taxa	Density
Nematodes	80.6 ± 128.7(3.4-437.9)	Cumaceans	0.1 ± 0.3(0-0.7)
Polychaetes	48.7 ± 37.2(10.9-132.6)	Brachyurans	0.1 ± 0.4(0-1.4)
Turbellarians	0.1 ± 0.3(0-0.7)	Gastropods	2.8 ± 3.5(0-11.6)
Gammarids	$1.5 \pm 1.5(0-5.4)$	Pelecypods	5.3 ± 9.8(0-34)
Caprellids	0.1 ± 0.2(0-0.7)	Polyplacophorans	0.1 ± 0.4(0-1.4)
Copepods	24.1 ± 56.2(0-189)	Ophiuroids	0.1 ± 0.2(0-0.7)
Tanaids	0.1 ± 0.2(0-0.7)	Rhynchocoels	0.9 ± 1.8(0-6.1)
Isopods	$0.2 \pm 0.4(0-1.4)$	Sipunculids	$1.4 \pm 1.8(0-4.8)$
Myodocops	0.5 ± 1(0-2.7)	Unidentified taxa	0.1 ± 0.2(0-0.7)
Podocops	3.6 ± 3.8(0-12.9)		

TABLE 3.28.	Composition and	density	details	(ind.10 cr	п ⁻²) о	fvarious	meiofaunal	taxa.



Macrofauna

Intertidal

Generally, the intertidal communities in the western Arabian Gulf are impoverished (Basson, et al., 1977; Al-Bakri, et al., 1997a, 1997b). The rocky shore, which is normally more diverse and productive than the soft substrata in many parts of the world, is also less productive in this region. This is the result of the intense heating and desiccation by the sun at low tides, especially in summer, which limits the growth of algae (Basson, et al., 1977). Therefore, fauna includes animals, which inhabit crevices, rock pools, holes, and the underside of boulders, or else are mobile forms capable of retreating to suitable shelter when the tide is low.

Rocky shore fauna in the Saudi region includes both sessile and vagile animals (Basson, et al., 1977). Sessile animals comprise bivalve molluscs, serpulid polychaetes, barnacles, tunicates, and sponges. A majority of these animals are plankton feeders and obtain their nourishment while covered with water at high tide. The common bivalves include oysters (Crassostrea), jingle-shells (Anomia) and jewel boxes (Chama), Arkshells (Arca, Barbatia), mussels (Mytilus) as well as pearl oysters (Pinctada), hammer oysters (Malleus, Isognomon), date mussels (Botula, Lithophag), and piddocks (Gastrochaena). The serpulid polychaete, Pomatoleios kraussii, is usually seen in crevices and on the underside of rocks. Other tube dwelling polychaete worms and barnacles (e.g., Euraphia sp., Balanus amphitrite) are also found in dense clusters covering large parts of the rock where conditions are favorable. The most important vagile animals are gastropods or snails, which are herbivorous and graze on algae. On the Saudi Arabian rocky shores their food supply consists mainly of cyanobacteria, which are noted for their resistance to adverse environmental conditions. The dark color of the intertidal rocks along the Saudi Arabian shore is largely due to the growth of various species of cyanobacteria, which forms a mat on the surface of the rock (Basson, et al., 1977). The species commonly seen in this region are Lyngbya aestuarii, L. majuscule, Oscillatoria princeps, and Phormidium sp. Important grazing gastropods are the top shell (Trochus erythraeus), turbans (Turbo coronatus), the limpet like pulmonate (Siphonaria rosea), slug like Onchidium peronei, and several others, including Nodolittorina subnodosa, Planaxis sulcatus, Cerithium scabridum, Mitrella blanda. A few common snails (e.g., Thais spp. and Drupa margariticola) are carnivorous, feeding on sessile animals such as barnacles. Crabs are an important group among the more active types of animals at rocky shores. Crabs include the herbivrous Metopograpsus messor, Grapsus tenuicrustatus and spider crabs, of which the former is the most common. Predatory crabs, including portunid and xanthid crabs, feed on other crustaceans or on snails. The examples of predatory crabs include Portunus spp., Thalamita admete, T. crenata, Pilumnus longicornis, Xantho exaratus and Eripbia sebana. Other crustaceans that inhabit the rocky shore are mantis shrimp (Gonodactylus dermanii) and pistol shrimp (Alpheus spp.).

An estimate of the number of taxa of rocky shore fauna is not available from the Saudi region. Al-Bakri, et al. (1997a, 1997b) reported the existence of as many as 110 taxa from Kuwait rocky shores. The number of taxa in each station in the Kuwait rocky shore ranged from 11 to 34 and with a density range of 71 to 3,695 individuals m⁻². Rocks in the upper intertidal area generally had lower numbers of organisms compared to the lower and middle zones. Generally, communities in this group were dominated by the polychaete (*P. kraussi*), gastropods (*Cerithium bifasciatum, C. caeruleum, Umbonium vestiarium, Cronia margariticola*), barnacle (*Balanus amphitrite*), hermit crab (*Pagurus* spp.), and bivalve (*Lithophaga malaccana*).



Prominent macrofauna associated with sandy beaches include ghost crabs (*Ocypode saratan*), mole crabs (*Hippa* sp.), and mud crabs (*Macrophthalmus depressus*) (SATTL, 1982; KFUPM/RI, 1988c). McCain (1984a) reported the dominance of polychaetes (50 species), followed by nematodes (41 species), oligochaetes (26 species), and mollusks (18 species) among the infaunal samples collected from the intertidal sandy beaches of the Saudi waters of the Arabian Gulf.

In contrast to rocky shores, sandy beach communities include an interstitial fauna living on and between sand grains (macro, micro, and meiofauna) in addition to larger macrofauna. Macrophytes are rare (except as drift material) and are replaced by diatoms; grazers and carnivores are generally absent, while detrital feeders predominate. Drift algae and seagrasses are an important, transitory food source.

Subtidal

Soft Bottom

In the western Arabian Gulf, subtidal soft bottom macrobenthos are the most studied group among the seabed fauna. The parameters that influence the distribution of benthos in the natural environment include salinity, temperature and sediment texture (Basson, et al., 1977; McCain, 1984b; Coles and McCain, 1990; KFUPM/RI, 2006a; Joydas, et al., 2012). The effect of temperature and salinity are particularly noted in the sheltered inner bays and Gulf of Salwa (Coles and McCain, 1990; KFUPM/RI, 2006b; Joydas, et al., 2011; KFUPM/RI, 2014a). The mean grain size and natural sediment sorting, which are functions of the hydrodynamic regime, also play a role in the distribution of macrobenthic communities in the western Arabian Gulf. The sediment in shallow, high energy environments is more sorted (similar sediment size classes) with coarser sediment particles. The sediment sorting decreases and finer particle abundance increases with depth, resulting in three macrobenthic communities along depth and sediment gradients in the northwestern Arabian Gulf (KFUPM/RI, 2006a; Joydas, et al., 2012), Figure 3.74. They are sandy (shallow bottom), mixed sand and mud (intermediate depth zone) and muddy (deeper) depth zone communities. Apart from this, seagrass, which is prevalent in the shallow soft bottom, also provides a habitat for the benthic communities.

Although the Gulf is not deep enough to illustrate depth variations compared to other seas, as mentioned earlier, the change in sediment pattern with increasing depth causes a depth variation in fauna in the soft bottom. A general decrease in density of total benthos (r=-0.34, P<0.05), polychaetes (r=-0.34, P<0.05), molluscs (r=-0.33, P<0.05) and biomass were observed with an increase in depth (KFUPM/ RI, 2003). Joydas, et al. (2012) noticed an increase in species diversity of polychaetes with depth (r=0.72; P<0.001), MGS (r=0.48; P<0.05) and sorting coefficient (r=0.74; P<0.001) in the northwestern Gulf. They correlated the diversity with the occurrence of rare species. They found fewer 16 species of rare polychaetes in the shallow sandy bottom compared to deeper muddy bottom areas species 45.

Coles and McCain (1990) recorded as many as 835 macrobenthic species from Ras Tanajib to the Gulf of Salwa during 1985-1986. Although a number of taxa were excluded from species identification, KFUPM/ RI (1986) recorded 624 species from Bandar Mishab to Manifa during 1981-1982. In the later years, only targeted taxa such as polychaetes and major crustaceans were counted, nevertheless, the recorded number of species for a given taxon was comparable to the data of previous studies, Table 3.29. In general, polychaetes



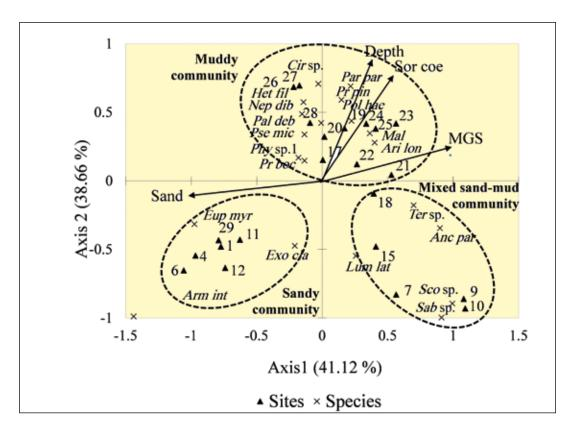


FIGURE 3.74. Canonical Correspondence Analyses triplot showing scores of sites, the 20 most abundant polychaete species and explanatory variables showing distinct communities according to the depth and sediment variation in the northwestern Arabian Gulf. [MGS: mean grain size; Sor Coe: Sorting Coefficient. Species used area Exo cla (Exogone clavator), Bha goo (Euphrosine myrtosa), Lum lat (Lumbrineris latreilli), Pse mic (Pseudeurythoe microcephala - Linopherus sp.), Pal deb (Paleanotus debilis), Anc par (Ancistrosyllis parva), Par par (Paralacydonia paradoxa), Nep dib (Nephtys dibranchis), Phy sp.1 (Phyllodoce sp.1), Arm int (Armandia intermedia), Pr boc (Prionospio bocki), Sab sp. (Sabellides sp.1), Sco sp. (Scoloplos sp.), Het sp. (Heteromastus sp.), Ter sp. (Terebellides sp.), Cir sp. (Cirriformia sp.), Pr pin (Prionospio pinnata), Mal (Maldanidae indet.), Ari Ion (Aricidea longobranchiata), Pol hae (Polycirrus cf. haematodes) (Modified from Joydas, et al., 2012)].

Study Area	Period of study	Mesh Size (mm)	Poly- chaetes	Amphi- pods	Ostra- cods	Cuma- ceans	Mysids	Study
Safaniyah-Manifa	1981-82	1	228	67	36	32	—	KFUPM/RI (1986)
Safaniyah-Salwa	1985-86	1	271	57	48	30	2	Coles and McCain (1990)
Khafji-Ras Tanurah	2002	0.5	216	60	14	37	3	KFUPM/RI (2003)
Khafji	2005	0.5	218	_	_	_	_	Joydas, et al. (2012); KFUPM/RI (2006a)
Manifa & Tanajib Bay System	2006	0.5	118	_	—	_	_	Joydas, et al. (2011); KFUPM/RI (2006b)
Gulf of Salwa	2009	0.5	113	_	_	_	_	KFUPM/RI (2014a)

TABLE 3.29. Comparison of number of species recorded in various studies in the Saudi waters of the Arabian Gulf.



(40% to 90%) are by far the most dominant taxa in terms of individual abundance and species contribution in the soft bottom. Crustaceans (3% to 71%) or molluscs (1% to 49%) are the second or third dominant taxa.

Sand bottom communities: Generally, sand bottom conditions prevail in the shallow region above a 10 m depth. The fauna of sand bottoms is exposed to natural stresses like hyper salinity and high temperature variation, and various anthropogenic stresses. Coles and McCain (1990) studied the sand bottom communities of the western Gulf and reported that salinity was the most important factor influencing the distribution of benthic organisms in the western Gulf. They observed a decrease in abundance of species and individuals with increasing salinity toward the south, while biomass showed a trend opposite to that. The effect of depth and grain size was earlier noted by McCain (1984) in the northwestern Gulf, where, as depth increased, the diversity decreased and as mean grain size increased, diversity increased.

The main structural parameters of macrobenthos observed during 2002–2013 are presented in Table 3.30. Overall, macrobenthic communities in the sand bottom are polychaete dominated (24% to 84%). KFUPM/ RI (2003) recorded 49% of polychaetes, 29% crustaceans, 10% molluscs and the remaining 12% constituted by 22 taxa from the sandy bottom of the Saudi coast of the Arabian Gulf. The typical species of sandy bottom communities included polychaetes *Nereis* sp. 1, *Prionospio* sp. 1, *Syllis* sp. 1, *Cumella forficula, Eunice* sp., *Phyllodoce* sp. 1, *Magelona cincta, Euphrosine* sp. and *Lumbrineris* sp. and crustaceans *Cypridina* sp., *Euphilomedes* sp., *Parasterope* sp. (ostracods), *Gammaropsis* sp., *Natarajphotis manieni* (amphipods). In the northwestern Arabian Gulf, polychaete species *Exogone clavator, Armandia intermedia* and *Euphrosine myrtosa* were found to prefer sandy sediment, Figure 3.74 (KFUPM/RI, 2006a; Joydas, et al., 2012). This study also showed the overall dominance of carnivorous polychaetes in the sand bottom. A rich assortment of molluscs (*Bullaria ampulla, Cerithium scabridum, Cerithidea cingulata, Meretrix meretrix, Calista florida, Circe* sp., and *Aneilla castanea*), echinoderms (*Clypeaster humilis, Echinodiscus auritus, Astropecten nonocanthus*) and sipunculids have been reported in sandy bottom areas by KFUPM/RI (1994).

Basson, et al. (1977) observed three communities in the subtidal sand bottoms, which are described below:

1. Sand bottom community adjacent to exposed sandy beach: This community is composed of larger polychaetes, decapod crustaceans such as ghost shrimp (*Callianassa* sp.) and the crab (*Matuta planipes*) and numerous snails, which includes the predominant *Strombus decorus persicus* and less abundant *Oliva*

Structural parameters	Sand Bottom	Mixed Sand and Mud	Mud Bottom	Seagrass Bed	Sheltered Bay (MTBS)	Gulf of Salwa
Density (ind. m ⁻²)	1,173-8,683	2,163-8,365	1,667–4,230	2,580-12,153	290-3,750	70-18,770
Species diversity	2.6-4.7	4.2-4.9	4.3-5.6	3.8-4.6*	1.0-4.3	0.7-4.6
Species richness* (per m ²)	07-61	28-83	39-80	15-84**	2-32	3-43
Biomass (g. m ⁻²)	0.2-5.6*	_	0.57-2.7*	0.6-4.7*	_	_

TABLE 3.30. Structural parameter values of macrobenthos from various nonvegetated subtidal habitats.

* For polychaetes and crustaceans.

** For all species.

Remaining values of species diversity and species richness are only for polychaetes.



sp., *Cypraea turdus* and *Natica* sp. Sea urchins such as sand dollars and heart urchins are also important components of this community, where organic material makes up part of the sandy substratum. Sand dollars (*Clypeaster humilis* and *Echinodiscus auritus*) and the heart urchin, (*Metalia townsendi*) are the common sea urchins. Generally, the members of this community are predatory. Because this habitat is in the well-lighted zone, diatoms and other microalgae are commonly seen on the sand grains.

- 2. Sand bottom community in the high energy tidal deltas: The benthic communities found in the high energy tidal deltas are much less diverse because of the rapid transport of sediment. A small clam, *Ervilia scaliola*, is found in dense numbers, and is able to move about in the sand surface very rapidly.
- 3. Sand bottom community surrounding coral reef islands: This community occurs in the deeper sand bottoms (15 m to 30 m depth) on the sand slopes of coral reefs at Jana island. The community is composed of colorful starfish (*Pentaceraster mammillatus*), burrowing protochordate (*Branchiostoma* sp.), sea urchin (*Temnotrema siamense*) and sipunculid worms (*Aspidosiphon* sp.).

Seagrass benthic communities: Extensive seagrass biotopes occur up to a depth of about 10 m along the western Arabian Gulf coast (KFUPM/RI, 2014a). Seagrass beds stabilize bottom sediments and provide a substratum for a variety of benthic organisms. Rich beds of seagrasses in the Gulf have shown high productivity and support diverse biota (John and George, 2006). Numbers of species and individuals of benthos are greater in seagrass than in sand silt substrata, indicating that the finer grained sediments of the seagrass areas support more diverse and abundant benthic communities, Table 3.30. An estimate shows that about 9% of the Gulf's faunal taxa occur in the seagrass meadows, about half of which are molluscs (Sheppard, et al., 2010). Of commercial significance in the Gulf is the pearl oyster (*Pinctada radiata*), which spends considerable time during its juvenile stage in seagrass. Many important shrimps (*Penaeus semisulcatus*) in early post-larval stages also occur in association with seagrass (Sheppard, et al., 2010). Studies have shown that seagrass beds in the western Arabian Gulf are acting as a nursery grounds for penaeid shrimps (Basson, et al., 1977; KFUPM/RI, 2006b; Al-Maslamani, et al., 2007). The vulnerable young of commercial shrimp (Penaeus semisulcatus) get shelter in the leaves of seagrass. The common larger benthic fauna associated with seagrass beds include pearl oysters, black sea cucumbers (Holothuria (Halodeima) atra), clams (Pinna bicolor), bubble shells (Bulla ampulla), snails (Murex kusterianus) and crabs (Portunus pelagicus) (Basson, et al., 1977; KFUPM/RI, 1994). Further details of the seagrass associated communities are given in Chapter 3.7.

Seagrass beds in this region are vulnerable to various natural as well as human-induced disturbances such as warming events, fishing activities, coastal development, dredging, and oil related activities (Sheppard, et al., 2010). These disturbances are expected to affect not only the seagrasses but also the abundance and diversity of the associated macrofauna (Whanpetch, et al., 2010). At the same time, the presence or absence of seagrass vegetation may modify the degree of impact on animal communities caused by the physical disturbance. This is because the vegetation acts as a buffer, reducing water current velocity and sediment erosion (Fonseca and Fisher, 1986; Koch and Gust, 1999; Madsen, et al., 2001).

Mixed sand/mud bottom communities: These communities occur in the intermediate depth (11 m to 28 m) zone and represent the transition between the sand and mud bottom communities. KFUPM/RI (2006a) and Joydas, et al. (2012) reported that these communities were distinct from the sand and mud bottom communities because of the difference in sediment sorting and depth. Species richness and species diversity values were found to lie between that of sand and mud bottom communities, Table 3.30. The polychaete species were composed of both carnivores and deposit feeders without any indication of the dominance of



either group. The co-existence of carnivores and deposit feeders in the intermediate depth zone indicates that organisms inhabiting this zone are capable of utilizing different food resources in a particular niche. The most typical polychaete species were *Terebellides* sp., *Ancistrosyllis parva*, *Scoloplos* sp., *Sabellides* sp. 1 and *Lumbrineris latreilli*. The major non-polychaetes noted were bivalves, ophiuroids, nemertines, gammarids and cumaceans.

Mud bottom communities: Although mud gradually predominates below a 10 m depth, the continuous mud bottom appears down to a 30 m water depth. In the mud bottom, the amount of fine sand was found to positively correlate with the species richness while coarse sand was found to favor the species dominance (KFUPM/RI, 2003). The depth, mean grain size and sediment sorting coefficient were found to be important parameters controlling the distribution of mud bottom benthos in the northwestern Arabian Gulf (KFUPM/RI, 2006a; Joydas, et al., 2012). Generally, the diversity was higher in the muddy bottom than in the sandy and mixed sand/mud bottom, Table 3.30.

KFUPM/RI (2003) recorded 57% of polychaetes, 23% crustaceans, 4% molluscs and the remaining 16% constituted by 30 taxa from the mud bottom of the Saudi coast of the Arabian Gulf. This study noticed a dominance of polychaetes in the mud bottom, and the typical polychaetes included *Prionospio* sp. 1, *Paralcydonia paradoxa, Syllis* sp. 1, *Heteromastus filiformis, Nephtyis sphaerocirrata, Phyllodoce* sp. 1, Glycera sp. 1, *Magelona cincta*, and *Cossura coasta*. Ostracods *Cypridina* sp., *Euphilomedes* (ostracods), and *Parasterope* sp. were the important crustaceans. Apart from that, clams, nematods, rhynchocoels, ophiuroids, and gastropods were also common in mud bottom habitats. In the northwestern Arabian Gulf, a number of polychaete species, which were mostly deposit feeders, were found to associate with mud bottom, Figure 3.74 (KFUPM/RI, 2006a; Joydas, et al., 2012).

Basson, et al. (1977) noticed two distinct communities in the subtidal mud bottom of the Saudi coast of the Arabian Gulf at a depth of 6 m to 15 m and at locations between Tarut Bay and Safaniyah. They are:

- 1. *Murex/Cardium community*: The dominant species in this community are the cockle *Cardium papyraceum*, snail *Murex kusterianus*, sea urchin *Temnopleurus toreumaticus*, the burrowing crab *Dorippe dorsipes*, pen shells *Pinna* sp., shrimps *Penaeus semisulcatus*, *Metapenaeopsis* spp. and *Trachypenaeus curvirostris* and demersal fishes *Platycephalus indicus*, *Upeneus tragula*, *Lutjanus fulviflamma* and *Epinephelus tauvina*. Predominant smaller fauna includes polychaetes and amphipods. Such a bottom area is considered to be good shrimp trawling ground because this type of bottom is occupied by commercial shrimp *P. semisulcatus*. This is a reasonably high diversity community.
- 2. *Brissopsis/Amphioplus community*: This is an extremely low diversity assemblage dominated by two species, the heart urchin (*Brissopsis persica*) and the brittle star (*Amphioplus seminudus*). Other fauna rarely occur in this community with the exception of a few polychaetes, molluscs and ostracods. Generally the biomass is high due to the abundance of the numbers of two dominant species.

Hard Bottom

Rocky bottom communities: According to the nature of rocks, the characteristic biological communities also vary slightly in the western Arabian Gulf (Basson, et al., 1977). The shallow subtidal rocks that have rough surfaces provide a habitat for mantis shrimp (*Gonodactylus demanii*), crabs of the family Xanthidae and Porcellionidae, as well as many species of polychaete worms. Gastropods, chitons, and limpets graze on



the dense algal mats. A wide variety of bivalves (oysters) are represented, including rock oyster (*Spondylus* sp.), pearl oysters (*Pinctada* spp.), hammor oysters (*Malleus* sp.) and *Isognomon* sp. These bivalves are preyed upon by the carnivorous gastropod *Thais pseudohippocastaneum*. The date mussel (*Lithophaga* sp.) and the paddock (*Gastrochaena* sp.) bore holes in to the rock and are connected with the outside by a narrow opening. KFUPM/RI (1988a) recorded orange sponges, sea urchins (*Echinometra mathaei*, *E. auritus*), crab (*Eriphia smithii*), tunicate (*Phallusia nigra*), and muricids from the shallow water rock bottoms of Abu Ali Bay.

The shallow flat rock bottoms are also colonized by the same type of organisms that inhabit the rough rocks at corresponding depths; nevertheless, the differing physical nature of the substrata greatly affects the success of such colonization (Basson, et al., 1977; KFUPM/RI, 1988a). Algal species such as *Sargassum* spp. or attached bivalves occur on the flat surfaces, where there is a certain amount of water mixing. More cryptic organisms live in the fissures and cracks. Boring bivalves and some species of polychaetes do not occur in or on this substratum. In shallow bays where large expanses of flat rock bottom are found, the species diversity is low due to extreme fluctuations in salinity and temperature. Even in this ecosystem, the rock surface is often covered by microscopic blue-green algae (Basson, et al., 1977).

Generally, in the deeper rock bottoms, rocks are flat, sometimes with a thin layer of sand or silt. Because of insufficient light penetration, large brown algae (e.g., *Sargassum* spp.) is replaced by red algae and by corals in such habitats. Up to a 6 m depth, pearl oysters and tunicates are commonly seen attached directly to the flat rock surface; however, in this depth, the majority of the animals (xanthid crabs, sea anemones, gobies, snapping shrimp (*Synalpheus* sp.), snails, etc.) are found in the crevices or joints between adjacent rock plates (Basson, et al., 1977). At this depth range, in some areas, isolated colonies of corals (*Favia* spp.) can also be seen. At a 10 m to 15 m depth, swimming crabs (*Portunus pelagicus, Charybdis natator*), mole lobsters (*Thenus orientalis*) and fish hamour (*Ephinephelus tauvina*) are common, and at a further depth (below 20 m), Basson, et al. (1977) noticed pearl oysters (*Pinctada radiate*), seafans, brittle stars and snails (*Primovula rhodia*).

Coral reef communities: Coral reefs provide habitats for a number of benthic organisms. Basson, et al. (1977) reported the occurrence of about 540 species of reef animals in the western Arabian Gulf. Some organisms inhabit the corals by boring or by hiding among the crevices. Several species such as rock-boring bivalves, polychaetes, and barnacles tunnel their way into species of *Porites* and find refuge in the coral. These animals extend structures outside of the coral to obtain food and oxygen. Other animals, such as caridean shrimp, galatheids, alpheids, palaemonids, and xanthid crabs (*Trapezia cymodoce, Tetralia glaberrima*) hide among the branches of corals, while sessile animals like sponges, hydroids, alcyonarians, bivalves, bryozoans, and tunicates take residence on the surfaces of corals (Basson, et al., 1977; KFUPM/RI, 2014a).

KFUPM/RI (2007) studied the reef associated macroinvertebrates in various reefs of the Saudi waters of the Arabian Gulf, being sea urchin (*E. mathaei*), bivalves (*Chama pacifica*, *Chlamys ruschenbergerii*, *Malleus regula*, *Pinctada radiata*, *Barbatia* sp., *Spondylus* sp.) and gastropods (*Vermetus* sp. and *Drupella* sp.) as the most common species. Abundance of *E. mathaei* (up to about 5,000 individuals per 50 m² as from the reef flat and slope of the Manifa reef) and bivalves (up to about 1,700 individuals per 50 m² from the Safaniyah reef) were recorded from the northern reefs, while such higher abundance of any taxa were not noticed from



the reefs of the southern region such as Abu Ali and Ras Tanura reefs. Further details of the coral associated organisms are presented in Chapters 3.10 and 4.2.

Artificial reef communities: The Arabian Gulf has numerous oil platforms, which act as artificial reefs that facilitate fouling and associated organisms. In this region, most offshore platforms are placed on soft sediment bottoms, and as a result, they offer the only suitable permanent habitat for settlers that require hard substratum. Algal spores and invertebrate larvae rapidly colonize submerged portions of platform structures, establishing a fouling assemblage, which provides food and shelter for associated fauna (Wolfson, et al., 1979). Basson, et al. (1977) reported that the marine growth on the platform legs was arranged in a series of concentric layers around the steel piling. The inner layer was composed of permanently sessile and hard-shelled organisms, including barnacles (*Balanus amphitrite, B. tintinnabulum*) and oysters (*Spondylus exilis, Hyotissa byotis, Pinctada radiate, P. margaritifera*) while the outer layer comprised of softer organisms, like sponges, various algae (*Ectocarpus irregularis, Sargassum latifolium, Dasya ocellata*) and gorgonians.

KFUPM/RI (1994) studied the vertical distribution and quantification of fouling communities of platforms 184/189 and GOSP-3 of Safaniyah. The former was used as a control platform and the latter was selected to study the effect of contaminants as a suite of discharges such as sewage, chlorinated firewater, and oily wastewater were released from this platform. Safaniyah GOSP-3 supported a luxuriant fouling community, even more luxuriant than that found on the legs of platforms 184/189, Figure 3.75. This may be a result of the discharge of sewage from Safaniyah GOSP-3, which provides nutrients to the generally nutrient poor waters of the Gulf. This nutrient enrichment was supposed to stimulate the growth of algae and other food chain organisms. The density and wet weight of fouling organisms were found to decrease with increase in depth, Figure 3.75. In both the offshore structures and in the three depths, the dominant fouling fauna were bivalves, barnacles, gammarids, tanaids, isopods and polychaetes. The wet weight values were essentially those of the barnacles since the combined weight of most other organisms was negligible.

Occurrence of several species of faviid corals at the platforms and its associated pipeline in the Manifa region (e.g., Manifa Platform P-2) was observed by KFUPM/RI scientists during various oceanographic studies (KFUPM/RI, 1994; KFUPM/RI, 2014a). The presence of a substantial population of corals on Platform P-2 and its associated pipelines is strongly linked to its proximity to several patch reefs in the shallow (7 m) area where the platform is located. Corals have not been observed on the platforms located in deeper waters in the Saudi region of the Arabian Gulf, e.g., Abu Safah (20 m) and Zuluf (35 m) (KFUPM/RI, 1994).

In a review, Feary, et al. (2011) reported the increased use of artificial reefs in the Arabian Gulf as a means to mitigate environmental impacts from the oil-related or developmental activities, with growing numbers of artificial reefs being deployed (Abdel-Moati, 2006; Al-Saffar and Al-Tamimi, 2006; Al-Haimi, 2007; Richer, 2008; Maghsoudlou, et al., 2008). Artificial reefs can hold higher diversity (Reed, et al., 2006) and higher percent cover of corals (Burt, et al., 2009a) than natural reefs, but the community structure associated with an artificial reef may be distinct from adjacent natural reef habitats, as a result of differences in the relative abundance of dominant species (Pizzolon, et al., 2008; Burt, et al., 2009b).



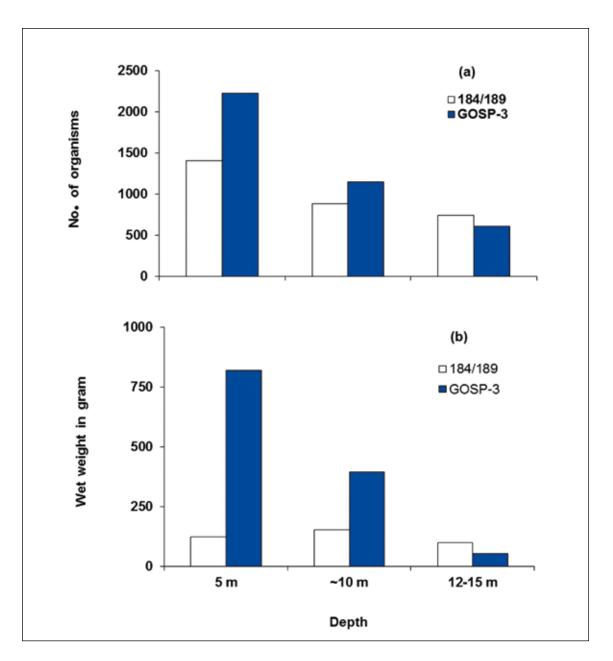


FIGURE 3.75. Vertical distribution of fouling organisms (mean values per 0.0625 m² quadrats) on the legs of offshore platforms 184/189 and GOSP-3 in Safaniyah: (a) abundance, and (b) wet weight (Based on data from KFUPM/RI, 1994).

Response of Benthic Communities to Natural and Human Pressures

Benthic Communities in the Naturally Stressed Ecosystem

Benthic communities in the Gulf of Salwa and sheltered bays, e.g., MTBS, are good examples of the responses of communities to natural stress. As mentioned earlier, these areas share common features of having hyper salinity and wide temperature variations.

The Gulf of Salwa is a unique marine ecosystem, which is nearly cut off from the main water body of the Arabian Gulf by the Island of Bahrain and shallow water flats. These shallow flats form a tidal



barrier to water movements, which reduce the tidal amplitude within the Gulf of Salwa. This results in the extreme oceanographic conditions with salinities ranging up to 60 psu in open water and above 70 psu in embayment (Purser and Siebold, 1973; Basson, et al., 1977) and annual temperature variations (17 °C to 40 °C). There is a southward increase in the salinity and temperature due to the increase in stagnancy toward the south. There are sheltered inner bays in the northern part of the Gulf of Salwa, where hyper salinity also occurs.

Recent studies (KFUPM/RI, 2014a; Joydas, et al., 2015) conducted during the winter and summer seasons of 2009 showed a southward decrease in species richness and diversity, and an increase in species dominance of polychaetes in the Gulf of Salwa. A total of 147 taxa (113 polychaete species and 34 non-polychaete taxa) were recorded from the macrobenthic samples collected during the two seasons. Polychaetes predominated during both seasons (49% and 58% of the total macrobenthos during winter and summer, respectively), while molluscs and crustaceans, the next important major groups, showed seasonal variations. During winter, molluscs (28% of the total macrobenthos) were the second important taxa followed by crustaceans (20% of the total macrobenthos), whereas during summer, crustaceans (29%) were the second dominant taxa followed by molluscs (10%). Of the four regions of the Gulf of Salwa, such as a deeper region (10 m to 17 m depth), shallow north (1.5 m to 9 m depth), inner bay in the north (1 m to 1.5 m) and southern region (1 m), benthic fauna was found to be severely affected in the southern region. Fewer number of polychaete species (average five and four during winter and summer, respectively) and lower species diversity (1.8 and 1.3 during winter and summer, respectively) were observed in the southern region compared to the other regions, while comparatively lower density was recorded in both southern (1,575 and 1,406 during winter and summer, respectively) and deeper regions (1,109 and 878 during winter and summer, respectively), Figure 3.76. Three polychaete species such as *Platynereis isolita*, Heteromastus filiformis, and Fabricia bansie were considered to be opportunistic species as they were found to withstand the extreme conditions in the southern stations. Dominance of *F. bansie* was observed in the sheltered inner bay region; nevertheless, richness and diversity were higher in this region than the southern region. Reduction of benthic organisms with the increasing salinity has been observed at salinities above 45 in the Gulf of Salwa (Clarke and Keij, 1973; Coles and McCain, 1990) and the Abu Dhabi barrier island complex (Evans, et al., 1973). Echinoids, phoronids, penaeids, carideans, and halacarideans were totally absent from stations where salinity exceeded 45% and 50% and more reduction in species of hydroids, gastropods, pelecypods, copepods, gammarideans, mysids, ostracods, stomatopods, decapods and holothurians from these stations were reported from the Gulf of Salwa (Coles and McCain, 1990).

The MTBS includes eight sheltered "inner bays," which are characterized by extreme temperature variations (18 °C to 33 °C) and elevated levels of salinity up to 54 units than the remaining part of the bay system (outer bay). This trend in salinity clearly indicates the effects of limited tidal flushing, which constrains water renewal, in the inner bays. Several polychaete species and crustacean taxa were not encountered in the inner bays, although they were recorded from the outer bay, which indicates the prominent effect of hyper salinity. Higher average density of taxa and species evenness and species diversity of polychaetes were recorded from the outer bay while species dominance was higher in the inner bays. A total of 118 polychaete species were recorded from the MTBS during 2006, of which only 54 species were recorded from the inner bays while the outer bay showed the presence of 105 species (KFUPM/ RI, 2006b; Joydas, et al., 2011). The existence of distinct polychaete communities was evident at the inner bays and the outer bay of MTBS as a result of the heterogeneity in depth, salinity and temperature, Figure



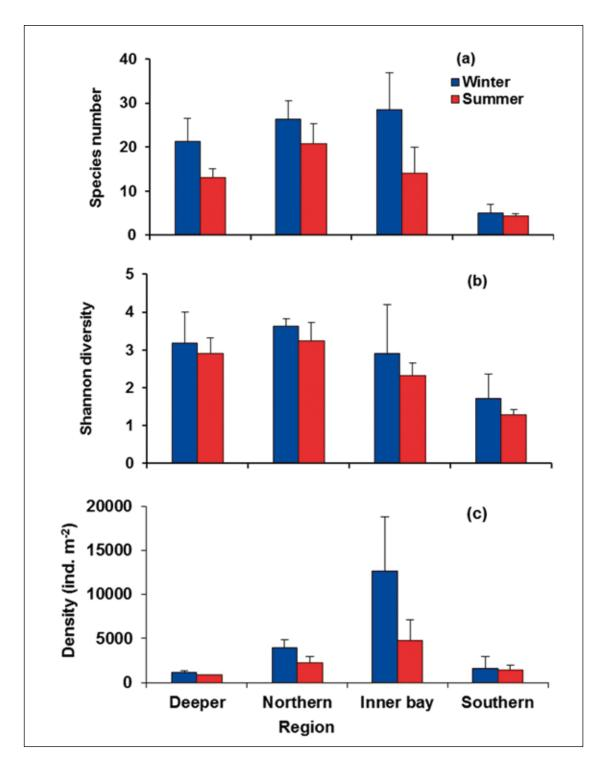


FIGURE 3.76. Benthic characteristics of various parts of the Gulf of Salwa: (a) species number of polychaetes, (b) species diversity of polychaetes, and (c) macrobenthic density.

3.77. Polychaete assemblages in the inner bays were dominated by *Platynereis isolita, Dasybranchus sp.*, and *Armandia intermedia*. Of these, *Platynereis isolita* was the most dominant species in the inner bays, and is considered to be an opportunistic species, which can withstand the hyper saline conditions in the inner bays. Of the dominant species of the outer bay, *Euphrosine myrtosa, Ancistrosyllis parva, Nephtys dibranchis, Nephtyssphaerocirrata, Eunice* sp. 1, *Lumbrineris latrielli, Prionospio* sp. 1, *Magelona cincta, Orbinea* sp., *Scoloplos*



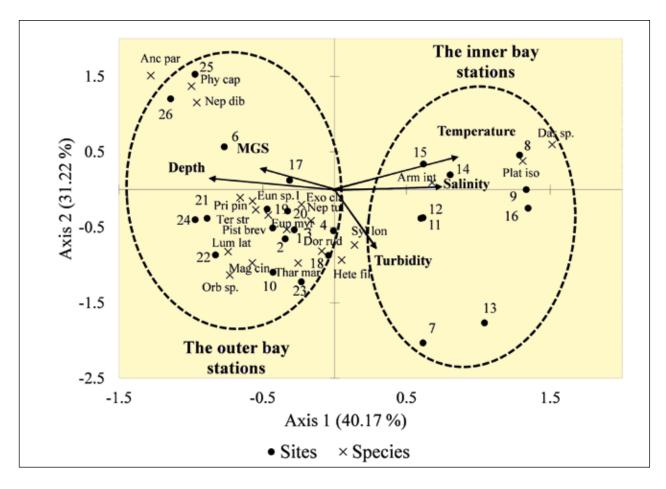


FIGURE 3.77. Canonical Correspondence Analyses triplot of the Manifa-Tanajib Bay System benthos showing scores of sites, the 20 most abundant polychaete species and explanatory variables. MGS: mean grain size (Joydas, et al., 2011).

sp., and *Terebellides stroemi* were not recorded from the inner bays. Certain taxa, which were abundant in the outer bay, were either totally absent in the inner bays (ostracods, sponges, hydroids, polyplacophorans, copepods, mysids, penaieds, brachyurans and caprellids) or feebly represented (sipunculids, cumaceans, and ophiuroids).

In conclusion, the benthic organisms living in the Gulf of Salwa, particularly its southern part, and inner bays of MTBS are in the upper tolerance levels of temperature and salinity. According to Coles and McCain (1990), hyper salinity is the critical parameter affecting the spatial distribution of benthos and its effects clearly mask any other effects such as pollution stress or seasonal variations in the benthos. The extreme water temperature variations and high salinity, sometimes coupled with low oxygen are important environmental stressors (Sheppard, et al., 2010) and studies indicated that warming enhances effects of pollution (Schiedek, et al., 2007).

Impacts of Large-Scale Oil-Related Activities in the MTBS

During 2008–2010, a causeway was constructed across the mouth of the MTBS to provide the transporting facility and access to offshore drill sites. The causeway consists of a main route with lateral branches connecting



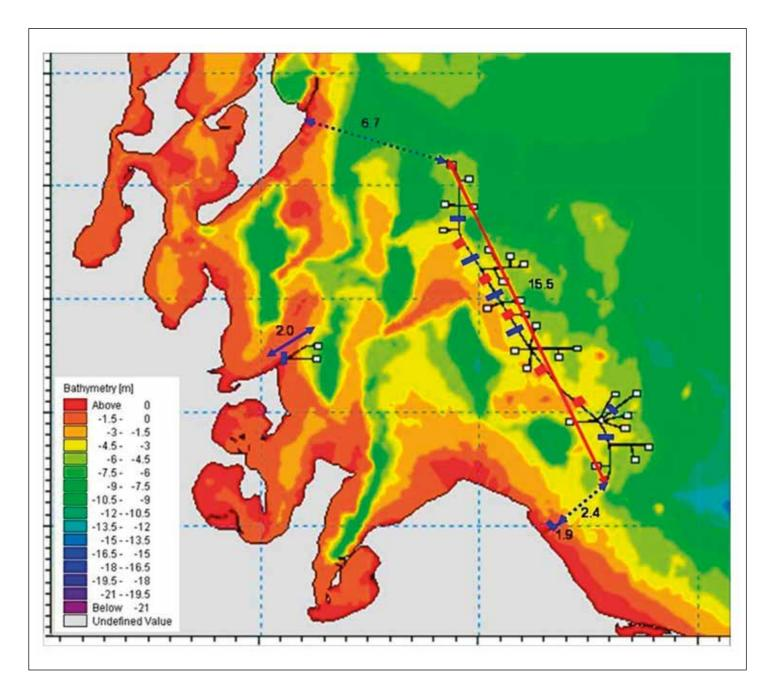


FIGURE 3.78. Schematic diagram of the causeway design. Short blue and red segments indicate the location of culverts and short bridges, respectively. Blue broken lines indicate the location of the southern bridge and the northern channel. Numbers indicate the axial length for the derivation of effective flow opening in kilometers.

to 25 offshore drill site islands, Figure 3.78. The main causeway is about 20 km long, which is equivalent to a two-lane black top highway that allows for passage of traffic in both directions and connects the drill site islands through subsidiary routes. The total length of the lateral causeways and coastal offshoot is about 23 km. The causeway and drill site islands were constructed by means of dredging sand from adjacent borrow areas using cutter suction dredgers and pumping it into the reclamation works. One of the important mitigation measures recommended by the EIA (KFUPM/RI, 2006b) was providing openings along the main causeway in the form of 14 long and short bridges as per the hydrodynamic modeling. EIA also recommended deployment of



silt screens during reclamation and excavation to minimize the dispersion of sediment. Apart from the many bridge openings, 8 km of the bay mouth was also left opened after the construction. The causeway resulted in the intensification of the current in the mouth of the bay. The surface current in the northern part was 12.4 cm s⁻¹ in 2006 before the construction. After the construction of the causeway, the surface current in the mouth ranged from 17.7 cm s⁻¹ (August 2013) to 32.5 cm s⁻¹ (February 2013) (KFUPM/RI, 2015). The causeway also caused the formation of a new current flow pattern inside the MTBS with northwest and southeast current flowing in and out, parallel to the axis of the causeway. Bridges allowed water movements between both sides of the causeway. All these benefited the water exchange efficiency in Manifa Bay. Sedimentation rates above 10 mg cm⁻² day⁻¹ were observed at the vicinity of the causeway during the construction period.

The monitoring study (KFUPM/RI, 2010a, 2015) showed that the region located in the vicinity of the causeway was impacted. There were reductions in the total macrobenthic density and polychaete species richness in the vicinity of the causeway in 2008, probably as an immediate effect of the causeway construction and the causeway structure, Figure 3.79. Following 2008, density increased regularly, whereas richness showed fluctuations until 2010. Subsequently, the post-construction monitoring conducted during 2013 revealed a recovery with density matching with that of the pre-construction period and species richness of polychaetes much higher than that of the pre-construction period. Density and richness of macrobenthos recorded from the construction period up to 2010 were still within the broad ranges known for the pristine locations along the Saudi coast of the Arabian Gulf. The main reason for the minor impacts during the construction period can be attributed to the strict obedience with the mitigation measures.

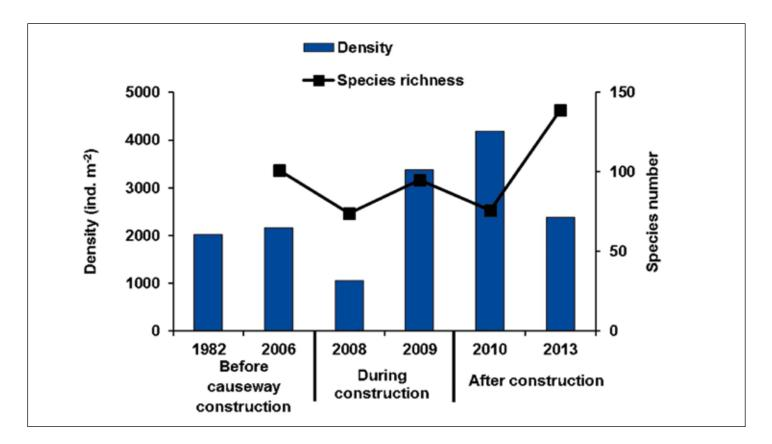


FIGURE 3.79. Temporal variation in total macrobenthic density and species richness of polychaetes in the vicinity of causeway construction in the Manifa-Tanajib Bay System.



Long-Term Impact of the 1991 Gulf Oil Spill on the Benthic Communities

The oil spill affected the coastal areas located between Ras al-Khafji in the north and Ras Abu Ali in the south of the Saudi Arabian coast (Tawfiq and Olsen, 1993; Michel, et al., 1993; Sadiq and McCain, 1993; Readman, et al., 1996; Price, 1998). The intertidal regions and sheltered bays were severely affected. The 1991 Gulf oil spill, not only due to the largest oil spill in the history but also due to the Gulf's perturbed nature and short-term dynamics, required a longer recovery time. Progressive recovery of faunal diversity in the shoreline regions of the Gulf was reported by various researchers (Michel, et al., 1993; Hoffmann, 1994; Jones, et al., 1994; Richmond, 1994). Price (1998) evaluated the status of the Gulf coastal environment five years after the 1991 Gulf oil spill based on a number of studies (McGlade and Price, 1993; Sadiq and McCain, 1993; Price, et al., 1994; Jones, et al., 1998) and reported the ecological recovery of most of the spill affected coastal environments within five years. This time period also matched results from the assessment of the recovery period made by Sell, et al. (1995). According to Jones, et al. (1998) the heavily affected rocky shores in Saudi Arabia showed signs of recovery during 1993 with 80% diversity compared to the unimpacted sites, although some key species such as gastropods (*Nodolittorina subnodosa, Planaxis sulcatus*) were found alive only during 1995. They also noticed 83% recovery in 1995 species in the spill affected sandy shores.

Eleven years after the oil spill incident, an extensive study was conducted by KFUPM/RI (2003) under the *Oceanographic Survey in Support of the Marine and Coastal Damage Assessment* project (funded by the United Nations Compensation Committee) intended to assess the long-term impact of the 1991 Gulf oil spill on marine resources and environment of the Kingdom of Saudi Arabia. This study, conducted during 2002, showed recovery of macrobenthos in the open waters, while the sheltered inner bays were found to have impacts on benthic communities from residual oil. In the open waters, species diversity of macrobenthos was higher than three in 97% of the stations (range 2.2 to 5.0), which are comparable to the values reported by pre-spill studies in the Gulf, e.g., 0.5–5.5 (McCain, 1984). In the open waters, there were 89 locally rare species of polychaetes and crustaceans to maintain the high diversity and low dominance throughout the area. The situation was different in the sheltered bays, where benthic communities had not recovered during 2002. Based on the TPH levels, benthic communities were studied in the impacted and non-impacted (control) sites of five inner bays of the Saudi waters of the Arabian Gulf. The species diversity (Shannon-Wiener Diversity Index) values were considerably lower in the impacted sites as compared to the control sites, Figure 3.80.

Recent studies reported the residual effect of the 1991 Gulf oil spill at certain locations in the northern Arabian Gulf about 14 years after the spill incident (de Mora, et al., 2010). TPH concentration of 72 μ g g⁻¹ was reported off Khafji (northwestern Gulf) and 78 μ g g⁻¹ from MTBS (de Mora, et al., 2010). During the period of the study of de Mora, et al. (2010), a benthic study was conducted in the Khafji waters (KFUPM/RI, 2006a; Joydas, et al., 2012). Regardless of the oil pollution, an overall healthy status of resident macrobenthic communities was noticed. The high species richness and Shannon-Wiener diversity, the higher number of rare species, abundance of amphipods and abundance-biomass curve (ABC) plots indicated a healthy status with few anthropogenic stressors in the Khafji waters.

The study conducted in the sheltered MTBS (KFUPM/RI, 2006b; Joydas, et al., 2011) was slightly different from that of the open waters of the oil spill's affected area. This study revealed the residual



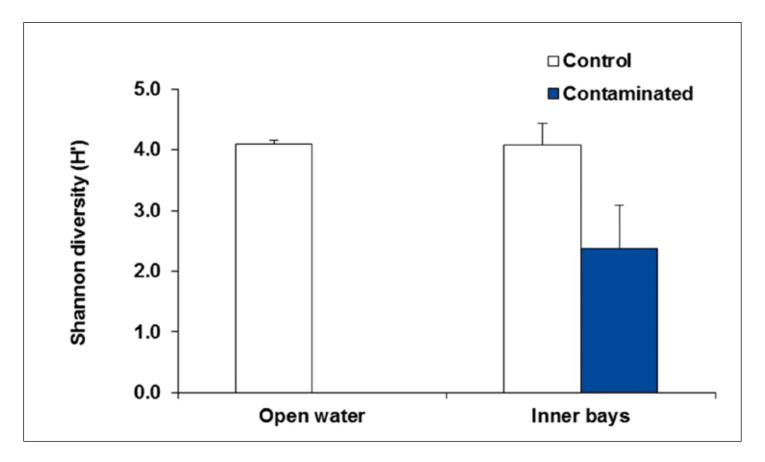


FIGURE 3.80. Species diversity of macrobenthos in the open water region and sheltered inner bays 11 years after the 1991 Gulf oil spill. Bars indicate standard error (Modified from KFUPM/RI, 2003).

oil effect in 20% of the studied locations, where amphipod recolonization had not taken place even 15 years after the oil spill. As far as oil pollution is concerned, amphipods are an important taxon, which disappear immediately after an oil spill, and their recolonization is an indication of the overall recovery of the benthic communities (Gesteira and Dauvin, 2000). Generally, such sheltered bay environments and intertidal habitats had severe oil contamination but reports indicate a slow natural recovery is occurring (Michel, et al., 1993; Fowler, et al., 1993; de Mora, et al., 2010; Bejarano and Michel, 2010).

Temporal Variations on Benthic Communities

The temporal variations in the density and diversity of soft bottom macrobenthos in two locations in the Saudi waters of the Arabian Gulf show that no drastic changes have happened in the communities from 1980s to the present time, Figure 3.81. Tarut Bay is an area in which large mangrove stands were landfilled and where sewage effluents and refinery discharges are acting as the main stressors. The average diversity did not go down to three. Similarly, in Khursaniyah, where recently several oil-related activities such as dredging/trenching and laying of pipelines and cables were made, did not show significant change in diversity and density over time.



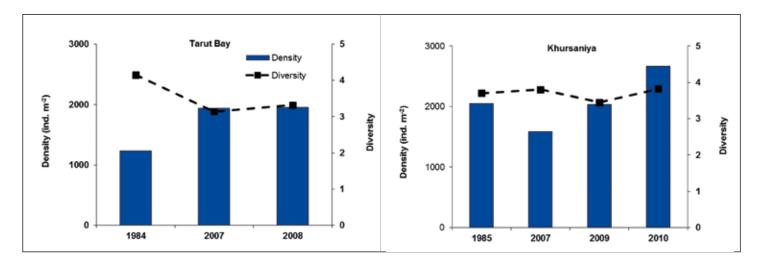


FIGURE 3.81. Temporal variations in density and diversity of the macrobenthos in Tarut Bay and Khursaniyah.

Discussion

Role of Benthic Compartment in the Western Arabian Gulf Marine Ecosystem

The benthic system in the western Arabian Gulf is very complex, with the existence of muddy, sandy and rocky habitats in the intertidal and subtidal regions, and the seagrass beds and coral reefs in the subtidal region. Because of this heterogeneity, the interactions between the biotic components and the environment are complex, and therefore, the benthic compartment plays a major role in the overall functioning of the Gulf's marine ecosystem. Invertebrate assemblages are heavily involved in the regulation of ecosystem processes (Snelgrove, 1998). Ecological functioning of benthic assemblages is central to the maintenance of ecosystem processes and the links between benthic and pelagic systems. Carbon, oxygen and nutrient cycling and decomposition of dead matter or waste materials are the important processes driven by the benthic assemblages (Snelgrove, et al., 1997;Austen, et al., 2002). There is a transfer of organic matter from the benthic ecosystem to the pelagic ecosystem. The low energy intertidal mud habitats in the western Arabian Gulf are very productive and accumulate an excess of organic matter. Degradation of organic matter by bacteria provides an energy source for organisms living in the sediment and a major share of it is transferred to the water column by the tidal action. This is considered to be very important because about 190 km coastline of the Saudi coast of the Arabian Gulf has mud flats with a typical width of ca. 200 m to 300 m. Consequently, because of the absence of concerted studies in this field, an estimate of the transfer is not known.

Being a shallow sea, ample light energy reaches much of the bottom area, and so benthic plants contribute a reasonable portion of total photosynthetic primary production. Of the plants, the widespread seagrass beds play manifold roles in the marine ecosystem of the western Arabian Gulf. The seagrass provides an indirect food source and a habitat for the resident fauna and temporary visitors, among other important ecosystem services (Cullen-Unsworth and Unsworth, 2013). Generally, only very few animals such as dugongs, Green Turtles, some sea urchins, and fishes directly use seagrass vegetation as a source of food (Price, et al., 1993). A great majority of the residents in this habitat consume seagrass indirectly after



it has been broken down by mechanical and microbial action to become available through detrital food chains.

Seagrass beds play a vital role as the nursery or critical habitat for commercially important species, including shrimp (*Penaeus semisulcatus*), in its early post-larval stages, and pearl oyster (*Pinctada radiata*) in its juvenile stage. The beds provide shelter for diverse organisms, which interact in different ways with the rest of the regional biota. Dugongs, which are prevalent in the region south of Ras Tanura, maintain their population (the Arabian Gulf has the second largest population after Australia) because of the seagrass and the preferred environmental conditions (Preen, 2004). Seagrass in the Arabian Gulf is also an important foraging area for the endangered Green Turtle (*Chelonia mydas*), which exhibits a continuous decline in population worldwide.

Coral reefs occur sporadically in the western Arabian Gulf from Kuwait to the south along the Saudi coast up to Ras Tanura (Sheppard, et al., 1992). Coral reefs play a major role in maintaining the high biodiversity in the benthic ecosystem, and supporting many ecosystem services (Laurans, et al., 2013). Coral reefs support a diverse fauna of macroinvertebrates and fishes, by using a great variety of available ecological niches of the coral reef ecosystem. The associated fauna uses coral reefs as feeding grounds, nursery areas, living space, and places to hide from predators. The fishing industry depends on coral reefs because many fish spawn there and juvenile fish spend time there before making their way to the open sea. Coral reefs are the source of nitrogen and other essential nutrients for marine food chains. They assist in carbon and nitrogen fixing and help with nutrient recycling. Although only limited studies have been conducted to estimate the species' richness of the reef associated fauna, it is expected to be more than 1,000 species (KFUPM/RI, 2014a).

Mud flats in the western Arabian Gulf provide both the necessary foraging (= fat loading) and roosting (= energy sparing) stopover for thousands of migrant birds coming from Northern Hemisphere breeding grounds to Southern Hemisphere wintering grounds and returning to breeding sites (Medio, 2006). The mud flats are rich and abundant with polychaetes and amphipods that form the preferred food of migratory shorebirds (KFUPM/RI, 1988, 1994). Al-Sayed, et al. (2008) noticed a lower abundance of polychaetes compared to molluscs in Duwhat Arad Bay, a mud flat in Bahrain, as a result of intensive feeding of birds on polychaetes. This is because, in this mud flat, dominant birds such as Black-headed Gull and Ringed Plover prefer poychaetes as their main food (Moreira, 1995; Perez-Hurtado, et al., 1997).

So far, no studies have been conducted on the benthic ecosystem of the Gulf that focus on the functions of the benthic ecosystem or how various assemblages or species function. Previous studies indicated that diversity of functional types is more important than the species diversity (Bengtsson, 1998; Bolam, et al., 2002; Biles, et al., 2003; Raffaelli, et al., 2003; Bremner, 2003). This is because several different species perform similar roles within an ecosystem, and reductions in the frequency of a species performing a particular role may be compensated by increases in other similar species (Frost, et al., 1995). These studies focus on maintaining the levels of particular functional groups or types within assemblages and not preserving each individual species because functioning would be conserved as long as each functional type was represented (Borja, et al., 2000). Similar benthic studies in the Arabian Gulf will help guide effective ecosystem management and evaluation of the impacts because this region is exposed to large-scale oil-related and other types of developmental activities. This effective management will be reinforced by undertaking studies on the valuation of the ecosystem services provided by the benthic compartment of the Arabian Gulf.



Current Status of the Benthic Ecosystem in the Western Arabian Gulf

The Arabian Gulf is a naturally stressed water body because of the general hyper salinity and elevated temperature during summer. This nature causes the majority of the existing organisms to live in their upper tolerance levels. In such environments, any human pressure including that of climate change will enhance the stress many times over that which happens in a normal water body. In this region, the major human pressures are in the form of oil-related activities, oil spills, and urbanization. Unlike water column organisms, the benthic communities are sedentary or have only limited mobility, and therefore, any disturbance on the marine environment, particularly on the seabed, will impact the benthic fauna substantially.

Since the 1950s, the Arabian Gulf has been exploited for oil and gas production. The marine environment is being impacted from oil-related activities such as trenching/dredging, platforms, drilling, production, transportation, and refining. Subsequently, studies conducted by KFUPM/RI indicate that even the large-scale causeway construction had only a nearby impact because the impact was within about 3 km either side of the causeway. The studies also show that the laying of pipelines had only minimal impacts, when it was simply laid on the seabed. Consequently, when the burying of the pipeline was required, a proliferation of opportunistic species was noticed in the dredged site following the dredging (KFUPM/RI, 2010b). In the latter case, recovery of the benthic fauna occurred within 6 months, indicating that there was only a short-term impact. In all the above cases, the density and diversity of benthos were still contained within the broad ranges known for the pristine locations along the Saudi coast and other parts of the Arabian Gulf. There was no total or near-total decimation of the fauna as a result of the developmental activities, and this leads to a conclusion that the impacts so far noticed in the Saudi coasts are minor to moderate in nature and much localized.

Although, oil spills have an immediate and large impact on the marine environment. The intentional 1991 Gulf oil spill severely impacted the Saudi coast. Currently, the nearshore region is the only location, where residual oil effects of the 1991 spill can be found. It appears that there was no long-term impact in the open water regions, while in the sheltered bays it might have taken more than 15 years for a complete recovery. The recovery of benthic communities following major oil spills sometimes required several years, because of the direct effects of spilled oil and indirect and chronic effects (Peterson, 2001). Generally, sensitive taxa such as crustaceans in general and amphipods in particular, required longer recovery periods. For example, after the Amoco Cadiz oil spill, amphipod recolonization took 15 years in the Bay of Morlaix (Dauvin, 1998; Gesteira and Dauvin, 2000). Considering the severity of the 1991 Gulf oil spill and the nature of the habitats in the Gulf, the requirement of more than 15 years for the complete recovery is not surprising. The sunken oil in the sediment in the sheltered bays is a continuing threat because of the chances of re-introduction to the water column by activities such as dredging. Nevertheless, since the 1991 Gulf oil spill, no incidence of intentional or accidental major spill has happened in this region and currently, oil pollution is not the most harmful ecological disturbance in this region (Sheppard, et al., 2010).

Recently, marine reclaimed areas for urbanization are considered to be a major threat (Al-Ghadban and Price, 2002; Bishop, 2002; Khan, et al., 2002; Jones, et al., 2007; Munawar, et al., 2002; Zainal, 2009; Loughland, et al., 2012). Many productive mangroves and other intertidal habitats of the western Arabian Gulf, which were important nursery grounds for fishes and shrimps, have been reclaimed for coastal infrastructure development (Loughland, et al., 2012). Generally, the human stress, if any, in the benthic ecosystem in the western Arabian Gulf is mainly experienced in the intertidal and the subtidal regions near



the lowest low tide level. These activities produce an important loss of ecosystem services, as demonstrated in the Kingdom of Bahrain (Zainal, et al., 2012).

Recent studies (KFUPM/RI, 2006b; KFUPM/RI, 2010b; Joydas, et al., 2011, 2012) indicate that in the Saudi waters of the Arabian Gulf, benthic fauna in the open waters maintain high diversities. Examples are diversity values (H') of 2.61 to 5.57 recorded from the northern part (KFUPM/RI, 2006a; Joydas, et al., 2012), H' 2.3 to 4.0 from the central part (KFUPM/RI, 2010b) and H' 2.23 to 4.95 from a large area, Khafji to Ras Tanura (KFUPM/RI, 2003) of the Saudi waters of the Arabian Gulf. In all the above studies, 70% to 90% of H'recorded was >3 and if the suggestions of Molvaer, et al. (1997), Vincent, et al. (2002), and Borja, et al. (2004) for the Ecological Quality (EcoQ) status (suggested by the Water Framework Directive (WFD) for European waters) based on H' are adopted, the EcoQ can be qualified as "high" (uncontaminated) and "good" (slightly contaminated) ("High" if H' > 4; "good" if H' 3 to 4; "moderate" if H' 2 to 3; "poor" if H' 1 to 2 and "bad" if H' < 1). Subsequently, compared to the diversity values reported from the Saudi coast, considerably lower values were reported from the other parts of the Arabian Gulf recently. For example, macrobenthic species diversity of 1.9 to 3.1 reported from Qatari nearshore waters (Al-Khayat, 2005), less than 1.5 from Kuwait Bay (Bu-Olayan and Thomas, 2005) and <2 from the Dubai creek (Saunders, et al., 2007). The goal of these studies are to understand the pollution effects on benthos, therefore, sampling was restricted within the polluted areas, which might have resulted in recording low species' number and diversity. On the other hand, a more recent study conducted in the Kuwait waters reported a high species diversity of 2.8 to 5.3 (Al-Yamani, et al., 2009). This shows that poor benthic fauna in various parts of the Arabian Gulf may be the result of localized anthropogenic effects, and therefore, a generalization is not possible. The major part of the Arabian Gulf still may have high diversity; however, in the near future, investigations on the benthic ecological status of the Arabian Gulf should be undertaken using more accurate assessment methods, such as those used for the WFD in Europe (Borja, et al., 2009). This will allow getting a better view of the current status of benthos, following the above ongoing human impacts.

Conclusions

The benthic ecosystem in the western Arabian Gulf experiences both natural and human stressors. The hyper saline and elevated temperature conditions cause the majority of the existing organisms to live in their upper tolerance levels. The oil-related activities and urbanization are the main human pressures on the benthic ecosystem. The fishing practices, such as bottom trawling, may also be one of the important human pressures, yet, not many studies have been conducted on this aspect in this region. Consequently, the presence of seagrass beds, coral reefs, sandy, muddy and rocky habitats provide heterogeneity within the benthic ecosystem. This helps in maintaining a high diversity and a general robustness in the benthic assemblages. Currently, oil pollution is not a major threat to the benthic ecosystem, although the effect of residual oil from the 1991 Gulf oil spill may be observed in certain areas of the sheltered back bays. Generally, the human stress, if any, in the benthic ecosystem in the western Arabian Gulf is mainly experienced in the intertidal and the subtidal regions near the lowest low tide level. For the coming years, studies on the valuation of ecosystem services provided by benthos, assessment of the benthic ecological status (in response to human pressures), and the influence of climate change on the benthic composition and shifts, should be undertaken.



References

- Abayachi, J.K., Darmoinan, S.A. and DouAbul, A.A.Z. 1988. The Shatt al-Arab River: A nutrient salt and organic matter source to the Arabian Gulf. *Hydrobiologia* 166: 217–224.
- Abbas, J. 2006. Economic halophytes of Bahrain, pp. 113–120, in Khan, M.A., Boer, B., Kust, G.A. and Barth, H–J. (eds.). Sabkha ecosystems. Vol. II: West and Central Asia. Springer.
- Abbas, J.A. 2002. Coastal vegetation of Bahrain Island. Arab Journal of Scientific Research 20: 87–91.
- Abbas, J.A. 2002. Plant communities bordering the Sabkhat of Bahrain Island, pp. 51–62, in Barth, H–J. and Boer, B. (eds.). Sabkha ecosystems. Kluwer Academic Publishers.
- Abbas, J.A. and Al-Saleh, F.S. 2002. Medicinal plants of Bahrain. University of Bahrain Publications, 290 p.
- Abdelly, C., Debez, A., Smaoui, A. and Grignon, C. 2010. Halophyte-Fodder species association may improve nutrient availability and biomass production of the sabkha ecosystem, in Öztürk, M., Böer, B., Barth, H.J., Clüsener-Godt, M., Khan, M. and Breckle, S.W. (eds.). Sabkha ecosystems. Tasks for vegetation science, Vol. 46. Springer, Dordrecht.
- Abdel-Moati, M. 2006. Coral reef conservation in Qatar Marine Conservation Forum. EWS WWF, Abu Dhabi, UAE.
- Abdelrahman, S.M. and Ahmad, F 1993. The residual currents at mooring positions in the inner sea of the ROPME Sea Area, pp. 165-188, in ROPME/IOC (UNESCO)/UNEP/NOAA/EPC (KUWAIT). Final report of the scientific workshop on the results of the R/V *Mt. Mitchell* Cruise in the ROPME Sea Area, Vol. 1, Annex II.
- Abdel-Razik, M.S. 1991. Population structure and ecological performance of the mangrove Avicennia marina (Forsk.) Vierh. on the Arabian Gulf coast of Qatar. *Journal of Arid Environments* 20: 331–338.
- Abdul Aziz, P.K., Al-Tisan, I., Al-Daili, M., Green, T. and Ba-Mardouf, K. 2003. Marine macrofouling: A review of control technology in the context of an *on-line* experiment in the turbine condenser water box of Al-Jubail Phase-1 power/MSF plants. *Desalination* 154: 277-290.
- Abdul Aziz, P.K., Al-Tisan, I., Al-Daili, M., Green, T.N., Abdul Ghani, I.D. and Javeed, M.A. 2000. Effects of environment on source water for desalination plants on the eastern coast of Saudi Arabia. *Desalination* 132: 29–40.
- Abdul Aziz, P.K., Al-Tisan, I.A., Daili, M.A., Green, T.N., Dalvi, A.G.I. and Javeed, M.A. 2003. Chlorophyll and plankton of the Gulf coastal waters of Saudi Arabia bordering a desalination plant. *Desalination* 154: 291–302.
- Abdulaziz, H.A. and Krupp, F. 1994. The Arabian Gulf environment and the consequences of the 1991 oil spill. The Status of coastal and marine habitats two years after the Gulf War oil spill. *Cour. Forsch. Inst. Senckenberg, Frankfurt* 166: 3-10.
- Abdulqader, E.A.A. 1999. The role of shallow waters in the life cycle of the Bahrain penaeid shrimps. *Estuarine. Coastal and Shelf Sciences* 49: 115-121.
- Abdulqader, E.A.A. 2001. Bahrain shrimp fishery and the marine

environment, in Tropical shrimp fisheries and their impact on living resources. FAO Fisheries Circular. No. 974. Rome, FAO, 378 p.

- Abdulqader, E.A.A. 2001. Gillnet selectivity experiments in Bahrain waters on the Spanish Mackerel, Scomberomorus commerson (Lacepede) fishery. *Arab Gulf Journal of Scientific Research* 19: 66–71.
- Abdulqader, E.A.A. 2002. The finfish bycatch of Bahrain shrimp trawl fisheries. *Arab Gulf Journal of Scientific Research* 20: 165–174.
- Abdulqader, E.A.A. 2006. National fisheries resources survey. An extension of MARGIS II. Bahrain Center for Studies and Research, 425 p.
- Abdulqader, E.A.A. 2010. Turtle captures in shrimp trawl nets in Bahrain. Journal of Aquatic Ecosystem Health and Management 133: 307–318.
- Abdulqader, E.A.A. and Miller, J. 2012. Marine turtle mortalities in Bahrain territorial waters. *Journal of Chelonian Conservation and Biology* 11:133-138.
- Abdulqader, E.A.A. and Naylor, E. 1995. Bionomics and migration patterns of the green tiger prawn, Penaeus semisulcatus De Haan, in Bahrain waters. *Fisheries Research* 21: 395–407.
- Abdulqader, E.A.A. 1999. The role of shallow waters in the life cycle of the Bahrain penaeid shrimps. *Estuarine, Coastal and Shelf Science* 49: 115–121.
- Abdulqader, E.A.A. and Miller, J. 2012. Marine turtle mortalities in Bahrain territorial waters. *Chelonian Conservation and Biology* 11: 133-138.
- Abideen, Z., Ansari, R. and Khan, M.A. 2011. Halophytes: Potential source of ligno-cellulosic biomass for ethanol production. *Biomass Bioenerg* 5: 1818–1822.
- Abideen, Z., Ansari, R., Gul, B. and Khan, M.A. 2012. The place of halophytes in Pakistan's biofuel industry. *Biofuels* 2:211-220.
- AboEl-Nil, M.M. 2001. Growth and establishment of mangrove (Avicennia marina) on the coastline of Kuwait. *Wetlands Ecology and* Management 9: 421–428.
- Abulfaith, H.A. 2002. Mangroves and their associated salt marshes in Qatar, pp. 25-35, in Javed, S. and de Souza, A.G. (eds.). Research and management options for mangrove and saltmarsh ecosystems. ERWDA, Abu Dhabi, UAE.
- Aburto, M.O., de los Angeles Carvajal, M., Barr, B., Barbier, E.B., Boesch, D.F., Boyd, J., Crowder, L.B., Cudney-Bueno, R., Essington, T. and Ezcurra, E. 2012. Ecosystem-based management for the oceans. Island Press.
- Abuzinada, A.H. and Krupp, F. (eds.). 1994. The status of coastal and marine habitats two years after the Gulf War oil spill. *Cour. Forsch. Inst. Senckenberg* 166: 80.
- Abuzinada, A.H., Barth, H., Krupp, F., Böer, B. and Al Abdessalaam, T.Z. (eds.). 2008. Protecting the Gulf's marine ecosystems from pollution. Birkhäuser, Basel, 285 p.
- Abuzinada, A.H. and Krupp, F. (eds.). 1994. The status of coastal and marine habitats two years after the Gulf oil spill. *Courier Forsch. Inst. Senckenberg* 166. Commission of the European Communities, Brussels. National Commission for Wildlife and Development, Riyadh, pp. 1-76.
- Ackerman, J.D. 2006. Seagrass reproduction of seagrasses: Pollination



in the marine context, pp. 89-109, in Larkum, A.W.D., Orth, R.J. and Duarte, C.M. (eds.). Seagrasses: Biology, ecology and their conservation. Springer, London.

- Ackerman, R.A. 1997. The nest environment and the embryonic development of sea turtles, pp. 83-106, in Lutz, P. and Musick, J. (eds.). The biology of sea turtles. CRC Press.
- Adams, D.J., Alewood, P.F., Craik, D.J., Drinkwater, R.D. and Lewis, R.J. 1999. Conotoxins and their potential pharmaceutical applications. *Drug Development Research* 46(3-4): 219-234.
- Adams, S.M. 2005. Assessing cause and effect of multiple stressors on marine systems. *Mar. Poll. Bull.* 51: 649-657.
- Agardy, T. 1999. Ecosystem-based management: A marine perspective, pp. 44–46, in Maltby, E., Holdgate, M., Acreman, M. and Weir, A. (eds.). Ecosystem management-questions for science and society. RHIER, University of London, Egham.
- Agardy, T. 2000. Information needs for marine protected areas: Scientific and societal. *Bulletin of Marine Science* 66(3): 875–888.
- Ahmad, F. and Sultan, S.A.R. 1991. Annual mean surface heat fluxes in the Arabian Gulf and the net heat transport through the Strait of Hormuz. Atmosphere Ocean 29(1): 54–61.
- AI-Mudaffar, N., Fawzi, N.O. and Al-Edanee, J. 1990. Hydrocarbons in the surface sediments and bivalves from Shatt Al-Arab and its rivers, Southern Iraq. Oil Chemical Pollut. 7: 17–28.
- Airoldia, L., Balata, D. and Beck, M. 2008. The Gray Zone: Relationships between habitat loss and marine diversity and their applications in conservation. *Journal of Experimental Marine Biology and Ecology* 366: 8–15.
- Akili, W. and Torrance, J.K. 1981. The development and geotechnical problems of sabkha, with preliminary experiments on the static penetration resistance of cemented sands. *Q.J. Eng. Geol. London* 14: 59–73.
- Aksakal, A. and Rehman, S. 1999. Global solar radiation in northeastern Saudi Arabia. *Renewable Energy* 17: 461–472.
- Al Rashidi, M., Shobrak, M., Al-Eissa, M.S. and Székely, T. 2012. Integrating spatial data and shorebird nesting location to predict the potential future impact of global warming on coastal habitats: A case study on Farasan Islands, Saudi Arabia. *Saudi Journal of Biological Sciences* 19(3): 311–315.
- Al Shaikh, N.Y. 2003. Excavations at Thaj, Dilmun. J. Bahrain Hist. Archaeol. Soc. 21: 56–65.
- Al Shaikh, N.Y. 2004. Almuntiqah alsharqiyah fi asur ma qibla altarikh. *Al Waha* 33: 6-21.
- Al Shehhi, M.R., Gherboudj, I. and Ghedira, H. 2014. An overview of historical harmful algae blooms outbreaks in the Arabian Seas. *Marine Pollution Bulletin* 86(1): 314–324.
- Al Suweidi, A., Wilson, K., Healy, T. and Vanneyre, L. 2012. First contemporary record of green turtle chelonia mydas nesting in the United Arab Emirates. *Marine Turtle Newsletter* 133: 16–17.
- Al-Abdulkader, K.A. 1991. Phytoplankton ecology of the western Arabian Gulf, M.S. Thesis, pp. 1-76, King Fahd University of Petroleum and Minerals, Dhahran, Saudi Arabia.
- Al-Abdulkader, K.A. and El-Sayed, S.Z. 1992. Phytoplankton ecology of the Western Arabian Gulf (Persian Gulf), in Falkowski, P.G., Woodhead, A.D. and Vivirito, K. (eds.). Primary productivity and biogeochemical cycles in the sea. Environmental Science Research, Vol. 43. Springer, Boston, MA, USA.
- Al-Abdulkader, K. and Loughland, R.A. 2011. Conservation of marine and coastal habitats, p. 455, in Loughland, R.A. and Al-Abdulkader, K. (eds.). Marine Atlas of the Western Arabian Gulf. Saudi Aramco, Dhahran, Saudi Arabia.
- Al-Abdulkader, K.A. and El-Sayed, S.Z. 1992. Phytoplankton ecology of the Western Arabian Gulf (Persian Gulf), pp. 505-506, in Primary productivity and biogeochemical cycles in the sea. Springer, U.S.
- Al-Abdulkader, K.A., Loughland, R.A. and Wyllie, A. 2011. Conservation of natural coastal marine resources, pp. 340-359, in Abdulkader,

K.A. and Loughland, R.A. (eds.). Marine Atlas of the Saudi Arabian Waters of the Arabian Gulf. Saudi Aramco, Dhahran, Saudi Arabia.

- Al-Abdulrazzak, D. and Pauly, D. 2014. Managing fisheries from space: Google Earth improves estimates of distant fish catches. *ICES Journal* of Marine Science 71(3): 450–454.
- Al-Abdulrazzak, D., Moniri, N.R., Moniri, N.R., Zeller, D., Zylich, K., Belhabib, D., Pauly, D. and Tesfamichael, D. 2013. From dhows to trawlers: A recent history of fisheries in the Gulf countries, 1950 to 2010. Report for the Fisheries Center at the University of British Columbia, Vancouver, Canada, p. 69.
- Al-Abdulrazzaq, S., Khalaf, F., Al-Bakri, D., Shublaq, W., Al-Sheikh, Z., Kittaneh, W., Al-Ghadban, A. and Al-Saleh, S. 1982. Marine sedimentology and benthic ecology of Kuwait marine environment. Kuwait Institute of Scientific Research, Kuwait, Vols. I-II.
- Al-Aidaroos, A.M. 1993. Planktonic decapoda from the western coast of the Gulf. *Mar. Pollut. Bull.* 27: 245–249.
- Alam, I.A.H., Al-Arfaj, A.A. and Sadiq, M. 1998. Metal concentrations in sediment samples collected during Umitaka-Maru Cruises in 1993-1994, pp. 149-159, in Otsuki, A., Abdulraheem, M.Y. and Reynolds, R.M. (eds.). Offshore environment of the ROPME Sea Area after the war-related oil spill. Terra Scientific Publishing Co. TERRAPUB, Tokyo, Japan.
- Alam, I.H. 1993. The 1991 Gulf War oil spill Lessons from the past and a warning for the future. *Mar. Poll. Bull.* 27: 358-360.
- Al-Amoudi, O.S.B., Abduljauwad, S.N., Rasheeduzzafar and Maslehuddin, M. 1992. Effect of chloride and sulfate contamination in soils on corrosion of steel and concrete. *Transportation Research Record* (1345): 67–73.
- Al-Amoudi, O.S.B. 1994. Chemical stabilization of sabkha at high moisture contents. *Engineering Geology* 36(3-4): 279-291.
- Al-Arfaj, A.A. and Alam, I.A. 1993. Chemical characterization of sediments from the Gulf area after the 1991 Oil Spill. *Marine Pollution Bulletin* 27: 97-101.
- Alawadhi, A.A. 1997. Pretreatment plant design Key to a successful reverse osmosis desalination plant. *Desalination* 110(1-2): 1-10.
- Al-Bakri, D. and Kittaneh, W. 1998. Physico-chemical characteristics and pollution indicators in the intertidal environment of Kuwait. *Environmental Management* 22: 415–424.
- Al-Bakri, D., Behbehani, M. and Khuraibet, A. 1997a. Quantitative assessment of the intertidal environment of Kuwait I: Integrated environment classification. *Environmental Management* 51: 321–332.
- Al-Bakri, D., Behbehani, M. and Khuraibet, A. 1997b. Quantitative assessment of the intertidal environment of Kuwait II: Controlling factors. *Environmental Management* 51: 333-341.
- Al-Bakri, D., Khuraibet, A. and Behbehani, M. 1997. Quantitative assessment of the intertidal environment of Kuwait I: Integrated environmental classification. *Journal of Environmental Management* 51: 321–332.
- Alder, J., Zeller, D., Pitcher, T. and Sumaila, R. 2002. A method for evaluating marine protected area management. *Coastal Management* 30: 121-131.
- Aleem, A.A. 1979. A contribution to the study of seagrasses along the Red Sea coast of Saudi Arabia. *Aquatic Botany* 7:71–78.
- Al-Eisawi, D.M. 2002. Status and threats to mangrove and salt marsh ecosystems in Bahrain, pp. 16-24, in Javed, S. and de Souza, A.G. (eds.). Research and management options for mangrove and saltmarsh ecosystems. ERWDA, Abu Dhabi, UAE.
- Alfreydah, K.A. and Alhusayn, W.A. 1998. Al Uqair. Port of Hajer and South of Najd. Al Janadriya, Dammam.
- Al-Furaih, A.A.F. 1984. Maastrichtian ostracodes from Wadi al-Atj, Saudi Arabia. *Arab Gulf Journal of Scientific Research* 2: 495–503.
- Al-Ghadban, A.N, Jacob, P.G. and Abdali, F. 1994. Total organic carbon in the sediments of the Arabian Gulf and need for biological productivity investigations. *Marine Pollution Bulletin* 28: 356–362.
- Al-Ghadban, A.N., Al-Dousari, A.M., Al-Kadi, A., Behbehani, M. and



Caceres, P. 1998. Mineralogy, genesis and sources of surficial sediments in ROPME Sea Area, pp. 65–88, in Otsuki, A., Abdulraheem, M.Y. and Reynolds, R.M. (eds.). Offshore environment of the ROPME Sea Area after the war-related oil spill — Results of the 1993–94 Umitaka-Maru Cruises. Terra Sci. Publ. Co., Tokyo, Japan.

- Al-Ghadban, A.N., Al-Yamani, F., Al-Samma, A., Al-Hassam, R., Behbehani, M., Al-Hassan, J., Al-Rushaid, R., Al-Shemmari, H., Al-Matrouk, K., Al-Khabaz, A. and Bahloul, M. 2007. Environmental stress of Kuwait's coastal area due to the 1991 oil slick. *International Journal of Oceans and Oceanography* 2(1): 25–50.
- Al-Ghadban, A.N. and Price, A.R.G. 2002. Dredging and infilling, pp. 207–218, in Khan, N.Y., Munwar, M. and Price, A.R.G. (eds.). The Gulf ecosystem, health and sustainability. Backhuys, Leiden, the Netherlands.
- Al-Ghadban, A.N., Karam, H. and Al-Wayel, H. 1993. Textural characteristics of ROPME Sea Area bottom sediments, pp. 95-115, in ROPME/IOC (UNESCO)/ UNEP/NOAA/EPC (KUWAIT). Final report of the scientific workshop on the results of the R/V *Mt. Mitchell* Cruise in the ROPME Sea Area, Vol. 1, Annex II.
- Al-Ghadban, A.N., Massoud, M.S. and Abdali, F. 1996. Bottom sediments of the Arabian Gulf. 1. Sedimentological characteristics. J. Univ. Kuwait, Sci. 23(1):71–88.
- Al-Habshi, A., Youssef, T., Aizpuru, M. and Blasco, F. 2007. New mangrove ecosystem data along the UAE coast using remote sensing. *Aquatic Ecosystem Health & Management* 10: 309–319.
- Al-Haimi, Y. 2007. Sustainable development and business management — QAFCO's experience. 20th AFA International Annual Technical Conference, Tunisia.
- Al-Hajari, M. and Al-Saif, Z. 1989. Preliminary report on Al-Defi excavations. Atlal 12: 29–37.
- Al-Harmi, L. 1988. Sources of oil pollution in Kuwait and their inputs in the marine environment. Final Report-EES-125. Kuwait Institute of Scientific Research, Kuwait.
- Al-Hasan, R.H. and Jones, W.E. 1989. Marine algal flora and seagrasses of the coast of Kuwait. *Journal of the University of Kuwait (Science)* 16: 289-340.
- Al-Hasash, A.M. 2006. Brief report on the excavations at Thaj. *Atlal* 19: 15-19.
- Al-Hashash, A., Saif, Z.A., Hwyje, S.A., Hamady, M.A., Turky, S.A., Habram, A., Harby, M.A., Rashidy, F.A. and Shaikh, N.A. 2005. Report on the excavation of Thaj (1421 A.H./2001 A.D.). *Atlal* 18: 19–21.
- Al-Hashash, A.M., Al-Saif, Z.A., Al-Sanna, S.H. and Al-Abduljabbar, N. 2002. The archaeological works at the site of Thaj 1420 A.H./1999 A.D. *Atlal* 17: 17–21.
- Al-Hashash, A.M., Al-Zayer, W., Al-Saif, Z.A., Al-Hajri, M., Al-Sanna, S. and Al-Shaikh, N. 2001. Report on the archaeological excavations at Thaj Tel al Zayer. *Atlal* 16: 23–26.
- Al-Hashimi, A.H. and Salman, H.H. 1985. Trace metals in the sediments of the northwestern coast of the Arabian Gulf. *Mar. Poll. Bull.* 16: 118-120.
- Al-Hassan, J.M., Afzal, M., Rao, C.V.N. and Fayad, S. 2000. Petroleum hydrocarbon pollution in sharks in the Arabian Gulf. *Bulletin of Environmental Contamination and Toxicology* 65: 391–398.
- Ali A., Alfarhan, A., Robinson, E. and Altesan, W. 2009. Soil quality of die off and die back mangrove grown at Al-Jubail area (Saudi Arabia) in the Arabian Gulf. *American Journal of Applied Sciences* 6: 498–506.
- Ali, A.H. 2013. First record of six shark species in the territorial marine waters of Iraq with a review of cartilaginous fishes of Iraq. *Mesopotamian Journal of Marine Science* 28: 1-16.
- Al-Jaloud, A.A. and Hussain, G. 2006. Sabkha ecosystem and halophyte plant communities in Saudi Arabia, pp. 1–7, in Khan, M.A., Boer, B., Kust, G.A. and Barth, H-J. (eds.). Sabkha ecosystems.Vol. II: West and Central Asia.

- Al-Kaisi, K.A. 1976. On the phytoplankton of the Arabian Gulf. 2nd Joint Oceanography Assembly, September 13–24, Edinburgh, U.K.
- AL-Kalali, N. and Subasing, W. 2008. Coastal and marine development principles and major issues in the Gulf. Proceedings of the PIANC-COPEDEC VII conference, February 24–28, 2008, Dubai, Paper No. Keynote 02.
- Al-Kandari, M., Al-Yamani, F. and Al-Rifaie, K. 2009. Marine phytoplankton atlas of Kuwait's waters. Kuwait Institute for Scientific Research. Safat, Kuwait.
- Al-Khabbaz, M. and Fahmi, A.M. 1998. Distribution of copepoda in the ROPME Sea Area 1994, pp. 303-318, in Otsuki, A., Abdulraheem, M.Y. and Reynolds, R.M. (eds.). Offshore environment of the ROPME Sea Area after the war-related oil spill — Results of the 1993-94 Umitaka-Maru Cruises. Terra Scientific Publishing Company, Tokyo, Japan.
- Al-Khayat, J.A. 2005. Some macrobenthic invertebrates in the Qatari waters, Arabian Gulf. *Qatar University Science Journal* 25: 126-136.
- Al-Khayat, J.A. 2008. Molluscs of the State of Qatar. *Qatar Biodiversity Newsletter* 2(1): 5.
- Al-Khayat, J.A. and Al-Ansi, M.A. 2008. Ecological features of oyster beds distribution in Qatari waters, Arabian Gulf. Asian Journal of Scientific Research 1(6): 544–561.
- Al-Khayat, J.A. and Al-Maslamani, I.A. 2001. Fouling in the pearl oyster beds of the Qatari waters, Arabian Gulf. *Egypt Journal of Aquatic Biology and Fisheries* 5(4): 145–163.
- Al-Kindi, A.Y.A., Brown, J.A. and Waring, C.P. 2000. Endocrine, physiological and histopathological responses of fish and their larvae to stress with emphasis on exposure to crude oil and various petroleum hydrocarbons. *Sultan Qaboos Journ. Sci. Res. Scie. & Technol.* (Special rev. ed.): 1–30.
- Alkolibi, F.M. 2002. Possible effects of global warming on agriculture and water resources in Saudi Arabia: Impacts and responses. *Climatic Change* 54(1-2): 225–245.
- Allard, M.W., Miamoto, M.M., Bjorndal, K.A., Bolten, A.B. and Bowen, B.W. 1994. Support for natal homing in green turtles from mitochondrial DNA sequences. *Copeia* 1994(1): 34–41.
- Allen, E.A., Fell, P.E., Peck, M.A., Gieg, J.A., Guthke, C.R. and Newkirk, M.D. 1994. Gut contents of common mummichogs, Fundulus heteroclitus L., in A restored impounded marsh and in natural reference marshes. *Estuaries* 17(2): 462–471.
- Allen, J.R.L. and Pye, K. (eds.). 1992. Coastal salt marshes: Their nature and importance. Salt marshes, morphodynamics, conservation and engineering significance, pp. 1-18. Cambridge University Press, Cambridge, U.K.
- Aller, R.C., Aller, J.Y. and Kemp, P.F. 2001. Effects of particle and solute transport on rates and extent of remineralization in bioturbated sediments, pp. 315–333, in Aller, J.Y., Woodin, S.A. and Aller, R.C. (eds.). Organism-sediment interactions. Belle W. Baruch Library in Marine Science: 21. University of South Carolina Press.
- Allgeier, J.E., Yeager, L.A. and Layman, C.A. 2013. Consumers regulate nutrient limitation regimes and primary production in seagrass ecosystems. *Ecology* 94: 521–529.
- Allison G.W., Lubchenco, J. and Carr, M.H. 1998. Marine reserves are necessary but not sufficient for marine conservation. Ecological Application. *Ecosystem Management for Sustainable Marine Fisheries* 8(1) Supplement: S79-S92.
- Al-Lihaibi, S.S. and Al-Omaran, L. 1996. Petroleum hydrocarbons in offshore sediments from the Gulf. *Marine Pollution Bulletin* 32:65-69.
- Al-Lihaibi, S.S. and Ghazi, S.J. 1997. Hydrocarbon distributions in sediments of the open area of the Arabian Gulf following the 1991 GulfWar oil spill. *Marine Pollution Bulletin* 34(11): 941-948.
- Allsopp, M., Walters, A., Santillo, D. and Johnston, P. 2006. Plastic debris in the world's oceans. Greenpeace. http://www.unep.org/regionalseas/ marinelitter/ publications/ docs/plastic_ ocean_report.pdf.
- Al-Mahmood, A.M. 1993. Distribution of heavy metals in sediment of



Abu Ali and Tanajib area of Saudi Arabia coastline during March 1992, pp. 74-84, in ROPME/IOC (UNESCO)/UN, EP/NOAA/ EPC(KUWAIT), Final report of the scientific workshop on the results of the R/V *Mt. Mitchell* Cruise in the ROPME Sea Area,Vol. 2, Annex IV.

- Al-Mansour, A.H. 2001. Desalination industry development in the last two decades and its effect on production cost. Proceedings of the IDA World Conference. Manama, Bahrain.
- Al-Maslamani, I., LeVay, L., Kennedy, H. and Jones, D.A. 2007. Feeding ecology of the grooved tiger shrimp Penaeus semisulcatus De Haan Decapada: Penaeidae in inshore waters of Qatar. *Arabian Gulf. Marine Biology* 150: 627-637.
- Almazroui, M. 2011. Calibration of TRMM rainfall climatology over Saudi Arabia during 1998-2009. Atmospheric Research 99: 400-414.
- Almazroui, M., Islam, M.N., Jones, P.D., Athar, H. and Ashfaqur, R.M. 2012. Recent climate change in the Arabian Peninsula: Seasonal rainfall and temperature climatology of Saudi Arabia for 1979–2009. *Atmospheric Research* 111: 29–45.
- Al-Merghani, M., Miller, J.D., Al-Mansi, A., Khushaim, O. and Pilcher, N.J. 1996. The marine turtles of the Arabian Gulf. NCWCD Studies 1991-1994, pp. 351-359, in Krupp, F., Abuzinada, A.H. and Nader, I.A. (eds.). A marine wildlife sanctuary for the Arabian Gulf. Environmental research and conservation following the 1991 Gulf War oil spill. NCWCD, Riyadh and Senckenberg Research Institute, Frankfurt aM, Germany.
- Al-Merghani, M., Miller, J.D., Pilcher, N. and Al-Mansi, A. 2000. The green and hawksbill marine turtles in the Kingdom of Saudi Arabia: Synopsis of nesting studies 1989–1997. *Fauna of Arabia* 18: 369–384.
- Al-Mohanna, S.Y. and George, P. 2009. The biology of sea turtles and their environment in Kuwait. Phase II: Nesting population and phylogeny, final report for project 1999-1207-02. Kuwait Foundation for the Advancement of Sciences, Kuwait.
- Al-Mohanna, S.Y. and Meakins, R.H. 2000a. First record of the Leatherback Turtle, Dermochelys coriacea, from Kuwait. *Zoology in* the Middle East 21: 27–29.
- Al-Mohanna, S.Y. and Meakins, R.H. 2000b. Recent records of marine turtles Chelonia mydas, Caretta caretta, and Eretmochelys imbricata in Kuwait. *Zoology in the Middle East* 20: 33–36.
- Al-Mohanna, S.Y., George, P. and Subrahmanyam, M.N.V. 2007. Benthic microalgae on a sheltered intertidal mud flat in Kuwait Bay of the Northern Arabian Gulf. *Journal of Marine Biological Association of India* 49: 27–34.
- AI-Mudaffar, N., Fawzi, N.O. and Al-Edanee, J. 1990. Hydrocarbons in the surface sediments and bivalves from Shatt Al-Arab and its rivers, Southern Iraq. Oil Chemical Pollut. 7: 17–28.
- Al-Mughanam, A. 1993. Sassanid dirhams from the island of Tarut, pp. 409-422, in Al-Khalifa, A.K. and Rice, M. (eds.). Bahrain through the ages: The history. Kegan Paul, London.
- Al-Mughanam, A. 2000. A preliminary report on the excavation of aluqair, north-west of Abu Zahmul in Al-Hasa Region. *Atlal* 15: 45-86.
- Al-Muzaini, S., Beg, M.U., Al-Mutari, M. and Al-Mullalhah, A. 1995. Seawater quality at industrial effluents discharge zone. *Water Science and Technology* 32: 21-26.
- Al-Naser, R.K., Al-Abbasi, M.W. and Elewi, A.H. 2010. Some recent gastropoda from Khor Al-Zubair, northwest of Arabian Gulf. *Iraqi Journal of Earth Sciences* 10(1): 19–30.
- Al-Nomazi, M.A. 2009. A study on marine biofouling in the intake and discharge zones of the Jubail desalination and power plants. M.S. Thesis, King Fahd University of Petroleum and Minerals, 78 p.
- Al-Osairi, Y., Imberger, J. and Falconer, R. 2011. Mixing and flushing in the Persian Gulf (Arabian Gulf). J. Geophys. Res. 116: C03029.
- Al-Rukaibi, D. 2010. Water resources of GCC countries. www.ce.utexas. edu/prof/mckinney/ce397/Topics /Gulf/ Gcc_2010.pdf.
- Al-Rumaidh, M.J. 2002. The biology, population dynamics and fishery

management of the blue swimming crab, Portunus pelagicus (Linnaeus, 1758), in Bahraini waters: (Crustacea: Decapoda; Brachyura; Portunidae). Ph.D. Thesis, University of Wales, Bangor, U.K., 546 p.

- Al-Saffar, A. and Al-Tamimi, H. 2006. Conservation of coral reefs in Kuwait, Marine Conservation Forum. EWS-WWF, Abu Dhabi, UAE.
- Alsaffar, A.H. and Lone, K.P. 2000. Reproductive cycles of Diadema sotesum and Echinometra mathei (Echinoidea: Echinodermata) from Kuwait (Northern Arabian Gulf). *Bulletin of Marine Science* 67(2): 845-856.
- Al-Saleh, E., Drobiova, H. and Obuekwea, C. 2009. Predominant culturable crude oil degrading bacteria in the coast of Kuwait. *Int. Biodet. Biodeg.* 63: 400-406.
- Al-Sayed, H. and Zainal, K. 2005. The occurrence of Anostracans-Fairy shrimp Branchipus schaefferi in vernal pools of Bahrain. *Journal of Arid Environments* 61: 447–460.
- Al-Sayed, H., Al-Rumaidh, M. and Nayar, N. 1997. Spat settlement and growth of yearling of the pearl oyster Pinctada radiata in Bahrain water. *Arabian Gulf Journal of Scientific Research* 15(2): 467-480.
- Al-Sayed, H., Naser, H. and Al-Wedaei, K. 2008. Observations on macrobenthic invertebrates and wader bird assemblages in a protected marine mudflat in Bahrain. *Aquatic Ecosystem Health & Management* 11(4): 450–456.
- Al-Shaibani, A. 2013. Economic potential of brines of Sabkha Jayb Uwayyid, Eastern Saudi Arabia. *Arabian Journal of Geoscience* 6: 2607– 2618.
- Al-Suwaidi, A. 1994. Finance of international trade in the gulf. Cornwall: Hartnolls Ltd.
- Al-Suwailem, A.M. 2001. Mangroves marine habitats, pp. 31-95, in Mangrove rehabilitation in the Arabian Gulf, 5th Technical Report submitted to the Islamic Development Bank.
- Al-Tammemi, A.Y. 1972. Carbonate bottom sediments of the Arabian Gulf in relation to environment parameters. Unpublished M.S. Thesis, Pennsylvania State Univ.
- Al-Thukair, A.A. and Al-Hinai, K. 1993. Preliminary damage assessment of algal mats sites located in the western Gulf following the 1991 oil spill. *Marine Pollution Bulletin* 27: 229–238.
- Al-Thukair, A.A., Khan, M.A. and Al-Hinai, K.G. 1995. Monitoring of coastline and habitat changes of Tarut Bay, Saudi Arabia using satellite images, in Proceedings of ASCE-SAS Second Regional Conference and Exhibition, "Save Environment," November 16-18, 1995, Beirut, Lebanon.
- Al-Tisan, I.A. and Saeed, M.O. 2014. Effect of discharges from desalination plants on coastal environments in Saudi Arabia. 5th Joint KFUPM– JCCP Environment Symposium, King Fahd University of Petroleum and Minerals, Dhahran, Saudi Arabia, March 3-5, 2014.
- Al-Yahya, H., El-Gendy, A.H., Al-Farraj, S. and El-Hedeny, M. 2011. Evaluation of heavy metal pollution in the Arabian Gulf using the clam Meretrix meretrix Linnaeus, 1758. *Water Air & Soil Pollution* 214: 499-507.
- Al-Yamani, F.Y. and Prusova, I. 2003. Common copepods of the Northwestern RSA: Identification guide. Kuwait Institute of Scientific Research, Technical Report. 190 p.
- Al-Yamani, F. 2008. Importance of the freshwater influx from the Shatt Al-Arab River on the Gulf marine environment, pp. 207-222, in Abuzinada, A.H., Barth, H.J., Krupp, F., Böer, B. and Al Abdessalaam, T.Z. (eds.). Protecting the Gulf's marine ecosystem from pollution. Basel, Birkhäuser.
- Al-Yamani, F., Boltachova, N., Revkov, N., Makarov, M., Grintsov, V., Kolesnikova, E. and Murina, G.V. 2009. Winter species composition, diversity and abundance of macrozoobenthos in Kuwait's waters, Arabian Gulf, in Neubert, E., Amr, Z., Taiti, S. and Gümüs, B. (eds.). Animal biodiversity in the Middle East. Proceedings of the 1st Middle



Eastern Biodiversity Congress, Aqaba, Jordan, October 20-23, 2008. ZooKeys 31: 17-38.

- Al-Yamani, F., Polikarpov, I., Skryabin, V., Bishop, J., Al-Rifaie, K., Al-Mansouri, H., Al-Enezi, M., Lennox, A., Al-Kandari, M., Behbehani, M., Al-Ghunaim, A. and Ismail, W. 2008. Assessment of the effects of the Shatt Al-Arab's altered discharge regimes on the ecology of the northern Arabian Gulf — Phase II. KISR Final Report 9061.
- Al-Yamani, F.Y., Ismail, W.A. and Fahmi, A.M. 1995. Copepods from Kuwaiti coastal waters of the RSA. Kuwait Institute of Scientific Research, Technical Report, 235 p.
- Al-Yamani, F.Y., Rifaie, K., Al-Mutairi, H. and Ismail, W. 1998. Post-spill spatial distribution of zooplankton in the ROPME Sea Area, pp. 193-202, in Otsuki, A., Abdulraheem, M.Y. and Reynolds, R.M. (eds.). Offshore environment of the ROPME Sea Area after the warrelated oil spill — Results of the 1993-94 Umitaka-Maru Cruises. Terra Scientific Publishing Company, Tokyo, Japan.
- Al-Yamani, F.Y., Rifaie, K. and Ismail, W. 1993. Post-spill zooplankton distribution in the NW RSA. *Mar. Pollut. Bull.* 27: 239-243.
- Al-Yamani, F.Y., Skryabin, V., Boltachova, N., Revkov, N., Makarov, M., Grintsov, V. and Kolesnikova, E. 2012. Illustrated atlas on the zoobenthos of Kuwait. Kuwait Institute for Scientific Research, Kuwait.
- Al-Yamani, F.Y., Skryabin, V., Khvorov, S. and Prusova, I. 2011. Marine zooplankton practical guide for the northwestern Arabian Gulf, Vol. 1. Kuwait Institute for Scientific Research, Kuwait, 196 p.
- Al-Zahrani, K.H. 2010. Water demand management in the Kingdom of Saudi Arabia. *The International Journal of Arts & Sciences* 2(3): 68–76.
- Al-Zaidan, A.S.Y., Jones, D.A., Al-Mohanna, S.Y. and Meakins, R. 2003. Endemic macrofauna of the Sulaibikhat Bay salt marsh and mud flat habitats, Kuwait: Status and need for conservation. *Journal of Arid Environments* 54: 115–124.
- Al-Zaidan, A.S.Y., Kenned, H., Jones, D.A. and Al-Mohanna, S. 2006. Role of microbial mats in Sulaibikhat Bay (Kuwait) mudflat food webs: Evidence from δ13C analysis. *Marine Ecology Progress Series* 308: 27– 36.
- Al-Zayani, A. 2003. The selection of marine protected areas: A model for the Kingdom of Bahrain. Ph.D. Thesis. Center for Environmental Sciences, University of Southampton, U.K.
- Ambrose, W.G. 1993. Effects of predation and disturbance by ophiuroids on soft-bottom community structure in Oslofjord: Results of a mesocosm study. *Marine Ecology Progress Series* 97(3): 225-236.
- Anchor Environmental. 2003. Literature review of effects of re-suspended sediments due to dredging operations. Prepared for Los Angeles Contaminated Sediments Task Force Los Angeles, by Anchor Environmental, California, 84 p.
- Anderson, P.K. 1986. Dugongs of Shark Bay, Australia: Seasonal migration, water temperature and forage. *National Geographic Research* 2(4): 473– 490.
- Anderson, R.C. and Simpfendorfer, C.A. 2005. Regional overview: Indian Ocean, in Fowler S.L., Cavanagh, R.D., Camhi, M., Burgess, G.H., Cailliet, G.M., Fordham, S.V., Simpfendorfer, C.A. and Musick, J.A. (eds.). Sharks, rays and chimaeras: The status of the chondrichthyan fishes. Status survey. IUCN SSC Shark Specialist Group, Cambridge.
- Anon. 1992. An assessment of biotopes and coastal zone management requirements for the Arabian Gulf. MEPA Technical Report, Saudi Arabia, No. 5.
- Anvar Batcha, S.M. 1997. Studies on the intertidal and benthic macrofauna of Dammam Corniche and Half Moon Bay beaches of the Arabian Gulf. *Journal of Marine Biology Association, India* 39(1 & 2): 40–43.
- Apel, M. 1994a. Effects of the 1991 oil spill on the crab fauna (Crustacea: Decapoda: Brachyura) of intertidal mud flats in the western Arabian Gulf. *Courier Forschungsinstitut Senckenberg* 166: 40–46.
- Apel, M. 1994b. Biology, ecology and taxonomy of Brachyuran and Paguridean Crustacea, pp. 406-437, in Feltkamp, E. and Krupp, F. (eds.). Establishment of a marina habitat and wildlife sanctuary

for the Gulf region. Final report of phase II. Jubail, Frankfurt aM, Germany.

- Apel, M. 1996. Ecological observations on crab communities (Crustacea: Decapoda: Brachyura) on intertidal mud flats in the Western Arabian Gulf and the effect of the 1991 oil spill, pp. 327–338, in Krupp, F., Abuzinada, H.A. and Nader, I.A. (eds.). A marine sanctuary for the Arabian Gulf. Senckenbergische Nat.forschende Gesellschaft, Frankfurt, Germany.
- Apel, M. and Turkay, M. 1999. Taxonomic composition, distribution and zoogeographic of the Grapsid and Ocypodid crab fauna of intertidal soft bottoms in the Arabian Gulf. *Estuarine, Coastal and Shelf Science* 49 (Supplement A): 131-142.
- Aragones, L. 1996. Dugongs and green turtles: Grazers in the tropical seagrass ecosystem. Ph.D. Thesis. James Cook University of North Queensland, Townsville, Australia.
- Aragones, L. 2000. A review of the role of the green turtle in tropical seagrass ecosystems, pp. 69-85, in Pilcher, N. and Ismail, G. (eds.). Sea turtles of the Indo-Pacific, research management and conservation. University of Malaysia, Sarawak, ASEAN Academic Press, London.
- Aragones, L.V., Lawler, I.R., Foley, W.J. and Marsh, H. 2006. Dugong grazing and turtle cropping: grazing optimization in tropical seagrass systems? *Oecologia* 149: 635–647.
- Arakawa, H., Hirawake, T. and Morinaga, T. 1998. Distribution of turbidity in the ROPME Sea Area, pp. 49-63, in Otsuki, A., Abdulraheem M.Y. and Reynolds, R.M. (eds.). Offshore environment of the ROPME Sea Area after the war-related oil spill — Results of the 1993-94 Umitaka-Maru Cruises. Terra Sci., Tokyo, Japan.
- Arkema, K.K., Abramson, S.C. and Dewsbury, B.M. 2006. Marine ecosystem-based management: From characterization to implementation. *Frontiers in Ecology and the Environment* 4: 525–532.
- Arnold, E.N. 1986. A key and annotated checklist to the lizards and amphisbaenas of Arabia. *Fauna of Saudi Arabia* 8: 385-435.
- Arnold, E.N. 1987. Zoogeography of the reptiles and amphibians of Arabia, pp. 245–256, in Krupp, F, Schneider, W. and Kinzelbach, R. (eds.). Proceedings of the symposium on the fauna and zoogeography of the Middle East, Mainz 1985. BeihefrezumTübinger Atlas des Vorderen Orients (A) 28.
- Arrian. 1884. The Anabasis of Alexander or the history of the wars and conquests of Alexander the Great. Hodder and Stoughton, London.
- Aspinall, S.J. 1996. Status and conservation of the breeding birds of the United Arab Emirates. Hobby, Dubai.
- Aspinall, S.J. 2002. Birds in sabkha environments, pp. 311-314, in Barth, H-J. and Boer, B. (eds.). Sabkha ecosystems. Kluwer Academic Publishers.
- Austen, M.C., Lambshead, PJ.D., Hutchings, P.A., Boucher, G., Snelgrove, P.V.R., Heip, C., King, G., Koike, I. and Smith, C. 2002. Biodiversity links above and below the sediment-water interface that may influence community stability. *Biodiversity and Conservation* 11: 113-136.
- Averett, D.E., Hayes, D.F. and Schroeder, P.R. 1999. Estimating contaminant losses during dredging. Proc. of World Dredging Association, 19th Technical Conference.
- Azam, M., Elshorbagy, W., Tetsuya, I., Tomohiko, T. and Koichi, T. 2006. 3D application to study the residual flow in the Arabian Gulf. ASCE/J. *Water Way Port Coastal Ocean Eng.* 132(5): 388–400.
- Azis, P.K.A., Al-Tisan, I.A., Daili, M.A., Green, T.N., Dalvi, A.G.I. and Javeed, M.A. 2003. Chlorophyll and plankton of the Gulf coastal waters of Saudi Arabia bordering a desalination plant. *Desalination* 154: 291–302.
- Badawi, H.K. 1975. On maturation and spawning in some penaeid prawn of the Arabian Gulf. *Marine Biology* 32: 1-6.
- Bailey, G. 2007. In the land of the Ichthyophagi: Modelling fish exploitation in the Arabian Gulf and Gulf of Oman from the 5th millennium BC to the late Islamic period by Mark Beech. Review. *Bull. Soc. Arab. Stud.* 12: 48–49.



- Bak, R.P.M. 1990. Patterns of echinoid bioerosion in two Pacific coral reef lagoons. *Mar. Ecol. Prog. Ser.* 66: 267–272.
- Bak, R.P.M. 1994. Sea urchin bioerosion on coral reefs: Place in the carbonate budget and relevant variables. *Coral Reefs* 13(2): 99–103.
- Baker, A.C. 2003. Flexibility and specificity in coral-algal symbiosis: Diversity, ecology, and biogeography of symbiodinium. *Annual Review of Ecology, Evolution, and Systematics* 34: 661–689.
- Baker, A.C., Glynn, P.W. and Riegl, B. 2008. Climate change and coral reef bleaching: An ecological assessment of long-term impacts, recovery trends and future outlook. *Estuarine, Coastal and Shelf Science* 80(4): 435-471.
- Baker, A.C., Starger, C.J., McClanahan, T.R. and Glynn, P.W. 2004. Coral reefs: Corals' adaptive response to climate change. *Nature* 430: 741.
- Baker, M. and Hosny, C.F.H. 2005. Zooplankton diversity and abundance in Half Moon Bay, Saudi coastal waters. RSA. Sci. J. King Faisal Univ. (Basic Appl. Sci.) 26: 1–30.
- Baldwin, R. 2005. Marine Mammals, pp. 335–343, in Hellyer, P. and Aspinall, S. (eds.). The Emirates. A natural history. London.
- Baldwin, R. and Gardner, D. 2005. Marine reptiles, pp. 243–251, in Hellyer, P. and Aspinall, S. (eds.). The Emirates. A natural history. London.
- Baldwin, R.M., Collins, M., Van Waerebeek, K. and Minton, G. 2004. The Indo-Pacific humpback dolphin of the Arabian region: A status review. *Aquatic Mammals* 30(1): 111-124.
- Baldwin, R.M., Gallagher, M. and Waerebeek, K. 1999. A review of cetaceans from waters off the Arabian Peninsula, pp. 161-189, in Fisher, M., Ghazanfar, S.A. and Spalton, A. (eds.). The natural history of Oman, A Festchrift for Michael Gallagher. Leiden.
- Balletto, E., Cherchi, M.A. and Gasperetti, J. 1985. Amphibians of the Arabian Peninsula. *Fauna of Saudi Arabia* 7: 318-392.
- Ballorain, K., Ciccione, S., Bourjea, J., Grizel, H., Enstipp, M. and Georges, J.Y. 2010. Habitat use of a multispecific seagrass meadow by green turtles Chelonia mydas at Mayotte Island. *Marine Biology* 157(12): 2581-2590.
- Banat, I.M., Hassan, E.S., El-Shahawi, M.S. and Abu-Hilal, A.H. 1998. Post-Gulf-War assessment of nutrients, heavy metal ions, hydrocarbons, and bacterial pollution levels in the United Arab Emirates coastal waters. *Environment International* 24: 109–116.
- Banse, K. and McCain, C.R. 1986. Winter blooms of phytoplankton in the Arabian Sea as observed by coastal zone color scaner. *Mar. Ecol. Prog. Ser.* 34: 201–211.
- Barber, B.J. and Behrens, P.J. 1985. Effects of elevated temperature on seasonal in situ leaf productivity of Thalassia testudinum Banks ex König and Syringodium filiforme Kützing. *Aquat. Bot.* 22: 61-69.
- Barbier, E.B., Hacker, S.D., Kennedy, C., Koch, E.W., Stier, A.C. and Silliman, B.R., 2011. The value of estuarine and coastal ecosystem services. *Ecological monographs* 81:169–193.
- Barnes, R.D. 1974. Invertebrate zoology (3rd edition), W.B. Saunders Company, Philadelphia, PA, USA.
- Barros, A., Álvarez, D. and Velando, A. 2014. Long-term reproductive impairment in a seabird after the prestige oil spill. *Biology Letters* 10(4): DOI: 10.1098/rsbl.2013.1041.
- Barth, H-J. 2002. The coastal ecosystems 10 years after the 1991 Gulf War oil spill. Preliminary Report (unpublished). University of Regensburg, Department of Physical Geography, pp. 1-11. http:// www.uni-r.de/Fakultaeten/phil_Fak_III/Geographie/phygeo/ downloads/barthcoast.pdf.
- Barth, H-J. and Khan, N.Y. 2008. Biogeophysical setting of the Gulf, pp. 1-21, in Abuzinada, A.H., Barth, H-J., Krupp, F., Böer, B. and Al Abdessalaam, T.Z. (eds.). Protecting the Gulf's marine ecosystems from pollution. Birkhäuser Basel, Springer.
- Barth, H-J. 2003. The influence of cyanobacteria on oil polluted intertidal soils at the Saudi Arabian Gulf shores. *Marine Pollution Bulletin* 46: 1245-1252.
- Barth, H-J. 2007. Crab induced salt marsh regeneration after the 1991

Gulf War oil spill. Aquatic Ecosystem Health and Management 10(3): 327-334.

- Barth, H-J. and Böer, B. (eds.). 2002. Sabkha ecosystems. Kluwer Academic Publishers, 354 p.
- Basaham, A.S. and Al-Lihaibi, S.S. 1993. Trace elements in sediments of the Western Gulf. *Mar. Poll. Bull.* 27: 103–107.
- Basson, P.W. 1979a. Marine algae of the Arabian Gulf coast of Saudi Arabia (first half). *Botanica Marina* 22: 47-64.
- Basson, P.W. 1992. Checklist of marine algae of the Arabian Gulf. Journal of the University of Kuvait (Science) 19(2): 217–229.
- Basson, P.W., Burchard, J.E., Hardy, J.T. and Price, A.R.G. 1977. Biotopes of the western Arabian Gulf: Marine life and environments of Saudi Arabia. Aramco Department of Loss Prevention and Environmental Affairs, Dhahran, Saudi Arabia.
- Basson, P.W., Mohamed, S.A. and Arora, D.K. 1989. A survey of the benthic algae of Bahrain. *Botanica Marina* 32: 27-40.
- Batanouny, K.H. 1987. Current knowledge of plant ecology in the Arab Gulf countries. *Catena* 14: 291-315.
- Batanouny, K.H. 1993. Ecophysiology of Halophytes and their traditional use in the Arab World, in Halophyte utilization in Agriculture. Tecnomack Bari, Italy.
- Bayani, N. 2016. Ecology and environmental challenges of the Persian Gulf. *Iranian Studies* 49: 1047-1063.
- Beasley, C.R., Fernandes, C.M., Gomes, C.P., Brito, B.A., Lima dos Santos, S.M. and Tagliaro, C.H. 2005. Molluscan diversity and abundance among coastal habitats of northern Brazil. *Ecotropica* 11:9–20.
- Beaumont, N.J., Austen, M.C., Atkins, J.P., Burdon, D., Degraer, S., Dentinho, T.P., Derous, S., Holm, P., Horton, T., van Ierland, E., Marboe, A.H., Starkey, D.J., Townsend, M. and Zarzycki, T. 2007. Identification, definition and quantification of goods and services provided by marine biodiversity: Implications for the ecosystem approach. *Marine Pollution Bulletin* 54: 253-265.
- Beech, M. 2000. Preliminary report on the faunal remains from an 'Ubaidrelated settlement on Dalma Island, Abu Dhabi Emirate, United Arab Emirates, pp. 68–78, in Mashkour, M., Choyke, A.M., Buitenhuis, H. and Poplin, F. (eds.). Archaeozoology of the Near East IV. ARC Publications, Groningen, the Netherlands.
- Beech, M. 2002. Fishing in the 'Ubaid: A review of fish-bone assemblages from early prehistoric coastal settlements in the Arabian Gulf. J. Oman Stud. 12: 25-40.
- Beech, M. 2003. The development of fishing in the UAE: A zooarchaeological perspective, pp. 289-308, in Proceedings of the First International Conference on the Archaeology of the UAE.
- Beech, M., Cuttler, R., Moscrop, D., Kallweit, H. and Martin, J. 2005. New evidence for the Neolithic settlement of Marawah Island, Abu Dhabi, UAE, pp. 37-56, in Proceedings of the Seminar for Arabian Studies, Archaeopress, London.
- Beech, M., Elders, J. and Shepherd, E. 2000. Reconsidering the 'Ubaid of the Southern Gulf: New results from excavations on Dalma Island, UAE, pp. 41-47, in Proceedings of the Seminar for Arabian Studies, Brepols, Belgium.
- Beech, M., Hogarth, P. and Phillips, C. 2008. Zooarchaeological evidence for trade in marine resources in Southeast Arabia, pp. 329-335, in Olijdam, E. and Spoor, R. (eds.). Intercultural relations between south and southwest Asia. Studies in commemoration of E.C.L. During Caspers (1934–1996). British Archaeological Reports International Series. Archaeopress, Oxford.
- Beech, M. and Kallweit, H. 2001. A note on the archaeological and environmental remains from site JH 57, a 5th to 4th millennium BC shell midden in Jazirat al-Hamra, Ra's al-Khaimah. *Tribulus* 11: 17-20.
- Beech, M.J. 2004. In the Land of the Ichthyophagi: Modelling fish exploitation in the Arabian Gulf and Gulf of Oman from the 5th millennium BC to the Late Islamic period. Abu Dhabi Islands



Archaeological Survey Monograph 1. British Archaeological Reports International Series S1217.

- Begg, G.A. and Waldman, J.R. 1999. An holistic approach to fish stock identification. *Fish. Res.* 43: 35-44.
- Behairy, A.K.A., El-Sayed, M.K. and Durgaprasda Rao, N.V.N. 1985. Eolian dust in the coastal area north of Jiddah, Saudi Arabia. *J. Arid Environ* 8: 89–98.
- Bejarano, A.C. and Michel, J. 2010. Large-scale risk assessment of polycyclic aromatic hydrocarbons in shoreline sediments from Saudi Arabia: Environmental legacy after 12 years of the Gulf War oil spill. *Environ Pollut.* 158: 1561–1569.
- Bell, J.D. and Pollard, D.A. 1989. Ecology of fish assemblages and fisheries associated with seagrasses, pp. 565–609, in Larkum, A.W.D., McComb, A.J. and Shepherd, S.A. (eds.). Biology of seagrasses. A treatise on the biology of seagrasses with special reference to the Australian Region. Aquatic Plant Studies 2, Elsevier, Amsterdam.
- Bellard, C., Bertelsmeier, C., Leadley, P., Thuiller, W. and Courchamp, F. 2012. Impacts of climate change on the future of biodiversity. *Ecol Lett.* 15(4): 365–377.
- Bellwood, D.R., Hughes, T.P., Folke, C. and Nystrom, M. 2004. Confronting the coral reef crisis. *Nature* 249: 827–833.
- Belnap, J. 2002. Biological soil crusts of Arabian Sabkhat, pp. 227–237, in Barth, H–J. and Boer, B. (eds.). Sabkha ecosystems. Kluwer Academic Publishers.
- Belnap, J. and Gardner, J.S. 1993. Soil microstructure of the Colorado Plateau: The role of cyanobacterium Microcoleus vaginatus. *Great Basin Naturalist* 53: 40-47.
- Beltagy, I. 1980. Workshop on combatting marine pollution from oil exploration and transport in the Kuwait action plan region. IMCO/ UNEP, December 6-10, 1980, Bahrain.
- Bengtsson, J. 1998. Which species? What kind of diversity? Which ecosystem function? Some problems in studies of relations between biodiversity and ecosystem function. *Applied Soil Ecology* 10: 191-199.
- Bernhardt, J.R. and Leslie, H.M. 2013. Resilience to climate change in coastal marine ecosystems. *Annual Review of Marine Science* 5: 371– 392.
- Bertelli, C.M. and Unsworth, R.K.F.2013. Protecting the hand that feeds us: Seagrass (Zostera marina) serves as commercial juvenile fish habitat. *Marine Pollution Bulletin*. DOI: 10.1016/j.marpolbul.2013.08.011.
- Bibby, T.G. 1973. Preliminary survey in East Arabia 1968. Reports of the Danish archaeological expedition to the Arabian Gulf. Jutland Archaeological Society Publications, Copenhagen.
- Biber, P.D., Paerl, H.W., Gallegos, C.L. and Kenworthy, W.J. 2005. Evaluating indicators of seagrass stress to light, pp. 193-209, in Bartone, S. (ed.). Proceedings of the Estuarine indicator Workshop. Boca Raton, Florida, CRC Press.
- Biles, C.L., Solan, M., Isaksson, I., Paterson, D.M., Emes, C. and Raffaelli, D.G. 2003. Flow modifies the effect of biodiversity on ecosystem functioning: An in situ study of estuarine sediments. *Journal of Experimental Marine Biology and Ecology* 285-286: 165-177.
- BirdLife International. 2010. Threats, stresses and impacts. Available at: http://www.birdlife.org/datazone/species/terms/threats.Html.
- BirdLife International. 2009. Important bird area factsheet: Gulf coral islands, Saudi Arabia. (www.birdlife.org).
- BirdLife International. 2014. Country profile: Saudi Arabia. Available from: http://www.birdlife.org/datazone/ country/saudi-arabia. Checked: 2014-05-16.
- Bishop, J.M. 2002. Fishing and mariculture, pp. 253–278, in Khan, N.Y., Munawar, M. and Price, A.R.G. (eds.). The Gulf ecosystem, health and sustainability. Backhuys Pub., Leiden, the Netherlands.
- Bjorndal, K.A. 1997. Foraging ecology and nutrition of sea turtles, pp. 199-231, in Lutz, P.L. and Musick, J.A. (eds.). The biology of sea turtles. CRC Press, New York.
- Bjorndal, K.A. and Jackson, J.B. 2003. Roles of sea turtles in marine

ecosystems: Re-constructing the past, pp. 259-273, in Musick, P. and Wyneken, J. (eds.). The biology of sea turtles, Vol. II. CRC Press, New York.

- Blasco, F, Saenger, P, Auda, Y., Aizpuru, M., Loughland, R.A. and Youssef, A.M.M. 2004. Mapping main coastal habitats and mangroves, in Loughland, R.A., Al Muhairi, F.S., Fadel, S.S., Al Mehdi, A.M. and Hellyer, P. (eds.). Marine Atlas of Abu Dhabi, Emirates Heritage Club, Abu Dhabi, pp. 70-93.
- Blegvad, H. 1944. Danish scientific investigations in Iran. Part III. Fishes of the Iranian Gulf, Einar Munksgaard, Copenhagen.
- Block, B.A., Dewar, H., Blackwell, S.B., Williams, T.D., Prince, E.D., Farwell, C.J., Boustany, A., Teo, S.L., Seitz, A., Walli, A. and Fudge, D. 2001. Migratory movements, depth preferences, and thermal biology of Atlantic bluefin tuna. *Science* 293: 1310–1314.
- Boer, B. 1994. Status and recovery of the intertidal vegetation after the 1991 Gulf War oil spill, pp. 22-26, in *Courier Forschungsinstitut Senckenberg* 166, Frankfurt aM, Germany.
- Böer, B. 1994. Status, environmental factors and recovery of the intertidal and terrestrial vegetation between Ras az Zaur and Abu 'Ali Island after the Gulf War oil spill, pp. 229–253, in Establishment of a marine habitat and wildlife sanctuary for the Gulf region. Final report for phase II, Jubail and Frankfurt, CEC/NCWCD.
- Böer, B. 1996. Plants as soil indicators along the Saudi coast of the Arabian Gulf. *Journal of Arid Environments* 33: 417-423.
- Boer, B. 2002. The coastal sabkha flora of the United Arab Emirates, pp. 303-309, in Barth, H-J. and Boer, B. (eds.). Sabkha ecosystems. Kluwer Academic Publishers.
- Boer, B. and Al-Hajiri, S. 2002. The coastal and sabkha flora of Qatar: An introduction, pp. 63–70, in Barth, H–J. and Boer, B. (eds.). Sabkha ecosystems. Kluwer Academic Publishers.
- Böer, B. and Warnken, J. 1992. Qualitative analysis of the coastal and inland vegetation of the Dawhat ad-Dafi and Dawhat al-Musallamiya region, pp. 81–101, in Establishment of a marine habitat and wildlife sanctuary for the Gulf region. Final report for phase I. Jubail and Frankfurt, CEC/NCWCD.
- Böer, B. and Warnken, J. 1996. Flora of the Jubail marine ildlife sanctuary, Saudi Arabia, pp. 290–295, in Krupp, F, Abuzinada, A.H. and Nader, I.A. (eds.). A Marine Wildlife Sanctuary for the Gulf. Environmental Research and Conservation following the 1991 Gulf War oil spill. NCWCD, Riyadh and Senckenberg Research Institute, Frankfurt aM, Germany.
- Boere, G.C. and Stroud, D.A. 2006. The flyway concept: What it is and what it isn't, pp. 40-47, in Boere, G.C., Galbraith, C.A. and Stroud, D.A. (eds.). Waterbirds around the world. The Stationery Office, Edinburgh, U.K.
- Boerema, L.K. 1969. The shrimp resources in the Gulf between Iran and the Arabian Peninsula. *FAO Fisheries Circular* 310: 1-29.
- Bohm, A. 1931. Peridineen aus dem persischen Golf und dem Golf von Oman. Archiv für Orotestenkunde 74: 188-197.
- Bohnsack, J.A. 1993. Marine reserves: They enhance fisheries, reduce conflicts, and protect resources. *Oceanus* 36: 63–71.
- Bolam, S.G. and Fernandes, T.F. 2002. Dense aggregations of tubebuilding polychaetes: Response to small-scale disturbances. *Journal of Experimental Marine Biology and Ecology* 269: 197–122.
- Bolten, A.B. 2003. Variation in sea turtle life history patterns: neritic vs. oceanic developmental stages, pp. 243–257, in Lutz, P.L. and Musick, J.A. and Wyneken, J. (eds.). The biology of sea turtles. Vol. II. CRC Press, New York.
- Bonnet, B., Payri, C. and Guerere, M. 1985. Ecological and physiological significance of algal feeding by the Green Sea Turtle Chelonia mydas L. in the coral reefs of La Réunion and Tromelin Islands, Abstract. p. 37, in Gabrie, C., Toffat, J.L. and Salvat B. (assoc. eds.). Proceedings of the 5th International Coral Reef Congress Antenne Museum-EPHE, Tahiti, French Polynesia 2.
- Booth, D.T. and Evans, A. 2011. Warm water and cool nests are best. How



global warming might influence hatchling green turtle swimming performance. *PLoS ONE* 6:8: e23162.

- Borja, A., Franco, J. and Muxika, I. 2004. The biotic indices and the Water Framework Directive: The required consensus in the new benthic monitoring tools. *Marine Pollution Bulletin*: 48: 405–408.
- Borja, A., Franco, J. and Perez, V. 2000. A marine biotic index to establish the ecological quality of soft-bottom benthos within European estuarine and coastal environments. *Marine Pollution Bulletin* 40(12): 1100-1114.
- Borja, A., Miles, A., Occhipinti-Ambrogi, A. and Berg, T. 2009. Current status of macroinvertebrate methods used for assessing the quality of European marine waters: Implementing the water framework directive. *Hydrobiologia* 633: 181-196.
- Borsani, R. and Ghiazza, E. 2001. MSF desalination units over 15 MIGD is becoming a reality and start a new age for the old technology. Proceedings of the IDA World Congress, Manama, Bahrain.
- Bosire, J., Kirui, B.K., Kairo, J.G., Langat, J., Onduso, G. and Obinga, A. 2012. Mangrove ecosystem recovery at Mwache Mombasa. Unpublished.
- Bostock, J. and Riley, H. 1855. The natural history. Pliny the elder. Taylor & Francis, London.
- Both, C., Van Turnhout, C.A.M., Bijlsma, R.G., Siepel, H., Van Strien, A.J. and Foppen, R.P.B. 2010. Avian population consequences of climate change are most severe for long-distance migrants in seasonal habitats. *Proceedings of the Royal Society B* 277: 1259–1266.
- Bouchard, S.S. and Bjorndal, K.A. 2000. Sea turtles as biological transporters of nutrients and energy from marine to terrestrial ecosystems. *Ecology* 818: 2305–2313.
- Boulos, L. 1985. The Middle East, pp. 129-185, in Goodin, J.R. and Northington, D.K. (eds.). Plant resources of arid and semiarid lands: A global perspective. Academic Press.
- Bowen, W.D. 1997. Role of marine mammals in aquatic ecosystems. *Marine Ecology Progress Series* 158: 267-274.
- Boyd, C.E. 2010. Perspective on seawater desalination and the environment. A presentation at the Arab Water Desalination and Exhibition Conference. Riyadh, Saudi Arabia, April 2010.
- Boynton, W.R., Kemp, W.M. and Keefe, C.W. 1982. A comparative analysis of nutrients and other factors influencing estuarine phytoplankton production, pp. 69–90, in Kennedy, V.S. (ed.). Estuarine comparisons. Academic Press, New York.
- Brampton, A.H. 1992. Engineering significance of British salt marshes, pp. 115-122, in Allen, J.L.R. and Pye, K. (eds.). Salt marshes morphodynamics, conservation and engineering significance. Cambridge University Press, Cambridge.
- Brannon, J.M. 1978. Evaluation of dredge material pollution potential. Synthesis of research results. Dredge Material Research Program. U.S. Army Engineer Waterways Experiment Station. Vicksburg, Mississippi Technical Report DS-78-6.
- Braulik, G.T., Ranjbar, S., Owfi, F., Aminrad, T., Mohammad, S., Dakhteh, H., Kamrani, E. and Mohsenizadeh, F. 2010. Marine mammal records from Iran. J. Cetacean Res. Manage. 111: 49–63.
- Bray, R.N., Bates, A.D. and Land, J.M. 1997. Dredging A handbook for engineers. 2nd edition Arnold, London.
- Bremner, J., Rogers, S.I. and Frid, C.L.J. 2003. Assessing functional diversity in marine benthic systems: A comparison of approaches. *Marine Ecology Progress Series* 254: 11-25.
- Brewer, P.G. and Dyrssen, D. 1985. Chemical oceanography of the Persian Gulf. *Prog. Oceanog.* 14: 41-55.
- Brewer, P. and Dyrssen, D. 1984. Chemical oceanography of the Persian Gulf. Essays on oceanography: A tribute to John Swallow. *Woods Hole Oceanogr. Inst.* 14: 41–55.
- Brewer, P., Fleer, A., Kadar, S., Shafer, D. and Smith, C. 1978. Chemical oceanographic data from the Persian Gulf and Gulf of Oman.Woods Hole Oceanographic Institution Technical Report, WHOI-78-37, pp. 1–105.
- Bron, F. 2002. Languages and writing, pp. 153-157, in Simpson, S.J. (ed.).

Queen of Sheba. Treasures from ancient Yemen. British Museum Press, London.

- Brown, A.C. and McLachlan, A. 2002. Sandy shore ecosystems and the threats facing them: Some predictions for the year 2025. *Environmental Conservation* 29(1): 62-77.
- Brown, B.E. 1997. Adaptations of reef corals to physical environmental stress, pp. 221-299, in Blaxter, J.H.S. and Southward, A.J. (eds.). *Advances in Marine Biology* 31. Academic Press, London.
- Brown, G. 2006. The sabkha vegetation of the United Arab Emirates, pp. 37-51, in Khan, M.A., Boer, B., Kust, G.A. and Barth, H-J. (eds.). Sabkha ecosystems.Vol. II: West and Central Asia, Springer.
- Brown, G., Böer, B. and Sakkir, S. 2008. The coastal vegetation of the western and southern Gulf — Characterisation and conservation aspects, pp. 23-44, in Abuzinada, A.H., Barth, H-J., Krupp, F., Boer, B. and Al Abdessalaam, T.Z. (eds.). Protecting the Gulf's marine ecosystems from pollution. BirkhauserVerlag/Switzerland.
- Brown, J.J., Cybulska, I., Chaturvedi, T. and Thomsen, M.H. 2014. Halophytes for the production of liquid biofuels, pp. 67-72, in Khan, M.A., Böer, B., Öztürkm M., Al-Abdessalam, T.Z., Clusener-Godt, M. and Gul, B. (eds.). Sabkha ecosystems: Vol. IV: Cash crop Halophyte and biodiversity conservation, *Tasks for Vegetation Science* 47, Springer.
- Brown, R.W. 1986. The content and nature of Arabian Gulf seawater. Emirates Natural History Group Bulletin 29: 5-12.
- Bryden, M., Marsh, H. and Shaughnessy, P. 1998. Dugongs, whales, dolphins and seals: A guide to the sea mammals of Autralasia. Allen and Unwin, Australia.
- Bulthuis, D.A. 1987. Effects of temperature on photosynthesis and growth of seagrasses. *Aquat. Bot.* 27: 27-40.
- Bundy, G., Connor R.J. and Harrison C.J.O. 1989. Birds of the Eastern Province of Saudi Arabia. Witherby. London, U.K.
- Bu-Olayan, A.H. and Thomas, B.V. 2005. Validating species diversity of benthic organisms to trace metal pollution in Kuwait Bay, off the Arabian Gulf. *Applied Ecology and Environmental Research* 3: 93-100.
- Buqis, A.S. and Abdulqader, E.A.A. 1993. Identification and some morphometric measurements of penaeid prawns collected during Leg IV of the *Mt. Mitchell* cruise in the ROPME sea area. Paper presented at the scientific workshop on results of the R/V *Mt. Mitchell* cruise, Kuwait, January 24-28, 1993.
- Burchard, J.E. 1979. Coral fauna of the eastern Arabian Gulf. Aramco Dept. of Environmental Affairs, Dhahran, Saudi Arabia, 129 p.
- Burd, A.B. and Dunton, K.H. 2001. Field verification of a light-driven model of biomass changes in the seagrass Halodule wrightii. *Mar. Ecol. Prog. Ser.* 209: 85-98.
- Burkholder, G. 1972. Ubaid sites and pottery in Saudi Arabia. *Archaeology* 25: 264–269.
- Burns, G. and Heatwole, H. 1998. Home range and habitat use of the Olive Sea Snake, Aipysurus laevis, on the Great Barrier Reef, Australia. *Journal of Herpetology* 32: 350–358.
- Burns, K.A., Ehrhardt, M.G., Howes, B.L. and Taylor, C.D. 1993. Subtidal benthic community respiration and production near the heavily oiled Gulf coast of Saudi Arabia. *Marine Pollution Bulletin* 27: 199– 205.
- Burns, K.A., Villeneuve, J.P., Anderlini, V.C. and Fowler, S.W. 1982. Survey of tar, hydrocarbon and metal pollution in the coastal waters of Oman. *Mar. Poll. Bull.* 7: 240–247.
- Burstein, S.M. 1989. Agatharchides of Cnidus. On the Erythraean Sea. Hakluyt Society, London.
- Burt, J., Bartholomew, A., Bauman, A., Saif, A. and Sale, P.F. 2009a. Coral recruitment and early benthic community development on several materials used in the construction of artificial reefs and breakwaters. *Journal of Experimental Marine Biology and Ecology* 373: 72e78.
- Burt, J., Bartholomew, A., Usseglio, P., Bauman, A. and Sale, P.F. 2009b.



Are artificial reefs surrogates of natural habitats for corals and fish in Dubai, United Arab Emirates? *Coral Reefs* 28: 663e675.

- Burt, J.A., 2014. The environmental costs of coastal urbanization in the Arabian Gulf. *City* 18: 760-770.
- Burt, J.A., Al-Khalifa, K., Khalaf, E., Alshuwaikh, B. and Abdulwahab, A. 2013. The continuing decline of coral reefs in Bahrain. *Marine Pollution Bulletin* 72: 357–363.
- Bush, P. 1973: Some aspects of the diagenetic history of the sabkha in Abu Dhabi, Persian Gulf, pp. 395–406, in Purser, B.H. (ed.). The Persian Gulf. Springer, New York.
- Bush, P.R. 1970. Chloride rich brines from sabkha sediments and their possible role in ore formation. Inst. *Mining Metallurgy, Trans.*, (sec. B.) 79: 137-144.
- Busharb, A. 1993. The contribution of Portuguese sources and documents in recording the history of Bahrain in the first half of the 16th century, pp. 144–154, in Al Khalifa, A.K. and Rice, M. (eds.). Bahrain through the ages, the history. Kegan Paul, London.
- Butayban, N. 2005. Assessment of the state of the environment in the ROPME Sea Area relevant to the GPA source categories. Document prepared for UNEP/GPA as input into UNEP 2006.
- Butler, G.P. 1969. Modern evaporite deposition and geochemistry of co-existing brines, the sabkha, Trucial Coast, Arabian Gulf. J. Sed. Petrology 39: 70–89.
- Butler, G.P., Kendall, C.G., Kinsman, D.J., Shearman, D.J. and Skipwith, S.P. 1965. Recent anhydrite from the Trucial coast of the Arabian Gulf. *Geol. Soc. London Circ.* 120: 3.
- Butler, G.P., Krouse, R.H. and Mitchell, R. 1973. Sulphur isotope geochemistry of an arid, supratidal evaporite environment, Trucial Coast, p. 471, in Purser, B.H. (ed.). The Persian Gulf. Springer-Verlag, New York.
- Cabaco, S., Santos, R. and Duarte, C.M. 2008. The impact of sediment burial and erosion on seagrasses: A review. *Estuarine Coastal and Shelf Science* 79: 354–366.
- Calbet, A. 2008. The trophic roles of microzooplankton in marine systems. ICES Journal of Marine Science 65: 325–331.
- Calbet, A. and Landry, M.R. 2004. Phytoplankton growth, microzooplankton grazing, and carbon cycling in marine systems. *Limnology and Oceanography* 49:51–57.
- Calleja, M.L., Barrón, C., Hale, J.A., Frazer, T.K. and Duarte, C.M. 2006. Light regulation of benthic sulfate reduction rates mediated by seagrass (Thalassia testudinum) Metabolism. *Estuaries and Coasts* 29: 1255–1264.
- Camp, E., Suggett, D.J., Gendron, G., Jompa, A., Manfrino, C. and Smith, D.J. 2016. Mangrove and seagrass beds provide different biogeochemical services for corals threatened by climate change. *Front. Mar. Sci* 3: 52.
- Campbell, A. and Dawes, J. 2005. Encyclopedia of underwater life (1st edition). Oxford University Press, London.
- Campbell, A., Kapos, V., Scharlemann, J.P.W., Bubb, P., Chenery, A., Coad, L., Dickson, B., Doswald, N., Khan, M.S.I., Kershaw, F. and Rashid, M. 2009. Review of the literature on the links between biodiversity and climate change impacts, adaptation and mitigation. *CBD Technical Series* 42, 124 p.
- Campbell, J.E., Lacey, E.A., Decker, R.A., Crooks, S. and Fourqurean, J.W. 2015. Carbon storage in seagrass beds of Abu Dhabi, United Arab Emirates. *Estuaries and Coasts* 38: 242–251.
- Campbell, J.L., Mitchell, M.J., Groffman, P.M., Christenson, L.M. and Hardy, J.P. 2005. Winter in northeastern North America: A critical period for ecological processes. *Front. Ecol. Environ* 3: 314–322.
- Carlson Jr., P.R., Yarbro, L.A., Peterson, B.J., Ketron, A., Arnold, H. and Madley, K.A. 2002. The influence of sediment sulfide on the structure of south Florida seagrass communities, pp. 215-217, in Greening, H.S. (ed.). Proceedings, seagrass management: It's not just nutrients! Tampa Bay Estuary Program, St. Petersburg, Florida, 246 p.
- Carpenter, K., Krupp, F., Jones, D.J. and Zajonz, U. 1996. FAO Species indentification guide for fishery purposes. The Living Marine

Resources of Kuwait, Eastern Saudi Arabia, Bahrain, Qatar and the United Arab Emirates. FAO.

- Carpenter, K.E., Harrison, P.L., Hodgson, G., Alsaffar, A.H. and Alhazeem, S.H. 1997. The corals and coral reef fishes of Kuwait. Kuwait Institute for Scientific Research, Kuwait, 166 p.
- Carpenter, K.E., Krupp, F., Jones, D.A. and Zajonz, U. 1997. FAO species identification field guide for fishery purposes. The living marine resources of Kuwait, Eastern Saudi Arabia, Bahrain, Qatar, and the United Arab Emirates. FAO species identification field guide for fishery purposes. The living marine resources of Kuwait, Eastern Saudi Arabia, Bahrain, Qatar, and the United Arab Emirates.
- Carr, A.F. 1986. Rips, FADs and little loggerheads. BioScience 236: 92-100.
- Carr, A.F. 1987. New perspectives on the pelagic stage of sea turtle development. *Conservation Biology* 1:103-121.
- Carr, M. 2000. Marine protected areas: Challenges and opportunities for understanding and conserving coastal marine ecosystems. *Environmental Conservation*, 27(2): 106–109.
- Carruba, R.W. and Bowers, J.Z. 1982. Englebert Kaempfer's first report of the torpedo fish of the Persian Gulf in the late 17th century. *Journal of the History of Biology* 15: 263-274.
- Carson, H.S., Colbert, S.L., Kaylor, M.J. and McDermid, K.J. 2011. Small plastic debris changes water movement and heat transfer through beach sediments. *Marine Pollution Bulletin* 62: 1708–1713.
- Carter, R. 2005. The history and prehistory of pearling in the Persian Gulf. J. Econ. Soc. Hist. Orient 48: 139–209.
- Carter, R.A. 2006. Boat remains and maritime trade in the Persian Gulf during 6th and 5th millennia BC. *Antiquity* 80: 52-63.
- Castro, J.I. 1996. Biology of the blacktip shark, Carcharhinus limbatus, off the southeastern United States. *Bulletin of Marine Science* 59: 508–522.
- Cathleen, B. 2011. Ichthyology at the Florida Museum of Natural History. Florida Museum of Natural History.
- Cava, F.M., Robinson, J.H. and Earle, S.A. 1993. Should the Arabian (Persian) Gulf become a marine sanctuary? *Oceanus* 36: 53-62.
- CDE. 1984. Environmental analysis, Qatif Home Ownership Project. Final draft environmental report prepared for Consulting and Design Engineering by Saudi Arabian Tetra Tech. for the Arabian American Oil Company.
- Center for Environment and Water, King Fahd University of Petroleum and Minerals, Research Institute. 2007. Study of Al-Khafji seawater quality and marine habitats. Technical Report, 214 p.
- Chalker, B.E. and Barnes, D.J. 1990. Gamma densitometry for the measurement of skeletal density. *Coral Reefs* 9: 11-23.
- Chan, E.H. 2013. A report on the first 16 years of a long-term marine turtle conservation project in Malaysia. *Asian Journal of Conservation Biology* 2(2): 129–135.
- Chang, H.H., 1979. Minimum stream power and river channel patterns. *Journal of Hydrology* 41: 303–327.
- Chao, S-Y., Kao, T.W. and Al-Hajri, K.R. 1992. A numerical investigation of circulation in the Arabian Gulf. *J. Geophys. Res.* 97(C7): 11219–11236.
- Chapagain, A.K. and Hoekstra, A.Y. 2004. Water footprints of nations, Vol. 1: Main Report. Value of Water Research Report Series Number 16, UNESCO-IHE Institute of Water Education, Delft, the Netherlands.
- Chapman, A.D. 2009. Numbers of living species in Australia and the World. (2nd edition). Commonwealth of Australia, Australia.
- Chapman, P.M. 2001. Utility and relevance of aquatic oligochaetes in ecological risk assessment. *Hydrobiologia* 463: 149-169.
- Chapman, R.W. 1978. General information on the Arabian Peninsula, pp. 4–30, in Al-Sayyari, S.S. and Zotl, J.G. (eds.). Quaternary Period in Saudi Arabia. Springer Verlag. Vienna.
- Chen, W., Almatar, S., Alsaffar, A. and Yousef, A. 2013. Retained and discarded bycatch from Kuwait's shrimp fishery. *Aquatic Science and Technology* 1:86-100.
- Cheung, W.W.L., Lam, V.W.Y., Sarmiento, J.L., Kearney, K., Watson, R. and



Pauly, D. 2009. Projecting global marine biodiversity impacts under climate change scenarios. *Fish and Fisheries* 10: 235-251.

- Cicin-Sain, B. and Knecht, R.W. 1998. Integrated coastal and ocean management: Concepts and practices. Island Press, Washington, D.C., 499 p.
- Chilvers, B.L., Delean, S., Gales, N.J., Holley, D.K., Lawler, I.R., Marsh, H. and Preen, A.R. 2004. Diving behaviour of dugong, Dugong dugon. *Journal of Experimental Marine Biology and Ecology* 304: 203– 224.
- Chisti, Y. 2007. Biodiesel from microalgae. Biotechnol Adv. 25: 294-306.
- Church, J.A., Gregory, J.M., Huybrechts, P., Kuhn, M., Lambeck, K., Nhuan, M.T., Qin, D. and Woodworth, P.L. 2001. Changes in sea level in climate change 2001: The scientific basis, pp. 641-693, in Houghton, J.T., Ding, Y., Griggs, D.J., Noguer, M., van der Linden, P., Dai, X., Maskell, K. and Johnson, C.I. (eds.). Contribution of Working Group I to the 3rd assessment report of the intergovernmental panel on climate change. Cambridge University Press, Cambridge.
- Claereboudt, M.R. 2006. Reef corals and coral reefs of the Gulf of Oman. Al-Roya Publishing, Muscat.
- Clark, A.H. and Le Baron Bowen Jr., R. 1949. Echinoderms of Tarut Bay and vicinity, Saudi Arabia with notes on their occurrence. *American Museum Novitiates, New York* 1390: 1–20.
- Clarke, D.G., Homziak, J., Lazor, R., Palermo, M.R., Banks, G.E., Benson, H.A., Johnson, B.H., Smith-Dozier, T., Revelas, G. and Dardeau, M.R. 1990. Engineering design and environmental assessment of dredged material overflow from hydraulically filled hopper barges in Mobile Bay, Alabama. U.S. Army Engineer Waterways Experiment Station, Vicksburg, Mississippi, Miscellaneous Paper D-90-4.
- Clarke, M.W.H. and Keij, A.S. 1973. Organisms as producers of carbonate sediment and indicators of environment in the southern Persian Gulf beaches, pp. 32-56, in Purser, B.H. (ed.). The Persian Gulf. Springer-Verlag, New York.
- Clayton, D. and Pilcher, C. 1983. Kuwait's natural history: An introduction. Kuwait Oil Company, Ahmadi, Kuwait.
- Clayton, D.A. 1986. Ecology of mud flats with particular reference to those of the northern Arabian Gulf, pp. 83-96, in Halwagy, R., Clayton, D.A. and Behbehani, M. (eds.). Proceedings of First Arabian Gulf Conference on Environment and Pollution, Kuwait, February 7-9, 1982, Alden Press, Oxford.
- Clerk, O.D. and Coppejans, E. 1996. Marine algae of the Jubail Marine Wildlife Sanctuary, Saudi Arabia, pp. 199–289, in Krupp, F, Abuzinada, A.H. and Nader L.A. (eds.). A marine wildlife sanctuary for the Arabian Gulf. Environmental research and conservation following the 1991 Gulf War oil spill. NCWCD, Riyad and Senckenberg Research Institute, Frankfurt, Germany.
- Cloern, J.E. 2001. Our evolving conceptual model of the coastal eutrophication problem. *Marine Ecology Progress Series* 210: 223-253.
- Coles, S.L. 1988. Limitations of reef coral development in the Persian Gulf: Temperature or algal competition? *Proceedings of the 6th International Coral Reef Symposium* 3: 211–216.
- Coles, S.L. 2003. Coral species diversity and environmental factors in the Arabian Gulf and the Gulf of Oman: A comparison to the Indo-Pacific region. *Atoll Res. Bull.* 507: 1–19.
- Coles, S.L. and Gunay, N. 1989. Tar pollution on Saudi Arabian Gulf beaches. *Marine Pollution Bulletin* 01/1989; DOI: 10.1016/0025-326X(89)90433-5.
- Coles, S.L. and Fadlallah, Y.H. 1991. Cold induced reef coral mortality in the Arabian Gulf: New lower temperature limits to coral survival. *Coral Reefs* 9: 231-237.
- Coles, S.L. and Fadlallah, Y.H. 1991. Reef coral survival and mortality at low temperatures in the Arabian Gulf: New species-specific lower temperature limits. *Coral Reefs* 9(23): 1-237.
- Coles, S.L. and McCain, J.C. 1990. Environmental factors affecting benthic infaunal communities of the western Arabian Gulf. *Mar. Environmental Res* 29: 289-315.

- Coles, S.L. and Tarr, A.B. 1990. Reef fish assemblage in the western Arabian Gulf: A geographically isolated population in an extreme environment. *Bulletin of Marine Science* 47: 696–720.
- Collenette, S. 1985. An illustrated guide to the flora of Saudi Arabia. Scorpion Publishing Ltd., London.
- Conner, W.G. and Simon, J.L. 1979. The effects of oyster shell dredging on an estuarine community. *Estuarine and Coastal Marine Sci.* 9:749–758.
- Connor, R.C., Richards, A.F., Smolke, R.A. and Mann, J. 1996. Patterns of female's attractiveness in Indian Ocean bottlenose dolphins. *Behaviour* 133(37-69).
- Cookson, P., Shoji, T. and Jupp, B.P. 2002. A review of 10 years of scientific studies on mangroves in Oman, pp. 58–65, in Javed, S. and de Souza, A.G. (eds.). Research and management options for mangrove and saltmarsh ecosystems. ERWDA, Abu Dhabi.
- Córdoba, R. and Vargas J.A. 1996. Temperature, salinity, oxygen and nutrient profiles a 200 m deep station in Golfo Dulce, Pacific coast of Costa Rica. *Rev. Biol. Trop.* 44(Suppl. 3): 233–236.
- Cormack, C.D., Hale, J.A., Gabriel, J.J. and Langman, O. 2011. Nasima and oil — Do they mix? Assessing crab survival in oiled sediments. Proceedings of the 2011 International Oil Spill Conference, American Petroleum Institute, 11 p.
- Cornes, M.D. and Cornes, C.D. 1989. The wild flowering plants of Bahrain. An illustrated field guide. Immel Publishing, London.
- Cornwall, P.B. 1946. Ancient Arabia: Explorations in Hasa, 1940-1941. Geogr. J. 107: 28-50.
- Cortes, E. 2002. Incorporating uncertainty into demographic modeling: Application to shark populations and their conservation. *Conservation Biology* 16: 1048-1062.
- Costanza, R., d'Arge, R., deGroot, R., Farber, S., Grasso, M., Hannon, B., Limberg, K., Noeem, S., O'Neill, R., Paruelo, J., Raskin, R.G., Sutton, P. and Vanden Belt, M. 1997. The value of the world ecosystem services and natural capital. *Nature* 387: 253–260.
- Coull, B.C. and Bell, S.S. 1979. Perspectives of marine meiofaunal ecology, pp. 189-216, in Livingston, R.J. (ed.). Ecological processes in coastal and marine ecosystems. Plenum Press, New York.
- Courtneay,W.R., Harig, B.C. and Loisel, G.R. 1972. Ecological monitoring of two beach nourishment projects in Broward County, Florida. *Shore and Beach* 40(2): 8–13.
- COWI. 2008. http://www.cowi.com/menu/service/WaterandEnviron ment/Waterandnaturalresourcesmanagement/Integratedwaterresour cesmanagement/Documents/EIA_QatarBahrainCauseway.pdf.
- Crossland, C.J. 1981. Seasonal growth of Acropora cf formosa and Pocillopora damicornis on a high latitude reef (Houtman Abrolhos, Western Australia). Proceedings of the 4th International Coral Reef Symposium, Vol. 1, pp. 663–667.
- Cullen-Unsworth, L. and Unsworth, R. 2013. Seagrass meadows, ecosystem services, and sustainability, environment. *Science and Policy for Sustainable Development* 55(3): 14–28.
- Culotta, W.A. and Pickwell, G.V. 1993. The venomous sea snakes: A comprehensive bibliography. Krieger Publishing Company, Malabar, Florida, USA.
- Curtis, R., Evans, G., Kinsman, DJ. and Shearman, DJ. 1963. Association of dolomite and anhydrite in the recent sediments of the Persian Gulf. *Nature* 197: 679-680.
- Dalla Via, J., Sturmbauer, C., Schonweger, G., Sotz, E., Mathekowitsch, S., Stiffer, M. and Rieger, R. 1998. Light gradients and meadow structure in Posidonia oceanica: Ecomorphological and functional correlates. *Mar. Ecol. Prog. Ser.* 163: 267–278.
- Dasgupta, S., Laplante, B., Meisner, C., Wheeler, D. and Yan, J. 2007. The impact of sea level rise on developing countries: A comparative analysis. World Bank Policy Research Working Paper 4136.
- Dauvin, J.C. 1998. The fine sand Abra alba community of the Bay of Morlaix twenty years after the Amoco Cadiz oil spill. *Marine Pollution Bulletin* 36: 669–676.



- Davenport, J. 1997. Temperature and the life-history strategies of sea turtles. *Journal of Thermal Biology* 22(6): 479-88.
- Davis, F.M. 1925. Quantitative studies on the fauna of the sea bottom. No. 2. Results of the investigations in the Southern North Sea. 1921–24. Fisheries Investigation. Series II(8): 1–50.
- Davis, J.M. and Payne, P. 1984. Supply of organic matter to the sediment in the North Sea during a spring phytoplankton bloom. *Marine Biology* 78: 315–324.
- Dawoud, M.A. and Al-Mulla, M.M. 2012. Environmental impact of seawater desalination: Arabian Gulf case study. *International Journal of Environment and Sustainability* 1(3): 22–37.
- De Clerck, O. and Coppejans, E. 1996. Marine algae of the Jubail marine wildlife sanctuary, Saudi Arabia, pp. 199–286, in Krupp, F., Abuzinada, A.H. and Nader, I.A. (eds.). A marine wildlife sanctuary for the Arabian Gulf: Environmental research and conservation following the 1991 Gulf War oil spill. NCWCD, Riyadh and Senckenberg Research Institute, Frankfurt, Germany.
- De Grave, S., Pentcheff, N.D., Ahyong, S.T., Chan, T., Crandall, K.A., Dworschak, P.C., Felder, D.L., Feldmann, R.M., Fransen, C.H.J., Goulding, L.Y.D., Lemaitre, R., Low, M.E.Y., Martim, J.W., Ng, P.K.L., Schweitzer, C.E., Tan, S.H., Tshudy, D. and Wetzer, R. 2009. A classification of living and fossil genera of Decapod Crustaceans. *Raffles Bulletin of Zoology* 21: 1-109.
- De Groot, S.J. 1986. Marine sand and gravel extraction in the North Atlantic and its potential environmental impact, with emphasis on the North Sea. *Ocean Management* 10: 21-36.
- De Jong, R., van Gelderen, P., Lindo, M. and Fernandez, J. 2005. Duabai's extreme reclamations. CEDA Dredging Days 2005 Conference, November 2-4, 2005, Rotterdam, the Netherlands.
- de la Torre-Castro, M. 2006. Humans and seagrasses in East Africa A social-ecological systems approach. Ph.D. Thesis submitted to Department of Systems Ecology, Stockholm University, Sweden.
- de la Torre-Castro, M. and Ronnback, P. 2004. Links between humans and seagrasses An example from tropical East Africa. Ocean and Coastal Management 47(7-8): 361-387.
- de Mora, S., Fowler, S.W., Wyse, E. and Azemard, S. 2004. Distribution of heavy metals in marine bivalves, fish and coastal sediments in the Gulf and Gulf of Oman. *Marine Pollution Bulletin* 49: 410-424.
- de Mora, S., Tolosa, I., Fowler, S.W., Villeneuve, J.P., Cassi, R. and Cattini, C. 2010. Distribution of petroleum hydrocarbons and organochlorinated contaminants in marine biota and coastal sediments from the ROPME Sea area during 2005. *Marine Pollution Bulletin* 60: 2323–2349.
- de Silva, A. 1994. An account of the sea snakes Serpentes: Hydrophiidae of Sri Lanka. Chapter 8, pp. 234–249, in Gopalakrishnakone, P. (ed.). Sea snake toxinology. National University of Singapore, Singapore.
- De Troch, M., Mees, J., Papadopoulos, I. and Wakwabi, E.O. 1996. Fish communities in a tropical bay (Gazi bay Kenya): Seagrass beds vs. unvegetated areas. *Netherland Journal of Zoology* 46(3-4): 236-252.
- Dean, H.K. 2008. The use of polychaetes (Annelida) as indicator species of marine pollution: A review. *Revista de Biología Tropical* 56(4): 11-38.
- Defense Mapping Agency, USA. 1975. Sailing directions for the Persian Gulf: Defense Mapping Agency. Hydrographic Center, Washington, D.C., 352 p.
- Deil, U. 1998. Coastal and sabkha vegetation, pp. 209-228, in. Ghazanfar, S.A. and Fisher, M. (eds.).Vegetation of the Arabian Peninsula.
- del Hoyo, J., Elliott, A. and Sargatal, J. (eds.). 1996. Handbook of the birds of the world.Vol. 3. Barcelona: Lynx Edicions, 821 p.
- Den Hartog, C. 1970. The sea grasses of the world. North Holland Publishing Company, Amsterdam. London, 275 p.
- DeNicola, E., Aburizaiza, O., Siddique, A., Khwaja, H. and Carpenter, D. 2015. Climate change and water scarcity: The case of Saudi Arabia. *Annals of Global Health* 81 (3): 342–353.
- Dennison, W.C., Orth, R.J., Moore, K.A., Stevenson, J.C., Carter, V., Kollar,

S., Bergstrom, P.W. and Batiuk, R.A. 1993. Assessing water quality with submersed aquatic vegetation. *Bioscience* 43: 86-94.

- Department of Marine Fisheries. 2010. Fisheries statistics of Saudi Arabia. Ministry of Agriculture, Department of Marine Fisheries.
- Desprez, M. 1992. Bilan de dix annees de suivi de l'impact biosedimentaire de l'extraction de graves marins au large de Dieppe. Comparaison avec d'autres sites. Rapport Groupe d'tude des Milieux Estuariens et Littoraux GEMEL. St Valery/Somme. (Cited in Report of the working group on the effects of extraction of marine sediments on fisheries. ICES Report No. CM 1993/E:7 Marine Environmental Quality Committee, 51-67).
- Devlin, M.J. and Brodie, J. 2005. Terrestrial discharge into the Great Barrier Reef lagoon: Nutrient behaviour in coastal waters. *Marine Pollution Bulletin* 51: 9–22.
- Diaz, R.J. 1994. Response of tidal fresh water macrobenthos to sediment disturbance. *Hydrobiologia* 278: 201–212.
- DiGiano, F.A., Miller, C.T. and Yoon, J. 1995. Dredging Elutriate Test Development. Army Engineer Waterways Experiment Station, Vicksburg, Mississippi, Contract Report D-95-1.
- Dodd Jr., C.K. 1988. Synopsis of the biological data on the loggerhead sea turtle Caretta caretta Linnaeus 1758. U.S. Fish Wildl. Serv. Biol. Rep. 88: 110.
- Dodd, R.S., Blasco, F., Rafii, Z.A. and Torquebiau, E. 1999. Mangroves of the United Arab Emirates: Ecotypic diversity in cuticular waxes at the bioclimatic extreme. *Aquatic Botany* 63: 291–304.
- Dodson, N.J. 2005. Geomorphology, sediment sources, and accumulation rates on Arabian intertidal flats: Determined from an oil spill along the northeast coast of Saudi Arabia. M.S. Thesis, University of South Carolina, Columbia, SC, USA, 113 p.
- Doney, S.C., Ruckelshaus, M., Duffy, J.E., Barry J.P., Chan, F., English, C.A., Galindo, H.M., Grebmeier, J.M., Hollowed, A.B., Knowlton, N., Polovina, J., Rabalais, N.N., Sydeman, W.J. and Talley, L.D. 2011. Climate change impacts on marine ecosystems. *Annu. Rev. Mar. Sci.* 4: 11–37.
- Doody, J.P. 1992. Sea defense and nature conservation: Threat or opportunity: Aquatic conservation. *Marine and Freshwater Ecosystems* 2(3): 275–283.
- Dorgham, M.M. 2013. Plankton research in the ROPME Sea Area, achievements and gaps. *International Journal of Environmental Research* 7(3): 767-778.
- Dorgham, M.M., Abdel-Aziz, N.E. and El-Sherbiny, M.O. 2008. Zooplankton in the ROPME Sea Area, Winter 2006. Report to ROPME, Safat, Kuwait, 259 p.
- Dorgham, M.M., El-Samra, M.I. and Moustafa, T.H. 1987. Phytoplankton in an area of multi-polluting factors west of Alexandria, Egypt. *Qatar Univ. Sci. Bull.* 7: 393-419.
- Downing, N. 1985. Coral reef communities in an extreme environment: The northwestern Arabian Gulf. Proceedings of the 5th International Coral Reef Congress, Vol. 6, pp. 343-348.
- Downing, N. 1988. The coral reefs and coral islands of Kuwait. Proc. ROPME Workshop Coastal Area Devel. GC-5/006, pp. 74–77.
- Downing, N. 1992. Kuwait's coral reefs: What future after the Gulf war? 7th International Coral Reef Symposium, *Guam 2*: 959–968.
- Downing, N. and Roberts, C. 1993. Has the Gulf War affected coral reefs of the Northwestern Gulf? *Marine Pollution Bulletin* 27: 149–156.
- Downing, N. and El-Zahr, C.R., 1987. Gut evacuation and filling rates in the rock-boring sea urchin, Echinometra mathaei. *Bull. Mar. Sci.* 41: 579-584.
- Downs, C.A., Richmond, R.H., Mendiola, W.J., Rougee, L. and Ostrander, G.K. 2006. Cellular physiological effects of the MV Kyowa Violet fuel-oil spill on the hard coral, Porites lobata. *Environ Toxicol Chem* 25: 3171-3180.
- Drechsler, P. 2011. Places of contact, spheres of interaction: The 'Ubaid phenomenon in the central Gulf area as seen from a first season of



reinvestigations at Dosariyah (Dawsariyyah), Eastern Province, Saudi Arabia. Proc. Semin. *Arab. Stud.* 41:69-82.

- Duarte, C.M. 1990. Seagrass nutrient content. Mar. Ecol. Progr. Ser. 67: 201-207.
- Duarte, C.M. 1992. Nutrient concentration of aquatic plants: Patterns across species. *Limnology and Oceanography* 37: 882-889.
- Duarte, C.M. 1995. Submerged aquatic vegetation in relation to different nutrient regimes. *Ophelia (Dinamarca)* 41: 87-112.
- Duarte, C.M. 2002. The future of seagrass meadows. *Environmental Conservation* 29: 192–206.
- Duarte, C.M. 2010. Marine biodiversity and ecosystem services: An elusive link. Journal of Experimental Marine Biology and Ecology 250: 117-131.
- Duarte, C.M. and Chiscano, C.L. 1999. Seagrass biomass and production: A reassessment. *Aquatic Botany* 65: 159-174.
- Duarte, C.M., Losada, I.J., Hendriks, I.E., Mazarrasa, I. and Marbà, N. 2013. The role of coastal plant communities for climate change mitigation and adaptation. *Nature Climate Change* 3: 961–968.
- Duarte, C.M., Marbà, N., Gacia, E., Fourqurean, J.W., Beggins, J., Barrón, C. and Apostolaki, E.T. 2010. Seagrass community metabolism: Assessing the carbon sink capacity of seagrass meadows, *Global Biogeochemical Cycles* 24(4).
- Duarte, C.M., Middelburg, J.J. and Caraco, N. 2005. Major role of marine vegetation on the oceanic carbon cycle. *Biogeosciences* 2(1): 1-8.
- Duffy, J.E. 2006. Biodiversity and the functioning of seagrass ecosystems. *Marine Ecology Progress Series* 311: 233–250.
- Dunson, W.A. 1975. The biology of sea snakes. University Park Press, Baltimore.
- Dunson, W.A. and Ehlert, G.W. 1971. Effects of temperature, salinity, and surface water flow on distribution of the sea snake Pelamis. *Limnology and Oceanography* 16: 845-853.
- Dunton, K.H. 1990. Production ecology of Ruppia maritima L. s.l. and Halodule wrightii Aschers. in two subtropical estuaries. *J. Exp. Mar. Biol. Ecol.* 143: 147-164.
- Durako, M.J., Kenworthy, W.J., Fatemy, S.M.R., Valavi, H. and Thayer, G.W. 1993. Assessment of the toxicity of Kuwait crude oil on the photosynthesis and respiration of seagrasses of the Northern Gulf. *Marine Pollution Bulletin* 27: 223–227.
- Ealey, T.A., Holmes, P., Abu Sitta, H., Kelly, P. and Williams, I. 1999. Lagoon residential and recreational developments case study 1: Al Khaleej Village, Saudi Arabia. *Environmental Studies* 3: 615-633.
- Eapen, P.K. 1982. Fisheries of Saudi Arabia. Ministry of Agriculture and Water, Agriculture Research Department.
- Eckert, K.L., Wallace, B.P., Frazier, J.G., Eckert, S.A. and Pritchard, P.C.H. 2012. Synopsis of the biological data on the leatherback sea turtle (Dermochelys coriacea). U.S. Fish and Wildlife Service, Biological Technical Publication. BTP-R4015-2012, Washington, D.C.
- Edmunds, P.J. and Carpenter, R.C. 2001. Recovery of Diadema antillarum reduces macroalgal cover and increases abundance of juvenile corals on a Caribbean reef. *Proc Natl Acad Sci USA* 98: 5067-5071.
- Eftekhar, M., Savari, A., Rezia, H., Mahoori, A.R. and Zare, R. 2011. Temporal and spatial distribution of Urochordata around Hormuz Island, the RSA. Iran. *Scient. Disher. J.* 20: 159–166.
- Eghtesadi-Araghi, P. 2011. Coral reefs in the Persian Gulf and Oman Sea: An integrated perspective on some important stressors. *Journal of Fisheries and Aquatic Science* 6: 48.
- Einoder, L.D. 2009. A review of the use of seabirds as indicators in fisheries and ecosystem management. *Fisheries Research* 95: 6-13.
- Eisler, R. 2000. Handbook of chemical risk assessment health hazards to humans, plants, and animals. Vol. 1-3, CRC Press, Boca Raton, Florida, USA.
- El Samra, M.I. 1988. Chemical observations in the Arabian Gulf and the Gulf of Oman. *Arab Gulf Journal of Scientific Research. Special publication* 6(2): 205–215.
- El Samra, M.I., Emara, H.I. and Shunbo, E. 1986. Dissolved petroleum

hydrocarbon in the northwestern Arabian Gulf. Mar. Poll. Bull. 17: 65-68.

- El-Amry, M. 1998. Population structure, demography and life tables of Avicennia marina (Forsk.) Vierh. at sites on the eastern and western coasts of the United Arab Emirates. *Marine and Freshwater Research* 49: 303–308.
- El-Ghonemy, A.A. 1985. Ecology and flora of Al Ain region. Vol. 1: Ecology and monocotyledons Al Ain. The University of the United Arab Emirates Al-Wahda Printing Press.
- El-Gindy, A.A.H. and Dorgham, M.M. 1992. Interrelations of phytoplankton, chlorophyll and physicochemical factors in Arabian Gulf of Oman during summer. *Ind. J. Mar. Sci.*, 21: 251–267.
- Elhakeem, A., Elshorbagy, W. and Bleninger, T. 2015. Long-term hydrodynamic modeling of the Arabian Gulf. *Marine Pollution Bulletin* 94(1-2): 19-36.
- El-Raey, M. 2009. Coastal Areas, pp. 47–62, in Tolba, M.K. and Saab, N.W. (eds.). Arab environment: Climate change. Impact of climate change on Arab countries. Arab Forum for Environment and Development (AFED).
- El-Serehy, H.A. 1999. Species composition and community structure of zooplankton in the Emirates coastal water on the RSA. J. Union Arab Biol. 12: 113-125.
- Elshorbagy, W., Azam, M.H. and Taguchi, K. 2006. Hydrodynamic characterization and modelling of the Arabian Gulf. *ASCE J. Water Way Ports Coastal Ocean Eng.* 132: 47–56.
- Emery, K.O. 1956. Sediments and water of the Persian Gulf. Bulletin of the American Association of Petroleum Geologists 40: 2354-2383.
- Engler, R.E. 2012. The complex interaction between marine debris and toxic chemicals in the ocean. *Environmental Science and Technology* 46: 12302–12315.
- Enomoto, Y. 1971. Oceanographic survey and biological study of shrimp in the waters adjacent to the eastern coasts of the State of Kuwait. *Bulletin of Tokai Regional Fisheries Research Laboratory* 66: 1-74.
- Enríquez, S., Agustí, S. and Duarte, C.M. 1994. Light absorption by marine macrophytes. *Oecologia* 98: 121–129.
- Erftemeijer, P.A. and Lewis, R.R.R. 2006. Environmental impacts of dredging on seagrass: A review. *Mar. Pollut. Bull.* 52: 1553-1572.
- Erftemeijer, P.L., Riegl, B., Hoeksema, B.W. and Todd, P.A. 2012. Environmental impacts of dredging and other sediment disturbances on corals: A review. *Marine Pollution Bulletin* 64: 1737–1765.
- Erftenmeijer, P.L.A. and Shuail, D.A. 2012. Seagrass habitats in the Arabian Gulf: Distribution, tolerance thresholds and threats. *Aquatic Ecosystem Health and Management* 15: 73–83.
- Eskoubi, K.M. and Al Aila, A. 1985. Thaj excavations, second season, 1404/1984. *Atlal* 9: 41-53.
- Essen, M. 1996. A survey of the fisheries in the Jubail marine wildlife sanctuary, pp. 459-479, in Krupp, F, Abuzinada, A.H. and Nader, I.A. (eds.). A marine wildlife sanctuary for the Arabian Gulf. Environmental research and conservation following the 1991 Gulf War oil spill. NCWCD, Riyadh and Senckenberg Research Institute, Frankfurt aM, Germany.
- Euzen, O. 1987. Food habits and diet composition of some fish of Kuwait. *Kuwait Bulletin of Marine Science* 9: 65–85.
- Evans, G., Murray, J.W., Biggs, H.E.J., Bate, R. and Bush, P.R. 1973. The oceanography, ecology, sedimentology and geomorphology of the Trucial Coast barrier island complex, Persian Gulf, pp. 233–277, in Purser, B.H. (ed.). The Persian Gulf. Springer-Verlag, New York.
- Evans, G. and Kirkham, A. 2002. The Abu Dhabi sabkhat. Distribution of sabkhat in the Arabian Peninsula and adjacent countries, p. 353, in Barth, H-J. and Böer, B. (eds.). Sabkha ecosystems. Kluwer Academic Publishers.
- Evans, G., Kendall, C.G. and Skipwith, P.A. 1964. Origin of the coastal flats, the sabkha of the Trucial Coast, Persian Gulf. *Nature* 202(4934): 759-761.
- Evans, G., Kirkham, A. and Carter, R.A. 2002 Quaternary development



of the United Arab Emirates coast: New evidence from Marawah Island, Abu Dhabi. *GeoArabia* 7(3): 441-458.

- Evans, M.I. (ed.). 1994. Important bird areas of the Middle East. BirdLife Conservation Series No. 2, BirdLife International, Cambridge, U.K.
- Evans, M.I., Symens, P. and Pilcher, C.W.T. 1993. Short-term damage to coastal bird's populations in Saudi Arabia and Kuwait following the 1991 Gulf War. *Marine Pollution Bulletin* 27: 157-161.
- Evans-Roberts, DJ. 1979. Tides in the Persian Gulf. *Consulting Engineer* 43(6): 46-48.
- EVS. 1997. Release of contaminants from resuspended particulate matter. White Paper, EVS.
- Fabi, G., Grati, F., Puletti, M. and Scarcella, G. 2004. Effects on fish community induced by installation of two gas platforms in the Adriatic Seaf. *Mar. Ecol. Prog. Ser.* 273: 187-197.
- Fabry, V.J., Seibel, B.A., Feely, R.A. and Orr, J.C. 2008. Impacts of ocean acidification on marine fauna and ecosystem processes. *ICES Journal* of *Marine Science* 65: 414–432.
- Facey, W. 1994. The story of the Eastern Province of Saudi Arabia. Stacey International, London.
- Fadlallah, Y.H. and Lindo, R.T. 1988. Contrasting cycles of reproduction in Stylophora pistillata from the Red Sea and the Arabian Gulf, with emphasis on temperature. Proceedings of the 6th International Coral Reef Symposium, August 8–12, 1988, Townsville, Australia, Vol. 3, pp. 225–230.
- Fadlallah, Y.H., Allen, K.W. and Estudillo, R.A. 1995. Mortality of shallow reef corals in the western Arabian Gulf following aerial exposure in winter. *Coral Reefs* 14: 99–107.
- Fadlallah, Y.H., Eakin, M., Allen, K., Rahim, R., Reaka-Kudla, M. and Earle, S. 1993. Reef coral distribution and reproduction, community structure, and reef health (Qatar, Bahrain, Saudi Arabia, Kuwait): Results of the RIV *Mt. Mitchell* Cruise. Proceedings of the Scientific Workshop on the Results of the *Mt. Mitchell* Cruise in the ROPME Sea Area. January 1993, Kuwait, pp. 1–26.
- FAO. 1982. Assessment of the shrimp stocks of the west coast of the Gulf between Iran and the Arabian Peninsula. Fisheries Development in the Gulf. FI:DP/RAB/80/015.
- FAO. 2004. Fishery and aquaculture country profiles. Saudi Arabia, in FAO Fisheries and Aquaculture Department (online).
- FAO. 2006. Review of the state of world marine capture fisheries management: Indian Ocean. FAO Fisheries Technical Paper. No: 488,458 p.
- Farooque, A.M., Jamaluddin, A.T.M., Al-Reweli, A.R., Jalaluddin, P.A.M., Al-Marwani, S.M., Al-Mobayed, A.A. and Qasim, A.H. 2008. Parametric analyses of energy consumptions and losses in SWCC SWRO plants utilizing energy recovery devices. *Desalination* 219: 137-159.
- Fath, H., Sadik, A. and Mezhera, T. 2013. Present and future trend in the production and energy consumption of desalinated water in GCC countries. *Int. J. of Thermal and Environmental Engineering* 5(2): 155-165.
- Fauvelot, C. and Borsa, P. 2011. Patterns of genetic isolation in a widely distributed pelagic fish, the narrow-barred Spanish mackerel (Scomberomorus commerson). *Biological Journal of the Linnean Society* 104: 886–902.
- Faye, B. 1993. Mangrove, sécheresse et dromadaire. Sécheresse 4: 47-55.
- Feary, D.A., Burt, J.A., Bauman, A.G., Usseglio, P., Sale, P.F. and Cavalcante, G.H. 2010. Fish communities on the world's warmest reefs: What can they tell us about the effects of climate change in the future? *Journal of Fish Biology* 77: 1931-1947.
- Feary, D.A., Burt, J.A. and Bartholomew, A. 2011. Artificial marine habitats in the Arabian Gulf: Review of current use, benefits and management implications. *Ocean and Coastal Management* 54: 742–749.
- Feary, D.A., Burt, J.A., Bauman, A.G., Al Hazeem, S., Abdel-Moati, M.A., Al-Khalifa, K.A., Anderson, D.M., Amos, C., Baker, A. and Bartholomew, A. 2013. Critical research needs for identifying future

changes in Gulf coral reef ecosystems. *Marine Pollution Bulletin* 72: 406-416.

- Fenaux, R. 1973. Appendicularia from the Indian Ocean, the Red Sea and the Persian Gulf, pp. 409–414, in Zeirtzschel, B. (ed.). Ecological studies, analysis and synthesis. Vol. 3. Biology of the Indian Ocean. Springer Verlag, Berlin.
- Fenchel, T. 1969. The ecology of marine macrobenthos. IV. Structure and function of the benthic ecosystem, its chemical and physical factors and the microfauna communities with special reference to the ciliated protozoa. *Ophelia* 6: 1–182.
- Fergusson, I.K., Compagno, L.J.V. and Marks, M. 2000. Predation by white sharks Carcharodon carcharias (Chondrichthyes: Lamnidae) upon chelonians, with new records from the Mediterranean Sea and a first record of the ocean sunfish Mola mola (Osteichthyes: Molidae) as stomach contents. *Environmental Biology of Fishes* 58: 447–453.
- Fernandez-Tajes, J., Florez, F., Pereira, S., Rabade, T., Laffon, B. and Mendez, J. 2011. Use of three bivalve species for biomonitoring a polluted estuarine environment. *Environmental Monitoring and Assessment* 177(1-4): 289-300.
- Fernández-Torquemada, Y., Gónzalez-Correa, J.M. and Sánchez-Lizaso, J.L. 2012. Echinoderms as indicators of brine discharge impacts. *Desalination and Water Treatment* 51(1-3): 567-573.
- Feyrer, F., Newman, K., Nobriga, M. and Sommer, T. 2010. Modeling the effects of future outflow on the abiotic habitat of an imperiled estuarine fish. *Estuaries and Coasts*. Published online. September 2010.
- Ficetola, G.F. 2008. Impacts of human activities and predators on the nest success of the hawksbill turtle, Eretmochelys imbricata, in the Arabian Gulf. *Chelonian Conservation and Biology* 7(2): 255–257.
- Ficetola, G.F. 2007. The influence of beach features on nesting of the hawksbill turtle Eretmochelys imbricata in the Arabian Gulf. Oryx 41: 402-405.
- Field, C.B., Behrenfeld, M.J., Randerson, J.T. and Falkowski, P. 1998. Primary production of the biosphere: Integrating terrestrial and oceanic components. *Science* 281(5374): 237–240.
- Field, R.F.2005. Reef fishes: UAE and Gulf of Oman. Motivate Publishing.
- Fischlin, A., Midgley, G.F., Price, J., Leemans, R., Gopal, B., Turley, C., Rounsevell, M., Dube, O., Tarazona, J. and Velichko, A. 2007. Ecosystems, their properties, goods and services, pp. 211-272, in Climate change 2007: Impacts, adaptation and vulnerability. Contribution of Working Group II to the 4th Assessment Report of the Intergovernmental Panel on Climate Change. Cambridge University Press, Cambridge.
- Fish, M.R., Cote, I.M., Gill, J.A., Jones, A.P., Renshoff, S. and Watkinson, A.R. 2005. Predicting the impact of sea level rise on Caribbean Sea turtle nesting habitat. *Conservation Biology* 19(2): 482-491.
- Fishelson, L. 1973. Ecology of coral reefs in the Gulf of Aqaba (Red Sea) influenced by pollution. *Oecologia* 12: 55-67.
- Fonseca, M.S. 1989. Sediment stabilisation by Halophila decipiens in comparison to other seagrasses. *Estuarine Coastal and Shelf Science* 17: 367–380.
- Fonseca, M.S. and Fisher, J.S. 1986. A comparison of canopy friction and sediment movement between four species of seagrasses with reference to their ecology and restoration. *Marine Ecology Progressive Series* 29: 15-22.
- Fookes, P.G., French, W.J. and Rice, M.N. 1985. The influence of ground and ground water geochemistry on construction in the Middle East. *Quarterly Journal of Engrg. Geology* 18: 101–128.
- Forcada, J., Hammond, P.S. and Aguilar, A. 1999. Status of the Mediterranean monk seal Monachus monachus in the western Sahara and the implications of a mass mortality event. *Marine Ecology Progress Series* 188: 249–261.
- Ford, E. 1923. Animal communities of the level sea bottom in the waters adjacent to Plymouth. *Journal of the Marine Biological Association of the United Kingdom* 13: 164–224.
- Forster, S. and Graf, G. 1995. Impact of irrigation on oxygen flux into



the sediment: Intermittent pumping by Callianassa subterranea and "piston pumping" by Lanice conchilega. *Marine Biology* 123: 246-335.

- Foster, N.M., Hudson, M.D., Bray, S. and Nicholls, R.J. 2013. Intertidal mud flat and salt marsh conservation and sustainable use in the U.K.: A review. *Journal of Environmental Management* 126: 96-104.
- Fouda, M.M. 1995. Status of mangrove resources in the Sultanate of Oman. Journal of the Faculty of Science, UAE University 8: 149-168.
- Fowler, S.W. 1985. Coastal baseline studies of pollutants in Bahrain, UAE and Oman, pp. 155–180, in Proceedings of a regional symposium for the evaluation of the marine pollution monitoring and research programmes, ROPME/GC-4/2, Al-Ain, UAE.
- Fowler, S.W. 1993. Pollution in the Gulf: Monitoring the marine environment. *IAEA Bull*. 35: 9–13.
- Fowler, S.W. and Knauer, G.A. 1986. Role of large particles in the transport of elements and organic compounds through the oceanic water column. *Progress in Oceanography* 16: 147–194.
- Fowler, S.W., Readman, J.W., Oregioni, B., Villeneuve, J.P. and Mckay, K. 1993. Petroleum hydrocarbons and trace metals in nearshore Gulf sediments and biota before and after the 1991 War: An assessment of temporal and spatial trends. *Marine Pollution Bulletin* 27: 171-182.
- Franks, J. 2000. A review: Pelagic fishes at petroleum platforms in the Northern Gulf of Mexico; diversity, interrelationships, and perspective, in: Pêche Thonière et Dispositifs de Concentration de Poissons, Caribbean-Martinique, October 15-19, 1999, pp. 502-515.
- Frazzetta, T.H. 1994. Feeding mechanisms in sharks and other elasmobranchs, pp. 31-57, in Bels,V.L., Chardon, M. and Vandewalle, P. (eds.). Biomechanics of feeding in vertebrates. Springer Berlin Heidelberg.
- Frisk, M.G., Miller, T.J. and Fogarty, M.J. 2001. Estimation and analysis of biological parameters in elasmobranch fishes: A comparative life history study. *Canadian Journal of Fisheries and Aquatic Science* 58: 969– 981.
- Froese, R. and Pauly, D. (eds.). 1999. FishBase 99: Concepts, design and data sources. ICLARM, Manila.
- Frontier, S. 1963. Zooplankton récolté en Mer d'Arabie, golfe Persique et golfe d'Aden (3° campagne océanographique du "Commandant Robert Giraud") : 1ère partie : données générales, répartition quantitative. Cah. ORSTOM. *Série Océanographie* 6: 17-29.
- Frost, T.M., Carpenter, S.R., Ives, A.R. and Kratz, T.K. 1995. Species compensation and complementarity in ecosystem function, pp. 224–239, in Jones, C. and Lawton, J. Linking species and ecosystems. Chapman and Hall, New York.
- Fry, G.C., Milton, D.A. and Wassenberg, T.J. 2001. The reproductive biology and diet of sea snake bycatch of prawn trawling in northern Australia: Characteristics important for assessing the impacts on populations. *Pacific Conservation Biology* 7: 55-73.
- Fuentes, M.M.P.B., Limpus, C.J. and Hamann, M. 2011. Vulnerability of sea turtle nesting grounds to climate change. *Global Change Biology* 17(1): 140-153.
- Furnestin, M.L. and Codaccioni, J.C. 1968. Chaetognathes du Nord-Ouest de l'Océan Indien (golfe d'Aden, Mer d'Arabie, golfe d'Oman, golfe Persique). Cahiers ORSTOM. Série Océanographie 6(1): 143–171.
- Gab-Alla, A.A-F.A. 2008. Distribution of the sea squirt Ecteinascidia thurstoni Herdman, 1890 (Ascidiacea: Perophoridae) along Suez Canal and Egyptian Red Sea coasts. *Oceanologia* 50: 239-253.
- Gallagher, M.D., Scott, D.A., Ormond, R.F.G., Connor, R.J. and Jennings, M.C. 1984. The distribution and conservation of seabirds breeding on the coasts and islands of Iran and Arabia. *ICBP Technical Publication* 2: 421-456.
- Gallegos, C.L., Correll, D.L. and Pierce, J.W. 1990. Modeling spectral diffuse attenuation, absorption, and scattering coefficients in a turbid estuary. *Limnol. Oceanogr.* 35: 1486–1502.
- Garrison, D.L., Gowing, M.M., Hughes, M.P., Campbell, L., Caron, D.A., Dennett, M.R., Shalapyonok, A., Olson, R.J., Landry, M.R., Brown,

S.L., Liu, H.B., Azam, F., Steward, G.F., Ducklow, H.W. and Smith, D.C. 2000. Microbial food web structure in the Arabian Sea: A US JGOFS study. *Deep Sea Research II* 47: 1387-1422.

- Gasperetti, J. 1988. Snakes of the Arabia, pp. 169–450, in Büttiker, W. and Krump, F. (eds.). Fauna of Saudi Arabia.Vol. 9. National Commission for Wildlife Conservation and Development, Riyadh, Saudi Arabia.
- Gasperetti, J., Stimson, A., Miller, J.D., Ross, J.P. and Gasperetti, P. 1993. Turtles of Arabia, pp. 170–367, in Büttiker, W. and Krump, F. (eds.). Fauna of Saudi Arabia. Vol. 13. National Commission for Wildlife Conservation and Development, Riyadh, Saudi Arabia.
- Gattuso, J-P., Gentili, B., Duarte, C.M., Kleypas, J.A., Middelburg, J.J. and Antoine, D. 2006. Light availability in the coastal ocean: Impact on the distribution of benthic photosynthetic organisms and their contribution to primary production. *Biogeosciences* 3: 489-513.
- Gavish, E. 1974. Geochemistry and mineralogy of a recent sabkha along the coast of Sinai, Gulf of Suez. *Sedimentology* 21: 397-414.
- Gazdar, M., Potts, D.T. and Livingstone, A. 1984. Excavations at Thaj. *Atlal* 8: 55-108.
- George, J. and John, D. 2000. The coral reefs of Abu Dhabi, United Arab Emirates: Past, present and future, in Proc 2nd Arab Int Conf Exhib Environment Biotechnol (Coastal Habitats), Abu Dhabi, UAE.
- George, J.D. 2012. Reef-associated macroinvertebrates of the SE Gulf, pp. 253–308, in Riegl, B.M. and Purkis, S.J. (eds.). Coral reefs of the Gulf Adaptation to climatic extremes. Springer, New York.
- Geraci, J.R. and St.Aubin, J. (eds.). 1988. Synthesis of effects of oil on marine mammals. OCS Study, MMS 88-0049. Minerals Management Service, Atlantic OCS Region, 142 p.
- Gerdes, G., Spira, J. and Dimentman, C. 1985. The fauna of the Gavish Sabkha and the Solar Lake — A comparative study, pp. 322-345, in Friedman, G.M. and Krumbein, W.E. (eds.). Hypersaline ecosystems. The Gavish Sabkha, *Ecological Studies* 53, Springer Verlag.
- Gerges, M.A. 1993. On the impacts of the 1991 Gulf War on the environment of the region: General observations. *Marine Pollution Bulletin* 27: 305–314.
- Gerlach, S.A. 1971. On the importance of marine meiofauna for benthos communities. *Oecologia* 6: 176-190.
- Gesteira, J.L.G. and Dauvin, J.C. 2000. Amphipods are good bioindicators of the impact of oil spills on soft bottom macrobenthic communities. *Marine Pollution Bulletin* 40: 1017–1027.
- Getter, C.D., Ballou, T.G. and Dahlin, J.A. 1983. Preliminary results of laboratory testing of oil and dispersants on mangroves. Proc. 1983 Oil Spill Conf., San Antonio, Texas. *American Petroleum Institute* 4356: 535–540.
- Getter, C.D., Ballou, T.G. and Koons, C.B. 1985. Effects of dispersed oil on mangroves — Synthesis of a seven year study. *Marine Pollution Bulletin* 16: 318–324.
- Ghazanfar, S.A. 1998. Plants of economic importance, pp. 241-264, in Ghazanfar, S.A. and Fisher, M. (eds.). Vegetation of the Arabian Peninsula. Kluwer Acadimic Publishers. Geobotany 25.
- Ghazanfar, S.A. 2002. The Sabkha vegetation of Oman, pp. 99-107, in Barth, H-J. and Boer, B. (eds.). Sabkha ecosystems. Kluwer Academic Publishers.
- Ghazanfar, S.A. 2006. Sabkhat regions of Iraq, pp. 211–217, in Khan, M.A., Boer, B., Kust, G.A. and Barth, H–J. (eds.). Sabkha ecosystems.Vol. II: West and Central Asia. Springer.
- Ghazvineh, L., Valinassab, T., Savari, A. and Ghobadiyan, F. 2012. Reproductive biology of the pharaoh cuttle Sepia pharaonis in the Persian Gulf. *World Journal of Fish and Marine Sciences* 4(3): 313-319.
- Ghobashy, A.F.A., Noue El-Din, N.M. and El-Sadah, S. 1994. On zooplankton in Qatari waters. *Journal of Egyptian and German Society. Zoopl.* 15: 325-345.
- Giangranade, A., Licciano, M. and Musco, L. 2005. Polychaetes as environmental indicators revisited. *Marine Pollution Bulletin* 50: 1153– 1162.
- Gibson, V.R., Grice, G.D. and Graham, S.J. 1980. Zooplankton investigations



in Gulf waters North and South of the Strait of Hormuz. Proceedings of a symposium on coastal and marine environment of the Red Sea, Gulf of Aden and Tropical Western Ocean, Vol. 3: 17–30.

- Gillett, M. and Gillett, P. 2002. A winter survey of insects and other terrestrial invertebrates on Marawah Island, Abu Dhabi. *Tribulus* 12(2): 12-19.
- Glaser, M. 2003. Interrelations between mangrove ecosystem, local economy and social sustainability in Caeté Estuary, North Brazil. *Wetlands Ecology and Management* 11: 265–272.
- Gleick, P.H. 2009. The world's water 2008-2009. Pacific Institute for Studies in Development, Environment and Security. Inland Press, Washington, D.C.
- Glodek, G.S. and Voris, H.K. 1982. Marine snake diets: Prey composition, diversity and overlap. *Copeia* 1982: 661-666.
- Glynn, P.W. 1990. Feeding ecology of selected coral-reef macroconsumers: Patterns and effects on coral community structure. *Ecosystems of the World* 25: 365-400.
- Glynn, P.W., Wellington, G.M. and Birkeland, C. 1979. Coral reef growth in the Galapagos: Limitation by sea urchins. *Science* 203(4375): 47-49.
- Goatley, C., Hoey, A. and Bellwood, D. 2012. The role of turtles as coral reef macroherbivores. *PLoS ONE* 7(6): e39979.
- Gopalakrishnakone, P. 1994. Sea snake toxinology. Singapore University Press, Singapore.
- Goubanov, E.P. and Shleib, N.A. (eds.). 1980. Sharks of the Arabian Gulf. Ministry of Public Works, Agricultural Department, Fisheries Divisions, Kuwait.
- Grabe, S.A., Price, W.W., Abdulqader, E.A.A. and Heard, R.W.J. 2004. Shallow water Mysida (Crustacea: Mysidacea) of Bahrain (RSA): Species composition, abundance and life history characteristics of selected species. *J. Nat. Hist.* 28: 2315–2329.
- Graham, J.B., Rubinoff, I. and Hecht, M.K. 1971. Temperature physiology of the sea snake Pelamis platurus: An index of iits colonization potential in the Atlantic Ocean. *Proceedings of the National Academy of Sciences* 68: 1360–1363.
- Grandcourt, E.M. 2012. Reef fish and fisheries in the Gulf, in Riegl, B.M. and Purkis, S.J. (eds.). *Coral Reefs of the Gulf* 3: 127-161. Springer, the Netherlands.
- Grandcourt, E.M., Al Abdessalaam, T.Z., Francis, F. and Al Shamsi, A.T. 2005b. Population biology and assessment of the orange-spotted grouper, Epinephelus coioides (Hamilton 1822), in the southern Arabian Gulf. *Fisheries Research* 74: 55-68.
- Grandcourt, E.M., Al Abdessalaam, T.Z., Francis, F. and Al Shamsi, A.T. 2005a. Preliminary assessment of the biology and fishery for the narrow-barred Spanish mackerel, Scombomorus commerson (Lacépède, 1800), in the southern Arabian Gulf. *Fisheries Science* 76: 277-290.
- Grasshoff, K. 1976. Review of hydrographic and productivity conditions in the Gulf region. UNESCO Tech. Pap. *Marine Sci.* 26: 39-62.
- Grasshoff, K., Kremling, K. and Ehrhardt, M. (eds.). 1999. Methods of sea water analysis. 3rd edition, 600 p., WILEY-VCH Verlag GmbH, Germany.
- Grech, A., Chartrand-Miller, K., Erftemeijer, P., Fonseca, M., McKenzie, L., Rasheed, M., Taylor, H. and Coles, R. 2012. A comparison of threats, vulnerabilities and management approaches in global seagrass bioregions. *Environ. Res. Lett.* 7(2): 024006.
- Green, E.P. and Short, F.T. 2003. World atlas of seagrasses. Prepared by the UNEP World Conservation Monitoring Centre, University of California Press, Berkeley, CA, USA, 298 p.
- Green, T.N., Mahmoodurrahman, M. and Al-Tisan, I. 2009. Investigation of the cause of dead fish trapped in intake travelling screen and pollutants in MSF/SWRO intake water, Al-Jubail desalination plants. SWCC Saline Water Desalination Research Institute's Technical Report 3805/090001, 27 p.
- Green, T.N., Mahmoodurrahman, M., Al-Tisan, I. and Al-Nomazi, M. 2010. Plankton blooms affect desalination processes in Al-Jubail

SWCC plants. Proceedings of the 9th Gulf Water Conference, Sultanate of Oman, March 22-25, 11 p.

- Greenlee, L.F., Lawler, D.F., Freeman, B.D., Marrot, B. and Moulin, P. 2009. Reverse osmosis desalination: Water sources, technology, and today's challenges. *Water Research* 43(9): 2317–2348.
- Gregory, G. and Al-Suhaibany, A. 2011. Chapter 10. Marine and coastal birds, pp. 17-32, in Abdulkader, K.A. and Loughland, R.A. (eds.). Marine atlas of the Saudi Arabian waters of the Arabian Gulf. Published by Saudi Aramco, Dhahran, Saudi Arabia.
- Gregory, M. 2009. Environmental implications of plastic debris in marine settings Entanglement, ingestion, smothering, hangers on, hitchhiking and alien invasions. *Philos. Trans. R. Soc. Lond. B Biol. Sci.* 364(1526): 2013–2025.
- Greve, T.M. and Binzer, T. 2004. Which factors regulate seagrass growth and distribution. European seagrasses: An introduction to monitoring and management. Monitoring and Managing of European Seagrasses Project (M&MS), pp. 19–23.
- Griffin, G.M. 1975. Dredging in the Florida Keys. Case history of a typical dredge fill project in the northern Florida Keys. Effects on water clarity, sedimentation rates and biota. Pub. 33. pp. 1–87. Harbor Branch Foundation, Florida.
- Grimwood, C. 1983. Effects of dredging on adjacent water. ASCE Journal of Environmental Engineering 109(1): 47-65.
- Groom, N. 1982. Gerrha A "lost" Arabian city. Atlal 6: 97-108.
- Guidetti, P., Modena, M., Mesa, G.L. and Vacchi, M. 2000. Composition, abundance and stratification of macrobenthos in the marine area impacted by tar aggregates derived from the Haven oil spill (Ligurian Sea, Italy). *Marine Pollution Bulletin* 40: 1161–1166.
- Gunderson, L.H. 2001. Managing surprising ecosystems in southern Florida. *Ecological Economic* 37: 371–378.
- Günther, A. 1874. A contribution to the fauna of the River Tigris. *Annals* and Magazine of Natural History 4: 36–38.
- Gutiérrez, J.L., Jones, C.G., Byers, J.E., Arkema, K.K., Berkenbusch, K., Commito, J.A., Duarte, C.M., Hacker, S.D., Lambrinos, J.G., Hendriks, I.E., Hogarth, P.J., Palomo, M.G. and Wild, C. 2011. Physical ecosystem engineers and the functioning of estuaries and coasts, pp. 53–81, in Wolanski, E. and McLusky, D.S. (eds.). *Treatise on Estuarine and Coastal Science*, Vol. 7, Academic Press, Waltham.
- Gutterman, Y. 1993. Seed germination in desert plants. Springer-Verlag.
- Haapkyla, J., Ramade, F. and Salvat, B. 2007. Oil pollution on coral reefs: A review of the state of knowledge and management needs. *Vie et Milieu* 57: 95–111.
- Habbashi,B.B., Najeeb,F.and Faraj,M. 1992. Distribution of phytoplankton cell abundance of chlorophyll with certain environmental factors in the ROPME Sea Areas. Scientific Workshop on Results of the R/V *Mt. Mitchell* Cruise, January 24-28. Kuwait.
- Ul-Hassan, H. 1992. Immigration of Metapenaeus stebbingi, Metapenaeus affinis and Metapenaeus monoceros juveniles in the creeks and backwaters near Karachi. *Pakistan Journal of Scientific and Industrial Research* 35 (5): 190-194.
- Hale, J.A., Cormack, C.D., Cotsapas, L., Montello, T.M., Langman, O., Gabriel, J.J. and Michel, J. 2011. Relationships between key indicators of environmental condition and degrees of oiling in sediments in salt marsh habitats: A balance between contamination and ecological recovery by natural processes. Proceedings of the 2011 International Oil Spill Conference, 12 p.
- Hall, S.J. 1994. Physical disturbance and marine communities: Life in unconsolidated sediments. *Oceanography and Marine Biology: An Annual Review*, 32: 179–239.
- Halwagy, R. and Halwagy, M. 1977. Ecological studies on the desert of Kuwait. III. The vegetation of the coastal salt marshes. *Journal of the University of Kuwait Science* 4: 33–74.
- Hamann, M., Limpus, C.J. and Owens, D.W. 2003. Reproductive cycles of males and females, pp. 135–161, in Lutz, P., Musick, J. and Wyneken, J. (eds.). The biology of sea turtles, Vol. II. CRC Press, New York.



Hamed, O.A. 1992. Thermal assessment of a multiple effect boiling (MEB) desalination system. *Desalination* 86: 325–339.

- Hamed, O.A. 2008. Energy efficiency assessment of power/water cogeneration systems. Proceedings of the SWCC 4th Acquired Experience Symposium, 2008/Al-Khobar, Saudi Arabia, June 5-7.
- Hamed, O.A. 2014. Evolutionary developments of thermal desalination plants in the Arab Gulf region. Proceedings of the 3rd International Water Conference, 2014/Beirut, Lebanon.
- Hamed, O.A. 2005. Overview of hybrid desalination systems Current status and future prospects. *Desalination* 186: 207-214.
- Hamed, O.A., Akiya, T., Miyamura, H., Kannari, T. and Harada, K. 2011. Development of 7 MIGD MED-TVC distiller within the context of tri-hybrid NF/RO/MED configuration. Proceedings of the International Desalination Association World Congress on Desalination and Water Reuse, 2011/Perth, Australia, September 4-9.
- Hamed, O.A., Al-Sofi, M.A.K., Mustafa, G.M., Bamardouf, K. and Al-Washmi, H. 2001. Power/Water cogeneration cycles. Proceedings of the IDA World Congress on Desalination and Water Reuse, Manama, Bahrain.
- Hamer, I. 1988. Hymenoptera highlights V. Emirates Natural History Bulletin 35: 6–12.
- Hammond, P.S., Bearzi, G., Bjørge, A., Forney, K., Karczmarski, L., Kasuya, T., Perrin, W.F., Scott, M.D., Wang, J.Y., Wells, R.S. and Wilson, B. 2008a. "Tursiops aduncus." IUCN 2009. IUCN Red List of Threatened Species. Version 2009.2, www.iucnredlist.org.
- Hammond, P.S., Bearzi, G., Bjørge, A., Forney, K., Karczmarski, L., Kasuya, T., Perrin, W.F., Scott, M.D., Wang, J.Y., Wells, R.S. and Wilson, B. 2008b. "Tursiops truncatus." IUCN 2009. IUCN Red List of Threatened Species. Version 2009.2, www.iucnredlist.org.
- Hampel, H., Elliot, M. and Cattrijsse, A. 2009. Macrofaunal communities in the habitats of intertidal marshes along the salinity gradient of the Shelde estuary. *Estuarine, Coastal and Shelf Science* 84: 45–53.
- Hannan, L., Roth, J., Ehrhart, L. and Weishampel, J. 2007. Dune vegetation fertilisation by nesting sea turtles. *Ecology* 88(4): 1053–1058.
- Harrison, P.L., Alhazeem, S.H. and Alsaffar, A.H. 1997. The ecology of coral reefs in Kuwait and the effects of stressors on corals. Kuwait Institute for Scientific Research, Kuwait. Report No. KISR 4994, 43 p.
- Harvell, C., Kim, K., Burkholder, J., Colwell, R., Epstein, P.R., Grimes, D., Hofmann, E., Lipp, E., Osterhaus, A. and Overstreet, R.M. 1999. Emerging marine diseases — climate links and anthropogenic factors. *Science* 285: 1505-1510.
- Harwood, J. 2001. Marine mammals and their environment in the 21st century. *Journal of Mammalogy* 82(3): 630-640.
- Hasan, A.K. 1994. A taxonomic review of the bivalve and gastropod mollusc fauna along the Saudi intertidal zone of the Arabian Gulf. *Journal of King Abdulaziz University — Marine Sciences* 7:245-253.
- Hasanean, H. and Almazroui, M. 2015. Rainfall: Features and variations over Saudi Arabia, A review. *Climate* 3: 578-626
- Hashimoto, S., Tsujimoto, R., Maeda, M., Ishimaru, T., Yoshida, J., Takasu, Y., Koike, Y., Kamatani, A. and Otsuki, A. 1998. Distribution of nutrients, nitrous oxide, and chlorophyll a of RSA: Extremly high ratios of nitrite to nitrate in whole water column, pp. 99-124, in Otsuki, A., Abdulraheem, M.Y. and Reynolds, R.M. (eds.). Offshore environment of the ROPME Sea Area after the war-related oil spill Results of the 1993-94 Umitaka-Maru Cruises. Terra Scientific Publishing Company, Tokyo, Japan.
- Hassan, A.M. 1978. Shrimps of the coastal waters of Iraq and Kuwait with the description of two new species of the genus Metapenaeus (Crustacea, Decapoda, Penaeidae). *Zoologicheskij Zhurnal* 57(3): 385-390.
- Hastenrath, S. and Lamb, P.J. 1979. Climatic atlas of the Indian Ocean: Part I, Surface climate and atmospheric circulation. Part II. The ocean heat budget. Univ. of Wisconsin Press. pp. 116 and 110.

- Hawkes, L.A., Broderick, A.C., Godfrey, M.H. and Godley, B.J. 2007. Investigating the potential impacts of climate change on a marine turtle population. *Global Change Biology* 13(5): 923–932.
- Hawkes, L.A., Broderick, A.C., Godfrey, M.H. and Godley, BJ. 2009. Climate change and marine turtles. *Endangered Species Research* 7(2): 137-54.
- Hay, M.E. 1997. The ecology and evolution of seaweed-herbivore interactions on coral reefs. *Coral Reefs* 16(1): S67–S76.
- Hay, M.E. and Taylor, P.R. 1985. Competition between herbivorous fishes and urchins on Caribbean reefs. *Oecologia* 65: 591-598.
- Hayes, M., Michel, J., Montello, T., Aurand, D., Al-Mansi, A., Al-Moamen, A., Sauer, T.C. and Thayer, G. 1993. Distribution of weathering of shoreline oil one year after the Gulf War oil spill. *Marine Pollution Bulletin* 27: 135-142.
- Hayes, M.O. and Baird, W.F. 1993. Shoreline erosional/ depositional patterns in Oman, pp. 144–158, in Hughes, S.A. (ed.). Coastal engineering considerations in coastal zone management. American Society of Civil Engineers, NY.
- Hayes, M.O. and Michel, J. 2014. Sand beaches of the northeast coast of Saudi Arabia. Posted in Beach of the Month, Features.http:// coastalcare.org/2014/04/sand-beaches-of-the-northeast-coast-ofsaudi-arabia/. Accessed June 2015.
- Hayes, M.O., Gundlach, E.R. and Getter, C.D. 1980. Sensitivity ranking of energy port shorelines, pp. 697-709, in Kraman, M.A. (ed.). Proceedings of the Specialty Conference Ports '80. American Society of Civil Engineers, Norfolk, VA, USA.
- Hayes, M.O., Michel, J., Al-Mansi, A.M., Jensen, J.R., Narumalani, S., Aurand, D.V., Al-Momen, A.H. and Thayer, G.W. 1993. Distribution of oil from the Gulf War spill within intertidal habitats — One year later. Proceedings of the international oil spill conference, Florida, USA, pp. 373-379.
- Hayward, P. and Yonow, N. 1997. Miscellaneous phyla, pp. 322-325, in Richmond, M.D. (ed.). A guide to the seashores of eastern Africa and the western Indian Ocean Islands. Sida/Department for Research Cooperation, SAREC.
- Haywood, M.D.E., Vance, D.J. and Loneragan, N.R. 1995. Seagrass and algal beds as nursery habitats for tiger prawns (Penaeus semisulcatus and P. esculentus) in a tropical Australian estuary. *Marine Biology* 122: 213-223.
- Heatwole, H. 1981. Role of the saccular lung in the diving of the sea krait, Laticauda colubrina Serpentes: Laticaudidae. *Australian Journal* of *Herpetology* 1: 11-16.
- Heatwole, H. 1975a. Sea snakes found on reefs in the southern Coral Sea: Saumarez, Swains, Cato Island, pp. 163–171, in Dunson, W.A. (ed.). The biology of sea snakes. University Park Press, Baltimore, MD, USA.
- Heatwole, H. 1975b. Predation on sea snakes, pp. 233–249, in Dunson, W.A. (ed.). The biology of sea snakes. University Park Press, Baltimore.
- Heatwole, H. 1978. Adaptations of sea snakes. American Scientist 66: 594-604.
- Heatwole, H. 1997. Marine snakes: Are they a sustainable resource? *Wildlife Society Bulletin* 25: 766-772.
- Heatwole, H. 1999. Sea snakes. The New South Wales University Press, Kensington, NSW, Australia.
- Heatwole, H. and Cogger, C. 1994. Sea snakes of Australia, pp. 167-205, in Gopalakrishnakone, P. (ed.). Sea snake toxinology. Singapore University Press, Singapore.
- Heatwole, H. and Cogger, H. 2013. Provenance errors and vagrants: Their role in underestimating the conservation status of sea kraits Elapidae: Laticaudinae. *Pacific Conservation Biology* 19(3/4): 295–302.
- Heatwole, H. and Cogger, H. 1993. Family Hydrophiidae, pp. 310-318, in Glasby, C.J., Ross, G.J.B. and Beesley, P.L. (eds.). Fauna of Australia. Vol. 2A. Amphibia and reptilia. Canberra, Australian Government Publishing Service.
- Heatwole, H. and Powell, J. 1998. Resistance of eels Gymnothorax to



the venom of sea kraits Laticauda colubrina: A test of coevolution. *Toxicon* 36: 619-625.

- Heatwole, H. and Seymour, R. 1975. Diving physiology, pp. 289-327, in Dunson, W.A. (ed.). The biology of sea snakes. University Park Press, Baltimore, MD, USA.
- Heatwole, H. and Seymour, R. 1976. Respiration of marine snakes, pp. 375-389, in Hughes, G.M. (ed.). Respiration of amphibious vertebrates. Academic Press, London.
- Heatwole, H., Grech, A., Monahan, J.F., King, S. and Marsh, H. 2012. Thermal biology of sea snakes and sea kraits. *Integrative and Comparative Biology* 52: 257–273.
- Heatwole, H., Minton Jr., S.A., Taylor, R. and Taylor, V. 1978. Underwater observations on sea snake behaviour. *Records of the Australian Museum* 31: 737-761.
- Heck Jr., K.L., Hays, G. and Orth, R.J. 2003. Critical evaluation of the nursery role hypothesis for seagrass meadows. *Marine Ecology Progress Series* 253: 123-136.
- Heil, C.A., Glibert, P.M., Al-Sarawi, M.A., Faraj, M., Behebehani, M. and Husain, M. 2001. First record of a fish-killing Gymnodinium sp. bloom in Kuwait Bay, Arabian Sea: Chronology and potential causes. *Mar. Ecol. Progr. Ser.* 214: 15–23.
- Hein, L., Koppen, K.V., de Groot, R.S. and Ierland, E.C. 2006. Spatial scales, stakeholders, and the valuation of ecosystem services. *Ecological Economics* 57: 209-228.
- Heithaus, M.R., Vaudo, J.J., Kreicker, S., Layman, C.A., Krützen, M., Burkholder, D.A., Gastrich, K., Bessey, C., Sarabia, R., Cameron, K., Wirsing, A., Thomson, J.A. and Dunphy-Daly, M.M. 2013. Apparent resource partitioning and trophic structure of large-bodied marine predators in a relatively pristine seagrass ecosystem. *Mar Ecol Prog Ser* 481: 225-237.
- Heithaus, M.R., Frid, A., Wirsing, A.J., Bejder, L. and Dill, L.M. 2005. Biology of sea turtles under risk from tiger sharks at a foraging ground. *Marine Ecology Progress Series* 288: 285-294.
- Helfrich, P., Ball, J., Berger, A., Bienfang, P., Cattell, S.A., Foster, M., Fredholm, G., Gallagher, B., Guinther, E., Krasnick, G., Rakowicx, G. and Valencia, M. 1973. The feasibility of brine shrimp production on Christmas Island. Sea Grant Technical Report, UNIHI-SEAGRANT-TR-73-02. University of Hawaii, Honolulu, HI, USA.
- Hemminga, M.A. and Duarte, C.M. 2000. Seagrass ecology. Springer, Cambridge, U.K., 298 p.
- Henaidi, A.K. 1984. Preliminary report on drifting buoy movements MEPA, Gulf Area Oil Companies Mutual Aid Organization Doc. No. GO-86/87-07.
- Hendey, N.I. 1970. Some littoral diatoms of Kuwait. Nova Hedwigia, supplement: *Diatomacea* II: 110-167.
- Henthrone, L. 2009. Desalination A critical element of water solutions for the 21st century, in Förare, Jonas (ed.). Drinking water — Sources, sanitation and safeguarding. The Swedish Research Council Formas.
- Heppell, S.S., Snover, M.L. and Crowder, L.B. 2003. Sea turtle population ecology, pp. 275–306, in Lutz, P., Musick, J. and Wyneken, J. (eds.). The biology of sea turtles, Vol. II, CRC Press, New York.
- Heron, S.F., Willis, B.L., Skirving, W.J., Eakin, C.M., Page, C.A. and Miller, I.R. 2010. Summer hot snaps and winter conditions: Modelling white syndrome outbreaks on Great Barrier Reef Corals. *PLoS* ONE 5(8): e12210. DOI: 10.1371/journal.pone.0012210.
- Heubeck, M., Camphuysen, K., Bao, R., Humple, D., Sandoval Rey, A., Cadiou, B., Brager, S. and Thomas, T. 2003. Assessing the impact of major oil spills on seabird populations. *Marine Pollution Bulletin* 46: 900–902.
- Heupel, M.R., Carlson, J.K. and Simpfendorfer, C.A. 2007. Shark nursery areas: Concepts, definition, characterization and assumptions. *Marine Ecol. Progress Series* 337: 287–297.
- Hibbard, E. 1975. Eyes and other sense organs of sea snakes, pp. 355-382,

in Dunson, W.A. (ed.). The biology of sea snakes. University Park Press, Baltimore.

- Hidalgo-Ruz, V. and Thiel, M. 2013. Distribution and abundance of small plastic debris on beaches in the SE Pacific (Chile): A study supported by a citizen science project. *Marine Environmental Research* 2013: 1–7.
- Higgins, P.J. and Davies, S.J.J.F. 1996. Handbook of Australian, New Zealand and Antarctic birds. Vol. 3: Snipe to pigeons. Oxford University Press, Oxford.
- Hillebrand, H., Dürselen, C.D., Kirschtel, D., Pollingher, U. and Zohary, T. 1999. Biovolume calculation for pelagic and benthic microalgae. *Journal of Phycology* 35(2): 403–424.
- Hillman, K., Walker, D.I., Larkum, A.W. and McComb, A.J. 1989. Productivity and nutrient limitation, in Larkum, A.W.D., McComb, A.J. and Shepherd S.A. A treatise on the biology of seagrasses with special reference to the Australian region. Elsevier, New York.
- Hilton, D.J., Brady, A.K., Spaho, S.A. and Vize, P.D. 2012. Photoreception and signal transduction in corals: Proteomic and behavioral evidence for cytoplasmic calcium as a mediator of light responsivity. *Biol. Bulletin* 223: 291–299.
- Hingston Quiggin, A. 1949. A survey of primitive money, the beginnings of currency. Methuen & Co. Ltd., London.
- Hinirichen, D. 1996. Living on edges: Coasts in crisis. Island Press.
- Hinrichsen, D. and Wells, S.M. 1998. Creating a sea change: The WWF/ IUCN marine policy. World Conservation Union.
- Hirst, J.M. and Aston, S.R. 1983. Behavior of copper, zinc, iron and manganese during experimental resuspension and reoxidation of polluted anoxic sediments. *Estuar. Coast. Shelf Sci.* 16: 549-558.
- Hirth, H.F. 1997. Synopsis of the biological data on the green turtle Chelonia mydas Linnaeus 1758. Biological Report 97. U.S. Fish and Wildlife Service, Washington, D.C.
- Hodgson, A. 2011. Marine mammals, pp. 243–263, in Loughland, R.A. and Al-Abdulkader, K. (eds.). Marine Atlas Western Arabian Gulf. Saudi Aramco Environmental Protection Pubs. Dhahran, KSA.
- Hodgson, A.J. (2004). Dugong behaviour and responses to human influences. Ph.D. Thesis, School of Tropical Environment Studies and Geography. James Cook University, Townsville, Australia.
- Hodhan, A.H. 2013. Effective evaluation of existing thermal power and desalination plants. Proceedings of the International Desalination Association World Congress on Desalination and Water Reuse 2013/Tianjin, China, 31 p.
- Hoegh-Guldberg, O. 1999. Climate change, coral bleaching and the future of the world's coral reefs. *Mar. Freshwater Res.* 50: 839-866.
- Hoegh-Guldberg, O. and Bruno, J.F. 2010. The impact of climate change on the world's marine ecosystems. *Science* 328: 1523–1528.
- Hoepner, T. and Lattemann, S. 2002. Chemical impact from seawater deslination plants — A case study of the northern Red Sea. *Desalination* 152: 133-140.
- Hoffman, L. 1994. Distribution and status of intertidal blue-green algal mats, pp. 281-296, in Krupp, F., Abuzinada, A.H. and Nader, I.A. (eds.). A marine wildlife sanctuary for the Arabian Gulf. Environmental research and conservation following the 1991 Gulf War oil spill. NCWCD, Riyadh and Senckenberg Research Institute, Frankfurt aM, Germany.
- Hoffmann, L. 1994. Distribution, species composition and status of the intertidal blue-green algal mats. *Courier Forschungsinstitut Senckenberg* 166: 16-17.
- Hoffmann, L. 1996. Recolonisation of the intertidal flats by microbial mats after the Gulf War oil spill, pp. 96-115, in Krupp, F., Abuzinada, A.H. and Nader, I.A. (eds.). A Marine wildlife sanctuary for the Arabian Gulf. Environmental research and conservation following the 1991 Gulf War oil spill. NCWCD, Riyadh and Senckenberg Research Institute, Frankfurt aM, Germany.
- Hogarth, P.J. and Tigar, B.J. 2002. Ecology of sabkha arthropods, pp. 267-282, in Barth, H.J. and Böer, B. (eds.). Sabkha ecosystems — Vol. I:



The Arabian Peninsula and adjacent countries. Tasks for vegetation sciences, Vol. 36. Kluwer Academic Publishers, Dordrecht.

- Hoolihan, J.P. 2003. Sailfish movement in the Arabian Gulf: A summary of tagging efforts. *Marine and Freshwater Research* 54: 509–513.
- Hoolihan, J.P., Anandh, P. and van Herwerden, L. 2006. Mitochondrial DNA analyses of narrow-barred Spanish mackerel (Scomberomorus commerson) suggest a single genetic stock in the ROPME sea area (Arabian Gulf, Gulf of Oman, and Arabian Sea). *ICES Journal of Marine Science* 63: 1066–1074.
- Hoolihan, J.P. and Luo, J. 2007. Determining summer residence status and vertical habitat use of sailfish (Istiophorus platypterus) in the Arabian Gulf. *ICES Journal of Marine Science* 64: 1791–1799.
- Hoolihan, J.P., Premanandh, J., D'Aloia-Palmieri, M.A. and Benzie, J.A.H. 2004. Intraspecific phylogeographic isolation of Arabian Gulf sailfish Istiophorus platypterus inferred from mitochondrial DNA. *Marine Biology* 145: 465-475.
- Hoostens, K. and Mees, J. 1999. The mysid-feeding guild of demersal fishes in the brackish zone of the Westerschelde estuary. *Journal of Fish Biology* 55: 704-719.
- Horton, C., Clifford, M., Cole, D., Schmitz, J., Kantha, L., 1992. Operational modeling semienclosed basin modeling at the Naval Oceanographic Office. Oceanography 5(1): 69–72.
- Horton, C., Clifford, M., Schmitz, J. and Hester, B. 1994. SWAFS: Shallow water analysis and forecast system: Overview and status report. Naval Oceanographic Offshore office, Stennis Space Center, Mississippi, 53 p.
- Hosny, C.E.H. 2007. Population dynamics of Penaeus semisulcatus De Haan, exploited by the industrial fleet off Manifa, Saudi Arabia, Arabian Gulf. *Journal of King Abdulaziz University for Marine Sciences* 18: 3–24.
- Houbolt, J.J.H.C. 1957. Surface sediments of the Persian Gulf near the Qatar Peninsula. Unpublished Ph.D. Dissertation, University of Utrecht, 113 p.
- Houde, E.D., Almatar, S., Leak, J.C. and Dowd, C.E., 1986. Ichthyoplankton abundance and diversity in the Western Arabian Gulf. *Kuw. Bull. Mar. Sci.* 8: 107–393.
- Howarth, R.W., Boyer, E.W., Pabich, WJ. and Galloway, J.N. 2002. Nitrogen use in the United States from 1961-2000 and potential future trends. *Ambio* 31: 88-96.
- Hsü, K.J. and Siegenthaler, C. 1969. Preliminary experiments on hydrodynamic movement induced by evaporation and their bearing on the dolomite problem. *Sedimentology*, Vol. 12: 11–25.
- Hsu, K.J. and Schneider, J. 1973. Progress report on dolomitizationhydrology of Abu Dhabi sabkhas, Arabian Gulf, in Purser, B.H. (ed.). The Persian Gulf. Springer, Berlin-Heidelberg-New York.
- Heubeck, M., Camphuysen, K.C.J., Bao, R., Humple, D., Rey, A.S., Cadiou, B., Bräger, S. and Thomas, T. 2003. Assessing the impact of major oil spills on seabird populations. *Marine Pollution Bulletin* 46(7): 900–902.
- Hudson, I.R. and Wigham, B.D. 2003. In situ observations of predatory feeding behaviour of the galatheid squat lobster Munida sarsi using a remotely operated vehicle. *Journal of the Marine Biological Association of the United Kingdom* 83(3): 463–464.
- Hughes, P. and Hunter, J.R. 1979. Physical oceanography and numerical modeling of the Kuwait action plan region. Report MARINE, 278, UNESCO Division of Marine Sciences, 106 p.
- Hughes, P. and Hunter, J.R. 1979. A Proposal for a physical oceanography program and numerical modeling of the KAP Region. UNESCO, Div. Mar. Sci., Paris, MARINF/27, October 16, 1979, 102 p.
- Hughes, T.P., Graham, N.A., Jackson, J.B., Mumby, P.J. and Steneck, R.S. 2010. Rising to the challenge of sustaining coral reef resilience. *Trends in Ecology & Evolution* 25: 633-642.
- Hulings, N.C. 1979. The ecology, biometry and biomass of the seagrass Halophila stipulacea along the Jordanian coast of the Gulf of Aqaba. *Botanica Marina* 22: 425-430.

- Hulings, N.C. and Kirkman, H. 1982. Further observations and data on seagrasses along the Jordanian and Saudi Arabian coasts of the Gulf of Aqaba. *Tethys* 10: 218–220.
- Hull, L.E. 1979. Arabian Gulf demersal trawl resources. Fisheries Development Project of Saudi Arabia. Final Report, 45 p.
- Human and Environmental Risk Assessment on Ingredients of Household Cleaning Products. 2013. LAS: Linear alkylbenzene sulphonate (CAS No. 68411-30-3). http://www.heraproject.com/files/ HERALAS%20revised%20April%202013%20Final1.pdf.
- Hume, B., Angeloa, C.D., Burtb, J., Bakerc, A.C., Riegld, B. and Wiedenmann, J. 2013. Corals from the Persian/Arabian Gulf as models for thermo tolerant reef builders: Prevalence of clade C3 Symbiodinium, host fluorescence and ex situ temperature tolerance. *Marine Pollution Bulletin* 7: 313-322.
- Hunter, J.R. 1982. An appraisal of the physical oceanography of Kuwaiti waters: Existing knowledge and future research needs. *Kuwait Inst. Sci. Res.* 40.
- Hunter, J.R. 1983a. A review of the residual circulation and mixing process in the KAP region, with reference to applicable modeling techniques, pp. 37-45, in El-Sabh, M.I. (ed.). Oceanographic Modeling of the Kuwait Action Plan Region, UNESCO Report, *Mar. Sci.* 28.
- Hunter, J.R. 1983b. Aspects of the dynamics of the residual circulation of the Arabian Gulf, pp. 31-42, in Gade, H.G., Edwards, A. and Svendsen, H. (eds.). Coastal Oceanography, Plenum, New York.
- Hunter, J.R. 1984. A review of the residual circulation and mixing process in the KAP region, with reference to applicable modeling techniques, pp. 37-45, in El-Sabh, M.I. (ed.). Oceanographic modeling of the Kuwait action plan region. UNESCO Report in *Marine Science*, Vol. 28.
- Hunter, J.R. 1986. The physical oceanography of the Arabian Gulf: A review and theoretical interpretation of previous observations, pp. 1-23, in Halwagy, R., Clayton, D. and Behbehani, M. (eds.). Marine environment and pollution. Proc. First Arabian Gulf Conference on Environment and Pollution, (Kuwait Foundation for the Advancement of Science).
- Hunter, J.R. 1982. The physical oceanography of the Arabian Gulf: A review and theoretical interpretation of previous observations. Paper presented at the First Gulf Conference on Environment and Pollution, Kuwait. February 7–9, 1982, 23 p.
- Hussain, M., 2011. Origin of water and solutes in inland and coastal sabkhas of Eastern Saudi Arabia, M.S. Thesis, King Fahd University of Petroleum and Minerals, Dhahran, Saudi Arabia, 126 p.
- Hutchings, P. 1998. Biodiversity and functioning of polychaetes in benthic sediments. *Biodiversity and Conservation* 7: 1133–1145.
- Hyrenbach, K.D. and Veit, R.R. 2003. Ocean warming and seabird communities of the California Current System: Response at multiple temporal scales. *Deep-Sea Research II* 50(14-16): 2537-2565.
- ICES (International Council for the Exploration of the Sea). 2013. Report of the Workshop to Review and Advise on Seabird Bycatch (WKBYCS), October 14-18, 2013, Copenhagen, Denmark. ICES CM 2013/ACOM 77: 1-79.
- ICES. 2000. Zooplankton methodology manual. Harris, R., Wiebe, P.H., Lenz, J., Skjoldal, H.R. and Huntley, M. (eds.). Publ. Academic Press, 684 p.
- IDA Desalination Year Book. 2014–2015. Water Desalination Report. Media Analytics Ltd., Oxford, U.K.
- Ieno, E.N., Solan, M., Batty, P. and Pierce, G.J. 2006. How biodiversity affects ecosystem functioning: Roles of infaunal species richness, identity and density in the marine benthos. *Marine Ecology Progress Series* 311, pp. 263–271.
- Intergovernmental Panel on Climate Change (IPCC) AR4. 2007. Summary for policymakers, pp. 1-18, in Solomon, S. and Manning, M. (eds.). Climate change 2007: The physical science basis. Contributions of Working Group 1 to the 4th Assessment Report



of the Intergovernmental Panel on Climate Change. Cambridge University Press.

- International Desalination Association (IDA). 2011. Desalination and the environment blue paper, special publication, 20 p.
- International Maritime Organisation (IMO). 2002. MARPOL 73/78, consolidated edition.
- IPCC (Intergovernmental Panel on Climate Change). 2002. Climate change and biodiversity. IPCC Technical Paper V. United Nations Convention on Biological Diversity.
- IPCC. 2007. Contribution of Working Group I to the 4th assessment report of the intergovernmental panel on climate change, Cambridge University Press, 996 p.
- IPCC. 2007. Fourth assessment report of the Intergovernmental Panel on Climate Change. Cambridge University Press, Cambridge and New York.
- IPCC. 2007b. Summary for Policymakers, pp. 7-22, in Climate change 2007: Impacts, adaptation and vulnerability. Contribution of Working Group II to the 4th Assessment Report of the Intergovernmental Panel on Climate Change. Cambridge University Press, Cambridge, U.K.
- IPCC. 2007a. Climate change 2007: The physical science basis, p. 996, in Contribution of Working Group I to the 4th Assessment Report of the Intergovernmental Panel on Climate Change. Cambridge University Press, Cambridge, U.K. and New York, NY.
- Ismail, A.M. and El-Ghazaly, G.A. 1990. Phenological studies on Zygophyllum qatarense Hadid from contrasting habitats. *Journal of Arid Environments* 18: 195–205.
- IUCN (International Union for Conservation of Nature and Natural Resources). 2007. Species Extinction — the facts. CMS.IUCN.org/ downloads/species_extinction_ 05 _2007.pdf. Accessed September 2014.
- IUCN. 2004. IUCN Evaluation of nominations of natural and mixed properties to the World Heritage List. Report to the World Heritage Committee 28th session June 28-July 7, 2004 — Suzhou, China Convention Concerning the Protection of the World Cultural and Natural Heritage.WHC-04/28.COM/INF.14B.
- IUCN. 1987a. The Red Sea, Saudi Arabia: An analysis of coastal and marine habitats of the Saudi Arabian Red Sea. Report to MEPA, Jiddah.
- IUCN. 1987b. The Arabian Gulf, Saudi Arabia: An assessment of biotopes and management requirements for the Saudi Arabian Gulf coastal zone. Report to MEPA, Jiddah.
- IUCN. 1988. Coral reefs of the world, Indian Ocean, Red Sea and Gulf. IUCN/UNEP, Vol. 2.
- IUCN, 2010. IUCN Environmental Policy and Law Paper No. 81. Guidelines for Protected Areas Legislation. Barbara Lausche. IUCN, Gland, Switzerland in collaboration with the IUCN Environmental Law Centre, Bonn, Germany.
- IUCN. 2012. The IUCN Red List of Threatened Species. Species accounts. viewed April 2013, http://www.iucnredlist.org>.
- IUCN. 2014. Chelonia mydas. http://dx.doi.org/10.2305/IUCN. UK.2004.RLTS.T4615A110 37468.en.
- IUCN. 2015. Red List of Threatened Species. Version 2015–3. Individual Species Accounts <www.iucnredlist.org>. Accessed April 2015.
- IUCN/MEPA. 1987. Arabian Gulf. Saudi Arabia: An assessment of biotopes and coastal zone management requirements for the Arabian Gulf. MEPA Coastal and Marine Management Series, Report No. 5, IUCN, Gland.
- IUCN/UNEP. 1985. The management and conservation of renewable marine resources in the Indian Ocean region in the Kuwait Action Plan Region. UNEP Regional Seas Reports and Studies No. 63, 63 p.
- IUCN/UNEP. 1988. Coral reefs of the world.Vol. II: Indian Ocean, Red Sea and Gulf. IUCN/UNEP.
- Izumo, T., Montegut, C.D., Luo, J.J., Behera, S.K., Masson, S. and Yamagata,

T. 2008. The role of the Western Arabian Sea upwelling in Indian monsoon rainfall variability. *J. Clim.* 21: 5603–5623.

- Jackson, J.B.C., Cubit, J.D., Keller, B.D., Batista, V., Burns, K., Caffey, H.M., Caldwell, R.L., Garrity, S.D., Getter, C.D., Gonzalez, C., Guzmán, H.M., Kaufman, K.W., Knap, A.H., Levings, S.C., Marshall, M.J., Steger, R., Thompson, R.C. and Weil, E. 1989. Ecological effects of a major oil spill on Panamanian coastal marine communities. *Science* 243: 37–44.
- Jackson, J.B.C., Kirby, M.X., Berger, W.H., Bjorndal, K.A., Botsford, L.W., Bourque, B.J., Bradbury, R.H., Cooke, R., Erlandson, J., Estes, J.A., Hughes, T.P., Kidwell, S., Lange, C.B., Lenihan, H.S., Pandolfi, J.M., Peterson, C.H., Steneck, R.S., Tegner, M.J. and Warner, R.R. 2001. Historical overfishing and the recent collapse of coastal ecosystems. *Science* 293: 629–638.
- Jackson, S., Maqubela, S. and Govender, P. 2002. Investigation into the relationship between chlorine levels in final effluents and toxic effects in the receiving water. Proceedings of the Biennial Conference of the Water Institute of South Africa, Durban, South Africa, May 19-22.
- Jackson, M., Eadsforth, C., Schowanek, D., Delfosse, T., Riddle, A. and Budgen, N. 2016. Comprehensive review of several surfactants in marine environments: Fate and ecotoxicity. *Environmental Toxicology* and Chemistry 35(5): 1077–1086.
- Jacob, P.G. 1979. Report on chlorophylla, phytoplankton and zooplankton investigations in the coastal waters of Kuwait. Kuwait Institute of Scientific Research, Technical Report, 49 p.
- Jacob, P.G. and Al-Muzaini, S. 1990. Marine plants of the Arabian Gulf: A literature review: Technical report. Safat, Kuwait: Kuwait Institute for Scientific Research.
- Jacob, P.G. and Al-Muzaini, S. 1995. Marine plants of the Arabian Gulf and effects of oil pollution. *Mahasagar* 28(1-2): 83-101.
- Jacob, P.G., Zarba, M.A. and Anderlini, V. 1979. Hydrography, chlorophyll and plankton of the Kuwaiti coastal waters. *Indian J. Mar. Sci.* 8: 150– 154.
- Jacobs, R.P.W.M. and Dicks, B. 1985. Seagrasses in the Zeit Bay area and at Ras Gharib (Egyptian Red Sea coast). *Aquatic Botany* 23: 137-147.
- Jain, S.P. and Polman, W. 2003. A handbook for trainers on participatory local development: The Panchayati Raj model in India. FAO Regional Office for Asia and the Pacific, Bangkok, Thailand.
- James, A. and Little, A.L. 1994. Geotechnical aspects of sabkha at Jubail, Saudi Arabia. Q.J. Eng. Geol. London 27: 83–121.
- Jameson, S.C., McManus, J.W. and Spalding, M.D. 1995. State of the reefs: Regional and global perspectives. International Coral Reef Initiative Executive Secretariat Background Paper, United States Department of State.
- Jansson, B.O. 1967. The significance of grain size and pore water content for the interstitial fauna of sandy beaches. *Oikos* 18: 311–322.
- Jawad, L.A. 2006. Fishing gear and methods of the lower Mesopotamian plain with reference to fishing management. *Marina Mesopotamica Online* 1: 1–39.
- Jefferson, T.A. and Karzemarski, L. 2001. "Sousa chinensis." *Mammalian* Species 655: 1-9.
- Jeffreys, R.M., Wolff, G.A. and Cowie, G.L. 2009. Influence of oxygen on heterotrophic reworking of sedimentary lipids at the Pakistan margin. *Deep-Sea Research II* 56: 358–375.
- Jennings, M.C. 2010. Atlas of the breeding birds of Arabia, in Büttiker, W., Krupp, F., Nader, I. and Schneider, W. (eds.). Fauna of Arabia, Vol. 25. National Commission for Wildlife Conservation and Development, Riyadh, Pro Entomologia, c/o National History Museum, Basle, Switzerland and Forschungsinstitut und Naturmuseum Senckenberg, Frankfurt aM, Germany.
- Jewett, S.C., Dean, T.A, Smith, R.O. and Blanchard, A. 1999. *Exxon* Valdez oil spill: Impacts and recovery in the soft-bottom benthic community in and adjacent to eelgrass beds. *Marine Ecology Progress* Series 185: 59-83.



- JICA/MEPA. 1999. Environmental assessment and monitoring of Arabian Gulf in the Kingdom of Saudi Arabia. Chiyoda-Dames and Moore Co., Japan.
- Johannes, R.E., Wiebe, W.J., Crossland, C.J., Rimmer, D.W. and Smith, S.V. 1983. Latitudinal limits on coral reef growth. *Marine Ecol. Prog. Ser.* 11: 105–111.
- John, D. and George, D. 2006. The shore and shallow seas, pp. 123-131, in Hellyer, P. and Aspinall, S. (eds.). The Emirates: A natural history. Trident Press, Environment Agency, Abu Dhabi.
- John, D.M. 2002. Macroalgae associated with Sabkha, pp. 239-245, in Barth, H-J. and Boer, B. (eds.). Sabkha ecosystems. Kluwer Academic Publishers.
- John, D.M. 2012. Marine algae (seaweeds) associated with coral reefs in the Gulf, pp. 309-336, in Riegl, B.M. and Purkis, S.J. (eds.). Coral reefs of the Gulf — Adaptation to climatic extremes. Springer, New York.
- John, V., Coles, S. and Abozed, A. 1990. Seasonal cycles of temperature, salinity and water masses of the western Arabian Gulf. *Oceanologica Acta* 13(3): 273-281.
- Johns, W.E, Jacob, G.A., Kindle, J.C., Murray, S.B. and Carron, M. 1999. Arabian marginal seas and gulfs, in University of Miami RSMAS Technical Report 2000–01, Report of a workshop held at Stennic Space Centre, May 11–13, Mississippi, USA.
- Johnsgard, P.A. 1993. Cormorants, darters, and pelicans of the World. Smithsonian Institution Press, Washington, D.C., 445 p.
- Johnson, A.U. and Babcock, R.C. 1994. Temperature and the larval ecology of the crown-of-thorns starfish Acanthaster planci. *Biological Bulletin* 187(3): 304–308.
- Johnson, D.H., Kamal, M.R., Pierson, G.O. and Ramsay, J.B. 1978. Sabkhahs of Eastern Saudi Arabia, p. 334, in Al-Sayari, S.S. and Zotl, J.G. (eds.). Quaternary period in Saudi Arabia. Springer-Verlag, New York.
- Johnson, R.G. 1977. Vertical variation in particulate matter in the upper 20 centimeters of marine sediments. *Journal of Marine Research* 35: 273-282.
- Johnstone, I. and Hudson, B.E.T. 1981. The dugong diet: Mouth sample analysis. *Bull Mar Sci.* 31: 681-690.
- Jokiel, P.L. and Coles, S.L. 1974. Effects of heated effluent on hermatypic corals at Kahe Point, Oahu. Pac. Sci. 28: 1–18.
- Jokiel, P.L. and Coles, S.L. 1977. Effects of temperature on the mortality and growth of Hawaiian reef corals. *Marine Biology* 43: 301–208.
- Jokiel, P.L. and Maragos, J.E. 1978. Reef corals of Canton Island. *Atoll Res. Bulletin* 221:71-97.
- Jones, D.A. 1986. A field guide to the sea shores of Kuwait and the Arabian Gulf, pp. 1–192, Blanford Press, London.
- Jones, D.A. and Richmond, M.D. 1992. Intertidal and subtidal. Marine habitat surveys, pp. 134–160, in Krupp, F. (ed.). Establishment of a marine habitat and wildlife sanctuary for the Gulf Region, Final report for phase 1, Jubail and Frankfurt.
- Jones, D.A., Ealey, T., Baca, B., Livesey, S. and Al-Jamali, F. 2007. Gulf desert developments encompassing a marine environment, a compensatory solution to the loss of coastal habitats by infill and reclamation: The case of the Pearl City Al-Khiran, Kuwait. *Aquatic Ecosystem Health* and Management 10: 268–276.
- Jones, D.A., Plaza, J., Watt, I. and Al Sanei, M. 1998. Long-term (1991-1995) monitoring of the intertidal biota of Saudi Arabia after the 1991 Gulf War oil spill. *Mar. Pollution Bull.* 36(6): 472-489.
- Jones, D.A., Price, A.R.G. and Hughes, R.N. 1978. Ecology of the high saline lagoons Dawhat as Sayh, Arabian Gulf, Saudi Arabia. *Estuarine* and Coastal Marine Science 6: 253–262.
- Jones, D.A., Price, A.R.G., Al-Yamani, F. and Al-Zaidan, A. 2002. Coastal and marine ecology, pp. 65–103, in Khan, N.Y., Munawar, M. and Price, A.R., (eds.). The Gulf ecosystem: Health and sustainability. Backhuys Publishers, Leiden, the Netherlands.
- Jones, D.A., Watt, I., Plaza, J. and Woodhouse, T.D. 1996. Natural recovery of the intertidal biota within the proposed marine habitat and wildlife

sanctuary for the Gulf (Saudi Arabia) after the 1991 Gulf War oil spill, pp. 138-158, in Krupp, F, Abuzinada, A.H. and Nader, I.A. (eds.). A marine wildlife sanctuary for the Arabian Gulf environmental research and conservation following the 1991 Gulf War oil spill. NCWCD, Riyadh and Senckenberg Research Institute, Frankfurt, Germany.

- Jones, D.A., Watt, I., Woodhouse, T.D. and Richmond, M.D. 1994. Intertidal recovery in the Dawhat ad-Dafi and Dawhat al-Musallamiya region (Saudi Arabia) after the Gulf War oil spill. *Courier Forschungsinstitut Senckenberg* 166: 27–33.
- Jones, G.P., Ferrell, D.J. and Sale, P.E 1991. Fish predation and its impact on the invertebrates of coral reefs and adjacent sediments, pp. 156–179, in Sale, P.E (ed.). The ecology of fishes on coral reefs. Academic Press, San Diego, CA, USA.
- Jones, H. 1932. Strabo: Geography. Loeb Classical library, Harvard.
- Jones, N.S. 1950. Marine bottom communities. *Biological Reviews* 25: 283– 313.
- Joydas, T.V., Krishnakumar, P.K., Qurban, M.A., Ali, S.A., Al-Suwailem, A. and Al-Abdulkader, K. 2011. Status of macrobenthic community of Manifa-Tanajib Bay System of Saudi Arabia based on a once-off sampling event. *Marine Pollution Bulletin* 62: 1249-1260.
- Joydas, T.V., Qurban, M.A., Al-Suwailem, A., Krishnakumar, P.K., Nazeer, Z. and Cali, N.A. 2012. Macrobenthic community structure in the northern Saudi waters of the Gulf, 14 years after the 1991 oil spill. *Marine Pollution Bulletin* 64: 325–335.
- Joydas, T.V., Qurban, M.A., Manikandan, K.P., Ashraf, T.T.M., Ali, S.M., Al-Abdulkader, K., Qasem, A. and Krishnakumar, P.K. 2015. Status of macrobenthic communities in the hypersaline waters of the Gulf of Salwa. *Arabian Gulf. Journal of Sea Research* 99: 34–46.
- Juillie, Y. and Sherwood, D.E. 1986. Improvement of Sabkhas soil of the Arabian Gulf coast, pp. 781–788.
- Junemann, J.V., Lamboeuf, M., Simmonds, E.J., Scheffers, W.J. and Sivasubramaniam, K. 1981. Pelagic resources of the Gulf and Gulf of Oman. Report to the FAO, Rome, Italy, 157 p.
- Jupp, B.P., Durako, M.J., Kenworty, W.J., Thayer, G.W. and Schillak, L. 1996. Distribution, abundance, and species composition of seagrasses at several sites in Oman. *Aquatic Botany* 53: 199–213.
- Kaiser, M.J., Collie, J.S., Hall, S.J., Jennings, S. and Pioner, I.R. 2002. Modification of marine habitat by trawling activities: Prognosis and solution. *Fish and Fisheries* 3: 114–136.
- Kaluza, P., Kölzsch, A., Gastner, M. and Blasius, B. 2010. The complex network of global cargo ship movements. *Journal of the Royal Society Interface* 7(48): 1093–1103.
- Kamdan, A. 2000. Review of the marine kills events in the ROPME Sea Area. Workshop on Harmful Algal Bloom (Red Tide) in ROPME Sea Area. Regional Organization for the Marine Environment, Kuwait.
- Kämpf, J. and Sadrinasab, M. 2006. The circulation of the Persian Gulf: A numerical study. *Ocean Sci.* 2: 27-41.
- Kaniewska1, P., Campbell, P.R., Fine, M. and Hoegh-Guldberg, O. 2009. Phototropic growth in a reef flat acroporid branching coral species. J. Exp. Biol. 212: 662–667.
- Kaplan, R.H., Welker, J.R., Kraus, M.G. and McCourt, S. 1975. Some factors affecting the colonisation of a dredged channel. *Marine Biology* 32: 193–204.
- Karczmarski, L. 1999. Group dynamics of humpback dolphins (Sousa chinensis) in the Algoa Bay region, South Africa. *Journal of Zoology* 249: 283–293.
- Karczmarski, L., Cockcroft, V.G. and McLachlan, A. 2000. Habitat use and preferences of Indo-Pacific humpback dolphins Sousa chinensis in Algoa Bay, South Africa. *Marine Mammal Science* 16(1): 65-79.
- Katakura, N., Jokadar, Z., Katsui, H., Lenehan, S., Plowman, M. and Takayama,Y.2008. Research on seagrass growth and its transplantation in subtropical water area. Proceedings of the PIANC-COPEDEC VII Conference, February 24-28, 2008, Paper No. 224, Dubai, UAE.



- Kay, R.C. and Alder, J. 2005. Coastal planning and management. London, E&F Spon., 380 p.
- Keck, R., Maurer, D. and Watling, L. 1973. Tidal stream development and its effect on the distribution of the American oyster. *Hydrobiology* 42: 369–379.
- Keith, M., Peddemors, V.M., Bester, M.N. and Ferguson, J.W.H. 2002. Population characteristics of Indo-Pacific humpback dolphins at Richards Bay, South Africa: Implications for incidental capture in shark nets. *South African Journal of Wildlife Research* 32(2): 153-162.
- Kelleher, G. and Phillips, A. 1999. Guidelines for marine protected areas. World Commission on protected areas of IUCN. The World Conservation Union, Switzerland.
- Kemp, A.L.W. 1971. Organic carbon and nitrogen in the surface sediments of Lake Ontario, Eric and Huron. *Journal of Sediment Petrology* 4: 537-548.
- Kemp, W.M., Boynton, W.R., Adoli, J.E., Boesch, D.F., Boicourt, W.C., Brush, G., Cornwell, J.C., Fisher, T.R., Glibert, P.M., Hagy, J.D., Harding, L.W., Houde, E.D., Kimmel, D.G., Miller, W.D., Newell, R.I.E., Roman, M.R., Smith, E.M. and Stevenson, J.C. 2005. Eutrophication of Chesapeake Bay:historical trends and ecological interactions. *Marine Ecology Progress Series* 303: 1-19.
- Kendall, C.G. and Skipwith, S.P. 1968. Recent algal mats of a Persian Gulf lagoon. J. Sed. Petrology 38: 1040–1058.
- Kennedy, H., Beggins, J., Duarte, C.M., Fourqurean, J.W., Holmer, M., Marbà, N. and Middelburg, J.J. 2010. Seagrass sediments as a global carbon sink: Isotopic constraints. *Global Biogeochemical Cycles* 24, DOI: 10.1029/2010GB003848.
- Kennelly, S.J. 1995. The issue of bycatch in Australia's demersal trawl fisheries. *Review in Fish Biology and Fisheries* 5: 213–234.
- Kennett, D.J. and Kennett, J.P. 2007. Influence of holocene marine transgression and climate change on cultural evolution in southern Mesopotamia, pp. 229-264, in Anderson, D.G., Maasch, K.A. and Sandweiss, D.H. (eds.). Climate change and cultural dynamics: A global perspective on mid-holocene transitions. Elsevier.
- Kenny, A.J. and Rees, H.L. 1994. The effects of marine gravel extraction on the macrobenthos: Early post dredging recolonization. *Mar Poll Bull*. 28(7): 442-447.
- Kenny, A.J. and Rees, H.L. 1996. The effects of marine gravel extraction on the macrobenthos: Results, 2 Years Post-Dredging. *Mar Poll Bull.* 32: 615-622.
- Kenworthy, W.J., Durako, M.J., Fatemy, S.M.J., Valavi, H. and Thayer, G.W. 1993. Ecology of seagrasses in northeastern Saudi Arabia one year after the Gulf War oil spill. *Marine Pollution Bulletin* 27: 213–222.
- Kassler, P. 1973. The structural and geomorphic evolution of the Persian Gulf, in Purser, B.H. (ed.). The Persian Gulf. Springer, Berlin, Heidelberg.
- KFUPM/RI. 1982. Final report. Trace metals in marine sediments and water columns in Saudi Arabian coastal areas of the Arabian Gulf. Prepared for the Arabian American Oil Company by Water and Environment Division, Research Institute, King Fahd University of Petroleum and Minerals, Dhahran, Saudi Arabia. Report Project No. 24011.
- KFUPM/RI. 1983. Trace metals in marine sediments and water columns in Saudi Arabian coastal areas of the Arabian Gulf. Prepared by the Research Institute, King Fahd University of Petroleum and Minerals, Dhahran, Saudi Arabia. Project No. 24011.
- KFUPM/RI. 1984. Saudi Aramco sustaining research project Marine environmental studies I, 1984–1990. No. 24079.
- KFUPM/RI. 1986.Aramco sustaining research project Environmental studies. First Annual Report 1984/85. Prepared for the Arabian American Oil Company by Water Resources and Environment Division, Research Institute, King Fahd University of Petroleum and Minerals, Dhahran, Saudi Arabia. Report Project No. 24079.
- KFUPM/RI. 1987. Northern area biological study 1985/86. Final report

prepared for Arabian American Oil Company Environmental Unit, Dhahran, Saudi Arabia. Project No. 24059.

- KFUPM/RI. 1987a.Aramco sustaining research project Environmental studies, second annual report 1985/86. Prepared for the Arabian Oil Company by the Water Resources and Environment Division, Research Institute, King Fahd University of Petroleum and Minerals, Dhahran, Saudi Arabia. 187 p. and Appendices.
- KFUPM/RI. 1987b. Aramco sustaining research project: Environmental studies, Appendices, Vol. II — Oceanography 1986/87. Third annual report to the Arabian American Oil Company by the Water Resources and Environment Division, Research Institute, King Fahd University of Petroleum and Minerals, Dhahran, Saudi Arabia. Report Project No. 24079.
- KFUPM/RI. 1987b. Currents, temperature, conductivity and salinity data obtained at Safaniyah and temperature data from Manifa pier. Prepared for the Arabian American Oil Company by the Water Resources and Environment Division, Research Institute, King Fahd University of Petroleum and Minerals, Dhahran, Saudi Arabia.
- KFUPM/RI. 1987c. Aramco sustaining research project: Environmental studies, Vol. I — Tarut Bay biotopes investigation 1986/87. Third annual report to the Arabian American Oil Company by the Water Resources and Environment Division, Research Institute, King Fahd University of Petroleum and Minerals, Dhahran, Saudi Arabia. Report Project No. 24079.
- KFUPM/RI. 1987. Aramco sustaining research project: Environmental studies. Vol. I — Tarut Bay biotopes investigation 1986/87. Third annual report prepared for Arabian American Oil Company by the Water Resources and Environment Division, Research Institute, King Fahd University of Petroleum and Minerals, Dhahran, Saudi Arabia. Project No. 24079.
- KFUPM/RI. 1988. MEPA/ROPME Pilot research and monitoring program, Vol. III — Coral reef studies. Final report to the Australian Trade Commission by the Water Resources and Environment Division, Research Institute, King Fahd University of Petroleum and Minerals, Dhahran, Saudi Arabia. Report Project No. 24066.
- KFUPM/RI. 1988.Aramco sustaining research project Environmental studies. Third Annual Report 1986/87. Vol. I, Tarut Bay biotopes investigation. Prepared for the Arabian American Oil Company by Water Resources and Environment Division, Research Institute, King Fahd University of Petroleum and Minerals, Dhahran, Saudi Arabia. Report Project No. 24079, 209 p. and Appendices.
- KFUPM/RI. 1988.Aramco sustaining research project Environmental studies. Third annual report 1986/87. Vol. II: Oceanographic investigation. Prepared for the Arabian American Oil Company by Water Resources and Environment Division, Research Institute, King Fahd University of Petroleum and Minerals, Dhahran, Saudi Arabia, 209 p. and Appendices.
- KFUPM/RI. 1988. Marine monitoring and baseline survey, Vol. II: Offshore benthos studies, prepared for Meteorology and Environmental Protection Administration of Saudi Arabia and the Regional Organization for the Protection of the Marine Environment, prepared by the Center for Environment and Water, Research Institute, King Fahd University of Petroleum and Minerals, Dhahran, Saudi Arabia. Project No. 24066.
- KFUPM/RI. 1988. MEPA/ROPME Pilot research and monitoring program, Vol. VI: Zooplankton and intertidal studies. Final report to the Australian Trade Commission by the Water Resources and Environment Division, Research Institute, King Fahd University of Petroleum and Minerals, Dhahran, Saudi Arabia. Report Project No. 24066.
- KFUPM/RI. 1988a. Marine environmental effects of the Abu Ali-Berri Causeway Extension. Prepared for the Arabian American Oil Company by Water Resources and Environment Division, Research Institute, King Fahd University of Petroleum and Minerals, Dhahran, Saudi Arabia. Report Project No. 24108.



- KFUPM/RI. 1988a. Final report. Marine monitoring and baseline survey, Vol. IV, Oceanographic studies. Prepared for the Australian Trade Commission by the Water Resources and Environment Division, Research Institute, King Fahd University of Petroleum and Minerals, Dhahran, Saudi Arabia. Report Project No. 24066.
- KFUPM/RI.1988b.Aramco sustaining research project Environmental studies. Third annual report 1986/87. Vol. I, Tarut Bay biotopes investigation. Prepared for the Arabian American Oil Company by Water Resources and Environment Division, Research Institute, King Fahd University of Petroleum and Minerals, Dhahran, Saudi Arabia. Report Project No. 24079, 209 p. and Appendices.
- KFUPM/RI. 1988b. MEPA/ROPME pilot research and monitoring program, Vol. III, Coral reef studies. Final report to the Australian Trade Commission by the Water Resources and Environment Division, Research Institute, King Fahd University of Petroleum and Minerals, Dhahran, Saudi Arabia. Report Project No. 24066.
- KFUPM/RI.1988c. Aramco sustaining research project Environmental studies. Third annual report 1986/87. Vol. II, Oceanographic investigation. Prepared for the Arabian American Oil Company by Water Resources and Environment Division, Research Institute, King Fahd University of Petroleum and Minerals, Dhahran, Saudi Arabia. Report Project No. 24079.
- KFUPM/RI. 1988d. Marine environmental effects of the Abu Ali-Berri Causeway Extension. Prepared for the Arabian American Oil Company by Water Resources and Environment Division, Research Institute, King Fahd University of Petroleum and Minerals, Dhahran, Saudi Arabia. Report Project No. 24108.
- KFUPM/RI.1988d.Aramco sustaining research project Environmental studies. Third annual report 1986/87. Vol. II, Oceanographic Investigation. Prepared for the Arabian American Oil Company by Water Resources and Environment Division, Research Institute, King Fahd University of Petroleum and Minerals, Dhahran, Saudi Arabia, 209 p. and Appendices.
- KFUPM/RI. 1990b. Final report: Aramco sustaining research project Environmental studies, Vol. I, Overview summary and conclusions. Prepared for Saudi Aramco by the Water Resources and Environment Division, Research Institute, King Fahd University of Petroleum and Minerals, Dhahran, Saudi Arabia. Report Project No. 24079.
- KFUPM/RI. 1990a. Final report: Aramco sustaining research project — Environmental studies, Vol. II, Tarut Bay biotopes investigation Seagrass and sand benthos. Prepared for Saudi Aramco by the Water Resources and Environment Division, Research Institute, King Fahd University of Petroleum and Minerals, Dhahran, Saudi Arabia. Report Project No. 24079.
- KFUPM/RI. 1990b. Final report: Aramco sustaining research project — Environmental studies, Vol. III, Tarut Bay biotopes investigation Plankton and fisheries. Prepared for Saudi Aramco by the Water Resources and Environment Division, Research Institute, King Fahd University of Petroleum and Minerals, Dhahran, Saudi Arabia. Report Project No. 24079.
- KFUPM/RI. 1990c. Final report: Aramco sustaining research project — Environmental studies, Vol. IV, Tarut Bay biotopes investigation Mangrove communities. Prepared for Saudi Aramco by the Water Resources and Environment Division, Research Institute, King Fahd University of Petroleum and Minerals, Dhahran, Saudi Arabia. Report Project No. 24079.
- KFUPM/RI. 1990a. Final report: Aramco sustaining research project — Environmental studies, Vol. V, Oceanographic investigation — Coastal bay and offshore circulation. Prepared for Saudi Aramco by the Water Resources and Environment Division, Research Institute, King Fahd University of Petroleum and Minerals, Dhahran, Saudi Arabia. Report Project No. 24079.
- KFUPM/RI. 1990b. Final report: Aramco sustaining research project — Environmental studies, Vol. VI, Oceanographic investigation — Coastal and offshore hydrography. Prepared for Saudi Aramco by

the Water Resources and Environment Division, Research Institute, King Fahd University of Petroleum and Minerals, Dhahran, Saudi Arabia. Report Project No. 24079.

- KFUPM/RI. 1990c. Final report: Aramco sustaining research project — Environmental studies, Vol. VII, Hydrodynamic models for wind-driven and tidal circulation in the Arabian Gulf. Prepared for Saudi Aramco by the Water Resources and Environment Division, Research Institute, King Fahd University of Petroleum and Minerals, Dhahran, Saudi Arabia. Report Project No. 24079.
- KFUPM/RI. 1990d. Final report: Aramco sustaining research project Environmental studies, Vol. VIII, Simulation models of pollutant fate and transport in the Arabian Gulf. Prepared for Saudi Aramco by the Water Resources and Environment Division, Research Institute, King Fahd University of Petroleum and Minerals, Dhahran, Saudi Arabia. Report Project No. 24079.
- KFUPM/RI. 1990e. Final report: Aramco sustaining research project Environmental studies, Vol. IX, Offshore meteorology — Manifa and Zuluf. Prepared for Saudi Aramco by the Water Resources and Environment Division, Research Institute, King Fahd University of Petroleum and Minerals, Dhahran, Saudi Arabia. Report Project No. 24079.
- KFUPM/RI. 1990f. Final report: Aramco sustaining research project Environmental studies,Vol. X, Oceanographic investigation — Waves and tides. Prepared for Saudi Aramco by the Water Resources and Environment Division, Research Institute, King Fahd University of Petroleum and Minerals, Dhahran, Saudi Arabia. Report Project No. 24079.
- KFUPM/RI. 1990d. Final report: Aramco sustaining research project Environmental studies, Vol. X, Oceanographic investigation Waves and tides. Prepared for Saudi Aramco by the Water Resources and Environment Division, Research Institute, King Fahd University of Petroleum and Minerals, Dhahran, Saudi Arabia. Report Project No. 24079.
- KFUPM/RI. 1990k. Final report: Aramco sustaining research project
 Environmental studies, Vol. XI, Biogeochemical investigations. Prepared for Saudi Aramco by the Water Resources and Environment Division, Research Institute, King Fahd University of Petroleum and Minerals, Dhahran, Saudi Arabia. Report Project No. 24079.
- KFUPM/RI. 1990. Aramco sustaining research project Environmental studies — Tarut Bay biotopes investigation: Seagrass and sand benthos. Research Institute, King Fahd University of Petroleum and Minerals, Dhahran, Saudi Arabia.
- KFUPM/RI. 1990. Saudi Aramco sustaining research project Marine environmental studies II, 1990-1994. No. 24131.
- KFUPM/RI. 1990g. Final report: Environmental impact assessment for the proposed installation of the offshore Safaniyah GOSP-4 and associated facilities, Vol. I, Text. Prepared for Saudi Aramco by the Water Resources and Environment Division, Research Institute, King Fahd University of Petroleum and Minerals, Dhahran, Saudi Arabia. Report Project No. 24129.
- KFUPM/RI. 1991. Gulf oil spill 1991 Arabian Gulf oil spill research program. Prepared for the Meteorology and Environmental Protection Administration by the Center for Environment and Water, Research Institute, King Fahd University of Petroleum and Minerals, Dhahran, Saudi Arabia. Report Project No. 24138.
- KFUPM/RI. 1991. Aramco sustaining research project Environmental studies. Vol. I, Overview: summary and conclusions. Prepared for the Arabian American Oil Company by Water Resources and Environment Division, Research Institute, King Fahd University of Petroleum and Minerals, Dhahran, Saudi Arabia. Report Project No. 24079.
- KFUPM/RI. 1991a. Annual progress report: Sustaining research project — Marine environmental studies. Prepared for Saudi Aramco by the Water Resources and Environment Division, Research Institute,



King Fahd University of Petroleum and Minerals, Dhahran, Saudi Arabia. Report Project No. 24131.

- KFUPM/RI. 1991b. Interim report: Gulf oil spill 1991 Arabian Gulf oil spill research program. Prepared for the Meteorology and Environmental Protection Administration by the Water Resources and Environment Division, Research Institute, King Fahd University of Petroleum and Minerals, Dhahran, Saudi Arabia. Report Project No. 24138.
- KFUPM/RI. 1992. Annual progress report: Sustaining research project — Marine environmental studies. Prepared for Saudi Aramco by the Water Resources and Environment Division, Research Institute, King Fahd University of Petroleum and Minerals, Dhahran, Saudi Arabia. Report Project No. 24131.
- KFUPM/RI. 1993. Ras Tanura refinery upgrade program: Marine environmental impact assessment. Prepared for Saudi Aramco by the Water Resources and Environment Division, Research Institute, King Fahd University of Petroleum and Minerals, Dhahran, Saudi Arabia. Report Project No. 24142.
- KFUPM/RI. 1994. Final report: Aramco sustaining research project Marine environmental studies,Vol. II, Dredging impact investigations. Prepared for Saudi Aramco by the Water Resources and Environment Division, Research Institute, King Fahd University of Petroleum and Minerals, Dhahran, Saudi Arabia. Report Project No. 24131.
- KFUPM/RI. 1994a. Final report: Aramco sustaining research project Marine environmental studies,Vol. II, Dredging impact investigations. Prepared for Saudi Aramco by the Water Resources and Environment Division, Research Institute, King Fahd University of Petroleum and Minerals, Dhahran, Saudi Arabia. Report Project No. 24131.
- KFUPM/RI. 1994b. Final report: Aramco sustaining research project Marine environmental studies, Vol. III, Abu Ali Causeway Impact Investigations. Prepared for Saudi Aramco by the Water Resources and Environment Division, Research Institute, King Fahd University of Petroleum and Minerals, Dhahran, Saudi Arabia. Report Project No. 24131.
- KFUPM/RI. 1994. Final report: Aramco sustaining research project — Marine environmental studies. Vol. V. Coral reef investigations. Prepared for Saudi Aramco, by the Water Resources and Environment Division, Research Institute, King Fahd University of Petroleum and Minerals, Dhahran, Saudi Arabia. Report Project No. 24131.
- KFUPM/RI. 1994c. Final report: Aramco sustaining research project — Marine environmental studies, Vol. VI, Outfall Investigations. Prepared for Saudi Aramco by the Water Resources and Environment Division, Research Institute, King Fahd University of Petroleum and Minerals, Dhahran, Saudi Arabia. Report Project No. 24131.
- KFUPM/RI. 1994d. Final report: Aramco sustaining research project — Marine environmental studies, Vol. VII, Platform investigations. Prepared for Saudi Aramco by the Water Resources and Environment Division, Research Institute, King Fahd University of Petroleum and Minerals, Dhahran, Saudi Arabia. Report Project No. 24131.
- KFUPM/RI. 1994e. Final report: Aramco sustaining research project Marine environmental studies, Vol. VIII, Hydrodynamic models for tidal, Wind-driven, and density-driven circulation in the Arabian Gulf. Prepared for Saudi Aramco by the Water Resources and Environment Division, Research Institute, King Fahd University of Petroleum and Minerals, Dhahran, Saudi Arabia. Report Project No. 24131.
- KFUPM/RI. 1994f. Final report: Aramco sustaining research project — Marine environmental studies, Vol. IX, Pollutant and sediment transport models. Prepared for Saudi Aramco by the Water Resources and Environment Division, Research Institute, King Fahd University of Petroleum and Minerals, Dhahran, Saudi Arabia. Report Project No. 24131.
- KFUPM/RI. 1994g. Final report: Aramco sustaining research project Marine environmental studies, Vol. X, Thermal and brine models for the Arabian Gulf. Prepared for Saudi Aramco by the Water

Resources and Environment Division, Research Institute, King Fahd University of Petroleum and Minerals, Dhahran, Saudi Arabia. Report Project No. 24131.

- KFUPM/RI 1994. Sustaining research project Marine environmental studies. Final report prepared for Saudi Aramco by the Center for Environment and Water, Research Institute, King Fahd University of Petroleum and Minerals, Dhahran, Saudi Arabia. Project No. CEW24131.
- KFUPM/RI. 1994. Sustaining research project Marine environmental studies, Final Report prepared for Saudi Aramco by the Center for Environment and Water, Research Institute, King Fahd University of Petroleum and Minerals, Dhahran, Saudi Arabia. Project No. CEW24131.
- KFUPM/RI. 1996. Annual progress report: Sustaining research project — Marine environmental studies. First annual report. Prepared for Saudi Aramco by the Water Resources and Environment Division, Research Institute, King Fahd University of Petroleum and Minerals, Dhahran, Saudi Arabia. Report Project No. 24154.
- KFUPM/RI. 1997. Annual progress report: Sustaining research project Marine environmental studies. Second annual report. Prepared for Saudi Aramco by the Water Resources and Environment Division, Research Institute, King Fahd University of Petroleum and Minerals, Dhahran, Saudi Arabia. Report Project No. 24154.
- KFUPM/RI. 1998. Annual progress report: Sustaining research project — Marine environmental studies. Third annual report. Prepared for Saudi Aramco by the Water Resources and Environment Division, Research Institute, King Fahd University of Petroleum and Minerals, Dhahran, Saudi Arabia. Report Project No. 24154.
- KFUPM/RI. 1999. Annual progress report: Sustaining research project Marine environmental studies. Fourth annual report. Prepared for Saudi Aramco by the Water Resources and Environment Division, Research Institute, King Fahd University of Petroleum and Minerals, Dhahran, Saudi Arabia. Report Project No. 24154.
- KFUPM/RI. 2000. Final report. Development of Red Sea biotope maps using Remote sensing imagery. Prepared for Saudi Aramco Environmental Protection Department by the Center for Environment and Water, Research Institute, King Fahd University of Petroleum and Minerals, Dhahran, Saudi Arabia. Report Project No. 24164.
- KFUPM/RI. 2001. Final report: Sustaining research project Marine environmental studies. Phase III, Vol IV, Sustaining research investigation Biological investigations: Coral reef monitoring, primary productivity, mangrove transplantation. Prepared for Saudi Aramco by the Center for Environment and Water, Research Institute, King Fahd University of Petroleum and Minerals, Dhahran, Saudi Arabia. Report Project No. 24154.
- KFUPM/RI. 2001a. Final report: Sustaining research project Marine environmental studies. Phase III, Vol I, Sustaining research investigation — Monitoring of cooling water discharges [RT Refinery, Safaniyah GOSP-4] — Sediment Transport [Abu Ali Bay]. Prepared for Saudi Aramco by the Center for Environment and Water, Research Institute, King Fahd University of Petroleum and Minerals, Dhahran, Saudi Arabia. Report No. 24154.
- KFUPM/RI. 2001b. Final report: Sustaining research project Marine environmental studies. Phase III, Vol II, Sustaining research investigation — Environmental impact assessment of offshore produced water. Prepared for Saudi Aramco by the Center for Environment and Water, Research Institute, King Fahd University of Petroleum and Minerals, Dhahran, Saudi Arabia. Report No. 24154.
- KFUPM/RI. 2001c. Final report: Sustaining research project Marine environmental studies. Phase III, Vol. III, Sustaining research investigation — Impacts of offshore drill cuttings disposal. Prepared for Saudi Aramco by the Center for Environment and Water, Research Institute, King Fahd University of Petroleum and Minerals, Dhahran, Saudi Arabia. Report No. 24154.



- KFUPM/RI. 2001d. Final report: Sustaining research project Marine environmental studies. Phase III, Vol. IV, Sustaining research investigation — Biological investigations: Coral reef monitoring, primary productivity, mangrove transplantation. Prepared for Saudi Aramco by the Center for Environment and Water, Research Institute, King Fahd University of Petroleum and Minerals, Dhahran, Saudi Arabia. Report Project No. 24154.
- KFUPM/RI. 2001e. Final report. Duba terminal permanent berth [BI-8232] Preliminary environmental assessment. Prepared for Lummus Alireza Ltd. Co. by the Center for Environment and Water, Research Institute, King Fahd University of Petroleum and Minerals, Dhahran, Saudi Arabia. Report Project No. CEW 2224.
- KFUPM/RI. 2001f. Final report. Environmental impact assessment for Abu Safah Offshore AM producing [300 MBCD] facilities project [BI-3028]. Prepared for Saudi Aramco by the Center for Environment and Water, Research Institute, King Fahd University of Petroleum and Minerals, Dhahran, Saudi Arabia. Report Project No. CEW2236.
- KFUPM/RI. 2002. Investigation of pollutant problems in Dammam Corniche water. Prepared for the Directorate of Dammam by Research Institute, King Fahd University of Petroleum and Minerals, Dhahran, Saudi Arabia, Report Project.
- KFUPM/RI. 2002a. Environmental impact assessment for the master plan for marine works and coastal reclamation in the Al Khafji joint operations concession area. Prepared for the Environmental Health and Safety QTP Department, Al Khafji Joint Operations, Jiddah, Saudi Arabia by the Center for Environment and Water, Research Institute, King Fahd University of Petroleum and Minerals, Dhahran, Saudi Arabia. Report No. CEW2255.
- KFUPM/RI. 2002b. Final report: Sustaining research project Marine environmental studies. Phase IV.Vol. 1–V. Prepared for Saudi Aramco by the Center for Environment and Water, Research Institute, King Fahd University of Petroleum and Minerals, Dhahran, Saudi Arabia. Report No. 24154.
- KFUPM/RI. 2003a. Final report: Coral reef survey in support of the marine and coastal damage assessment (OSDA). Prepared for the Presidency for Meteorology and Environment, by the Center for Environment and Water, Research Institute, King Fahd University of Petroleum and Minerals, Dhahran, Saudi Arabia. Report No. CEW2257.
- KFUPM/RI. 2003b. Final report: Oceanographic survey in support of the marine and coastal damage assessment OSDA). Prepared for the Presidency for Meteorology and Environment by the Center for Environment and Water, Research Institute, King Fahd University of Petroleum and Minerals, Dhahran, Saudi Arabia. Report No. CEW2256.
- KFUPM/RI. 2004a. Final report: Offshore MP facilities Qatif 15 KV Cable BI-8294) Environmental impact assessment. Prepared for the Saudi Aramco by the Center for Environment and Water, Research Institute, King Fahd University of Petroleum and Minerals, Dhahran, Saudi Arabia. Report No. CEW2278.
- KFUPM/RI. 2004b. Duba Marine Terminal BI-8232) Environmental impact assessment for the construction and removal of temporary roads. Prepared for the Saudi Aramco by the Center for Environment and Water, Research Institute, King Fahd University of Petroleum and Minerals, Dhahran, Saudi Arabia. Report No. CEW2259.
- KFUPM/RI. 2005. Final report: Environmental impact assessment for Manifa field development (nafd/l-001-06): Causeway construction. Prepared for the Arabian American Oil Company by the Center for Environment and Water, Research Institute, King Fahd University of Petroleum and Minerals, Dhahran, Saudi Arabia.
- KFUPM/RI. 2005a. Environmental assessment of the breakwaters in the Aziziyah area. Prepared for the Saad Trading and Contracting Company, Al-Khobar, Saudi Arabia. Prepared by the Center for

Environment and Water, KFUPM/RI, July 2005. Project No. CEW2304.

- KFUPM/RI. 2005b. Final report: Environmental impact assessment North Safaniyah artificial lift [BI-10-00047]. Prepared for the Saudi Aramco by the Center for Environment and Water, Research Institute, King Fahd University of Petroleum and Minerals, Dhahran, Saudi Arabia. Report No. CEW2285.
- KFUPM/RI. 2006. Environmental impact assessment for Manifa field development (Nafd/L-001-06): Causeway construction and dredging. Prepared for Saudi Aramco, Dhahran, Saudi Arabia.
- KFUPM/RI. 2006a. Final report: Environmental impact assessment for Manifa field development (NAFD/L-001-06): Causeway construction and dredging. Prepared for Saudi Aramco by the Center for Environment and Water, Research Institute, King Fahd University of Petroleum and Minerals, Dhahran, Saudi Arabia. Report No. CEW2328.
- KFUPM/RI. 2006a. Section 2: Physical oceanography. pp. 25–97. In: Oceanographic survey in support of the marine and coastal damage assessment (Project Number CEW2256), Final report, Vol. 1. Prepared for Presidency of Meteorology and Environment (Dammam, Saudi Arabia) by the Center for Environment and Water, King Fahd University of Petroleum and Minerals. Submitted through Saudi Company for Environmental Works Ltd. (Al-Khobar, Saudi Arabia), Dhahran.
- KFUPM/RI. 2006a. Study of Al-Khafji seawater quality and marine habitats (Project No. CEW2293). Research Institute, King Fahd University of Petroleum and Minerals, Dhahran, Saudi Arabia.
- KFUPM/RI. 2006b. Study of Al-Khafji seawater quality and marine habitats. Prepared for Al-Khafji joint operations by the Center for Environment and Water, Research Institute, King Fahd University of Petroleum and Minerals, Dhahran, Saudi Arabia. Report No. CEW2293.
- KFUPM/RI. 2006a. Study of Al-Khafji seawater quality and marine habitats. Final report prepared for Al-Khafji joint operations by the Center for Environment and Water, Research Institute, King Fahd University of Petroleum and Minerals, Dhahran, Saudi Arabia. Project No. CEW2293.
- KFUPM/RI. 2006b. Environmental impact assessment for Manifa field development (NAFD/L-001-06): Causeway construction recommended causeway configuration for engineering design scoping (Project No. CEW2328). Research Institute, King Fahd University of Petroleum and Minerals, Dhahran, Saudi Arabia.
- KFUPM/RI. 2006b. Section 3: Chemical oceanography, pp. 98-180, in: Oceanographic survey in support of the marine and coastal damage assessment (Project Number CEW2256), Final report, Vol. 1. Prepared for Presidency of Meteorology and Environment (Dammam, Saudi Arabia) by the Center for Environment and Water, King Fahd University of Petroleum and Minerals. Submitted through Saudi Company for Environmental Works Ltd. (Al-Khobar, Saudi Arabia), Dhahran.
- KFUPM/RI. 2006c. Environmental risk and damage assessment of small scale oil spill off the Al-Jubail coast, Arabian Gulf. Prepared for Saudi Aramco Shell Refinery Company SASREF) by the Center for Environment and Water, Research Institute, King Fahd University of Petroleum and Minerals, Dhahran, Saudi Arabia. Report No. CEW2301.
- KFUPM/RI. 2006c. Section 5.3: Phytoplankton, pp. 280-343. In: Oceanographic survey in support of the marine and coastal damage assessment (Project No. CEW2256), Final report, Vol. 1. Prepared for Presidency of Meteorology and Environment (Dammam, Saudi Arabia) by the Center for Environment and Water, King Fahd University of Petroleum and Minerals. Submitted through Saudi Company for Environmental Works Ltd. (Al-Khobar, Saudi Arabia), Dhahran.
- KFUPM/RI. 2006d. Preliminary environmental assessment of marine



ecology at the Qurayyah seawater treatment plant. Prepared for the SNC-Lavalin Inc. by the Center for Environment and Water, Research Institute, King Fahd University of Petroleum and Minerals, Dhahran, Saudi Arabia. Report No. CEW2327.

- KFUPM/RI. 2006e. Final report: Environmental baseline survey for proposed central processing facilities at Khurais Prepared for Saudi Company for Environmental Works Ltd. Al-Khobar by the Center for Environment and Water, Research Institute, King Fahd University of Petroleum and Minerals, Dhahran, Saudi Arabia. Report No. CEW2321.
- KFUPM/RI. 2006f. Final report: Duba marine terminal permanent berth (BI-8232) Marine environmental impact assessment and monitoring study. Prepared for Saudi Company for Environmental Works Ltd. Al-Khobar by the Center for Environment and Water, Research Institute, King Fahd University of Petroleum and Minerals, Dhahran, Saudi Arabia. Report No. CEW2259.
- KFUPM/RI. 2006g. Environmental impact assessment of decommissioning a portion of the breakwaters at Aziziyah, Arabian Gulf. Prepared for Saad Trading and Contraction Company by the Center for Environment and Water, Research Institute, King Fahd University of Petroleum and Minerals, Dhahran, Saudi Arabia. Report No. CEW2304.
- KFUPM/RI. 2006h. Environmental impact assessment for the BerRI. Causeway and associated drill site landfilling. Prepared for Saudi Aramco by the Center for Environment and Water, Research Institute, King Fahd University of Petroleum and Minerals, Dhahran, Saudi Arabia. Project No. CEW2303.
- KFUPM/RI 2006b. Environmental impact assessment for Manifa Field development (NAFD/L-001-06): Causeway construction recommended Causeway configuration for engineering design scoping. Final report prepared for Saudi Aramco by the Center for Environment and Water, Research Institute, King Fahd University of Petroleum and Minerals, Dhahran, Saudi Arabia. Project No. CEW2328.
- KFUPM/RI. 2007. Final report on "Oceanographic survey in support of the marine and coastal damage assessment (II): Fisheries, ecosystem analysis, databases and references." Prepared for Presidency of Meteorology and Environment, Dammam, Saudi Arabia. Report Project No. CEW2256.
- KFUPM/RI. 2007b. Environmental impact assessment for Manifa field development (NAFD/L): Causeway construction and dredging. Prepared for Saudi Aramco by the Center for Environment and Water, Research Institute, King Fahd University of Petroleum and Minerals, Dhahran, Saudi Arabia. Project No. CEW2338.
- KFUPM/RI. 2007c. Environmental impact assessment for Manifa field development: platforms, pipelines and submarine cables (BI-10-00452 and BI-10-00453). Prepared for Saudi Aramco by the Center for Environment and Water, Research Institute, King Fahd University of Petroleum and Minerals, Dhahran, Saudi Arabia. Project No. CEW2338.
- KFUPM/RI. 2007d. Environmental baseline survey: Manifa central processing facilities (MCPF). Prepared for A. Al-Saihati, A. Fattani and O. Al Othman Consulting Engineering Co., Al-Khobar, Saudi Arabia by the Center for Environment and Water, Research Institute, King Fahd University of Petroleum and Minerals, Dhahran, Saudi Arabia. Project No. CEW2341.
- KFUPM/RI.2007e. Environmental impact assessment for Tanajib channel and basin dredging. Prepared for Saudi Aramco by the Center for Environment and Water, Research Institute, King Fahd University of Petroleum and Minerals, Dhahran, Saudi Arabia. Project No. CEW2350.
- KFUPM/RI. 2007. Sustaining research project, marine environmental studies — Phase IV, Chapter II, Arabian Gulf coral reef monitoring. Final report prepared for Saudi Aramco, by the Center for Environment and Water, Research Institute, King Fahd University

of Petroleum and Minerals, Dhahran, Saudi Arabia. Project No. CEW2233.

- KFUPM/RI. 2007f. Final report: Study of Al-Khafji seawater quality and marine habitats. Prepared for Al-Khafji Joint Operations, Al-Khafji, Saudi Arabia by the Center for Environment and Water, Research Institute, King Fahd University of Petroleum and Minerals, Dhahran, Saudi Arabia. Report No. CEW2293.
- KFUPM/RI. 2007a. Final report. Environmental impact assessment for the New Arabia-Bahrain pipeline (BI-10-01110). Prepared for the Arabian American Oil Company by Water and Environment Division, Research Institute, King Fahd University of Petroleum and Minerals, Dhahran, Saudi Arabia. Report Project No. CEW 2331.
- KFUPM/RI. 2008. Final report: Sustaining research project Marine environmental studies. Phase IV, Vol. I, Sustaining research investigation — Study of water quality and eutrophication in Saudi Gulf coastal waters. Prepared for Saudi Aramco by the Center for Environment and Water, Research Institute, King Fahd University of Petroleum and Minerals, Dhahran, Saudi Arabia. Report No. CEW2233.
- KFUPM/RI. 2008. The marine capture fisheries of the Saudi Arabian Gulf. White, S.T., Al-Suwailem, A.M. and Vivekanandan, E.V. (eds.). Center for Environment and Water, Research Institute, King Fahd University of Petroleum and Minerals, Dhahran, Saudi Arabia.
- KFUPM/RI. 2008. Environmental impact assessment for Karan platforms, power (Bi-10-00579) and pipelines (Bi-10-00580) construction. Final report submitted to Saudi Aramco, Dhahran, by Center for Environment and Water, Research Institute, King Fahd University of Petroleum and Minerals, Dhahran, Saudi Arabia. Project Number CEW 2357.
- KFUPM/RI. 2008a. Environmental impact assessment for Karan platforms, power (BI-1-00579) and pipelines (BI-10-00580). Prepared for Saudi Aramco by the Center for Environment and Water, Research Institute, King Fahd University of Petroleum and Minerals, Dhahran, Saudi Arabia. Project No. CEW2357.
- KFUPM/RI. 2008b. Final report. Saudi Aramco/KFUPM-RI sustaining research project — Marine environmental studies — Phase IV — Arabian Gulf coral reef monitoring. Prepared for Saudi Aramco by the Center for Environment and Water, Research Institute, King Fahd University of Petroleum and Minerals, Dhahran, Saudi Arabia. Project No. 2233.
- KFUPM/RI. 2009a. Environmental impact study for channel dredging at Safaniyah. Prepared for Saudi Aramco by the Center for Environment and Water, Research Institute, King Fahd University of Petroleum and Minerals, Dhahran, Saudi Arabia. Project No. CEW2360.
- KFUPM/RI. 2009b. Environmental impact assessment for the Ras Tanura refinery expansion project — Landfilling and dredging. Prepared for Saudi Aramco by the Center for Environment and Water, Research Institute, King Fahd University of Petroleum and Minerals, Dhahran, Saudi Arabia. Project No. CEW2370.
- KFUPM/RI. 2009c. Environmental impact assessment and monitoring for drill cutting disposal at Manifa: Prepared for Saudi Aramco by the Center for Environment and Water, Research Institute, King Fahd University of Petroleum and Minerals, Dhahran, Saudi Arabia. Project No. CEW2359.
- KFUPM/RI. 2009a. Environmental impact assessment for the Ras Tanura integrated project — Dredging. Prepared for Saudi Aramco by the Center for Environment and Water, Research Institute, King Fahd University of Petroleum and Minerals, Dhahran, Saudi Arabia. Project No. CEW2365.
- KFUPM/RI. 2009f. Environmental impact assessment for the upgrade of crude gathering and power supply facilities phase I — Safaniyah field. Prepared for Saudi Aramco by the Center for Environment and Water, Research Institute, King Fahd University of Petroleum and Minerals, Dhahran, Saudi Arabia. Project No. CEW2373.
- KFUPM/RI. 2009e. Environmental impact study for the Ras Tanura



integrated project — Dredging: Prepared for Kellogg Brown and Root Saudi Limited Co. by the Center for Environment and Water, Research Institute, King Fahd University of Petroleum and Minerals, Dhahran, Saudi Arabia. Project No. CEW2361.

- KFUPM/RI. 2009d. Development of operational marine modeling system: Prepared for Saudi Aramco by the Center for Environment and Water, Research Institute, King Fahd University of Petroleum and Minerals, Dhahran, Saudi Arabia. Project No. CEW2325.
- KFUPM/RI. 2009g. Environmental impact assessment for the Ras Tanura refinery expansion project — Landfilling and dredging. Prepared for Saudi Aramco by the Center for Environment and Water, Research Institute, King Fahd University of Petroleum and Minerals, Dhahran, Saudi Arabia. Project No. CEW2370.
- KFUPM/RI. 2009h. Marine environmental monitoring of the New Khursaniyah 30" dia. pipeline (BI-10-08022) project. Prepared for the Environment Protection Department, Saudi Aramco, by the Center for Environment and Water, Research Institute, King Fahd University of Petroleum and Minerals, Dhahran, Saudi Arabia. Project No. CEW2336.
- KFUPM/RI. 2010a. Environmental impact assessment for the Ras Tanura refinery expansion project — Dredging and landfilling. Prepared for Saudi Aramco by the Center for Environment and Water, Research Institute, King Fahd University of Petroleum and Minerals, Dhahran, Saudi Arabia. Final Report, Project No. CEW2370.
- KFUPM/RI. 2010b. Marine environmental monitoring of the New Khursaniyah 30" dia. pipeline (B1-10-08022) project. Prepared for Saudi Aramco by the Center for Environment and Water, Research Institute, King Fahd University of Petroleum and Minerals, Dhahran, Saudi Arabia. Final Report, Project No. CEW2336.
- KFUPM/RI. 2010c. Marine environmental monitoring of the Manifa causeway. Final report. Prepared for Saudi Aramco by the Center for Environment and Water, Research Institute, King Fahd University of Petroleum and Minerals, Dhahran, Saudi Arabia. Project No. CEW2342.
- KFUPM/RI. 2010d. Environmental impact assessment for the upgrade of crude gathering and power supply facilities phase 1 — Safaniyah field. Prepared for Saudi Aramco by the Center for Environment and Water, Research Institute, King Fahd University of Petroleum and Minerals, Dhahran, Saudi Arabia. Final Report, Project No. CEW2373.
- KFUPM/RI. 2010e. Environmental impact assessment for upgrade of the fire protection system, Ju'aymah offshore platform. Prepared for Saudi Aramco by the Center for Environment and Water, Research Institute, King Fahd University of Petroleum and Minerals, Dhahran, Saudi Arabia. Project No. CEW2381.
- KFUPM/RI. 2010f. Environmental impact assessment for environmental impact assessment for Arabiyah–Hasbah platforms, power (BI-10-00916) and subsea pipelines (BI-10-00917). Prepared for Saudi Aramco by the Center for Environment and Water, Research Institute, King Fahd University of Petroleum and Minerals, Dhahran, Saudi Arabia. Project No. CEW2382.
- KFUPM/RI. 2010e. Environmental impact assessment for installing instrument scrapping facilities at Zuluf and Marjan oil fields. Prepared for Saudi Aramco by the Center for Environment and Water, Research Institute, King Fahd University of Petroleum and Minerals, Dhahran, Saudi Arabia. Project No. CEW2379.
- KFUPM/RI. 2010g. Environmental impact assessment for environmental impact assessment for Arabiyah–Hasbah platforms, power (BI-10-00916) and subsea pipelines (BI-10-00917). Prepared for Saudi Aramco by the Center for Environment and Water, Research Institute, King Fahd University of Petroleum and Minerals, Dhahran, Saudi Arabia. Project No. CEW2382.
- KFUPM/RI. 2011. Environmental impact assessment for Arabiyah-Hasbah platforms, power (BI-10-00916) and subsea pipelines (BI-10-00917). Prepared for Saudi Aramco by the Water Resources and

Environment Division, Research Institute, King Fahd University Petroleum and Minerals, Dhahran, Saudi Arabia. Report Project No. CEW02382.

- KFUPM/RI. 2012. Environmental assessment for the Tarut Bay pipelines and structural support system. Prepared for Saudi Aramco by the Center for Environment and Water, Research Institute, King Fahd University of Petroleum and Minerals, Dhahran, Saudi Arabia. Project No. CEW2390.
- KFUPM/RI. 2013. Final report. Saudi Aramco/KFUPM-RI sustaining research project — Marine environmental studies — Phase V — Arabian Gulf coral reef monitoring. Prepared for Saudi Aramco by the Center for Environment and Water, Research Institute, King Fahd University of Petroleum and Minerals, Dhahran, Saudi Arabia. Project No. 2244.
- KFUPM/RI. 2013b. Final report Environmental impact assessment for the expansion of two drill sites on the BerRI Causeway. Prepared for Saudi Aramco by the Center for Environment and Water, Research Institute, King Fahd University of Petroleum and Minerals, Dhahran, Saudi Arabia. Project No. CEW2400.
- KFUPM/RI. 2013c. Final report Environmental impact assessment for dredging (category III) for upgrade of electrical power supply to Abu Ali plants. Prepared for Zuhair Fayez Partnership by the Center for Environment and Water, Research Institute, King Fahd University of Petroleum and Minerals, Dhahran, Saudi Arabia. Project No. CEW2399.
- KFUPM/RI. 2013e. Final report Environmental impact assessment for maintenance dredging to the existing Ras Tanura West pier basin and channel. Prepared for Saudi Aramco by the Center for Environment and Water, Research Institute, King Fahd University of Petroleum and Minerals, Dhahran, Saudi Arabia. Project No. CEW2411.
- KFUPM/RI. 2013f. First annual report Monitoring and assessing the marine environment in the vicinity of Saudi Aramco offshore facilities in the Arabian Gulf. Prepared for Saudi Aramco by the Center for Environment and Water, Research Institute, King Fahd University of Petroleum and Minerals, Dhahran, Saudi Arabia. Project No. CEW2416.
- KFUPM/RI. 2013g. Final report. Saudi Aramco/KFUPM-RI. sustaining research project — Marine environmental studies — Phase V — Arabian Gulf coral reef monitoring. Prepared for Saudi Aramco by the Center for Environment and Water, Research Institute, King Fahd University of Petroleum and Minerals, Dhahran, Saudi Arabia. Project No. 2244.
- KFUPM/RI. 2013a. Monitoring and assessing the marine environment in the vicinity of Saudi Aramco offshore facilities in the Arabian Gulf. Final report prepared for Saudi Aramco by the Center for Environment and Water, Research Institute, King Fahd University of Petroleum and Minerals, Dhahran, Saudi Arabia. Project No. CEW2416.
- KFUPM/RI. 2013a. Final report Offshore environmental baseline survey in the Kingdom of Saudi Arabia sector for the Dorra oil field development. Prepared for WorleyParsons Europe Ltd. Middlesex, United Kingdom by the Center for Environment and Water, Research Institute, King Fahd University of Petroleum and Minerals, Dhahran, Saudi Arabia. Project No. CEW2398.
- KFUPM/RI. 2014a. Second annual report Monitoring and assessing the marine environment in the vicinity of Saudi Aramco offshore facilities in the Arabian Gulf. Prepared for Saudi Aramco by the Center for Environment and Water, Research Institute, King Fahd University of Petroleum and Minerals, Dhahran, Saudi Arabia. Project No. CEW2416.
- KFUPM/RI. 2014b. Final report Environmental impact assessment for the new replacement Safaniyah Trunklines Tl-12 and Tl-13. Prepared for Saudi Aramco by the Center for Environment and Water, Research Institute, King Fahd University of Petroleum and Minerals, Dhahran, Saudi Arabia. Project No. CEW2414.



- KFUPM/RI. 2014b. Status assessment and monitoring of the Saudi Arabian waters of the Arabian Gulf. Final Report prepared for Saudi Aramco by the Center for Environment and Water, Research Institute, King Fahd University of Petroleum and Minerals, Dhahran, Saudi Arabia. Project No. CEW2416.
- KFUPM/RI. 2014. Sustaining research project marine environmental studies. Final report prepared for Saudi Aramco by the Center for Environment and Water, Research Institute, King Fahd University of Petroleum and Minerals, Dhahran, Saudi Arabia. Project No. CEW2344.
- KFUPM/RI. 2014. Aramco sustaining research project environmental studies. Fifth Final Report. Prepared for Saudi Aramco by Center for Environment and Water, Research Institute, King Fahd University of Petroleum and Minerals, Dhahran, Saudi Arabia. Unpublished.
- KFUPM/RI. 2015. Sustaining research project: Marine environmental studies, phase V. Final report submitted to the Arabian American Oil Company by the Marine Studies Section, Center for Environment and Water, Research Institute, King Fahd University of Petroleum and Minerals, Dhahran, Saudi Arabia. Report Project No. 2344.
- KFUPM/RI. 2015. Marine environmental monitoring of the Manifa Causeway — Post-construction. Annual report prepared for Saudi Aramco by the Center for Environment and Water, Research Institute, King Fahd University of Petroleum and Minerals, Dhahran, Saudi Arabia. Project No. CEW2410.
- KFUPM/RI. 2015a. Final report: Sustaining research project Marine environmental studies. Phase V. Investigations on marine environmental conditions in Saudi Arabian waters of the Arabian Gulf. Prepared for Saudi Aramco by the Center for Environment and Water, Research Institute, King Fahd University of Petroleum and Minerals, Dhahran, Saudi Arabia. Report No. 2344.
- KFUPM/RI. 2015b. Final Report. Environmental Impact Assessment for the Hasbah offshore gas facilities increment II (BI-10-01902). Prepared for Saudi Aramco by the Center for Environment and Water, Research Institute, King Fahd University of Petroleum and Minerals, Dhahran, Saudi Arabia. Project No. CEW2429.
- KFUPM/RI. 2016. Fisheries program Assessment and management of essential fish habitats in Saudi Arabian waters. Draft final report under preparation for Saudi Aramco by the Center for Environment and Water, Research Institute, King Fahd University of Petroleum and Minerals, Dhahran, Saudi Arabia. Project No. CEW2375.
- Khalaf, E., Literathy, P. and Anderlini, V. 1981. Vanadium as a tracer of chronic oil pollution in the sediments of Kuwait. Proceedings of the 2nd International Symposium on Interaction between Sediment and Freshwater, June 14–18, 1981, Kingston, Ontario, Canada.
- Khaleghi Ghadiri, M. and Gorki, A. 2004. Natural remedies for impotence in medieval Persia. International Journal of Impotence Research 16:80–83.
- Khan, M.A. and Al-Homaid, N.A. 2003. Remote sensing study on mangrove depletion Tarut Bay, Saudi Arabia, pp. 227-233, in Alsharan, A.S., Wood, W.W., Goudie, A.S., Fowler, A.R. and Abdellatif, E.M. (eds.). Desertification in the 3rd Millenium. A.A. Balkema: Rotterdam.
- Khan, M.A. and Kumar, A. 2009. Impact of "urban development" on mangrove forests along the West Coast of the Arabian Gulf. *Earth Science India* 2: 159–173.
- Khan, M.A., Boer, B., Kust, G.A. and Barth, H-J. 2006. Sabkha ecosystems. Vol. II: West and Central Asia. Springer, 259 p.
- Khan, M.A., Böer, B., Öztürkm M., Al-Abdessalam, T.Z., Clusener-Godt, M. and Gul, B. 2014. Sabkha ecosystems: Vol. IV: Cash crop halophyte and biodiversity conservation. *Tasks for Vegetation Science* 47: 339, Springer.
- Khan, N.N.Y., Munawar, M. and Price, A.R. 2002. The Gulf ecosystem: Health and sustainability. Backhuys.
- Khan, N.Y. 2007. Multiple stressors and ecosystem-based management in the Gulf. *Aquatic Ecosystem Health and Management* 103: 259–267.
- Khan, N.Y., Munawar, M. and Price, A.R.G. 2002. Environmental trends and integrated management of the Gulf, pp. 483-494, in Khan, N.Y.,

Munwar, M. and Price, A.R.G. (eds.). The Gulf ecosystem: Health and sustainability. Backhuys Publishers, Leiden.

- Kiani, M.S., Iqbal, P., Siddiqui, P.J.A. and Moazzam, M. 2013. First records of the striped dolphin (Stenella coeruleoalba) and roughtoothed dolphin (Steno bredanensis) in Pakistani waters: a review of occurrence and conservation status in the Indian Ocean. *Pakistan Journal of Zoology* 45(4): 1113–1123.
- Kikuchi, T. and Peres, J.M. 1977. Consumer ecology of seagrass beds, pp. 147-193, in McRoy, C.P. and Helfferich, C. (eds.). Seagrass ecosystems. Marcel Dekker Inc., New York.
- Killick, R. and Moon, J. (eds.). 2005. The early dilmun settlement at Saar. Archaeology International in association with London-Bahrain Archaeological Expedition, Ludlow.
- Kimor, B. 1973. Plankton relationships of the Red Sea, Persian Gulf, and Arabian Sea, pp. 221–232, in Zeirtzschel, B. (ed.). Ecological studies, analysis and synthesis. Vol. 3. Biology of the Indian Ocean. Springer Verlag, Berlin.
- King, H. 2004. Communal behaviour of Socotra cormorant, Bahrain. *Phoenix* 20: 25-28.
- Kinsey, D.W. 1991. The coral reef: An owner-built, high density, fully serviced, self-sufficient, housing estate in the desert: Or is it? *Symbiosis* 10: 1–22.
- Kinsman, D.J. 1964. Recent carbonate sedimentation near Abu Dhabi, Trucial Coast, Persian Gulf, Ph.D. Thesis, Univ. London.
- Kinsman, D.J. 1967. Huntite from a carbonate-evaporite environment. *Amer. Mineralogist* 52: 1332–1340.
- Kinsman, D.J. 1969. Modes of formation, sedimentary associations, and diagnostic features of shallow-water and supratidal evaporites. *Amer. Assoc. Petrol. Geologists Bull.* 53: 830–840.
- Kinsman, D.J.J. 1964. Reef coral tolerance of high temperatures and salinities. *Nature* 202: 1280-1282.
- Kinunen, W. and Walczak, P. 1970. Persion Gulf sea turtle nesting surveys. Report of the sport fisheries and marine biology Persian Gulf sea turtles job completion report.
- Kinzie, R.A. and Hunter, T. 1987. Effect of light quality on photosynthesis of the reef coral Montipora verrucosa. *Marine Biology* 94: 95-109.
- Kinzie, R.A., Jokiel, P.L. and York, R. 1984. Effects of light of altered spectral composition on coral zooxanthellae associations and on zooxanthellae in vitro. *Marine Biology* 78: 239-248.
- Kiorbe, T., Mohlenberg, F and Nohr, O. 1981. Effect of suspended bottom material on growth and energetics in Mytilus edulis. *Marine Biology* 61: 283-288.
- KISR.1985.Marine Monitoring Research Programs in the State of Kuwait. Proc. ROPME Symposium on Regional Marine Monitoring and Research Programs, UAE University, Al-Ain, United Arab Emirates. Kuwait Institute for Scientific Research.
- Kiszka, J. 2012. Bycatch assessment of vulnerable megafauna in coastal artisanal fisheries in the southwest Indian Ocean. Final report to South West Indian Ocean Fisheries Project (SWIOFP), 113 p.
- Koch, E.W. 2001. Beyond light: Physical, geological and geochemical parameters as possible submersed aquatic vegetation habitat requirements. *Estuaries* 24: 1–17.
- Koch, E.W. and Gust, G. 1999. Water flow in tide and wave dominated beds of the seagrass Thalassia testudinum. *Marine Ecology Progress* Series 184: 63-72.
- Koch, M.S., Schopmeyer, S.A., Kyhn-Hansen, C., Madden, C.J. and Peters, J.S. 2007. Tropical seagrass species tolerance to hypersalinity stress. *Aquatic Botany* 86: 14–24.
- Kock, D. and Nader, I.A. 1996. Terrestrial mammals of the Jubail marine wildlife sanctuary, pp. 421-437, in Krupp, F, Abuzinada, A.H. and Nader, I.A. (eds.). A marine wildlife sanctuary for the Arabian Gulf. Environmental research and conservation following the 1991 Gulf War oil spill. NCWCD, Riyadh and Senckenberg Research Institute, Frankfurt aM, Germany.
- Konyuhov, A.I. and Maleki, B. 2006. The Persian Gulf basin: Geological



history, sedimentary formations, and petroleum potential. Lithology and Mineral Resources 41(4): 344–361.

- Kott, P. 1981. The ascidians of the reef flats of Fiji. Proceedings of the Linnaean Society, New South Wales 105: 147–212.
- Kovalev, A.V. 1988. Structure of zooplankton communities and its changes in the offshore Atlantic and in the Mediteranean basin. Diss. of Doctor of Biol. Sciences. *Sevestopol*: 1–454 (in Russian).
- Krishnakumar, P.K., Miller, J.D. and Ashraf, T.T. Chapter 2. The physical environment of the Arabian Gulf, in Al-Abdulkader, K., Loughland, R.A. and Qurban, M.A. (eds.). Ecosystems of the Western Arabian Gulf: 40 years of marine research — A book for managers, planners and researchers. Environmental Protection Department, Saudi Aramco.
- Krishnakumar, P.K., Qurban, M.A., Lindo, R., Joydas, T.V., Lin, J.Y., Al-Abdulkader, K., McCain, J.C. and Roa-Ureta, R. (unpublished). The present status of coral reefs in the Western Arabian Gulf. (Manuscript under preparation.)
- Kropach, C. 1975. The yellow-bellied sea snake, Pelamis, in the eastern Pacific, pp. 185–213, in Dunson, W.A. (ed.). The biology of sea snakes. University Park Press, Baltimore, MD, USA.
- Krupp, F. 2002. Marine protected areas, pp. 447-473, in Khan, N., Munawar, M. and Price, A.R.G. (eds.). The Gulf ecosystem: Health and sustainability, Backhuys Publishers, Leiden, the Netherlands.
- Krupp, F. and Jones, D.A. 1993. The creation of a marine sanctuary after the 1991 Gulf War oil spill. *Marine Pollution Bulletin* 27: 315–323.
- Krupp, F. and Müller, T. 1994. The status of fish populations in the northern Arabian Gulf two years after the 1991 Gulf War oil spill. *Courier Forschungsinst Senckenb* 166: 67–75.
- Krupp, F., Abuzinada, A.H. and Nader, I.A. (eds.). 1996. A Marine wildlife sanctuary for the Arabian Gulf — Environmental research and conservation following the 1991 Gulf War oil spill. National Commission for Wildlife Conservation and Development/ Senckenbergische Naturforschende Gesellschaft, Riyadh/Frankfurt, 502 p., plus appendices.
- Krupp, F., Al-Muftah, A., Jones, D.A. and Hoolihan, J. 2006. Marine and coastal ecosystem management requirements in the Arabian Peninsula with special regard to water resources, pp. 73-87, in Amer, K.M., Böer, B., Brook, M.C., Adeel, Z., Clüsener-Godt, M. and Saleh, W. (eds.). Policy perspectives for ecosystem and water management in the Arabian Peninsula. United Nations University, Ontario, Canada.
- Kuo, J. and den Hartog, C. 2006. Seagrass morphology, anatomy, and ultrastructure, pp. 51–87, in Larkum, A.W.D., Orth, R.J. and Duarte, C.M. (eds.). Seagrasses: Biology, ecology and their conservation. Springer, London.
- Kuronuma, K. 1974. Arabian Gulf fishery oceanographic survey by the Umitaka Maru, training research vessel, Tokyo University of Fisheries with collaboration of Kuwait Institute for Scientific Research.
- Kwan, D. 2002. Toward a sustainable indigenous fishery for dugongs in Torres Strait: A contribution of empirical data and process. Ph.D. Thesis, School of Tropical Environment Studies and Geography. James Cook University, Townsville, Australia.
- Lai, H.C., Lim, K-H. and Lim, C.P. 1984. Effects of oil on mangroves in field conditions, pp. 123-138, in Lai, H.C. and Feng, M.C. (eds.). Fate and effects of oil in the mangrove environment. Univ. Sains Malaysia, Penang.
- Laist, D.W. 1997. Impacts of marine debris: Entanglement of marine life in marine debris including a comprehensive list of species with entanglement and ingestion records, pp. 99-139, in Coe, J.M. and Rogers, D.B. (eds.). Marine debris sources, impacts and solutions. Springer-Verlag, New York.
- Lal, A., Arthur, R., Marbà, N., Lill A. and Alcoverro, T. 2010. Implications of conserving an ecosystem modifier: Increasing green turtle Chelonia mydas densities substantially alters seagrass meadows. *Biological Conservation* 143: 2730-2738.

- Lambeck, K. 1996. Shoreline reconstructions for the Persian Gulf since the last glacial maximum. *Earth and Planetary Science Letters* 142: 43–57.
- Lambert, G. 2001. A global overview of ascidian introductions and their possible impact on the endemic fauna, pp. 249-257, in Sawada, H., Yokosawa, H. and Lambert, C.C. (eds.). The biology of ascidians. Springer-Verlag, Tokyo.
- Lambert, G. 2005. Ecology and natural history of the protochordates. *Canadian Journal of Zoology* 83: 34-50.
- Lancaster, W. 1986. Preliminary reports, Dhahran, Saudi Arabia, 1983-1986 (unpublished).
- Langman, O.C., Hale, J.A., Cormack, C.D., Risk, M.J. and Madon, S.P. 2012. Developing multimetric indices for monitoring ecological restoration progress in salt marshes. *Marine Pollution Bulletin* 64: 820– 835.
- Lanyon, J.M. 1991. The nutritional ecology of the dugong Dugong dugon in tropical north Queensland. Unpublished Ph.D. Thesis dissertation, Monash University, Victoria, Australia, 337 p.
- Lanyon, J.M., Limpus, C.J. and March, H. 1989. Dugongs and turtles: Grazers in the seagrass system, pp. 610-634, in Larkum, A.W., McComb, A.J. and Shepherd, S.A. (eds.). Biology of seagrasses. Elsevier, Amsterdam, the Netherlands.
- Lardner R.W., Lehr, W.J., Fraga, R.J. and Sarhan, M.A. 1988. A model of residual currents and pollution transport in the Arabian Gulf. *Applied Mathematical Modelling* 12: 379–390.
- Lardner, R.W., Belen, M.S. and Cekige, H.M. 1982. Finite difference model for tidal flows in the Arabian Gulf. *Comp. Maths. Appls.* 8(6): 425-444.
- Lattemann, S. 2005. Seawater desalination Environmental impact. http://www.paua.de/ Impacts.htm#cleaning.
- Lattemann, S. 2010. Development of environmental impact assessment and decision support system for seawater desalination plants. Ph.D. Dissertation, CRC Press/Balkema, 276 p.
- Lattemann, S. and Höpner, T. 2008. Environmental impact and impact assessment of seawater desalination. *Desalination* 220: 1-15.
- Laurans, Y., Pascal, N., Binet, T., Brander, L., Clua, E., David, G., Rojat, D. and Seidl, A. 2013. Economic valuation of ecosystem services from coral reefs in the South Pacific: Taking stock of recent experience. *Journal of Environmental Management* 116: 135-144.
- Layman, C.A., Allgeier, J.E., Yeager, L.A. and Stoner, E.W. 2013. Thresholds of ecosystem response to nutrient enrichment from fish aggregations. *Ecology* 94: 530–536.
- Le Provost, C. 1983. Models for tides in the KAP region, pp. 37-45, in El-Sabh, M.I. (ed.). Oceanographic modelling of the Kuwait action plan region. UNESCO Reports in *Marine Sciences*, Vol. 28.
- Lee Long, W.J., Mellors, J.E. and Coles, R.G. 1993. Seagrasses between Cape York and Hervey Bay, Queensland, Australia. *Aust. J. Mar. Freshw. Res* 44: 19-31.
- Lee, K-S. and Dunton, K.H. 1996. Production and carbon reserve dynamics of the seagrass Thalassia testudinum in Corpus Christi Bay, Texas, USA. *Mar. Ecol. Prog. Ser.* 143: 201–210.
- Lee, R.F., Sauerheber, A. and Dobbs, G.H. 1972. Uptake, metabolism and discharge of polycyclic aromatic hydrocarbons by marine fish. *Mar. Biol.* 17: 201–208.
- Lehr, W.J. 1983. A brief survey of oceanographic modeling and oil spill studies in the region. Symposium/Workshop on iceanographic modeling of the Kuwait action plan region, King Fahd University of Petroleum and Minerals, Dhahran, Saudi Arabia, October 15-17, 1983.
- Lehr, W.J. 1984. A brief survey of oceanographic modeling and oil spill studies in the KAP region, pp. 4-11, in El-Sabh, M.I. (ed.). Oceanographic modeling of the Kuwait action plan region. UNESCO Reports in Marine Sciences, Paris.
- Lenz, J. 2000. Introduction, in Harris, R.P., Wiebe, P.H., Lenz, J., Skjoldal, H.R. and Huntley, M. (eds.). ICES Zooplankton methodology manual. Academic Press, London.



- Les, D.H., Cleland, M.A. and Waycott, M. 1997. Phylogenetic studies in the Alismatidae, II: Evolution of the marine angiosperms (seagrasses) and hydrophily. *Systematic Botany* 22: 443–463.
- Leslie, H.M. and McLeod, K.L. 2007. Confronting the challenges of implementing marine ecosystem-based management. *Frontiers in Ecology and the Environment* 5: 540-548.
- Leviton, A.E., Anderson, S.C., Adler, K. and Minton, S.A. 1992. Handbook to Middle East amphibians and reptiles. Society for the study of Amphibians and Reptiles, Ithaca, New York, USA, 252 p.
- Limpus, C. 2006. Impacts of climate change on marine turtles: A case study, pp. 34–40, in Vagg, R. and Hepworth, H. (eds.). Migratory species and climate change: Impacts of a changing environment on wild animals. UNEP/CMS Convention on Migratory Species and DEFRA, Bonn, Germany.
- Limpus, C.J. and Nicholls, N. 1988. The southern oscillation regulates the annual numbers of green turtles Chelonia mydas breeding around northern Australia. *Aust. J. Wildlife Research* 15: 157-161.
- Limpus, C.J., Cooper, P.J. and Read, M. 1994a. The green turtle, Chelonia mydas, in Queensland: Population structure in a warm temperate feeding area. *Memoirs of the Queensland Museum* 35: 139–154.
- Limpus, C.J., Cooper, P.J. and Read, M. 1994b. The loggerhead turtle, Caretta caretta, in Queensland: Population structure in a warm temperate feeding area. *Memoirs of the Queensland Museum* 37: 195– 204.
- Limpus, C.J., Miller, J.D., Parmenter, C.J., Reimer, D., McLachlan, N. and Webb, R. 1992. Migration of green Chelonia mydas and loggerhead Caretta caretta turtles to and from Australian rookeries. *Wildlife Research* 19: 347-358.
- Linden, O., Abdulraheem, M.Y., Gerges, M.A., Alam, I.M., Behbehani, M., Borhan, A. and Al-Kassab, F. 1990. State of the marine environment in the ROPME Sea Area. UNEP Regional Seas Reports and Studies No. 112, Rev. 1, UNEP.
- Lindén, O., Jernelöv, A. and Egerup, J. 2004. The environmental impacts of the Gulf War 1991. Interim Report IR-04-019. International Institute for Applied Systems Analysis, Laxenburg, Austria, 94 p.
- Lipkin, Y. 1975. Food of the Red Sea Dugong (Mamrnalia: Sirenia) from Sinai. *Isr J Zoo1* 24: 81–98.
- Lirman, D. and Cropper Jr., W.P. 2003. The influence of salinity on seagrass growth, survivorship, and distribution within Biscayne Bay, Florida: Field, experimental, and modeling studies. *Estuaries* 26: 131-141.
- Literathy, P. 1993. Considerations for the assessment of environmental consequences of the 1991 Gulf War. *Marine Pollution Bulletin* 27: 349-356.
- Literathy, P., Khan, N.Y. and Linden, O. 2002. Oil and petroleum industry, pp. 127-156, in Khan, N.Y., Munawar, M. and Price, A.R.G. (eds.). The Gulf ecosystem: Health and sustainability. Ecovision World Monograph Series. Backhuys Publishers, Leiden, the Netherlands.
- Livett, B.G., Gayler, K.R. and Khalil, Z. 2004. Drugs from the sea: Conopeptides as potential therapeutics. *Current Medicinal Chemistry* 11: 1715-1723.
- Lohmann, K.J., Witherington, B.E., Lohmann M.F. and Salmon, M. 1997. Orientation, navigation, and natal beach homing in sea turtles, pp. 107-135, in Lutz, P. and Musick, J. (eds.). The biology of sea turtles. CRC Press, New York.
- Lokiec, F. 2013. Sustainable desalination: Environmental approaches. Proceedings of the International Desalination Association Congress on Desalination and Water Reuse — Tianjin, China, 16 p.
- Lombard, P. 1999. The last centuries of Dilmun, pp. 130-133, in Bahrain, the civilization of the two seas: From Dilmun to Tylos. Institut du Monde Arabe, Paris.
- Longstaff, B.J. and Dennison, W.C. 1999. Seagrass survival during pulsed turbidity events: The effects of light deprivation on the seagrasses Halodule pinifolia and Halophila ovalis. *Aquat. Bot.* 65: 105-121.
- Loop, K.A., Miller, J.D. and Limpus, C.J. 1995. Nesting by the hawksbill

turtle (Eretmochelys imbricata) on Milman Island, Great Barrier Reef, Australia. *Wildlife Research* 22(2): 241-251.

- Lorenzen, C.J. 1966. A method for the continuous measurement of in vivo chlorophyll concentration. *Deep-Sea Res.* 13: 223-227.
- Lough, J.M. 2000. 1997-98: Unprecedented thermal stress to coral reefs? Geophys Res Lett 27: 3901-3904.
- Lough, J.M. and Barnes, D.J. 2000. Environmental controls on growth of the massive coral Porites. J Exp Marine Biology Ecol 245: 225-243.
- Lough, J.M., Devereux, M.J. and Barnes, D.J. 2003. Porites coral growth records from the Arabian Gulf. Australian Institute of Marine Science, Townsville, Australia, pp. 1-55.
- Loughland, R.A., Al-Abdulkader, K., Wyllie, A. and Burwell, B. 2012. Anthropogenic induced geomorphological change along the western Arabian Gulf coast. 10.5772/28330.
- Loughland, R.A. and Miller, J. 2003. Beach temperatures and the potential impact of global warming on marine turtle nesting in the United Arab Emirates. Poster presented at 26th Annual Conference on Sea Turtle Conservation and Biology, April 2006, Crete, Greece.
- Loughland, R.A. and Cunningham, P.L. 2002. Vertebrate fauna of Sabkhat from the Arabian Peninsula: A review of mammalia, reptilia and amphibia, pp. 255–266, in Barth, H–J. and Boer, B. (eds.). Sabkha ecosystems. Kluwer Academic Publishers.
- Loughland, R.A. and Saenger, P. 2001. Report to the Public Works Department of Abu Dhabi on the methods for the development of mangrove plantations in Abu Dhabi Emirate. Department of Environmental Research, Emirates Heritage Authority, Abu Dhabi, UAE.
- Loughland, R.A. and Saji, B. 2007. Remote sensing: A tool for managing marine pollution in the Gulf, in Barth, H-J. and Böer, B. (eds.). Gulf ecosystems. Kluwer Academic Publishers, pp. 131-145.
- Loughland, R.A., Al-Abdulkader, K.A., Wyllie, A. and Burwell, B.O. 2012. Anthropogenic induced geomorphological change along the western Arabian Gulf coast, pp. 191-218, in Piacentini, T. (ed.). Studies on environmental and applied geomorphology. InTech Europe, 51000 Rijeka, Croatia.
- Loughland, R.A. and Abdukader, K.A. (eds.). 2011. Marine Atlas: Western Arabian Gulf. Saudi Aramco Environmental Publication, 2nd edition.
- Loughland, R.A., Qasem, A.M., Burwell, B. and Prihartato, P.K. 2016. Coastal Sabkha (Salt Flats) of southern and western Arabian Gulf, in Finlayson, C.M., Milton, R., Prentice, C. and Davidson, N.C. (eds.). The Wetland book, DOI: 10.1007/978-94-007-6173-5_185-3.
- Loughland, R.A., Wyllie, A. and Al-Abdulkader, K. 2011. Anthropogenic induced changes along the Gulf coast of KSA from 1967-2010, p. 333, Piacentinj, T. (ed.). Geomorphology Intech, Croatia.
- Lowe, C.G., Wetherbee, B.M., Crow, G.L. and Tester, A.L. 1996. Ontogenetic dietary shifts and feeding behavior of the tiger shark, Galeocerdo cuvier, in Hawaiian waters. *Environmental Biology of Fishes* 47: 203-211.
- Lukoschek, V., Beger, M., Ceccarelli, D., Richards, Z. and Pratchett, M. 2013. Enigmatic declines of Australia's sea snakes from a biodiversity hotspot. *Biological Conservation* 166: 191-202.
- Lutcavage, M.E., Plotkin, P., Witherington, B. and Lutz, P.L. 1997. Human impacts on sea turtle survival, pp. 387–410, in Lutz, P. and Musick. J. (eds.). The biology of sea turtles, Vol. I. CRC Press, Boca Raton, FL, USA.
- Lutz, P.L. and Musick, J.A. (eds.). 1997. The biology of sea turtles, Vol. I. CRC Press, Boca Raton, FL, USA, 448 p.
- Lutz, P.L., Musick, J.A. and Wyneken, J. (eds.). 2003. The biology of sea turtles, Vol. II. CRC Press, Boca Raton, FL, USA, 455 p.
- Macauley, J.M., Clark, J.R. and Price, W.A. 1988. Seasonal changes in the standing crop and chlorophyll content of Thalassia testudinum Banks ex König and its epiphytes in the northern Gulf of Mexico. *Aquat. Bot.* 31: 277-287.
- Madhi, W. 2009. Saudi "slow to act on climate change." *The National*, April 1, 2009.



- Madhupratap, M., Kumar, S.P., Bhattathiri, P.M.A., Kumar, M.D., Raghukumar, S., Nair, K.K.C. and Ramaiah, N. 1996. Mechanism of the biological response to winter cooling in the northeastern Arabian Sea. *Letters to Nature* 384: 549–552.
- Madon, S.P. 2008. Fish community responses to ecosystem stressors in coastal estuarine wetlands: A functional basis for wetlands management and restoration. *Wetlands Ecol Manage* 16: 219-236.
- Madon, S.P., Williams, G.D., West, J.M. and Zedler, J.D. 2001. The importance of marsh access to growth of the California killifish, F. parvipinnis, evaluated through bioenergetics modeling. *Ecol. Modeling* 135: 149–165.
- Madsen, J.D., Chambers, P.A., James, W.F., Koch, E.W. and Westlake, D.F. 2001. The interaction between water movement, sediment dynamics and submersed macrophytes. *Hydrobiologia* 444: 71–84.
- Maghsoudlou, A., Araghi, P.E., Wilson, S., Taylor, O. and Medio, D. 2008. Status of coral reefs in the ROPME sea area (The Persian Gulf, Gulf of Oman, and Arabian Sea), pp. 79-90, in Wilkinson, C. (ed.). Status of coral reefs of the world Global Coral Reef Monitoring Network and Reef and Rainforest Research Center, Townsville, Australia.
- Mahasneh, I.A., Al-Thani, R.F. and Brown, G. 2006. The micro-organisms of sabkhat in Qatar, pp. 89-97, in Khan, M.A., Boer, B., Kust, G.A. and Barth, H-J. (eds.). Sabkha ecosystems. Vol. II: West and Central Asia, Springer.
- Mahmoodur Rahman, M., Al-Sulami, S., Al-Muaili, F. and Kither, N. 2009. Carbohydrazide vs. Hydrazine: A comparative study. Proceedings of the International Desalination Association Congress on Desalination and Water Reuse, Dubai, UAE, November 7-12, 15 p.
- Mahmoodur Rahman, M., Dalvi, A.G., Rabbani, A., Al-Sulami, S., Mandilli, F., Al-Khaledi, H. and Al-Jowdi, B. 2012. Application of fuel additives to reduce corrosion and stack emissions in Saline Water Conversion Corporation's boilers. *Power Plant Chemistry* 14(1): 20-32.
- Malik, A.U. and Mayan-Kutty, P.C. 1992. Corrosion and material selection in desalination plants. Proceedings of the Seminar on Operation and Maintenance of Desalination Plants, SWCC, April 27-29, pp. 274– 307.
- Mandeville, J.P. 1990. Flora of eastern Saudi Arabia. London, Kegan Paul International Ltd. and Riyadh, NCWCD, 482 p.
- Mangi, S.C., Davis, C.E., Payne, L.A., Austen, M.C., Simmonds, D., Beaumont, NJ. and Smyth, T. 2011. Valuing the regulatory services provided by marine ecosystems. *Envirometrics* 22: 686-698.
- Mann, J. and Smuts, B.B. 1998. Natal attraction: Allomaternal care and mother-infant separations in wild bottlenose dolphins. *Animal Behaviour* 55: 1097-1113.
- Mann, J., Connor, R.C., Barre, L.M. and Heithaus, M.R. 2000. Female reproductive success in wild bottlenose dolphins (Turiops sp.): Life history, habitat, provisioning, and group size effects. *Behavioral Ecology* 11: 210-219.
- Mannino, M.A. and Thomas, K.D. 2002. Depletion of a resource? The impact of prehistoric human foraging on intertidal mollusc communities and its significance for human settlement, mobility and dispersal. *World Archaeology* 33(3): 452-474.
- Maragos, J.E. 1979. Environmental surveys five years after offshore marine sand mining operations at Keauhou Bay, Hawaii. International Report of US Army Engineer Division, Pacific Ocean, Fort Shafter, Hawaii.
- Marbà, N. and Duarte, C.M. 1998. Rhizome elongation and seagrass clonal growth. *Marine Ecology Progress Series* 174: 269-280.
- Marcus. J. and Thorhaug, A. 1981. Pacific vs. Atlantic responses of the subtropical hermatypic coral Porites spp. to temperature and salinity effects. *Proceedings of the 4th International Coral Reef Symposium* 2: 15– 20.
- Mare, M.F. 1942. A study of a marine benthic community with special reference to the micro organisms. *Journal of the Marine Biological Association of the United Kingdom* 25: 517–554.

Margalef, R. 1978. Life forms of phytoplankton as survival alternatives in an unstable environment. *Oceanologica acta* 1(4): 493-509.

- Márquez, M.R. 1990. Sea turtles of the world. An annotated and illustrated catalogue of sea turtle species known to date FAO species catalogue. *FAO Fisheries Synopsis* 125(11): 81.
- Márquez, M.R., Villanueva, A. and Peñaflores, C. 1976. Sinopsis de datos biologicos sobre La tortuga golfina, turtle Lepdochelys olivacea (Eschscholtz, 1829) en Mexico. Ciencia Pesquera Instituto Nacional de la Pesca. INP S/2, pp. 1-61.
- Marsh, H. 1980. Age determination of the Dugong (Dugong dugon (Muller)) in northern Australia and its biological implication. *Report of the International Whaling Commission Special Issue* 3: 181-201.
- Marsh, H. 1995. The life history, pattern of breeding and population dynamics of the Dugong, pp. 75-83, in O'Shea, T.J., Ackermann, B.B. and Percival, H.F. (eds.). Population biology of the Florida manatee. U.S. Department of the Interior, National Biological Service, Information and Technology Report.
- Marsh, H., Corkerton, P., Lawler, I.R., Preen, A. and Lanyon, J. 1996. The status of the dugong in the Southern Great Barrier Reef Marine Park.
- Marsh, H. 1999. Reproduction in sirenians, pp. 243-256, in Reynolds III, J.E. and Twiss, J. (eds.). Reproduction in marine mammals. Washington, D.C., Smithsonian Institute Press, pp. 243-256.
- Marsh, H. 2008. Dugong dugon. The IUCN Red List of Threatened Species 2008: e.T6909A12812709. http://dx.doi.org/10.2305/ IUCN.UK.2008.RLTS. T6909A12812709.en. Downloaded on April 11, 2015.
- Marsh, H., Chanells, P.W., Heinsohn, G.E. and Morrissey, J. 1982. Analysis of stomach contents of dugongs from Queensland. *Aust. Wildl. Res* 9: 55–67.
- Marsh, H., Heinsohn, G.E. and Marsh, L.M. 1984. Breeding cycle, life history and population dynamics of the Dugong, (Dugong dugon) (Sirenia: Dugongidae). *Australian Journal of Zoology* 32: 767-788.
- Marsh, H., Penrose, H., Eros, C. and Hugues, J. 2002. Dugong status report and actions plans for countries and territories. UNEP Early Warning and Assessment Report Series, Kenya.
- Martens, H. 1996. A preliminary survey of the terrestrial reptiles and sea snakes in the Jubail marine wildlife sanctuary, pp. 360-373, in Krupp, F., Abuzinada, A.H. and Nader, I.A. (eds.). A marine wildlife sanctuary for the Arabian Gulf South environmental research and conservation following the 1991 Gulf war oil spill. (NCWCD, Riyadh and Senckenberg Research Institute), Frankfurt, Germany.
- Mártiz, P. and Artal, V. 2013. Impact of the discharge of brine on benthic communities: A case study in Chile. Proceedings of the International Desalination Association World Congress on Desalination and Water Reuse 2013/Tianjin, China, 13 p.
- Masini, R.J., Anderson, P.K. and McComb, A.J. 2001. A Halodule dominated community in a subtropical embayment: Physical environment, productivity, biomass, and impact of dugong grazing. *Aquatic Botany* 71: 179-197.
- Masry, A.H. 1997. Prehistory in Northeastern Arabia. The problem of interregional interaction. Kegan Paul, London.
- Massoud, M., Al-Abdali, F. and Al-Ghadban, A. 1998. The status of oil pollution in the Arabian Gulf by the end of 1993. *Environment International* 24: 11-22.
- Massoud, M.S., Al-Abdali, F., Al-Ghadban, A.N. and Al-Sarawi, M. 1996. Bottom sediments of the Arabian Gulf-II. TPH and TOC contents as indicators of oil pollution and implications for the effect and fate of the Kuwait oil slick. *Environmental Pollution* 93(3): 271–284.
- Matsuike, K., Morinaga, T. and Hiraoka, T. 1986. Turbidity distribution in Tokyo bay and movement of the turbid water. *Journ. Tokyo Univ. Fish.* 73(2): 97–114.
- Matsuyama, M., Kitade, Y., Senjyu, T., Koike, Y. and Ishimaru, T. 1998. Vertical structure of current and density front in the Strait of Hormuz,



Marine Emergency Mutual Aid Center. 2008. Pearl Jubilee, 1978-2008.

pp. 23-34, in Otsuki, A., Abdulraheem, M.Y. and Reynolds, R.M. (eds.). Offshore environment of the ROPME Sea Area after the war-related oil spill. Terra Scientific Publishing Co. TERRAPUB, Tokyo, Japan.

- Mauchline, J. 1980. The biology of Mysids and Euphauaiids, pp. 373–595, in Blaxter, J.H.S., Russell, F.S. and Yonge, M. (eds.). Advances in marine biology, Vol. 18. Academic Press, London.
- Mayer, A.G. 1914. The effects of temperature upon tropical marine animals. Carnegie Institution of Washington.
- Maynard, J.A., Anthony, K.R.N., Marshall, P.A. and Masiri, I. 2008. Major bleaching events can lead to increased thermal tolerance in corals. *Marine Biology* 155(2): 173–182.
- McCain, J.C. 1984a. Marine ecology of Saudi Arabia. The intertidal infauna of the sand beaches in the northern area, Arabian Gulf, Saudi Arabia, pp. 53-78, in Buttiker, A. and Krupp, F. (eds.). Fauna of Saudi Arabia. Pro Entomologia, Natural History Museum, Base (Switzerland).Vol. 6.
- McCain, J.C. 1984b. Marine ecology of Saudi Arabia. The intertidal infauna of the sand beaches in the northern area, Arabian Gulf, Saudi Arabia. *Fauna Saudi Arabia* 6: 53-78.
- McCain, J.C. 1993. Illustrated keys to the flora and fauna of the Arabian Gulf, pp. 1-526, prepared for Arabian American Oil Company, Dhahran, Saudi Arabia.
- McCain, J.C. 1984. Marine ecology of Saudi Arabia, in Buttiker, A., Krupp, F. (eds.). The near shore soft-bottom benthic communities of the Northern Area, Arabian Gulf, Saudi Arabia. Fauna of Saudi Arabia. Pro Entomologia 6: 79-101. Natural History Museum, Basle, Switzerland.
- McCain, J.C., Tarr, A.B., Carpenter, K.E. and Coles, S.L. 1984. Marine ecology of Saudi Arabia: A survey of coral reefs and reef fishes in the northern area, Arabian Gulf, Saudi Arabia. *Fauna of Saudi Arabia* 6: 102–126.
- McCauley, J.E., Parr, R.A. and Hancock, D.R. 1977. Benthic infauna and maintenance dredging. A case study. *Water Res.* 11: 233–242.
- McClanahan, T.R. and Kurtis, J.D. 1991. Population regulation of the rock-boring sea urchin Echinometra mathaei (de Blainville). *Journal* of Experimental Marine Biology and Ecology 147: 121–146.
- McClanahan, T.R. and Muthiga, N.A. 2001. The ecology of echinometra, pp. 225-243, in Lawrence, J.M. (ed.). Developments in aquaculture and fisheries science. Elsevier.
- McClanahan, T.R., Kamukuru, A.T., Muthiga, N.A., Yebio, M.G. and Obura, D. 1996. Effect of sea urchin reductions on algae, coral, and fish populations. *Conserv. Biol.* 10: 136–154.
- McClanahan, T.R., Nugues, M. and Mwachireya, S. 1994. Fish and sea urchin herbivory and competition in Kenyan coral reef lagoons: The role of reef management. *Journal of Experimental Marine Biology and Ecology* 184: 237–254.
- McClanahan, T.R., Sala, E. and Mumby, P. 2004. Phosphorus and nitrogen enrichment do not enhance brown frondose "macroalgae." *Marine Pollution Bulletin* 48: 196–199.
- McClenachan, L., Jackson, J.B.C. and Newman, M.J.H. 2006. Conservation implications of historic sea turtle nesting beach loss. *Frontiers in Ecology and the Environment* 4(6): 290–296.
- McClure, H.A. and Al Shaikh, N. 1993. Palaeogeography of an 'Ubaid archaeological site, Saudi Arabia. Arab. Archaeol. Epigr. 4: 107-125.
- McClure, H.A. and Vita-Finzi, C. 1982. Holocene shorelines and tectonic movements in eastern Saudi Arabia. *Tectonophysics* 85:T37-T43.
- McCook, L.J., Jompa, J. and Diaz-Pulido, G. 2001. Competition between corals and algae on coral reefs: A review of evidence and mechanisms. *Coral Reefs* 19(4): 400-417.
- McCosker, J.E. 1975. Feeding behavior of Indo-Australian Hydrophiidae, pp. 217-232, in Dunson, W.A. (ed.). The biology of sea snakes. University Park Press, Baltimore, MD, USA.
- McGlade, J.M. and Price, A.R.G. 1993. Multidisciplinary modeling: An

overview and practical implications for the governance of the Gulf region. *Marine Pollution Bulletin* 27: 361-375.

- McIntyre, A.D. 1969. Ecology of marine meiobenthos. *Biological Review* 44: 245-290.
- McIvor, A.L., Möller, I., Spencer, T. and Spalding, M. 2012. Reduction of wind and swell waves by mangroves. Natural coastal protection series: Report 1. Cambridge Coastal Research Unit Working Paper 40. The Nature Conservancy and Wetlands International, Cambridge, 27 p.
- McIvor, A.L., Spencer, T., Möller, I. and Spalding, M. 2013. The response of mangrove soil surface elevation to sea level rise. Natural coastal protection series: Report 3. Cambridge Coastal Research Unit Working Paper 42. Published by The Nature Conservancy and Wetlands International, 59 p.
- McIvor, C.C. and Odum, W.E. 1988. Food, predation risk, and microhabitat selection in a marsh fish assemblage. *Ecology* 69(5): 1341–1351.
- McKenzie, J.A., Hsü, K.J. and Schneider, J.F. 1980. Movement of subsurface waters under the sabkha, Abu Dhabi, UAE, and its relation to evaporative dolomite genesis. SEPM Special Publication 28, pp. 11– 30.
- McManus, J.W. and Wenno, J.J. 1981. Coral communities of outer Ambon Bay: A general assessment survey. *Bulletin of Marine Science* 31(3): 574– 580.
- McMullon, C. 2008. The importance of salt marshes for biodiversity, pp. 19–22, in Inder, A. and Ansell, K. (eds.). What future for the solent's salt marshes? Solent Protection Society, Beaulieu.
- McNeill, S.E. 1994. The selection and design of marine protected areas: Australia as a case study. *Biodiversity & Conservation*, 3(7): 586.
- Meakins, R.H. and Al-Mohanna, S.Y. 2000. Sea turtles in Kuwait after the Gulf War. *Marine Turtle Newsletter* 88: 7–8.
- Meakins, R.H. and Al-Mohanna, S.Y. 2003. Some problems and the importance of reptile biodiversity in Kuwait. *Journal of Arid Environments* 54(1): 209-217.
- Medio, D. 2006. Umm el Quwain (UAE), Preliminary environmental report on Khor Beidah. Report to Anonymous Client, Halcrow Group, 65 p.
- Menden-Deuer, S. and Lessard, E.J. 2000. Carbon to volume relationships for dinoflagellates, diatoms, and other protist plankton. *Limnology and Oceanography* 45(3): 569–579.
- MEPA (Meteorology and Environmental Protection Administration). 1991. Coastal surveys summary report. Unpublished report.
- Méry, S., Charpentier, V. and Beech, M. 2008. First evidence of shell fishhook technology in the Gulf. *Arab. Archaeol. Epigr.* 19: 15-21.
- Meshal, A.H. 1987. Hydrography of a hypersaline coastal lagoon in the Red Sea. *Estuarine Coastal Shelf Sci.* 24: 167–175.
- MESL. 2004. Impacts of overboard screening and associated benthic biological community structure in relation to marine aggregate extraction. Prepared by the Marine Ecological Surveys Limited (MESL) for the Office of Deputy Prime Minister and Minerals Industry Research Organization, U.K.
- Meteorology and Environmental Protection Administration (Saudi Arabia). 2012. National Ambient Water Quality Standards of 2012.
- Metoffice. 2013. Saudi Arabia. (metoffice.gov.uk/media/pdf/j/m/Saudi_ Arabia.pdf). Accessed: October 2013.
- Meylan, A. 1985. The role of sponge collagens in the diet of the hawksbill turtle Eretmochelys imbricate, pp. 191-196, in Barrati, A. and Garrone, R. (eds.). Biology of invertebrate and lower vertebrate collagens. Plenum Publishing Corporation.
- Meylan, A. 1988. Spongivory in hawksbill turtles: A diet of glass. *Science* 239: 393-396.
- Meylan, A.B., Bowen, B.W. and Avise, J.A. 1990. A genetic test of natal homing verses social facilitation models for green turtle migrations. *Science* 248: 724–727.
- Michel, H.B., Behbehani, M. and Herring, D. 1986a. Zooplankton diversity, distribution and abundance in Kuwait waters. *Kuwait Bulletin of Marine Science* 8: 37-105.



- Michel, H.B., Behbehani, M. and Herring, D. 1986b. Zooplankton of the Western Arabian Gulf south of Kuwait Waters. *Bull. Mar. Sci.* 8: 1-36.
- Michel, H.B., Behbehani, M., Herring, D., Arar, M., Shoushani, M. and Brakoniecki, T. 1981. Diversity, distribution and biomass of zooplankton in Kuwaiti waters. Report to Division of Food Resources, Mariculture and Fisheries Department. Kuwait Institute for Scientific Research.
- Michel, J. and Rutherford, N. 2014. Impacts, recovery rates, and treatment options for spilled oil in marshes. *Mar. Poll. Bull.* 82(1-2): 19-25.
- Michel, J., Hayes, M.O., Keenan, R.S., Sauer, T.C., Jensen, J.R. and Narumalani, S. 1993. Contamination of nearshore subtidal sediments of Saudi Arabia from the Gulf war oil spill. *Marine Pollution Bulletin* 27: 109-116.
- Michel, J., Hayes, M.O., Montello, T.M. and Sauer, T.C. 1994. ROPME sea oil spill nearshore geochemical processes study: Distribution and weathering of oil in intertidal sediments for year 2 (1993). Prepared by Research Planning Inc. Marine Spill Response Corporation, Washington, D.C. MSRC Technical Report Series 94-009, 140 p.
- Micheli, F. 1999. Eutrophication, fisheries, and consumer-resource dynamics in marine pelagic ecosystems. *Science* 285(5432): 1396– 1398.
- Michels, T. 1992. Recent achievements of low temperature multiple effect desalination in the western areas of Abu Dhabi, UAE. Proceedings of the Desal 92 Arabian Gulf Regional Water Desalination Symposium, Al-Ain, UAE.
- Middle East Desalination Research Center (MEDRC), Sultanate of Oman. 2010. Environmental planning, prediction and management of brine discharge from desalination plants. MEDRC Series of R&D Reports, Project: 07–AS–003.
- Millennium Ecosystem Assessment 2005. Ecosystems and human wellbeing: Wetlands and water synthesis. World Resources Institute, Washington, D.C.
- Miller, J.D. 1989. Marine turtles.Vol. I: An assessment of the conservation status of marine turtles in the Kingdom of Saudi Arabia. M.E.P.A. Coastal and Marine Management Series, Technical Report #9, 209 p.
- Miller, J.D. 1989b. Biology, distribution, and impacts on marine turtles in Saudi Arabia, in Proceedings of workshop I: On the ecological imperatives for sustainable development in the Kingdom of Saudi Arabia, National Commission for Wildlife Conservation and Development, Ministry of Agriculture and Water and Meteorological and Environmental Protection Agency, Riyadh, Saudi Arabia.
- Miller, J.D. 1995. Nesting biology of sea turtles, pp. 573-575, in Bjorndal, K.A. (ed.). Biology and conservation of sea turtles [revised edition.] Smithsonian Institution Press, Washington, D.C.
- Miller, J.D. 1997. Reproduction in sea turtles, pp. 51–81, in Lutz, P. and Musick, J. (eds.). The biology of sea turtles. CRC Press, New York, USA.
- Miller, J.D. 2011a. Marine and coastal reptiles, pp. 264–295, in Loughland, R.A. and Al-Abdulkader, K. (eds.). Marine atlas Western Arabian Gulf. Saudi Aramco Environmental Protection Pubs. Dhahran, Saudi Arabia.
- Miller, J.D. 2011b. The coastal and offshore island ecosystems, pp. 158– 185, in Loughland, R.A. and Al-Abdulkader, K. (eds.). Marine Atlas Western Arabian Gulf. Saudi Aramco Environmental Protection Pubs. Dhahran, Saudi Arabia.
- Miller, J.D. and Abdulqader, E.A.A. 2009. Marine turtles and sea snakes of Bahrain, pp. 263–287, in Loughland, R.A. and Zainal, A.J.M. (eds.). Marine Atlas of Bahrain. (GEOMATEC), Bahrain Center for Studies and Research, Kingdom of Bahrain.
- Miller, J.D., Preen, A., Loughland, R.A., Youssif, A. and Darwish, A. 2004. Marine turtles and sea snakes in Abu Dhabi Emirate, pp. 184–201, in Loughland, R.A., Al Muhairi, F., Fadel, S., Almehdi, A. and Hellyer, P. (eds.). Marine atlas of Abu Dhabi. (Emirates Heritage Club, Abu Dhabi, UAE.

- Mills, S.C., Peyrot-Clausade, M. and Fontaine, M.F. 2000. Ingestion and transformation of algal turf by Echinometra mathaei on Tiahura fringing reef (French Polynesia). J. Exp. Mar. Biol. Ecol. 254: 71-84.
- Minello, T.J., Able, K.W., Weinstein, M.P. and Hays, C.G. 2003. Salt marshes as nurseries for nekton: Testing hypotheses on density, growth and survival through meta-analysis. *Marine Ecology Progress Series* 246: 39– 59.
- Misra, B.M., Paradip, K. and Bhattacharjee, B. 1999. Futuristic trends in hybrid system for desalination. Proceedings of the IDA World Congress on Desalination and Water Reuse, San Diego, CA, USA, pp. 311-320.
- Mobaraki, A. 2004a. Nesting of the hawksbill turtle in Shidvar Island, Hormozgan Province, Iran. *Marine Turtle Newsletter* 103: 13.
- Mobaraki, A. 2004b. Marine turtles in Iran: Results from 2002. *Marine Turtle Newsletter* 104: 13-14.
- Mobaraki, A. 2011. Sea turtle situation, studies and conservation in the Islamic Republic of Iran, IOSEA Marine Turtle MoU http://www. ioseaturtles.org.
- Moberg, F. and Ronnback, P. 2003. Ecosystem services of the tropical seascape: Interactions, substitutions and restoration. *Ocean and Coastal Management* 46: 27–46.
- Moberg, F. and Folke, C. 1999. Ecological goods and services of coral reef ecosystems. *Ecological Economics* 29: 215–233.
- Mohammad, M.M. 1972. Polychaetous annelids collected by "Umitaka-Maru" from the Arabian Gulf. *Hydrobiologia* 40(4): 553-560.
- Mohammed, H.M.A., Bishop, J.M. and Xu, X. 1996. Population characteristics of green tiger prawns, Penaeus semisulcatus, in Kuwait waters prior to the Gulf war. *Hydrobiologia* 337: 37-47.
- Mohammed, M. 2009. Turkey lets more water out of dams to Iraq: MP. Reuters, May 23, 2009.
- Moller, I. and Spencer, T. 2002. Wave dissipation over macro-tidal salt marshes: Effects of marsh edge typology and vegetation change. *Journal of Coastal Research I* 36: 506-521.
- Molvaer, J., Knutzen, J., Magnusson, J., Rygg, B., Skei, J. and Sørensen, J. 1997. Classification of environmental quality in fjords and coastal waters: A guide. Norwegian State Pollution Control Authority (SFT) publication 97: 03, Oslo, Norway, 36 p. in Norwegian.
- Monniot, C. and Monniot, F. 1985. Ascidies littorales de Guadeloupe. IX: Caractéristiques des populations, écologie, rapports avec la faune mondiale. *Tethys* 11: 203–213.
- Monniot, C. and Monniot, F. 1987. Les ascidies de Polynésie française. Mémoires du *Museum National d'Histoire Naturelle de Paris (A)* 136: 1-155.
- Monniot, C. and Monniot, F. 1997. Records of ascidians from Bahrain, Arabian Gulf with three new species. *Journal of Natural History* 31(11): 1623–1643.
- Monniot, F. and Monniot, C. 2001. Ascidians from the tropical western Pacific. *Zoosystema* 23: 201–383.
- Monniot, F. and Monniot, C. 2003. Ascidians from the outer slope and bathyal western Pacific. *Zoosystema* 25: 681-749.
- Montague, C.L. 1980. A natural history of temperate western Atlantic fiddler crabs (Genus Uca) with reference to their impact on the salt marsh. *Contr. Mar. Sci.* 23: 25-55.
- Moore, A.B.M. 2012. Elasmobranchs of the Persian (Arabian) Gulf: Ecology, human aspects and research priorities for their improved management. *Reviews in Fish Biology and Fisheries* 22: 35-61.
- Moore, A.B.M., Ward, R.D. and Peirce, R. 2012. Sharks of the Persian (Arabian) Gulf: A first annotated checklist (Chondrichthyes: Elasmobranchii). *Zootaxa* 3167: 1-16.
- Moreira, F. 1995. Diet of black-headed gull Larus ridibunduss on emerged intertidal areas in the Tagus estuary (Portugal): Predation or grazing? *Journal of Avian Biology* 26: 277–282.
- Morgan, G. 2006. Country review: Saudi Arabia, in De Yoyng, C. (ed.). Review of the state of world marine capture fisheries management: Indian Ocean. FAO, Rome, Fisheries Technical Paper 488.



- Mortimer, J.A. 1995. Factors influencing beach selection by nesting sea turtles, pp. 45-51, in Bjorndal, K.A. (ed.). Biology and conservation of sea turtles. Revised Edition. Smithsonian Institution Press, Washington, D.C.
- Mortimer, J.A. 1981. The feeding ecology of the West Caribbean green turtle (Chelonia mydas) in Nicaragua. *Biotropica* 13: 49–58.
- Morton, B. 1996. The subsidiary impacts of dredging 9 and trawling on a subtidal benthic molluscan community in the southern waters of Hong Kong. *Mar Poll Bull*. 32(10): 701–710.
- Moss, S. 1977. Feeding mechanisms in sharks. *American Zoologist* 17: 355-364.
- Mrosovsky, N. and Provancha, J. 1989. Sex ratio of loggerhead sea turtles hatching on a Florida beach. *Can. J. Zool.* 67: 2533-2539.
- Mumby, PJ., Edwards, A.J., Arias-Gonzalez, J.E., Lindeman, K.C., Blackwell, P.G., Gall, A., Gorczynska, M.I., Harborne, A.R., Pescod, C.L., Renken, H., Wabnitz, C.C.C. and Llewellyn, G. 2004. Mangroves enhance the biomass of coral reef fish communities in the Caribbean. *Nature* 427: 533–536.
- Munawar, M., Price, A.R.G., Munawar, I.F., Carou, S., Niblock, H. and Lorimer, J. 2002. Aquatic ecosystem health of the Arabian Gulf: Status and research needs, pp. 303–326, in Khan, N.Y., Munawar, M. and Price, A.R.G. (eds.). The Gulf ecosystem, health and sustainability. Backhuys Pub., Leiden, the Netherlands.
- Munday, P.L., Crawley, N.E. and Nilsson, G.E. 2009. Interacting effects of elevated temperature and ocean acidification on the aerobic performance of coral reef fishes. *Mar Ecol Progr Ser* 388: 235-242.
- Murano, M.M. 1998. Mysidae (Crustacea: Mysidacea) collected from the western Arabian Gulf. *Plankton Biology and Ecology* 45: 45-54.
- Murty, T.S. and El-Sabh, M.I. 1983. Storm tracks, storm surges and sea state in the Arabian Gulf, Strait of Hormuz and the Gulf of Oman, pp. 12–24, in El-Sabh, M.I. (ed.). Oceanographic modelling of the Kuwait action plan region. UNESCO Reports in Marine Sciences.
- Musick, J.A. and Limpus, C.J. 1997. Habitat utilization and migration in juvenile sea turtles, pp. 137-163, in Lutz, P. and Musick, J. (eds.). The biology of sea turtles. CRC Press, New York, USA.
- Muthu, M.S. 1978. Larval development: Specific identity of penaeid postlarvae found in brackishwater areas, in Kartha, K.N.K. (ed.). Coastal aquaculture: Marine prawn culture. Part 1: Larval development of Indian penaeid prawns. CMFRI Bulletin 28:86-90.
- Myers, R.A. and Worm, B. 2005. Extinction, survival or recovery of large predatory fishes. *Philosophical Transactions of the Royal Society B* 360: 13–20.
- Nada, N. 2010. Difference in salinity and thermal discharges between SWRO and thermal plants. International Desalination Association (IDA): Desalination and the Gulf "The relationship between the environment and meeting the region's needs," December 6-7, 2010, Manama, Bahrain.
- Nagelkerken, I., Roberts, C.M., van der Velde, G., Dorenbosch, M., van Riel, M.C., Cocheret de la Morinière, E. and Nienhuis, P.H. 2002. How important are mangroves and seagrass beds for coral reef fish? The nursery hypothesis tested on an island scale. *Marine Ecology Progress Series* 244: 299-305.
- Naji, A.J. 1993. Trade relations between Bahrain and Iraq in the Middle Ages: A commercial and political outline, pp. 423–443, in Al Khalifa, A.K. and Rice, M. (eds.). Bahrain through the ages, the history. Kegan Paul, London.
- Naser, H. 2014. Marine ecosystem diversity in the Arabian Gulf: Threats and conservation, pp. 297-328, in Grillo, Oscar (ed.). Biodiversity — The dynamic balance of the planet. InTech Publishing.
- Naser, H.A. 2013. Assessment and management of heavy metal pollution in the marine environment of the Arabian Gulf: A review. *Marine Pollution Bulletin* 72: 6–13.
- National Oceanic and Atmospheric Administration Marine Debris Program. 2014. Report on the Entanglement of Marine Species in

Marine Debris with an Emphasis on Species in the United States. Silver Spring, MD, USA, 28 p.

- NCWCD. 1990. A system plan for protected areas for wildlife conservation and sustainable rural development in Saudi Arabia. NCWCD/ IUCN, Riyadh, Saudi Arabia.
- NCWCD. 2005. National Strategy for conservation of Biodiversity in the Kingdom of Saudi Arabia. National commission for Wildlife conservation and Development
- Neelamani, S., Al-Salem, K. and Rakha, K. 2007. Extreme waves for Kuwaiti territorial waters. *Ocean Engineering* 34: 1496-1504.
- Neelamani, S., Al-Salem, K. and Rakha, K. 2009. Extreme gravity waves in the Arabian Gulf. *The J. Eng. Res.* 6:21–36.
- Neff, J.M. 1990. Composition and fate of petroleum hydrocarbons and spill treating agents in the marine environment, pp: 1–32, in Geraci, J.R. and St. Aubin, D.J. (eds.). Sea mammals and oil: Confronting the risks. Academic Press.
- Negoro, M., Shioji, N., Miyamoto, K. and Miura, Y. 1991. Growth of microalgae in high CO₂ gas and effects of Sox and Nox. *Appl. Biochem. Biotechnol.* 28-9: 877-886.
- Nellen, W. 1973. Fischlarven des Indischen Ozean. Ergebnisse der Fischbrutuntersuchungen waehrend der ersten Expedition des Forschungsschiffs "Meteor" in den Indischen Ozean und den Persischen Golf, Oktober 1964 bis April 1965. Meteor Forschungsergebnisse, R. D Biol. 1-66.
- Nellen, W. 1973. Kinds and abundance of fish larvae in the Arabian Sea and the Persian Gulf, pp. 415–430, in Zeirtzschel, B. (ed.). Ecological studies, analysis and synthesis. Vol. 3: Biology of the Indian Ocean. Springer Verlag, Berlin.
- Nelson Smith, A. 1972. Oil pollution and marine ecology. Elek Scientific Books, London.
- Nelson, J.S. 2006. Fishes of the world. 4th edition. Hoboken (New Jersey, USA): John Wiley & Sons, 601 p.
- Newell, R.C. and Seiderer, L.J. 1997. Benthic ecology of lowestoft: Dredging application area 454. Report prepared for Oakwood Environmental by Marine Ecological Surveys. Ref SCS/454/l.
- Newell, R.C., Seiderer, L.J. and Hitchcock, D.R. 1998. The impact of dredging works in coastal waters: A review of the sensitivity to disturbance and subsequent recovery of biological resources on the seabed. Oceanography and Marine Biology: An Annual Review 36: 127– 178.
- Newson, S.E., Mendes, S., Crick, H.Q.P., Dulvy, N.K., Houghton, J.D.R., Hays, G.C., Hutson, A.M., MacLeod, CD, Pierce, G.J. and Robinson, R.A. 2008. Indicators of the impact of climate change on migratory species. *Endangered Species Research* 7(2): 10–13.
- Newton, I. 2008. The migration ecology of birds. Academic Press, Elsevier Ltd.
- Newton, L. 1955a. The marine algae of Kuwait, pp. 100-102, in Dickson, V. (ed.). The wild flowers Kuwait and Bahrain. Allen and Unwin, London.
- Newton, L. 1955b. The marine algae of Bahrain, in the wild flowers Kuwait and Bahrain. Dickson, London, Allen and Unwin, V. (ed.): 141-144.
- Newton, S.F. and Symens, P. 1994. Kingdom of Saudi Arabia, in Evans, M.I. (compiler). Important bird areas of the Middle East. BirdLife Conservation Series No. 2, BirdLife International, Cambridge, U.K.
- Newton, I. 2011. BOU Proceedings The ecology & conservation of migratory birds. http://www.bou.org.uk/bouproc-net/migratory-birds/newton.pdf.
- Nielsen, V. 1958. Famed for its many pearls. KUML 1958: 157-163.
- Niera, FJ. 2005. Summer and winter plankton fish assemblages around offshore oil and gas platforms in southeastern Australia. *Estuar. Coast. Shelf Sci.* 63: 589-604.
- Nishiwaki, M. and Marsh, H. 1985. Dugong. Dugong dugon (Muller, 1776), pp. l-31, in Ridgway, S.H. and Harrison, R.J. (eds.). Handbook of Marine Mammals. Academic Press, London.



- Nishiwaki, M., Kasuya, T., Miyazaki, N., Tobayama, T. and Kataoka, T. 1979. Present distribution of the dugong in the world. *Scientific Reports of the Whales Research Institute* 31: 133–141.
- Nithyanandan, M. 2012. New and rare nudibranch records from Kuwait, Arabian Gulf (Mollusca: Opisthobranchia). *Marine Biodiversity Records* 5: e115. DOI: 10.1017/S1755267212000954.
- Njinkoué, J.M., Barnathan, G., Kornprobst, J.M., Al-Easa, H.S.S., Al-Muftah, A. and Vacelet, J. 2006. Phospholipid fatty acids compositions of sponges from Qatar. I — Haplosclerida. *Qatar University Science Journal* 26: 31-38.
- NOAA. 2014. Entanglement of marine species in marine debris with an emphasis on species in the United States. National Oceanic and Atmospheric Administration Marine Debris Program. Silver Spring, MD, USA, 28 p.
- Nogales, M., Martin, A., Tershy B.R., Donlan, C.J., Veitch, D., Puerta, N., Wood, B. and Alonso, J. 2004. A review of feral cat eradication on islands. *Conservation Biology*, 18, 310–319.
- Norse, E.A. 1994. Capsizing the cradle of life. Glob. Biodivers 4: 4-7.
- Nour El-Din, N.M. and Ghobashy, A.F.A. 1999. Distribution and numerical abundance of copepods community along the coastal waters of Qatar, RSA. *Bull. Inst. Oceanogr. and Fisher. A.R.E.* 25: 203– 221.
- Noy, M.I. 1975. Stability of grazing systems An application of predatorprey graphs. *Journal of Ecology* 63(2): 459-481.
- NRC (National Research Council). 1990. The decline of the sea turtles. National Academy of Science Press, Washington, D.C., 259 p.
- NRC (National Research Council). 2010. Assessment of sea turtle status and trends. National Academy of Science Press, Washington, D.C., 162 p.
- Oates, J., Davidson, T.E., Kamilli, D. and McKerrel, H. 1977. Seafaring merchants of Ur? *Antiquity* 51:221-223.
- Ober, H.K. 2010. Effects of oil spills on marine and coastal wildlife. Department of Wildlife Ecology and Conservation. University of Florida. www.wec.ufl.edu/Effects%20of%20oil%20spills%20on%20 wildlife.pdf.
- Odum, E.P. 1971. Fundamentals of ecology. W.B. Saunders, Philadelphia.
- Oldfield, J.W. 2003. Survey of material usage in MSF plants over the past 25 years. Proceedings of the International Desalination Association Conference, Bahamas.
- Olsen, J.L., Rouzé, P., Verhelst, B., Lin, Y-C., Bayer, T., Collen, J., Dattolo, E., De Paoli, E., Dittami, S., Maumus, F., Michel, G., Kersting, A., Lauritano, C., Lohaus, R., Töpel, M., Tonon, T., Vanneste, K., Amirebrahimi, M., Brakel, J., Boström, C., Chovatia, M., Grimwood, J., Jenkins, J.W., Jüterbock, A., Mraz, A., Stam, W.T., Tice, H., Bornberg-Bauer, E., Green, P.J., Pearson, G.A., Procaccini, G., Duarte, C.M., Schmutz, J., Reusch, T.B.H. and Van de Peer, Y. 2015. The genome of the seagrass Zostera marina reveals angiosperm adaptation to the sea. *Nature* 530, 331-335.
- Olsgard, F., Brattegard, T. and Holthe, T. 2003. Polychaetes as surrogates for marine biodiversity: Lower taxonomic resolution and indicator groups. *Biodiversity and Conservation* 12: 1033–1049.
- Omar, S.A.S., Misak, R.F. and Shahid, S.A. 2002. Sabkhat and halophytes in Kuwait, pp. 71-81, in Barth, H-J. and Boer, B. (eds.). Sabkha ecosystems. Kluwer Academic Publishers.
- Ormond, R., Bradbury, R., Bainbridge, S., Fabricius, K., Keesing, J., De Vantier, L., Medley, P. and Steven, A. 1990. Test of a model of regulation of crown-of-thorns starfish by fish predators. *Lecture Notes in Biomathematics* 88: 189-207.
- Ormond, R.F.G., Price, A.R.G. and Dawson-Shepherd, A.R. 1988. The distribution and character of mangroves in the Red Sea, Arabian Gulf and Southern Arabia. Proceedings of the UNDP/UNESCO Regional Mangrove Project, Colombo, November 11-14, 1986, pp. 125-130.
- Orth, R.J., Carruthers, T.J., Dennison, W.C., Duarte, C.M., Fourqurean, J.W., Heck, K.L., Hughes, A.R., Kendrick, G.A., Kenworthy,

W.J., Olyarnik, S. and Short, F.T., 2006. A global crisis for seagrass ecosystems. *BioScience* 56: 987–996.

- Orth, R.J. 1992. A perspective on plant-animal interactions in seagrasses: Physical and biological determinants influencing plant and animal abundance, pp. 147-164, in John, D.M, Hawkins, S.J. and Price, J.H. (eds.). Plant-animal interactions in the marine benthos. *The Systematics Association Special*, Vol. 46.
- Orth, R.J. and Moore, K.A. 1986. Seasonal and year-to-year variations in the growth of Zostera marina L. (eelgrass) in the lower Chesapeake Bay. *Aquat. Bot.* 24: 335-341.
- Osborne, P.E., Norton, J.A. and Aspinall, S.J. 1996. Desert birds of Abu Dhabi, pp. 98-123, in Osborne, P.E. (ed.). Desert ecology of Abu Dhabi. Pisces Publications, Newbury.
- Otsuki, A., Abdulraheem, M.Y. and Reynolds, R.M. 1998. Offshore environment of the ROPME Sea Area after the war-related oil spill, pp. 1-22, in Otsuki, A., Abdulraheem, M.Y. and Reynolds, R.M. (eds.). Terra Scientific Publishing Co. TERRAPUB, Tokyo, Japan.
- Paerl, H.W. 1997. Coastal eutrophication and harmful algal blooms: Importance of atmospheric deposition and groundwater as "new" Nitrogen and other nutrient sources. *Limnol. Oceanogr.* 42: 1154– 1165.
- Pagliai, A.M.B., Varriale, A.M.C., Creama, R., Galletti, M.C. and Zunarelli, R.V. 1985. Environmental impact of extensive dredging in a coastal marine area. *Mar Poll Bull*. 16(12): 483-488.
- Palgrave, W.G. 1866. Narrative of a year's journey through Central and Eastern Arabia (1862-1863). Macmillan, London.
- Papageorgiou, N., Arvanitidis, C. and Eleftheriou, A. 2006. Multicausal environmental severity: A flexible framework for microtidal sandy beaches and the role of polychaetes as an indicator taxon. *Estuarine Coastal and Shelf Science* 70: 643-653.
- Papathanasopoulou, N. 2009. Endangered sea turtles nesting on Kuwait Islands. *Biodiversity East.* www.bio-e.org/lib/endangered-seaturtlesnesting-kuwait-islands.
- Parente, V., Ferreira, D., Moutinho dos Santos, E. and Luczynski, E. 2006. Offshore decommissioning issues: Deductibility and transferability. *Energy Policy* 34: 1992–2001.
- Park, J.K. and Jong, M.H. 2003. Application of hybrid technology to the largest desalination plant, Fujairah, UAE. Proceedings of the IDA World Congress on Desalination, Bahamas.
- Parra, G.J., Corkeron, P.J. and Marsh, H. 2006a. Population sizes, site fidelity and residence patterns of Australian snubfin and Indo-Pacific humpback dolphins: Implications for conservation. *Biological Conservation* 129(2): 167–180.
- Parra, G.J., Corkeron, P.J. and Marsh, H. 2004. The Indo-Pacific humpback dolphin, Sousa Chinensis (Osbeck, 1765), in Australian waters: A summary of current knowledge. *Aquatic Mammals* 30(1): 197–206.
- Parra, G.J., Schick, R. and Corkeron, PJ. 2006b. Spatial distribution and environmental correlates of Australian snubfin and Indo-Pacific humpback dolphins. *Ecography* 29(3): 396-406.
- Parry, J. 2013. The pearl emporium of Al Zubarah. *Saudi AramcoWorld* 64(6): 33-39.
- Parry, M.L., Rosenzweig, C., Iglesias, A., Livermore, M. and Fischer, G. 2004. Effects of climate change on global food production under SRES emissions and socio-economic scenarios. *Global Environmental Change* 14: 53-67.
- Pastorok, R.A. and Bilyard, G.R. 1985. Effects of sewage pollution on coral reef communities. *Marine Ecology Progress Series* 21: 175–189.
- Patterson, R.J. and Kinsman, D.J.J. 1977. Marine and continental groundwater sources in a Persian Gulf coastal sabkha. *Studies in Geology* 4: 381-397.
- Patterson, R.J. and Kinsman, D.J.J. 1981. Hydrologic framework of a sabkha along Arabian Gulf. *AAPG Bulletin* 65: 1457-1475.
- Pauly, D., Christensen, V., Guénette, S., Pitcher, T.J., Sumaila, U.R., Walters, C.J. and Zeller, D. 2002. Toward sustainability in world fisheries. *Nature* 418(6898): 689.



- Pauly, D. 1979. Theory and management of tropical multi-species stocks: A review, with emphasis on the Southeast Asian demersal fisheries. ICLARM. *Studies and Reviews* 1:35 p.
- Pauly, D., Trites, A. W., Capuli, E. and Christensen, V. 1998. Diet composition and trophic levels of marine mammals. *ICES Journal of Marine Science* 55: 467–481.
- Pawson, D.L. 2007. Phylum Echinodermata. Zootaxa 1668: 749-764.
- Pearce-Higgins, J.W. and Green, R.E. 2014. Birds and climate change: Impacts and conservation responses. Cambridge University Press, New York, 477 p.
- Pearson, T. and Rosenberg, R. 1978. Macrobenthic succession in relation to organic enrichment and pollution of the marine environment. *Oceanography and Marine Biology: An Annual Review* 16: 229–311.
- Perez-Hurtado, A., Goss-Custard, J. and Garcia, F. 1997. The diet of wintering waders in Cadiza Bay, Southwest Spain. *Bird Study* 44: 45-52.
- Perillo, G.M.E. 2009. Tidal courses: Classification, origin, and functionality, pp. 165–210, in Perillo, G.M.E., Wolanski, E., Cahoon, D.R. and Brinson, M.M. (eds.). Coastal wetlands: An integrated ecosystem approach. Elsevier B.V., 939 p.
- Pernetta, J.C. 1993. Mangrove forests, climate change and sea level rise: Hydrological influences on community structure and survival, with examples from the Indo-west Pacific. A Marine Conservation and Development Report. IUCN, Gland, Switzerland, 44 p.
- Perrone,T.J. 1981.Winter Shamal in the Persian Gulf. Naval Environmental Prediction Research Facility. Technical Report, Monterey, CA, pp. 79-86.
- Perry A.L., Low, P.J., Ellis, J.R. and Reynolds, J.D. 2005. Climate change and distribution shifts in marine fisheries. *Science* 308: 1912-5.
- Pesta, O. 1911. Acartia pietschmanni, nov. species aus dem Golf von Persien. Verhandlungen der Zoologischbotanischen Gesellschaft in Wien. 61: 112. [In German].
- Pesta, O. 1912. Wissenschaftliche Ergebnisse der Expedition nach Mesopotamien. Crustaceen. I. Teil: Copepoden aus dem Golf von Persien. *Annalen des Naturhistorisches Museum Wien.* 26: 39-62. [In German].
- Peterson, C.G.J. 1913. Valuation of the sea. II. The animal communities of the sea bottom and their importance for marine zoogeography. *Report of the Danish Biological Station* 21: 1-44.
- Peterson, C.H. 2001. The Exxon Valdez oil spill in Alaska: Acute, indirect and chronic effects on the ecosystem. *Advances in Marine Biology* 39: 1-103.
- Pethick, J.S. 1992. Salt marsh geomorphology, pp. 41-62, in Allen, J.L.R. and Pye, K. (eds.). Salt marshes morphodynamics, conservation and engineering significance. Cambridge University Press, Cambridge.
- Peyrot-Clausade, M., Chabanet, P., Conand, C., Fontaine, M.F., Letourneur, Y. and Harmelin-Vivien, M. 2000. Sea urchin and fish bioerosion on La Reunion and Moorea reefs. *Bull. Mar. Sci.* 66: 477–485.
- Pezzey, J.C.V., Roberts, C.M. and Urdal, B. 2000. A simple bioeconomic model of a marine reserve. *Ecological Economics* 33(1): 77–91.
- Pfitzenmeyer, H.T. 1970. Gross physical and biological effects of overboard spoil disposal in Upper Chesapeake Bay. N.R.I. Special Report No. 3: 26-35. Chesapeake Biological Laboratory, Solomons, Maryland, USA. Control No. 397.
- Phillips, D.C. 1988. Wildflowers of Bahrain. A field guide to herbs, shrubs, and trees, 1st edition.
- Phillips, R., Loughland, R.A. and Youssef, A. 2004. Seagrasses of Abu Dhabi Emirate, UAE (Arabian Gulf), pp. 124–139, in Loughland, R.A., Al Muhairi, F.S., Fadel, S.S., Al Mehdi, A.M. and Hellyer, P. (eds.). Marine atlas of Abu Dhabi. Emirates Heritage Club, Abu Dhabi, UAE.
- Phillips, R.C. 2002. A short review on seagrasses of the Arabian Peninsula region with particular reference to mineralization in sabkhat, pp. 299-302, in Barth, H-J. and Boer, B. (eds.). Sabkha ecosystems. Kluwer Academic Publishers.

- Phillips, R.C. 2003. The seagrasses of the Arabian Gulf and Arabian region. Chapter 6, pp. 74–81, in Green, E.P. and Short, F.T. (eds.). World Atlas of Seagrasses. Prepared by UNEP-WCMC. University of California Press, Berkeley, CA, USA.
- Phillips, R.C., Loughland, R.A. and Youssef, A.M. 2002. Seagrasses of Abu Dhabi, United Arab Emirates, Arabian Gulf: A review. *Tribulus* 15, 21-24.
- Phillips, R.C., McMillan, C. and Bridges, K.W. 1983. Phenology of eelgrass, Zostera marina L., along latitudinal gradients in North America. Aquat. Bot. 15: 145–156.
- Phleger, F.B. 1969. A modern evaporite deposit in Mexico [with discussion]. AAPG Bull. 53: 824-829.
- PIANC. 2010. Dredging and port construction around coral reefs. The World Association for Waterborne Transport Infrastructure (PIANC), Report No. 108. Brussels.
- Piatt, J.F., Sydeman, W.J. and Wiese, F. 2007. Introduction: A modern role for seabirds as indicators. *Ma.(?) Ecol. Prog. Ser.* 352: 199–204.
- Pichon, M., Benzoni, F., Chaîneau, C.H. and Dutrieux, E. 2010. Field guide to the hard corals of the southern coast of Yemen. BIOTOPE Parthenope, Paris, 256 p.
- Pickett, S.T.A. and Cadenasso, M.L. 2002. The Ecosystem as an multidimensional concept: Meaning, model, and metaphor. *Ecosystems* 5: 1-10.
- Piesinger, C. 1983. Legacy of Dilmun: The roots of ancient maritime trade in Eastern Castal Arabia in the fourth/third millennium B.C. (Ph.D. Thesis). University of Wisconsin, Madison, USA.
- Pilcher, N.J. 2000. The Green turtle Chelonia mydas in the Arabian Gulf. *Chelonian Cons. Biol.* 3(4): 730-735.
- Pilcher, C.W.T. and Sexton, D.B. 1993. Effects of the Gulf War oil spills and wellhead fires on the avifauna and environment of Kuwait. *Sandgrouse* 15: 6–17.
- Pilcher, N.J. 1999. The hawksbill turtle Eretmochelys imbricata in the Arabian Gulf. *Chelonian Cons. Biol.* 32: 312-317.
- Pilcher, N.J. 2003. Marine turtles and dugongs in the Arabian Sea grass pastures, pp. 74–81, in Green, F.P. and Short, F.T. (eds.). World Atlas of Seagrasses. UNEP, WCMC. University of California Press, Berkeley, USA.
- Pilcher, N.J., Al-Maslamani, I., Williams, J., Gasang, R. and Chikhi, A. 2015. Population structure of marine turtles in coastal waters of Qatar. *Endangered Species Research* 28(2): 163–174.
- Pilcher, N.J., Antonopoulou, M., Perry, L., Abdel-Moati, M.A., Al Abdessalaam, T.Z., Albeldawi, M., Al Ansi, M., Al-Mohannadi, S.F., Al Zahlawi, N., Baldwin, R., Chikhi, A., Das, H.S., Hamza, S., Kerr, O.J., Al Kiyumi, A., Mobaraki, A., Al Suwaidi, H.S., Al Suwaidi, A.S., Sawaf, S., Tourenq, C., Williams, J. and Willson, A. 2014. Identification of important sea turtle areas (ITAs) for hawksbill turtles in the Arabian region. *Jour. of Exper. Marine Bio. and Ecol.* 460: 89–99.
- Pilkey, O.H. and Noble, D. 1966. Carbonate and clay mineralogy of the Persian Gulf. *Deep Sea Research* 13: 1-16.
- Pitcher,T.J.,2001.Fisheries managed to rebuild ecosystems? Reconstructing the past to salvage the future. *Ecological Applications* 11(2): 601–617. Published by:Wiley on behalf of the Ecological Society of America
- Pizzolon, M., Cenci, E. and Mazzoldi, C. 2008. The onset of fish colonization in a coastal defense structure (Chioggia, Northern Adriatic Sea). *Estuarine Coastal and Shelf Science* 78: 166e178.
- Plotkin, P. 2003. Adult migrations and habitat use, pp. 225–241, in Lutz, P., Musick, J. and Wyneken, J. (eds.). The biology of sea turtles, Vol. II. CRC Press, New York.
- PME (Presidency of Meteorology and Environment).2007.Environmental protection standards.
- Pocklington, P. and Wells, P.G. 1992. Polychaetes: Key taxa for marine environmental quality monitoring. *Marine Pollution Bulletin* 24: 593– 598.
- Pohle, W.G. and Thomas, L.H.M. 2001. Monitoring protocol for marine benthos: Intertidal and subtidal macrofauna. A report by the Marine



Biodiversity Monitoring Committee (Atlantic Maritime Ecological Science Cooperative, Huntsman Marine Science Centre) to the Ecological Monitoring and Assessment Network of Environment Canada.

- Poiner, I.R. and Kennedy, R. 1984. Complex patterns of change in the macrobenthos of a large sandbank following dredging. *Marine Biology* 78: 335-352.
- Poloczanska, E.S., Limpus, C.J. and Hayes, G.C. 2009. Vulnerability of marine turtles to climate change. Chapter 2. Advances in Marine Biology 56: 151–211.
- Poonian, C. 2003. The effects of the 1991 Gulf War on the marine and coastal environment of the Arabian Gulf: Impact, recovery and future prospects. *Management* 44.
- Pope, M. 2013. Observation Records: Tarut Bay terrestrial survey (including Rahima, and Saihat) conducted on January 15, 2013; Abu Ali Island Terrestrial Survey conducted on January 16, 2013. Unpublished data.
- Porter, J.W., Lewis, S.K. and Porter, K.G. 1999. The effect of multiple stressors on the Florida Keys coral reef ecosystem: A landscape hypothesis and a physiological test. *Limnol. Oceanogr.* 44(3 part 2): 941–949.
- Porter, R. and Aspinal, S. 2010. Birds of the Middle East. C. Helm Publisher, London.
- Pörtner, H.O. 2010. Oxygen and capacity limitation of thermal tolerance: A matrix for integrating climate-related stressor effects in marine ecosystems. *The Journal of Experimental Biology* 213: 881–893.
- Pörtner, H.O. and Knust, R. 2007. Climate change affects marine fishes through the oxygen limitation of thermal tolerance. *Science* 315(5808): 95–97.
- Post, J.C. and Lundin, C.G. 1996. Guidelines for Integrated Coastal Zone Management. Environmentally Sustainable Development Studies and Monographs Series No. 9, The World Bank, Washington, D.C., 16 p.
- Potts, D.T. 1983. Thaj in the light of recent research. Atlal 7: 86-101.
- Potts, D.T. 1984. Thaj and the location of Gerrha, pp. 87-91, in Proceedings of the Seminar for Arabian Studies. Presented at the Seminar for Arabian Studies, Archaeopress, London.
- Potts, D.T. 1989. Miscellania Hasaitica. Museum Tusculanum Press, Copenhagen.
- Potts, D.T. 1990. The Arabian Gulf in antiquity. Vol. I: From prehistory to the fall of the Achaemenid Empire. Clarendon Press, Oxford.
- Potts, D.T. 1993. The late prehistoric, protohistoric and early historic periods in Eastern Arabia (ca. 5000–1200 B.C.). J. World Prehistory 7: 163–212.
- Potts, D.T. 2001. Before the Emirates: An archaeological and historical account of developments in the region c. 5000 BC to 676 AD, pp. 28-69, in United Arab Emirates: A new perspective. Trident Press, London.
- Potts, D.T. 2008. An Umm-an-Nar-type compartmented soft-stone vessel from Gonur Depe, Turkmenistan. Arab. *Archaeol. Epigr.* 18: 167-180.
- Potts, D.T. 2009. The archaeology and early history of the Persian Gulf, in Potter, L. (ed.). The Persian Gulf in history. Palgrave Macmillan, New York.
- Pous, S., Carton X. and Lazure, P. 2013. A process study of the windinduced circulation in the Arabian Gulf. *Open Journal of Marine Science* 3: 1–11.
- Powers, R.W., Ramirez, L.F., Redmond, C.D. and Elberg Jr., E.L. 1966. Geology of the Arabian Peninsula, sedimentary geology of Saudi Arabia. U.S. Geological Survey Professional Paper 560-D, 147 p.
- Preen, A. 1995. Impacts of dugong foraging on seagrass habitats: Observational and experimental evidence for cultivation grazing. *Marine Ecology Progress Series* 124: 201-213.
- Preen, A. 1989. Technical Report, Dugongs, Vol. 1: The status and conservation of dugongs in the Arabian Region. MEPA coastal and marine management series, Saudi Arabia.

- Preen, A. 1998. Marine protected areas and Dugong conservation along Australia's Indian Ocean Coast. *Environmental Management* 22: 173– 181.
- Preen,A.R., Marsh, H.D. and Heinsohn, G.E. 1989. Recommendations for the conservation and management of dugong in the Arabian region. M.E.P.A. Coastal & Marine Management Series (Meteorological & Environmental Protection Administration, Saudi Arabia), Report No. 10.
- Preen, A. 2004. Distribution, abundance and conservation status of dugongs and dolphins in the southern and western Arabian Gulf. *Biological Conservation* 118: 205–218.
- Preen, A. and Marsh, H. 1995. Response of dugongs to large-scale loss of seagrass from Hervey Bay, Queensland, Australia. *Wildlife Research* 22: 507–519.
- Preen, A., Das, H., Al-Rumaidh, M. and Hodgson, A. 2012. Dugongs in Arabia, in Himes, E., Reynolds III, J., Aragones, L., Mignucci-Giannoni, A. and Marmontel, M. (eds.). Sirenian conservation: Issues and strategies in developing countries. University Press of Florida, Gainesville, USA.
- Prena, J. 1996. The status of the intertidal soft-bottom macrofauna six months after the Gulf War oil spill, pp. 128-137, in Krupp, F, Abuzinada, A. and Nader, I. (eds.). A marine wildlife sanctuary for the Arabian Gulf: Environmental research and conservation following the 1991 Gulf War oil spill. National Commission for Wildlife Conservation and Development, Riyadh, Saudi Arabia.
- Price, A.R., Chiffings, T.W., Atkinson, M.A. and Wrathall, T.J. 1987. Appraisal of resources in the Saudi Arabian Gulf, pp. 1031-1045, in Coastal Zone.
- Price, A.R.G. 1979. Temporal variations in abundance of Penaeid shrimp larvae and oceanographic conditions off Ras Tanura, Western Arabian Gulf. *Estuarine and Coastal Marine Science*, 4: 451-465.
- Price, A.R.G. 1981. Studies on the echinoderm fauna of the western Arabian Gulf. *Journal of Natural History* 15(1): 1-15.
- Price, A.R.G. 1982. Conservation and sustainable use of natural resources. II. Marine. IUCN/MEPA document prepared for the Expert Meeting on the Gulf Coordinating Council to review environmental issues, 24 p.
- Price, A.R.G. 1982a. Echinoderms of Saudi Arabia: Comparison between echinoderm faunas of Arabian Gulf, SE Arabia, Red Sea and Gulfs of Aqaba and Suez. *Fauna Saudi Arabia* 4: 3–21.
- Price, A.R.G. 1982b. Western Arabian Gulf Echinoderms in high salinity waters and the occurrence of dwarfism. *Journal of Natural History* 16(4): 519-527.
- Price, A.R.G. 1993. The Gulf: Human impacts and management initiatives. *Marine Pollution Bulletin* 27: 17-27.
- Price, A.R.G. 1998. Impact of the 1991 Gulf War on the coastal environment and ecosystems: Current status and future prospects. *Environment International* 24: 91–96.
- Price, A.R.G. and Robinson, J.H. (eds.). 1993. The 1991 Gulf War: Coastal and marine environmental consequences. *Marine Pollution Bulletin* 27: 1–380.
- Price, A.R.G. 1990. Rapid assessment of coastal zone management requirements: A case study from the Arabian Gulf. J. Ocean. Shoreline Management 13: 1–19.
- Price, A.R.G. and Coles, S.L. 1992. Aspects of seagrass ecology along the western Arabian Gulf coast. *Hydrobiologia* 234: 129-141.
- Price, A.R.G. and Jones, D.A. 1975. Commercial and biological aspects of the Saudi Arabian Gulf shrimp fishery. *Bulletin of Marine Research Center of Saudi Arabia* 6: 1–24.
- Price, A.R.G., Downing, N., Flower, S.W., Hardy, J.T., Le Tissier, M., Mathews, C.P., McGlade, J.M., Medley, P.A.H., Oregioni, B., Readman, J.W., Roberts, C.M. and Wrathall, T.J. 1994. The 1991 Gulf war environmental assessment of IUCN and collaborators, 48 p. IUCN, Gland, Switzerland in collaboration with WWF, IAEA and IOC.



- Price, A.R.G., Mathews, C.P., Ingle, R.W. and Al-Rasheed, K. 1993. Abundance of zooplankton and penaeid shrimp larvae in the Western Gulf: Analysis of pre-war (1991) and post-war data. *Mar. Pollut. Bull.* 27: 273–278.
- Price, A.R.G., Medley, P.A.H., McDowall, R.J., Dawson-Shepherd, A.R., Hogarth, P.J. and Ormond, R.F.G. 1987. Aspects of mangal ecology along the Red Sea coast of Saudi Arabia. *J. Nat. Hist.* 21: 449-464.
- Price, A.R.G., Sheppard, C.R.C. and Roberts, C.M. 1993. The Gulf Its biological setting. *Marine Pollution Bulletin* 27: 9-15.
- Price, A.R.G., Vousden D.H.P. and Ormond, R.F.G. 1983. Ecological study of sites on the coast of Bahrain, with special reference to the shrimp fishery and possible impact from the Saudi-Bahrain Causeway under construction. IUCN report to the UNEP regional seas program, Geneva.
- Price, A.R.G., Vousden, D.H.P. and Ormond, R.F.G. 1984. An ecological study of sites on the coast of Bahrain, with special reference to the shrimp fishery and possible impact from the Saudi-Bahrain Causeway under construction. Report of IUCN to UNEP Regional Seas Program, Geneva.
- Price, R. and Haberbeck, A. 1986. The Maritime Laws of the Arabian Gulf Cooperations Council States. London: Graham & Trotman.
- Prieto, C.G. and Harrison, E. 2012. Report on the 2011 green turtle program at Tortuguero, Costa Rica. Submitted to Sea Turtle Conservancy (Formerly Caribbean Conservation Corporation) and the Ministry of Environment, Energy and Telecommunications of Costa Rica, April 19, 2012.
- Primo, C. and Vazquez, E. 2004. Zoogeography of the southern African ascidian fauna. *Journal of Biogeography* 31: 1987–2009.
- Pritchard, P.C.H. 1971. The leatherback or leathery turtle, *Dermochelys coriacea*. IUCN Monograph 1, 42 p.
- Pritchard, P.C.H. and Mortimer, J. 1999. Taxonomy, external morphology, and species identification, pp. 21-38, in Eckert, K., Bjorndal, K., Abreu-Grobois, F. and Donnelly, M. (eds.). Research and management techniques for the conservation of sea turtles. IUCN/ SSC Marine Turtle Specialist Group Publication No. 4.
- Privett, D.W. 1959. Monthly charts of evaporation from North Indian Ocean, including the Red Sea and the Persian Gulf. *Quart. Journ. Royal Meteorol. Soc. London* 85: 424–428.
- Punay, E.Y. 1975. Commercial sea snake fisheries in the Philippines. Chapter 21, pp. 489–502, in Dunson, W.A. (ed.). The biology of sea snakes. University Park Press, Baltimore, MD, USA.
- Purkis, S.J., Renegar, D.A. and Riegl, B.M. 2011. The most temperatureadapted corals have an Achilles' Heel. *Marine Pollution Bulletin* 62: 246-250.
- Purser, B.H. and Siebold, A. 1973. The principal environmental factors influencing Holocene sedimentation and diagenesis in the Persian Gulf, pp. 1–9, in Purser, B.H. (ed.). The Persian Gulf. Springer-Verlag, New York.
- Qurban, M.A., Krishnakumar, P.K., Joydas, T.V., Mohamed Ashraf, T.T., Manikandan, K.P., Abdulkader, K.A. and Loughland, R.A. 2011. Over review of Saudi Arabia's Gulf marine habitats, pp. 17-32, in Abdulkader, K.A. and Loughland, R.A. (eds.). Marine Atlas of the Saudi Arabian Waters of the Arabian Gulf. Published by Saudi Aramco, Dhahran, Saudi Arabia.
- Rabaoui, L., Yu-Jia Lin, Qurban, M.A., Maneja, R.H., Franco, J., Joydas, T.V., Panickan, P., Al-Abdulkader, K. and Roa-Ureta, R.H. 2015. Patchwork of oil and gas facilities in Saudi waters of the Arabian Gulf has the potential to enhance local fisheries production. *ICES Journal of Marine Science* 72(8): 2398–2408.
- Rabaoui, L., Lin, Y.J., Maneja, R.H., Qurban, M.A., Abdurahiman, P., Premlal, P., Al-Abdulkader, K. and Roa-Ureta, R.H. 2017. Nursery habitats and life history traits of the green tiger shrimp Penaeus semisulcatus (De Haan, 1844) in the Saudi waters of the Arabian Gulf. Fisheries Research 195: 1-11.
- Raffaelli, D.G., Emmerson, M.C, Solan, M., Biles, C.L. and Paterson, D.M.

2003. Biodiversity and ecosystem processes in shallow coastal waters: An experimental approach. *Journal of Sea Research* 49: 133–141.

- Ragab, R. and Prudhomme, C. 2002. Climate change and water resources management in arid and semi-arid regions: Prospective and challenges for the 21st century. *Biosystems Engineering* 81(1): 3-34, DOI: 10.1006/bioe.2001.0013, available online at http://www.idealibrary.com on.
- RAMSAR. Online database, www.ramsar.org, accessed May 15, 2014.
- Randall, J.E. 1986. Sharks of Arabia. Immel Publishing, London, 148 p.
- Randall, J.E. 1995. Coastal fishes of Oman. Crawford House, Bathurst, 439 p.
- Randall, J.E. 1992. Review of the biology of the tiger shark (Galeocerdo cuvier). *Marine and Freshwater Research* 43: 21-31.
- Rao, G.P., Hatwar, H.R., Al-Sulaiti, M.H. and Al-Mulla, A.H. 2003. Summer Shamals over the Arabian Gulf. *Weather* 58: 471-478.
- Rasmussen, A.R. 1989. An analysis of hydrophis ornatus Gray, H. lamberti Smith and H. inornatus Gray Hydrophiidae, Serpentes based on samples from various localities, with remarks on feeding and breeding biology of H. ornatus. *Amphibia-Reptilia* 10: 397-417.
- Raven, P.H. and Johnson, G.B. 2002. Biology (6th edition). McGraw-Hill Higher Education. Online textbook. http://highered.mcgraw-hill. com/sites/0073031208/.
- Rayner, N.A., Parker, D.E., Horton, E.B., Folland, C.K., Alexander, L.V., Rowell, D.P., Kent, E.C. and Kaplan, A. 2003. Global analyses of sea surface temperature, sea ice, and night marine air temperature since the late 19th century. *J Geophys Res* 108: 4407.
- Razzaq, S.A.A. 1991. The Ostracoda community in hypersaline channels in Al-Khiran, Arabian Gulf. *Journal of Micropaleontology* 10: 17-21.
- Read, A., Drinker, P. and Northridge, S. 2006. Bycatch of Marine Mammals in U.S. and Global Fisheries. *Conservation Biology* 20(1): 163–169.
- Readman, J.W., Bartocci, J., Tolosa, I., Fowler, S.W., Oregioni, B. and Abdulraheem, M.Y. 1996. Recovery of the coastal marine environment in the Gulf following the 1991 war-related oil spills. *Marine Pollution Bulletin* 32: 493-498.
- Readman, J.W., Fowler, S.W., Valonouvr, J.P., Cattini, C., Oregioni, B. and Mee, L.D. 1992. Oil and combustion product contamination of Gulf marine environment following the war. *Nature* 358: 662-665.
- Redfield, A.C. 1972. Ontogeny of a salt marsh estuary. *Science* 147(3653): 50-55.
- Redfield, J.A., Holmes, J.C. and Holmes, R.D. 1978. Sea snakes of the eastern Gulf of Carpentaria. *Aust. J Mar. Freshwat. Res.* 29: 325-334.
- Reed, D.C., Schroeter, S.C., Huang, D., Anderson, T.W. and Ambrose, R.F. 2006. Quantitative assessment of difference artificial reef designs in mitigating losses to kelp forest fishes. *Bulletin of Marine Science* 78: 133e150.
- Reeler, C. and Al Shaikh, N.Y. 2010. The tomb of Thaj, pp. 392–397, in Roads of Arabia: Archaeology and history of the Kingdom of Saudi Arabia. Musée du Louvre, Paris.
- Reeler, C.N. and Al Shaikh, N.Y. 2011. Human use of the coastal and marine resources, pp: 42–77, in Loughland, R.A. and Al-Abdulkader, K. (eds.). Marine Atlas of the Western Arabian Gulf. Saudi Aramco Environmental Protection Pubs. Dhahran, Saudi Arabia.
- Rees, A.F. and Baker, S.L. 2006. Hawksbill and Olive Ridley nesting on Masirah Island, Sultanate of Oman: An Update. *Marine Turtle Newsletter* 113: 2–5.
- Rehman, S. 2010. Temperature and rainfall variation over Dhahran, Saudi Arabia (1970-2006). *Int. J. Climatol.* 30: 445-449.
- Reid, H.A. 1975. Epidemiology and clinical aspects of sea snake bites. Chapter 19, pp. 417-462, in Dunson, W.A. (ed.). The biology of sea snakes. University Park Press, Baltimore, MD, USA.
- Research Planning Inc. (RPI). 2003. Oiled shoreline survey in support of the marine and coastal damage assessment. Columbia, South Carolina, Research Planning, Inc. Publication, RPI 055/2003/008, 387 p.
- Reynolds, R.M. 1993. Physical oceanography of the Gulf, Strait of



Hormuz, and the Gulf of Oman — Results from the *Mt. Mitchell* expedition. *Mar. Pollution Bull.* 27: 35–59.

- Reynolds, R.M. 2002a. Meteorology and climate, section 1: The Gulf ecosystem: Biogeophysical setting, pp. 41-52, in Khan, N.Y., Munawar, M. and Price, A.R.G. (eds.). The Gulf ecosystem health and sustainability. Backhhuys Publishers, the Netherlands, 510 p.
- Reynolds, R.M. 2002b. Oceanography, pp. 53-64, in Khan, N.Y., Munawar, M. and Price, A.R.G. (eds.). The Gulf ecosystem: Health and sustainability. Backhuys, Leiden, the Netherlands.
- Rezaie-Atagholipour, M. and Barmoodeh, M. 2012. Recent records of the leatherback turtle, Dermochelys coriacea, from the Iranian coastline of the Gulf of Oman. *Marine Turtle Newsletter* 132: 5-6.
- Rezaie-Atagholipour, M., Riyahi-Bakhtiari, A. and Sajjadi, M. 2012. Feeding habits of the annulated sea snake, hydrophis cyanocinctus, in the Persian Gulf. *Journal of Herpetology* 472: 328–330.
- Richer, R. 2008. Conservation in Qatar: Impacts of increasing industrialization. Center for International and Regional Studies, Georgetown University School of Foreign Service in Qatar, Doha, Qatar, 33 p.
- Richmond, M.D. 1994. Ecological status of the marine subtidal habitats and the effects of the 1991 oil spill, with special reference to soft substrata communities. *Courier Forschungsinstitut Senckenberg* 166: 55– 60.
- Richmond, M.D. 2001. The marine biodiversity of the western Indian Ocean and its biogeography: How much do we know? pp. 241-261, in Richmond, M.D. and Francis, J. (eds.). Marine science development in Tanzania and eastern Africa. Proceedings of the 20th Anniversary Conference on Advances in Marine Science in Tanzania (IMS/WIOMSA).
- Richter, C. and Abdu-Hilal, A. 2005. Seas of the Arabian region (29,S), pp. 1373-1412, in Robinson, A.R. and Brink, K.H. (eds.). The Seas, Vol. 14. The president and fellow of the Harward College.
- Ricketts, E.F., Calvin, J., Hedgpeth, J.W. and Phillips, D.W. 1985. Between Pacific tides, 5th edition. Stanford, California: Stanford University Press, 652 p.
- Ridley, A.P. and Seeley, M.W. 1979. Evidence for recent coastal uplift near Jubail, Saudi Arabia. *Tectonophysics* 52: 319–327.
- Riegl, B. 2002. Effects of the 1996 and 1998 positive sea surface temperature anomalies on corals, coral diseases and fish in the Arabian Gulf, Dubai, UAE. *Marine Biology* 140: 29-40.
- Riegl, B. 2003. Climate change and coral reefs: Different effects in two high-latitude areas, Arabian Gulf, South Africa. *Coral Reefs* 22(4): 433-446.
- Riegl, B.M. and Purkis, S.J. 2012. Coral reefs of the Gulf Adaptation to climatic extremes. Springer, New York, pp. 1–379.
- Rignot, E. and Kanagaratnam, P. 2006. Changes in the velocity structure of the Greenland Ice Sheet. *Science* 311: 986–990.
- Roa-Ureta, R.H. 2015. Stock assessment of the Spanish mackerel (Scomberomorus commerson) in Saudi waters of the Arabian Gulf with generalized depletion models under data-limited conditions. *Fisheries Research* 171: 68-77.
- Roberts, D., Johnston, E. and Knott, N. 2010. Impacts of desalination plant discharges on the marine environment: A critical review of published studies. *Water Research* 44: 5117–5128.
- Roberts, H.H. 1985. Carbonate platforms forming in a strong tidal current setting: Southern Gulf of Suez. Proceedings of the 5th International Coral Reef Congress 6: 335-341.
- Roberts, C.M. and Hawkins, J.P. 1997. How small can a marine reserve be and still be effective? *Coral Reefs* 16: 150.
- Roberts, C.M. 1998a. Permanent no-take zones: A minimum standard for effective marine protected areas, pp. 96-100, in Hatziolos, M.E., Hooten, A.J. and Fodor, M. (eds.). Coral reefs. challenges and opportunities for sustainable development. The World Bank, Washington, D.C.

- Roberts, C.M. 1998b. Sources, sinks and the design of marine reserve networks. *Fisheries* 23: 16–19.
- Robineau, D. 1998. The cetaceans of the Arabo-Persian Gulf: A review. Paper SC/50/SM1 presented to the IWC Scientific Committee, April 1998 (unpublished), 15 p.
- Robineau, D. and Fiquet, P. 1996. The Cetacea of the Jubail Marine Wildlife Sanctuary, Saudi Arabia, in Krupp, F., Abuzinada, H. and Nader, I.A. (eds.). Environmental research and conservation following the 1991 Gulf War oil spill. A Marine Wildlife Sanctuary for the Arabian Gulf. NCWCD, Riyadh and Senckenberg Research Institute, Frankfurt, Germany.
- Robinson, D.P., Jaidah, M.Y., Jabado, R.W., Lee-Brooks, K., El-Din, N.M.N., Al Malki, A.A., Elmeer, K., McCormick, P.A., Henderson, A.C., Pierce, S.J. and Ormond, R.F.H. 2013. Whale sharks, Rhincodon typus, aggregate around offshore platforms in Qatari waters of the Arabian Gulf to feed on fish spawn. *Plos One8*, e58255.
- Roesler, C.S., Perry, M.J. and Carder, K.L. 1989. Modeling in situ phytoplankton absorption from total absorption spectra in productive inland marine waters. *Limnol. Oceanogr.* 34: 1510–1523.
- Rogers, C.S. 1990. Responses of coral reefs and reef organisms to sedimentation. *Mar. Ecol. Prog. Ser.* 62: 185-202.
- Rogers, R.W. 1989. The influence of sea turtles on the terrestrial vegetation of Heron Island, Great Barrier Reef. *Proceedings of the Royal Society of Queensland* 100: 67–70.
- Rönnbäck, P. 1999. The ecological basis for economic value of seafood production supported by mangrove ecosystems. *Ecological Economics* 29: 235-252.
- Roper, C.F.E., Sweeney, M.J. and Nauen, C.E. 1984. FAO 1984 Species Catalogue, Vol. 3. Cephalopods of the world. An annotated and illustrated catalogue of species of interest to fisheries. *FAO Fish Synop.* 3(125): 277 p.
- ROPME. 2004. State of the marine environment report 2003. Regional Organization for the Protection of the Marine Environment.
- ROPME. 2012. ROPME Oceanographic Cruise-Winter 2006. Technical Report No. 4, Spatial distribution of chlorophyll-a in the ROPME Sea Area. Report to ROPME, Safat, Kuwait, 59 p.
- Rosen, B.R. 1971. The distribution of reef coral in the Indian Ocean. *Symp. Zool. Soc. London* 28: 263–299.
- Ross, G.J.B. 2002. Humpback dolphins Sousa chinensis, S. plumbea and S. teuszi, pp. 122–128, in Perrin, W.F., Wursig, B. and Thewissen, J.G.M. (eds.). Encyclopedia of marine mammals. San Diego, California, Academic Press.
- Ross, J.P. 1979. Sea turtles in the Sultanate of Oman. World Wildlife Fund Project 1320.
- Ross, J.P. and Banwari, M.A. 1982. Review of sea turtles in the Arabian area, pp. 373–383, in Bjorndal, K.A. (ed.). Biology and conservation of sea turtles. Smithsonian Institute Press, Washington, D.C.
- Round, FE. 2002. Diatoms of the sabkha, pp. 247–253, in Barth, H–J. and Boer, B. (eds.). Sabkha ecosystems. Kluwer Academic Publishers.
- Rouse, G.W. and Pleijel, F. 2001. Polychaetes. Oxford University Press, London.
- Rouse, G.W. and Pleijel, F. 2006. Annelida. Zootaxa 1668: 245-264.
- Rouse, G.W. and Pleijel, F. 2007. Annelid phylogeny and systematics, pp. 3-21, in Rouse, G.W. and Pleijel, F. (eds.). Reproductive biology and phylogeny of Annelida. Science Publishers Inc., Enfield, New Hampshire.
- RPI (Research Planning Inc.). 2003. Oiled shoreline survey in support of the marine and coastal damage assessment. Columbia, South Carolina, Research Planning Inc. Publication, RPI 055/2003/008: 387 p.
- Rubinoff, I. and Kropach, C. 1970. Differential reactions of Atlantic and Pacific predators to sea snakes. *Nature* 228: 1288–1290.
- Ruddiman, W.F. 2001. Earth's climate: Past and future. WH Freeman, New York.



- Ruppert, E.E., Fox, R.S. and Barnes, R.D. 2004. Invertebrate zoology (7th edition). Brooks/Cole, pp. 367–403.
- Saad, M.A.H. 1978. Seasonal variations of some physico-chemical conditions of Shatt Al-Arab estuary, Iraq. *Estuarine Coastal Mar. Sci.* 6: 503–513.
- Saba, V.S., Stock, C.A., Spotila, J.R., Paladino, F.V. and Tomillo, P.S. 2012. Projected response of an endangered marine turtle population to climate change. *Nature Climate Change* 2(11): 814–820.
- Sabtan, A.A. and Shehata, W.M. 2002. Problematic sabkha is a potential source of freshwater. *Bulletin of Engineering Geology and the Environment* 61: 153–159.
- Sabtan, A.A. and Shehata, W.M. 2003. Hydrogeology of Al-Lith Sabkha, Saudi Arabia. Journal of Asian Earth Sciences 21: 423-429.
- Sabtan, A.A., Shehata, W.M. and El-Mahdy, O.R. 1997. Assessment of economic potentialities of sabkhah brines, Western Region, Saudi Arabia. Technical Report submitted to King Abdulaziz University, Project Number 415/138, 221 p.
- Sadiq, M. and McCain, J.C. 1993. The Gulf War aftermath: An environmental tragedy. Kluwer Academic Publishers, Boston, Massachusetts, USA.
- Sadiq, M. and Zaidi, T.H. 1985. Metals concentrations in the sediments from the Arabian Gulf coast of Saudi Arabia. *Bulletin of Environmental Contamination and Toxicology* 34: 565–571.
- Sadiq, M. and Zaidi, T.H. 1994. Sediment composition and metal concentrations in mangrove leaves from the Saudi coast of the Arabian Gulf. *Science of the Total Environment* 155: 1–8.
- Sadiq, M., Zaidi, T.H. and Mian, A.A. 1982. Heavy metal concentrations in shrimp, crab, and sediment obtained from Ad-Dammam sewage outfall area. *Bulletin of Environmental Contamination and Toxicology* 29(3): 313-319.
- Saeed, M.O., Al-Khamis, S.I. and Ozair, G. 2007. Association of source water quality and high silt density index in pretreated feed water for a seawater reverse osmosis plant. Proceedings of the International Desalination Association Congress on Desalination and Water Reuse — Maspalamas, Gran Canaria, Spain, October 21-26, 16 p.
- Saeed, M.O., Al-Otaibi, G.F., Ozair, G. and Jamaluddin, A.T.M. 2005. Beachwells prove best intake for Red Sea plant. *International Desalination and Water Reuse Quarterly* 15(1): 34-37.
- Saeed, M.O. and Al-Nomazi, M.A. 2013. Toxic effects of brine discharge from the SWCC's Jubail desalination and power plants on selected marine organisms. Proceedings of the International Desalination Association World Congress on Desalination and Water Reuse, Tianjin, China, 12 p.
- Saeed, M.O., Jamaluddin, A.T., Tisan, I.A., Lawrence, D.A., Al-Amri, M.M. and Chida, K. 2000. Biofouling in a seawater reverse osmosis plant on the Red Sea coast of Saudi Arabia. *Desalination* 128: 177–190.
- Saeed, M.O., Teng, W.L., Al-Tisan, I.A. and Nomazi, M.A. 2013. Characterization of biofilm bacteria isolated from two distinct seawater reverse osmosis systems in Saudi Arabia. *Desalination and Water Reuse* 51: 1855–1860.
- Saenger, P. 1993. Management of mangroves in the Kingdom of Saudi Arabia. Report prepared for the Saline Water Conversion Corporation & Ministry for Agriculture and Water, Riyadh, Saudi Arabia.
- Saenger, P. 2002. Mangrove ecology, silviculture and conservation. Kluwer Academic, Dordrecht.
- Saenger, P. 2011. Mangroves, p. 455, in Loughland, R. A. and Al-Abdulkader, K. (eds.). Marine Atlas of the Western Arabian Gulf. Saudi Aramco, Dhahran, Saudi Arabia.
- Saenger, P. 2011. Mangroves and salt marshes, pp. 80-111, in Loughland, R.A. and Abdulkader, K.A. (eds.). Marine atlas of the Saudi Arabian waters of the Arabian Gulf. Saudi Aramco, Dhahran, Saudi Arabia.
- Saenger, P. and Snedaker, S.C. 1993. Pantropical trends in mangrove aboveground biomass and annual litter fall. *Oecologia* 96: 293-299.
- Saenger, P., Blasco, F., Youssef, A. and Loughland, R.A. 2004. Mangroves

of the United Arab Emirates with particular emphasis on those of Abu Dhabi Emirate, pp. 58–69, in Loughland, R.A., Al Muhairi, F.S., Fadel, S.S., Al Mehdi, A.M. and Hellyer, P. (eds.). Marine Atlas of Abu Dhabi. Emirates Heritage Club, Abu Dhabi.

- Saifullah, S.M., Khafaji, A.K. and Mandura, A.S. 1989. Litter production in a mangrove stand of the Saudi Arabian Red Sea coast. *Aquatic Botany* 36: 79–86.
- Sakurai, T. 1998. Fisheries of Saudi Arabia. Report of Japan International Co-operation Agency (JICA) and Ministry of Agriculture and Water, Department of Marine Fisheries, 48 p.
- Sale, P.F., Feary, D.A., Burt, J.A., Bauman, A.G., Cavalcante, G.H., Drouillard, K.G., Kjerfve, B., Marquis, E., Trick, C.G., Usseglio, P. and Van Lavieren, H. 2010. The growing need for sustainable ecological management of marine communities of the Persian Gulf. *Ambio* 40: 4–17.
- Saline Water Conversion Corporation (SWCC), Saudi Arabia. 2015. Design capacity of SWCC plants, in SWCC Annual Report/2015.
- Salm, R.V. and Clark, J.R. 1989. Marine and coastal protected areas: A guide for planners and managers. IUCN, Gland, Switzerland.
- Samiullah, Y. 1985. Biological effects of marine oil pollution. *Oil and Petrochemical Pollution* 2(4): 235-264.
- Sanchirico, J.N. and Emerson, P.M. 2002. Marine protected areas: Economic and social implications. Resources for the Future, Washington, D.C.
- Sanders, H.L. 1958. Benthic studies in Buzzards Bay. I. Animal sediment relationships. *Limnology and Oceanography* 3: 245–258.
- Sanford, W.E. and Wood, W.W. 2001. Hydrology of the coastal sabkhas of Abu Dhabi, United Arab Emirates, *Hydrogeology Journal* 9(9): 358– 366.
- Santos, A.J.B., Freire, E.M.X., Bellini, C. and Corso, G. 2010. Body mass and the energy budget of gravid hawksbill turtles (Eretmochelys imbricata) during the nesting season. *Journal of Herpetology* 44(3): 352-359.
- SATTL. 1982. Northern area marine environmental baseline and impact assessment.Vol. I–III. Prepared by Saudi Arabian Tetra Techn. Ltd. for the Arabian American Oil Company, Dhahran, Saudi Arabia.
- SATTL. 1982. A survey of infaunal communities of the western Arabian Gulf. Report prepared for Aramco, Dhahran, Saudi Arabia by Saudi Arabian Tetra Techn. pp. 57–128.
- SATTL. 1984. Final draft environmental report. Environmental analysis Qatif home ownership project. Prepared for Consulting and Design Engineering by Saudi Arabian Tetra Techn Inc.
- Saudi Electric Company. 2003. The Plant Bulletin, In-House News Letter Issue No. 20: June 2003.
- Saudi Ports Authority. 2013. Introduction top authority. Retrieved October 15, 2013, from Saudi Ports Authority: http://www.ports. gov.sa/English/Aboutus/Pages/Introduction.aspx.
- Sauer, T.C., Brown, J.S., Boehm, P.D., Aurand, D.V., Michel, J. and Hayes, M.O. 1993. Hydrocarbon source identification and weathering characterization of intertidal and subtidal sediments along the Saudi Arabian coast after the Gulf War oil spill. *Mar. Poll. Bull.* 27: 117–134.
- Saul, M. 2004. Money in colonial transition: Cowries and francs in West Africa. *American Anthropologist* 106(1): 71–84.
- Saunders, J.E., Al-Zahed, K.M. and Paterson, D.M. 2007. The impact of organic pollution on the macrobenthic fauna of Dubai Creek, UAE. *Marine Pollution Bulletin* 54: 1715-1723.
- Saunders, M.I., Leon, J.X., Callaghan, D.P., Roelfsema, C.M., Hamylton, S., Brown, C.J., Baldock, T., Golshani, A. and Phinn, S.R. 2014. Interdependency of tropical marine ecosystems response to climate change. *Nature Climate Change* 4(8):724–729.
- Scanlan, C., Foden, J., Wells, E. and Best, M. 2007. The monitoring of opportunistic macroalgal blooms for the water framework directive. *Marine Pollution Bulletin* 55(1): 162–171.
- Scarcella, G., Grati, F. and Fabi, G. 2011. Temporal and spatial variation of the fish assemblage around a gas platform in the Northern Adriatic Sea, Italy. *Turkish J. Fish. Aquat. Sci.* 11: 433-444.



- Schiedek, D., Sundelin, B., Readman, J.W.R. and MacDonald, R.W. 2007. Interactions between climate change and contaminants. *Marine Pollution Bulletin* 54: 1845–1856.
- Schile, L.M., Kauffman, J.B., Crooks, S., Fourqurean, J.W., Glavan, J. and Megonigal, J.P. 2016. Limits on carbon sequestration in arid blue carbon ecosystems. *Ecological Applications* 27: 859–874. DOI: 10.1002/eap.1489.
- Schluessel, V., Bennett, M.B. and Collin, S.P. 2010. Diet and reproduction in the white-spotted eagle ray Aetobatus narinari from Queensland, Australia and the Penghu Islands, Taiwan. *Marine and Freshwater Research* 61: 1278-1289.
- Schott, G. 1918. Ozeanographie und klimatologie des Persischen Golfes und des Golfes von Oman. Annalen der Hydrographie und Maritimen Meteorologie 46: 1-46.
- Schreiber, E.A. and Burger, J. (eds.). 2001. Biology of marine birds. CRC Marine Biology Series.
- Schumann, N., Arnould, J.P.Y., Gales, N. and Harcourt, R. 2012. Marine mammals, in Poloczans, E.S., Hobday, A.J. and Richardson, A.J. (eds.) Marine climate change impacts and adaptation report card for Australia 2012. http://www.oceanclimatechange.org.au. ISBN: 978-0-643-10928-5.
- Scoffin, T.P. 1979. The trapping and binding of subtidal carbonate sediments by marine vegetation in Binini Lagoon, Bahamas. *Journ. Sedimentary Petrology* 40: 249–273.
- Secor, D.H. 2004. Fish migration and the unit stock: Three formative debates, pp. 17-44, in Cardin, S.X., Friedland, K.D. and Waldman, J.R. (eds.). Stock identification methods. Elsevier Inc., Burlington.
- Sell, D., Conway, L., Clark, T., Picken, G.B., Baker, J.M., Dunnet, G.M., McIntyre, A.D. and Clark, R.B. 1995. Scientific criteria to optimize oil spill clean-up, pp. 595-611, in Proceedings of the 1995 Oil Spill Conference. American Petroleum Institute, Washington, D.C.
- Serventy, D.L. 1956. Additional observations on the biology on the northern bluefin tuna, Kishinoella tonggol (Bleeker) in Australia. *Aust. J. Mar. Freshw. Res.* 7: 44-63.
- Setchell, W.A. 1929. Morphological and phenological notes on Zostera marina L. *Univ. Calif. Publ. Bot.* 14: 389-452.
- Sharaf, G.M. and Al-Ghais, S.M. 1997. Distribution of zooplankton in offshore waters of the West Coast of the United Arab Emirates. *Kuwait Journal of Science and Engineering* 24(1): 131-144.
- Shearman, D.J. 1970. Recent halite rock, Baja California, Mexico. Trans. Inst. Min. Metall. B. 75: 208-215.
- Sheehy III, C.M., Pfaller, J.B., Lillywhite, H.B. and Heatwole, H.F. 2011. Pelamis platura yellow-bellied seasnake predation. *Herpetological Review* 42: 443.
- Shenkar, N. and Swalla, B.J. 2011. Global diversity of Ascidacea. *PLOS one* 6(6): e20657.
- Shepherd, S.A., McComb, A.J., Bulthuis, D.A., Neverauskas, V., Steffensen, D.A. and West, R. 1989. Decline of seagrasses, pp. 346-387, in Larkum, A.W.D., McComb, A.J. and Shepherd, S.A. (eds.). Seagrasses: A treatise on the biology of seagrasses with special reference to the Australian region. Elsevier, North Holland.
- Sheppard, C. 2000. Commentary. Coral reefs: Beyond mortality? *The Scientific World* 1: 7–9.
- Sheppard, C. 2003. Predicted recurrences of mass coral mortality in the Indian Ocean. *Nature* 425: 294–297.
- Sheppard, C. and Borowitzka, M.A. 2012. Chapter 5: Subtidal habitat, pp. 119-135, in Loughland, R.A. and Abdulkader, K.A. (eds.). Marine atlas of western Arabian Gulf. A Saudi Aramco Environmental Protection Publication, Saudi Arabia.
- Sheppard, C. and Loughland, R.A. 2002. Coral mortality and recovery in response to increasing temperature in the southern Arabian Gulf. *Aquatic Ecosystem Health & Management* 5(4): 1–8.
- Sheppard, C., Al-Hussani, M., Al-Jamali, F., Al-Yamani, F., Baldwin, R., Bishop, J., Benzoni, F., Dutrieux, E., Dulvy, N., Durvasula, S., Jones, D., Loughland, R.A., Medio, D., Nithyanandan, M., Pilling, G.,

Polikarpov, I., Price, A., Purkis, S., Riegl, B., Saburova, M., Namin, K., Taylor, O., Wilson, S. and Zainal, K. 2010. The Gulf: A young sea in decline. *Marine Pollution Bulletin* 60: 13–38.

- Sheppard, C. and Price, A. 1991. Will marine life survive in the Gulf. *New Scientist* 1759: 36-40.
- Sheppard, C. and Rioja-Nieto, R. 2005. Sea surface temperature 1871-2099 in 38 cells in the Caribbean region. *Marine Environmental Research* 60: 389-396.
- Sheppard, C. and Borowitzka, M. 2011. Subtidal habitats, pp. 117-135, in Loughland, R.A. and Abdulkader, K.A. (eds.). Marine Atlas of the Saudi Arabian Waters of the Arabian Gulf. Saudi Aramco, Dhahran, Saudi Arabia.
- Sheppard, C., Price, A.R.G. and Roberts, C. 1992. Marine ecology of the Arabian region: Patterns and processes in extreme tropical environments. Academic Press, London.
- Sheppard, C.R.C. 1988. Similar trends, different causes: Responses of corals to stressed environments in Arabian seas. Proceedings of the 6th International Coral Reef Symposium 3: 297-302.
- Sheppard, C.R.C. 1993. Physical environment of the gulf relevant of marine pollution: An over view. *Mar. Pollut. Bull.* 27: 3–8.
- Sheppard, C.R.C. and Wells, S.M. 1988. Coral reefs of the world, Vol. 2, Indian Ocean, Red Sea and Arabian Gulf. IUCN/UNEP, Copenhagen, 389 p.
- Sheppard, C.R.C. and Sheppard, A.L.S. 1991. Coral and coral communities of Arabia. *Fauna of Saudi Arabia* 12: 3–10.
- Sheppard, C.R.C. and Rayner, N.A. 2002. Utility of the Hadley Centre sea ice and sea surface temperature data set (HadISST1) in two widely contrasting coral reef areas. *Mar Pollut Bull* 44: 303–308.
- Sheppard, C.R.C., Price, A.R.G. and Roberts, C.M. 1992. Marine Ecology of the Arabian Region. Patterns and processes in an extreme tropical environment. Academic Press, London, 359 p.
- Shigenaka, G. (ed.). 2003. Oil and sea turtles: Biology, planning, and response. Office of Response and Restoration, NOAA Ocean Service, Seattle, WA, 111 p.
- Shinn, E.A. 1966. Coral growth rate, an environmental indicator. *Journal of Paleontol*. 40(2): 233–241.
- Shinn, E.A. 1973. Sedimentary accretion along the Leeward, SE coast of Qatar peninsula, Persian Gulf, pp. 199–210, in Purser, B.H. (ed.). The Persian Gulf. Springer-Verlag, New York.
- Shinn, E.A. 1976. Coral reef recovery in Florida and the Persian Gulf. *Env. Geol.* 1: 241–254.
- Shobrak, M. 2011. Bird flyways and stopover conservation sites in the Arabian Peninsula. Zoology in the Middle East, Supplementum 3: 27-30.
- Short, F.T. and Neckles, H.A. 1998. The effects of global climate change on seagrasses. *Aquatic Botany* 63: 169–196.
- Short, F.T. and Wyllie-Echeverria, S. 1996. Natural and human-induced disturbance of seagrasses. *Environmental Conservation* 23: 17-27.
- Short, F.T., Polidoro, B., Livingstone, S.R., Carpenter, K.E., Bandeira, S., Bujang, J.S., Calumpong, H.P., Carruthers, T.J.B., Coles, R.G., Dennison, W.C., Erftemeijer, P.L.A., Fortes, M.D., Freeman, A.S., Jagtap, T.G., Kamal, A.M., Kendrick, G.A., Kenworthy, W.J., La Nafie, Y.A., Nasution, I.M., Orth, R.J., Prathep, A., Sanciangco, J.C., van Tussenbroek, B., Vergara, S.G., Waycott, M. and Zieman, J.C. 2011. Extinction risk assessment of the world's seagrass species. *Biological Conservation* 144: 1961–1971.
- Short, M. 2011. Pacific adventurer oil spill: big birds, sea snakes and a couple of turtles. International Oil Spill Conference Proceedings: March 2011, (1): abs207.
- Shriadah, M.M.A. 1999. Heavy metals in mangrove sediments of the United Arab Emirates shoreline, Arabian Gulf. Water, Air and Soil Pollution 116: 523-534.
- Shuntov, V.P. 1971. Sea snakes of the North Australian shelf. *Ekologiya* 2: 65-72. [In Russian. Translation into English by Consultants' Bureau, 1972.]
- Siddeek, M.S.M. 1995. Review of fisheries biology of Scomberomorus



and Acanthocybium species in the Western Indian Ocean, FAO Area 51. Working Paper No. 95/2 to the Working Group on Pelagics. Gulfs Committee for Fisheries Management and Development.

- Siddeek, M.S.M., Fouda, M.M. and Hermousa, G.V. 1999. Demersal fisheries of the Arabian Sea, the Gulf of Oman and the Arabian Gulf. *Estuarine and Coastal Shelf Science* 49(Sup A): 87–97.
- Silva, P.C., Basson, P.W. and Moe, R.L. 1996. Catalogue of the benthic marine algae of the Indian Ocean 79. Univ. of California Press.
- Simmonds, M.P. and Isaac, S.J. 2007. The impacts of climate change on marine mammals: Early signs of significant problems. Oryx 41(1): 19–26.
- Simpson, A.W. and Watling, L. 2006. An investigation of the cumulative impact of shrimp trawling on mud-bottom fishing grounds in the Gulf of Maine: Effects on habitat and macrofaunal community structure. *ICES Journal of Marine Sciences* 63: 1616–1630.
- Sivasubramaniam, K. and Ibrahim, M.A. 1982. Common fishes of Qatar. University of Qatar, Doha.
- Smallwood, B.J., Wolff, G.A., Bett, B.J., Smith, C.R., Hoover, D., Gage, J.D. and Patience, A. 1999. Megafauna can control the quality of organic matter in marine sediments. *Naturwissenschaften* 86(7): 320–324.
- Smith, G.B. and Saleh, M.A. 1987. Abundance and bathymetric distribution of Bahrain (Persian Gulf) reef ichthyofaunas. *Estuarine, Coastal and Shelf Science* 24: 425-431.
- Smith, R., Purnama, A. and Al-Barwani, H. 2007. Sensitivity of hypersaline Arabian Gulf to seawater desalination plants. *Applied Mathematical Modelling* 31: 2347–2354.
- Smith, S.V. and Jokiel, P.L. 1978. Water composition and biogeochemical gradients in the Canton Atoll lagoon. *Atoll Res. Bulletin* 221: 15-54.
- Smith, S.V. and Buddemeier, R.W. 1992. Global change and coral reef ecosystems. *Annual Review of Ecology and Systematics* 23: 89-118.
- Smythe, K.R. 1972. Marine mollusca from Bahrain island, Persian Gulf. Journal of Conchology 27: 491-496.
- Snelgrove, P., Blackburn, T.H., Hutchings, P.A., Alongi, D.M., Grassle, J.F., Hummel, H., King, G., Koike, I., Lambshead, PJ.D., Ramsing, N.B. and Solis-Weiss, V. 1997. The importance of marine sediment biodiversity in ecosystem processes. *Ambio* 26: 578–583.
- Snelgrove, P.V.R. 1998. The biodiversity of macrofaunal organisms in marine sediments. *Biodiversity and Conservation* 7: 1123-1132.
- Solan, M., Batty, P., Bulling, M.T. and Godbold, J.A. 2008. How biodiversity affects ecosystem processes: Implications for ecological revolutions and benthic ecosystem function. *Aquatic Biology* 2: 289–301.
- Somero, G.N. 2002. Thermal physiology and vertical zonation of intertidal animals: Optima, limits, and cost of living. *Integrative and Comparative Biology* 42: 780-789.
- Sommariva, C. 2001. Matching power and desalination by combining thermal and membrane processes: The alternative to improve flexibility and performance. Proceedings of the IDA World Congress on Desalination and Water Reuse. Manama, Bahrain.
- Sommariva, C. and Syambabu, V.S.N. 2001. Increase in water production in UAE. *Desalination* 138: 173-179.
- Sommariva, C., Hogg, H. and Callister, K. 2001. Forty-year design life: The next target material selection — Conditions in thermal desalination plants. *Desalination* 136: 169-176.
- Spalding, M., Kainuma, M. and Collins, L. 2010. World atlas of mangroves. Earthscan, London.
- Springer, V.G. and Gold, J.P. 1989. Sharks in question. The Smithsonian answer book. Smithsonian Institution Press, Washington, D.C., 71 p.
- Squire, J.L. 1987. Striped Marlin, Tefrapfurus audax, migration patterns and rates in the Northeast Pacific Ocean as determined by a cooperative tagging program: Its relation to resource management. *Mar. Fish. Rev.* 49: 26–43.
- Stanley, D.R. and Wilson, C.A. 1997. Seasonal and spatial variation in the abundance and size distribution of fishes associated with a petroleum platform in the northern Gulf of Mexico. *Can. J. Fish. Aquat. Sci.* 54: 1166–1176.

- Stegeman, J.J. 1977. Fate and effects of oil in marine animals. *Oceanus* 20: 59-66.
- Stern, E.M. and Stickle, W.B. 1978. Effects of turbidity and suspended material in aquatic environments: Literature review. U.S. Army Engineer Waterways Experiment Station, Vicksburg, MS, Tech Report D-78-21.
- Stevens, J.D., Bonfil, R., Dulvy, K. and Walker, P.A. 2000. The effects of fishing on sharks, rays, and chimaeras (chondrichthyans), and the implications for marine ecosystems. *ICES Journal of Marine Science* 57: 476-494.
- Strong, W.R., Snelson, F.F. and Gruber, S.H. 1990. Hammerhead shark predation on stingrays: An observation of prey handling by Sphyrna mokarran. *Copeia* 1990: 836–840.
- Subba Rao, D.V. and Al-Yamani, F. 1998. Phytoplankton ecology in the waters between Shatt Al-Arab and Straits of Hormuz, Arabian Gulf: A review. *Plankton Biology and Ecology* 45(2): 106–116.
- Sugden, W. 1963. The hydrography of the Persian Gulf and its significance in respect to evaporative deposition. *American Journal of Science* 261: 741–755.
- Sukhdev, P. 2008. The economics of ecosystems and biodiversity. *European Communities* 3. Brussels.
- Sumner, J., Webb, J.K., Shine, R. and Keogh, J.S. 2010. Molecular and morphological assessment of Australia's most endangered snake, Hoplocephalus bungaroides, reveals two evolutionarily significant units for conservation. *Conservation Genetics* 11:747-758.
- SUSRIS (Saudi-US Relations Information Service). 2008. Saudi Arabia — Country analysis brief. http://www.Saudi-US-Relations.org.
- Suter, G.W., Efroympson, R.A., Sample, B.E. and Jones, D.S. 2000. Ecological risk assessment for contaminated sites. Lewis Publishers, Boca Raton, FL, USA.
- Swift, S.A. and Bower, A.S. 2003. Formation and circulation of dense water in the Persian/Arabian Gulf. J. Geophys. Res. 108 (C1), 3004, DOI: 10.1029/2002JC001360.
- Symens, P. and Alsuhaibany, A.H. 1996. Status of the breeding populations of terns (Sternidae) along the eastern coast of Saudi Arabia following the 1991 Gulf War, pp. 404–420, in Krupp, F., Abuzinada, A.H. and Nader, I.A. (eds.). A marine wildlife sanctuary for the Arabian Gulf. Environmental research and conservation following the 1991 Gulf War oil spill. NCWCD, Riyadh and Senckenberg Research Institute, Frankfurt aM, Germany.
- Symens, P. and Alsuhaibany, A.H. 1996a. The ornithological importance of the Jubail marine wildlife sanctuary, pp. 374–389, in Krupp, F., Abuzinada, A.H. and Nader, I.A. (eds.). A marine wildlife sanctuary for the Arabian Gulf. Environmental research and conservation following the 1991 Gulf War oil spill. NCWCD, Riyadh and Senckenberg Research Institute, Frankfurt aM, Germany.
- Symens, P. and Al-Suhaibany, A.H. 1996b. Status of the breeding populations of terns (Sternidae) along the eastern coast of Saudi Arabia following the 1991 Gulf War, pp. 404-420, in Krupp, F., Abuzinada, A.H. and Nader, I.A. (eds.). A marine wildlife sanctuary for the Arabian Gulf. Environmental research and conservation following the 1991 Gulf War oil spill. NCWCD, Riyadh and Senckenberg Research Institute, Frankfurt aM, Germany.
- Symens, P. and Werner, M. 1996. Status the Socotra cormorant in the Arabian Gulf after the 1991 Gulf War oil spill, with and outline of a standardized census technique, pp. 390-403, in Krupp, F., Abuzinada, A.H. and Nader, I.A. (eds.). A marine wildlife sanctuary for the Arabian Gulf. Environmental research and conservation following the 1991 Gulf War oil spill. NCWCD, Riyadh and Senckenberg Research Institute, Frankfurt aM, Germany.
- Symens, P. and Al Salamah, M.I. 1993. The impact of the Gulf War oil spills on wetlands and waterfowl in the Arabian Gulf. *IWEB special publication* 25: 24–28.
- Tabugo, S.R.M., Pattuinan, J.O., Sespene, N.J.J. and Jamasali, A.J. 2013. Some economically important bivalves and gastropods found in the



Island of Hadji Panglima Tahil, in the province of Sulu, Philippines. International Research Journal of Biological Sciences 2(7): 30-36.

- Talbot, F. and Wilkinson, C., 2001. Coral reefs, mangroves and seagrasses: A sourcebook for managers, pp. 85–91. Science Communication, Australian Institute of Marine Science.
- Tarawneh, Q. 2013. Quantification of drought in the Kingdom of Saudi Arabia. International Journal of Water Resources and Arid Environments 2(3): 125-133.
- Tawfiq, N. and Olsen, D.A. 1993. Saudi Arabia's response to the 1991 Gulf oil spill. *Marine Pollution Bulletin* 27: 333-345.
- Tayab, M.R. and Quiton, P. 2003. Marine turtle conservation initiatives at Ras Laffan Industrial City, Qatar Arabian Gulf. *Marine Turtle Newsletter* 99: 14–15.
- Taylor, P.M. and Saloman, C.H. 1968. Some effects of dredging and coastal development in Boca Ciega Bay, Florida, United States, Fish and Wildlife Service. *Fishery Bulletin* 67(2): 213–241.
- Te, F.T. 1991. Effects of two petroleum products on Pocillopora damicornis planulae. *Pacific Science* 45(3): 290–298.
- Tehranifard, A. and Dastan, K. 2011. General morphological characteristics of the Sepia pharaonis (Cephalopoda) from Persian Gulf, Bushehr region. *International Conference on Biomedical Engineering and Technology* 11: 120-126.
- Teller, J.T., Glennie, K.W., Lancaster, N. and Singhvi, K. 2000. Calcareous dunes of the United Arab Emirates and Noah's flood: The post glacial reflooding of the Persian (Arabian Gulf). *Quat. Int.* 68-71: 297-308.
- Terrados, J., Duarte, C.M., Kamp-Nielsen, L., Agawin, N.S.R., Gacia, E., Lacap, D., Fortes, M.D., Borum, J., Lubanski, M. and Greve, T. 1999. Are seagrass growth and survival affected by reducing conditions in the sediment? *Aquatic Botany* 65: 175-197.
- Tharwat, A.A. 2005. Stock assessment of orange-spotted grouper Epinephelus coioides inhabiting the Arabian Gulf at Saudi Arabia. *Saudi J. Biol. Sci.* 12: 81–89.
- Tharwat, A.A. and Al-Gaber, A.L. 2006. Fishery traps (Gargours) in Saudi territorial waters of the Arabian Gulf. *JKAU: Marine Sci.* 17: 13–31.
- Thayer, G.W., Bjorndal, K.A., Ogden, J.C., Williams, S.L. and Zieman, J.C. 1984. Role of larger herbivores in seagrass communities. *Estuaries* 74: 351–376.
- Thayer, G.W., Engel, D.W. and Bjorndal, K.A. 1982. Evidence for shortcircuiting of the detritus cycle of seagrass beds by the green turtle, Chelonia mydas L. J. Exp. Mar. Biol. Ecol. 62: 173-183.
- Thom, R.M. 1990. Spatial and temporal patterns in plant standing stock and primary production in a temperate seagrass system. *Bot. Mar.* 33: 497-510.
- Thompson, P. and Ollason, J. 2001. Lagged effects of ocean climate change on fulmar population dynamics. *Nature* 413: 417–420.
- Thoppil, P.G. and Hogan, P.J. 2010. Persian Gulf response to a wintertime shamal wind event. *Deep Sea Research I* 57: 946-995.
- Thoppil, P.G. and Hogan, P.J. 2010. A modeling study of circulation and Eddies in the Persian Gulf. *Journal of Physical Oceanography* 40: 2122– 2134.
- Thorne, L.T. and Nickless, G. 1981. The relation between heavy metals and particles size fraction within the severn Estuary (U.K.) intertidial sediments. *Science of the Total Environment* 19: 207–213.
- Thrush, S.F. and Dayton, P.K. 2002. Disturbance to marine benthic habitats by trawling and dredging: Implications for marine biodiversity. *Annu. Rev. Ecol. Syst.* 33: 449–473.
- TMRU. 1982. Management requirements for natural habitats and biological resources on the Arabian Gulf coast of Saudi Arabia. IUCN Report to MEPA prepared by Coral Reef and Tropical Marine Research Unit. University of York.
- Tomasko, D.A., Corbett, C.A., Greening, H.S. and Raulerson, G.E. 2005. Spatial and temporal variation in seagrass coverage in southwest Florida: Assessing the relative effects of anthropogenic nutrient load reductions and rainfall in four contiguous estuaries. *Marine Pollution Bulletin* 50: 797–805.

- Townsend, D.W. and Cammen, L.M. 1988. Potential importance of the timing of spring phytoplankton blooms to benthic pelagic coupling and recruitment of demersal fishes. *Biological Oceanography* 5: 215–229.
- Trites, A.W. 2001. Marine mammal trophic levels and interactions, pp. 1628-1633, in Steele, J., Thorpe, S. and Turekian, K. (eds.). Encyclopedia of ocean sciences. Academic Press, London.
- Tutin, T.G. 1942. Zostera. Journal of Ecology 30: 217-266.
- Twilley, R., Kemp, W., Staver, K., Stevenson, J.C. and Boynton, W. 1985. Nutrient enrichment of estuarine submersed vascular plant communities. 1.Algal growth and effects on production of plants and associated communities. Marine ecology progress series. Oldendorf 23(2): 179-191.
- U.S. Hydrographic Office. 1978. Co-tidal chart of the Arabian Gulf. HO 5091. U.S. Hydrographic Office, Washington, D.C.
- Uddin, S. 2014. Environmental impacts of desalination activities in the Arabian Gulf. *International Journal of Environmental Science and Development* 5: 114.
- UNCTAD. 2012. Review of maritime transport. United Nations Conference on Trade and Development, New York and Geneva.
- UNEP. 1994. Assessment and monitoring of climatic change impacts on mangrove ecosystems. UNEP Regional Seas Reports and Studies No. 154, pp. 1-62.
- UNEP. 2002. Global Environment Outlook 3. United Nations. United Nations Conference on Trade and Development UNCTAD. (2012). Review of maritime transport. New York and Geneva: UNCTAD secretariat.
- UNEP. 2002. Dugong: Status report and action plans for countries and territories. UNEP/DEWA/RS.02-1, ISBN 92-807-2130-5.
- UNEP/CMS.2007. Memorandum of Understanding on the conservation and management of Dugongs (Dugong dugong) and their habitats throughout their range. Report of the Technical Workshop and Meeting to sign the Dugong MoU. Abu Dhabi, UAE.
- UNESCO. 1968. Zooplankton sampling. Monograph on oceanographic methodology, No. 2, UNESCO, Paris.
- Ungar, I.A. 1991. Ecophysiology of vascular halophytes. CRC Press, Boca Raton, FL, USA.
- Unsworth, R.K., Cullen, L.C., Pretty, J.N., Smith, D.J. and Bell, J.J. 2010. Economic and subsistence values of the standing stocks of seagrass fisheries: Potential benefits of no fishing marine protected area management. *Ocean & Coastal Management* 53: 218–224.
- Unsworth, R.K.F. and Cullen, L.C. 2010. Recognizing the necessity for Indo-Pacific seagrass conservation. *Conservation Letters* 3: 63–73.
- Unsworth, R.K.F., Collier, C.J., Henderson, G.M. and McKenzie, L.J. 2012. Tropical seagrass meadows modify seawater carbon chemistry: Implications for coral reefs impacted by ocean acidification. *Environmental Research Letters* 7(2): 024–026.
- Urban, E.K., Fry, C.H. and Keith, S. 1986. The birds of Africa, Vol. II. Academic Press, London.
- Uthicke, S., Schaffelke, B. and Byrne, M. 2009. A boom-bust phylum? Ecological and evolutionary consequences of density variations in echinoderms. *Ecol. Monogr.* 79: 3-24.
- Valentine, J.F., Kenneth, L., Heck, K.L. and Cinkovish, A.M. 2002. Impacts of seagrass food webs on marine ecosystems: A need for a broader perspective. *Bulletin of Marine Science* 7: 1361–1368.
- van Buskirk, J. and Crowder, L.B. 1994. Life-history variation in marine turtles. *Copeia* 1994(1): 66–81.
- van Dam, R.L., Eustice, B.P., Hyndman, D.W., Wood, W.W. and Simmons, C.T. 2014. Electrical imaging and fluid modeling of convective fingering in a shallow water-table aquifer. *Water Resour. Res.* 50:954– 968. DOI: 10.1002/2013WR013673.
- van Gils, A.G. 2010. Classes of chemicals used in desalination (short vs. long-life), usage levels and relative priority and impact. IDA Environmental Symposium, "Desalination and the Gulf: The



relationship between the environment and meeting the region's water needs." December 6-7, 2010, Manama, Bahrain.

- van Lavieren, H., Burt, J., Feary, D.A., Cavalcante, G., Marquis, E., Benedetti, L., Trick, C., Kjerfve, B. and Sale, P.F. 2011. Managing the growing impacts of development on fragile coastal and marine ecosystems: Lessons from the Gulf. A policy report. UNU-INWEH, Hamilton, ON, Canada.
- van Moorsel, G.W.N.M. 1994. The Klaver Bank (North Sea), geomorphology, macrobenthic ecology and the effect of gravel extraction. R apport Bureau Waardenburg and North Sea Directorate (DNS). Ministry of Transport, Public Works and Water Management, the Netherlands.
- van Name, W.G. 1945. The North and South American ascidians. Bulletin of the American Museum of Natural History 84: 1-476.
- van Oostrum, R. W. and Vroege, P. 1994. Turbidity and contaminant release during dredging of contaminated sediments. Proc. of the Second International Conference on Dredging and Dredge Material Placement, Dredging '94.
- Vandermeulen, J.H. and Singh, J.G. 1994. Arrow oil spill, 1970-90: Persistence of 20 year weathered bunker C fuel oil. Can. J. Fish. Aquat. Sci. 51:845-855.
- Vasquez, M.A., Allen, K.W. and Kattan, Y.M. 2000. Long-term effects of the 1991 Gulf War on the hydrocarbon levels in clams at selected areas of the Saudi Arabian Gulf coastline. *Mar. Poll. Bull.* 40: 440-448.
- Vaudo, J.J. and Heithaus, M.R. 2009. Spatiotemporal variability in a sand flat elasmobranch fauna in Shark Bay, Australia. *Marine Biology* 156: 2579-2590.
- Veit, R.R., McGowan, J.A., Ainley, D.G., Wahls, T.R. and Pyle, P. 1997. Apex marine predator declines ninety percent in association with changing climate. *Global Change Biol* 3: 23–28.
- Venkat, K., Anil, A.C. and Wagh, A.B. 1997. Macrofouling community development at tropical coastal environment (New Mangalore Port, West Coast of India). Proceedings of the U.S. Pacific Rim Workshop on Emerging Nonmetallic Materials for the Marine Environment, Honolulu, Hawaii, March 1997, pp. 40–52.
- Verdonschot, P.F.M. 2006. Beyond masses and blooms: The indicative value of oligochaetes. *Hydrobiologia* 564: 127-142.
- Vermaat, J.E., Hootsmans, M.J.M. and Nienhuis, P.H. 1987. Seasonal dynamics and leaf growth of Zostera noltii Hornem, a perennial intertidal seagrass. *Aquat. Bot.* 28: 287–299.
- Vermey, J.W. and Berand, D. 2001. Breakthrough of MED technology in very large-scale applications, Al-Taweelah case. Proceedings of the IDA Conference. Manama, Bahrain.
- Veron, J.E.N. 2000. Corals of the world, 3 vols. Australian Institute of Marine Science, Townsville, Australia, pp. 463, 429, 490.
- Vincent, C., Heinrich, H., Edwards, A., Nygaard, K. and Haythornthwaite, J. 2002. Guidance on typology, classification and reference conditions for transitional and coastal waters. Commission Européenne. CIS WG 2.4 (COAST), 119 p.
- Viskovich, P.G., Gordon, H.F. and Walker, S.J. 2013. Light at the end of the tunnel: A benthic community perspective. Proceedings of the International Desalination Association World Congress on Desalination and Water Reuse 2013/Tianjin, China, 17 p.
- Vita-Finzi, C. 1982. Recent coastal deformation near the Straits of Hormuz. Proc. Roy. Soc. London, A382: 441–457.
- Vogt, H. 1996. Investigations on coral reefs in the Jubail marine wildlife sanctuary using under water video recordings and digital image analysis, pp. 302-326, in Krupp, F, Abuzinada, A.H. and Nader, I.A. (eds.). A marine wildlife sanctuary for the Arabian Gulf: Environmental research and conservation following the 1991 Gulf War oil spill. European Commission, National Commission for Wildlife Conservation and Development, and Forschungsinstitut Senckenberg.
- Vogt, P. 1995. Coral reefs in Saudi Arabia: 3.5 years after the Gulf War oil spill. Coral Reefs 14: 271–273.

- Volsoe, H. 1939. The Sea snakes of the Iranian Gulf and the Gulf of Oman with a summary of the biology of Sea snakes, pp. 9-45, in Jessen, J. and Sparck, R. (eds.). Danish scientific investigations in Iran. Einar Munksgaard, Copenhagen.
- Von Trepke, L. 1968. Investigations of the tides in the Persian Gulf by means of a hydrodynamic-numerical model, Proc. of the Symp. on Mathematical-Hydrodynamical Investigations of Physical Processes in the Sea, No. 10, Inst. fur Meers. Univ. Hamburg, pp. 59-63.
- Voris, H.K. 1966. Fish eggs as the apparent sole food item for a genus of sea snake, Emydocedphalus Krefft. *Ecology* 47: 152-154.
- Voris, H.K. and Jayne, B.C. 1979. Growth, reproduction and population structure of a marine snake, Enhydrina schistosa Hydrophiidae. *Copeia* 1979: 307–318.
- Voris, H.K. and Voris, H.H. 1983. Feeding strategies in marine snakes: An analysis of evolutionary, morphological and ecological relationships. *American Zoologist* 23: 411–425.
- Voris, H.K., Voris, H.H. and Liat, L.B. 1978. The food and feeding behavior of a marine snake, Enhydrina schistosa Hydrophiidae. *Copeia* 1978: 134–146.
- Vousden, D.H. 1988. The Bahrain marine habitat survey: A study of the marine environment of Bahrain using remote sensing as a rapid assessment methodology. Proc. ROPME Workshop on Coastal Area Development, UNEP Reg. Seas Report Study, Vol. 90: 1–33.
- Wade, N.M. and Fletcher, R.S. 1995. Energy allocation and other factors influencing water costs in desalination and dual purpose Power/ Water plants. Proceedings of the IDA Congress on Desalination and Water Reuse, 1995/Abu Dhabi, UAE, November 18–24.
- WCC'93, 1994. Preparing to meet the coastal challenges of the 21st century. Report of the World Coast Conference, Noordwijk, the Netherlands, November 1-5, 1993. Ministry of Transport, Public Works and Water Management, The Hague, the Netherlands, 49 p. plus apps.
- Wagner, C.W. and van der Togt, C. 1973. Holocene sediment types and their distribution on the southern Persian Gulf, pp. 123–156, in Purser, B.H. (ed.). The Persian Gulf. New York: Springer-Verlag.
- Walker, D.G. and Pittaway, A.R. 1987. Insects of Eastern Arabia. Macmillan, London.
- Walker, D.I., Kendrick, G.A. and McComb, A.J. 2006. Decline and recovery of seagrass ecosystems the dynamics of change, in Larkum, A.W.D., Orth, R.J. and Duarte, C.M. (eds.). Seagrasses: Biology, ecology and conservation. Springer, Dordrecht, the Netherlands.
- Walker, N.D., Roberts, H.H., Rouse, L.R. and Huh, O.K. 1982. Thermal history of reef associated environments during a record cold air outbreak event. *Coral Reefs* 1: 83–87.
- Walker, P. and Wood, E. 2005. Life in the Sea: The open ocean. Infobase Publishing.
- Wallace, C.C. 1999. Staghorn corals of the world. A revision of the genus Acropora. CSIRO Publications, Collingwood, 421 p.
- Walther, G-R., Post, E., Convey, P., Menzel, A., Parmesank, C., Beebee, T.J.C., Fromentin, J-M., Hoegh-Guldberg, O. and Bairlein, F. 2002. Ecological responses to recent climate change. *Nature* 416: 389-395.
- Wang, Y.C. 1980. Early Chinese coinage. Sanford J. Durst Numismatic Publications, NewYork.
- Ward, T.M. 1996a. Sea snake by-catch of fish trawlers on the Northern Australian Continental Shelf. *Marine and Freshwater Research* 47: 625– 630.
- Ward, T.M. 1996b. Sea snake bycatch of prawn trawlers on the Northern Australian Continental Shelf. *Marine and Freshwater Research* 47: 631– 635.
- Ward, T.M. 2000. Factors affecting the catch rates and relative abundance of sea snakes in the by-catch of trawlers targeting tiger and endeavour prawns on the northern Australian continental shelf. *Marine and Freshwater Research* 51: 155–164.
- Wardrop, J.A., Butler, A.J. and Johnson, J.E. 1987. A field study of the



toxicity of two oils and a dispersant to the mangrove Avicennia marina. *Marine Biology* 96: 151-156.

- Warnken, J. 1996. Salt marshes and intertidal habitats of the Jubail marine wildlife sanctuary: Extent of oil impacted areas and estimated losses of aboveground plant biomass following the 1991 Gulf War oil spill, pp. 177-185, in Krupp, F., Abuzinada, A.H. and Nader, I.A. (eds.). A marine wildlife sanctuary for the Gulf. Environmental research and conservation following the 1991 Gulf War oil spill.NCWCD, Riyadh and Senckenberg Research Institute, Frankfurt aM, Germany.
- Warren, J.K. 2006. Evaporites: Sediments, resources and hydrocarbons. Springer, 1036 p.
- Warshay, B., Pan, J. and Sgouridis, S. 2011. Aviation industry's quest for a sustainable fuel: Considerations of scale and modal opportunity carbon benefit. *Biofuels* 2: 33–58.
- Wassenberg, T.J., Salini, J.P., Heatwole, H. and Kerr, J.D. 1994. Incidental capture of sea snakes (Hydrophiidae) by prawn trawlers in the Gulf of Carpentaria, Australia. *Australian Journal of Marine and Freshwater Research* 45: 429–43.
- Water Technology and Customer Insight. 2015. Ras Al-Khair desalination plant, Saudi Arabia. http://www.water-technology.net/-ras-alkhair-desalination-plant/.
- Water Technology Net. 2009. Shoaiba Desalination Plant, Saudi Arabia. http://www.water-technology.net/projects/shuaiba/.
- Waterman, T.H. and Chace, F.A. 1960. General crustacean biology, pp. 1–33, in Waterman, T.H. (ed.). The physiology of Crustacea: Metabolism and growth. Academic Press, New York.
- Watling, L. and Norse, E.A. 1998. Disturbance of the seabed by mobile fishing gear: A comparison to forest clearcutting. *Conservation Biology* 12: 1180–1197.
- Watt, I., Woodhouse, T. and Jones, D.A. 1993. Intertidal clean-up activities and natural regeneration on the Gulf coast of Saudi Arabia from 1991 to 1992 after the 1991 Gulf oil spill. *Marine Pollution Bulletin* 27: 325-331.
- Waycott, M., Duarte, C.M., Carruthers, T.J.B., Orth, R.J., Dennison, W.C., Olyarnik, S., Calladine, A., Fourqurean, J.W., Heck Jr., K.L., Hughes, A.R., et al. 2009. Accelerating loss of seagrasses across the globe threatens coastal ecosystems. Proceedings of the National Academy of Sciences of the USA 106: 12377-12381.
- Wehe, T. and Fiege, D. 2002. Annotated checklist of the polychaete species of the seas surrounding the Arabian Peninsula: Red Sea, Gulf of Aden, Arabian Sea, Gulf of Oman, Arabian Gulf. *Fauna of Arabia* 19: 7–238.
- Weigmann, R. 1970. Zur Okologie und Ernahrungsbiologie der Euphausiaceen (Crustacea) in Arabischen Meer. "METEOR" Forschungscrgebnisse. *Reihe* D.5: 11-52.
- Weimerskirch, H., Chastel, O., Barbraud, C. and Tostain, O. 2003. Frigatebirds ride high on thermals. *Nature* 421:333-334.
- Weisburg, S.B. and Lotrich, V.A. 1982. The importance of an infrequently flooded intertidal marsh surface as an energy source for the mummichog Fundulus heteroclitus: An experimental approach. *Marine Biology* 66: 307–310.
- Weishampel, J.F., Bagley, D.A., Ehrhart, L.M. and Weishampel, A.C. 2010. Nesting phenologies of two sympatric sea turtle species related to sea surface temperatures. *Endangered Species Research* 12: 41-47.
- Weldon, PJ. 1988. Feeding responses of Pacific snappers genus Lutjanus to the yellow-bellied sea snake Pelamis platurus. *Zoological Science* 5: 443-448.
- Wells, R.S. and Scott, M.D. 2002. Bottlenose dolphins Tursiops truncatus and T. aduncus, pp. 122-128, in Perrin, W.F., Wursig, B. and Thewissen, J.G.M. (eds.). Encyclopedia of Marine Mammals. San Diego, California, Academic Press.
- Wells, R.S., Scott, M.D. and Irvine, A.B. 1987. The social structure of freeranging bottlenose dolphins, pp. 247-305, in Genoways, H. (ed.). Current mammology, Vol 1. Plenum Press, New York.

- Western, A.R. 1989. The flora of the United Arab Emirates. An introduction. Al Ain, United Arab Emirates University.
- Whanpetch, N., Nakaoka, M., Mukai, H., Suzuki, T., Nojima, S., Kawai, T. and Aryuthaka, C. 2010. Temporal changes in benthic communities of seagrass beds impacted by a tsunami in the Andaman Sea, Thailand. *Estuarine, Coastal and Shelf Science* 87: 246–252.
- Whilekamp, R.H., Romand, R. and Scheel, J.J. 1986. Cyprinodontidae, in Daget, J., Gosse, J-P. and Thys van den Audenaerde, D.F.E. (eds.). Checklist of the freshwater fishes of Africa (CLOFFA), Vol. 2. ISNB, Brussels, MRAC; Tervuren; and ORSTOM, Paris, pp. 165-276.
- White, A.T. 1990. Coral reefs: Valuable resources of Southeast Asia. ICLARM Education Ser. 1. International Center for Living Aquatic Resources Management, Manila, the Philippines, 35 p.
- White, H.K., Hsing, P.Y., Cho, W., Shank, T.M., Cordes, E.E., Quattrini, A.M., Nelson, R.K., Camilli, R., Demopoulos, A.WJ., German, C.R., Brooks, J.M., Roberts, H.H., Shedd, W., Reddy, C.M. and Fisher, C.R. 2012. Impact of the deepwater horizon oil spill on a deepwater coral community in the Gulf of Mexico. PNAS 109: 20303-20308.
- White, W.T. and Potter, I.C. 2004. Habitat partitioning among four elasmobranch species in nearshore, shallow waters of a subtropical embayment in Western Australia. *Marine Biology* 145: 1023-1032.
- Whitehead, P.J.P. 1985. FAO species catalogue, Vol. 7. Clupeoid fishes of the world. An annotated and illustrated catalogue of herrings, sardines, pilchards, sprats, shads, anchovies and wolf-herrings. Part I Chirocentridae, Clupeidae and Pristigasteridae. FAO Fish. Synop. 7(125) Pt. I, Rome.
- Wibbels, T. 2003. Critical approaches to sex determination in sea turtles, pp. 103–134, in Lutz, P., Musick, J. and Wyneken, J. (eds.). The biology of sea turtles. Vol. II CRC Press, New York.
- Widdows, J. and Brinsley, M. 2002. Impact of biotic and abiotic processes on sediment dynamics and the consequences to the structure and functioning of the intertidal zone. *Journal of Sea Research* 48: 143–156.
- Wijsman, J.W.M. and Riegl, B. 2001. Fact finding mission and ecological survey. Al Taweelah Report National Coral Reef Institute. Nova Southeastern University, Florida, USA, pp. 1–21.
- Wilen, J.E., Cancino, J. and Uchida, H. 2012. The economics of territorial use rights fisheries, or TURFs. *Review of Environmental Economics and Policy* 6: 237–257.
- Wiley, T.R. and Simpfendorfer, C.A. 2007. The ecology of elasmobranchs occurring in the Everglades National Park, Florida: Implications for conservation and management. *Bulletin of Marine Science* 80: 171–189.
- Williams, E.H. and Bunkley-Williams, L. 1990. Coral reef bleaching alert. *Nature* 346: 225.
- Williams, J.B., Shobrak, M., Wilms, T.M., Arif, I. and Khan, H.A. 2012. Climate change and animals in Saudi Arabia. *Saudi Journal of Biological Sciences* 19: 121–130.
- Williams, M.J. (ed.). 1998. A Roadmap for the future for fisheries and conservation: Proceedings of the fisheries session, IUCN marine and coastal workshop October 17-18, 1996, Montreal, Canada. ICLARM Conf. Proc. 56. ICLARM, Manila, the Philippines, 58 p.
- Williams, R.O. 1979. Meteorologic and oceanographic data book for the Eastern province region of Saudi Arabia. Arabian American Oil Company, Dhahran, Saudi Arabia.
- Wilson, E., Miller, K., Allison, D. and Magliocca, M. 2010. Why healthy oceans need sea turtles: The importance of sea turtles to marine ecosystems. Oceana. (Oceana.org/sea turtles, accessed 2014).
- Wilson, S., Fatemi, S.M.R., Shokri, M.R. and Claereboudt, M. 2002. Status of coral reefs of the Persian/Arabian Gulf and Arabian Sea region, pp: 53-62, in Wilkinson, C. (ed.). Status of coral reefs of the world. Aust. Instit. of Marine Science, Townsville, Australia.
- Wilson, S.C. 2000. The Arabian Sea and Gulf of Oman, pp. 17-33, in Sheppard, C.R.C. (ed.). Seas at the Millenium. Pergamon Press, Amsterdam, the Netherlands.



Wiltshire, E.P. 1990. An illustrated, annotated catalogue of the Macro-Heterocera of Saudi Arabia. *Fauna Saudi Arabia* 11:91-250.

- Witzell, W.N. 1983. Synopsis of biological data on the hawksbill turtle, Eretmochelys imbricata Linnaeus, 1766, FOA Fisheries Synopsis 137: 78.
- Wolanski, E., Fabricius, K., Spagnol, S. and Brinkman, R. 2005. Fine sediment budget on an inner-shelf coral-fringed island, Great Barrier Reef of Australia. *Estuarine, Coastal and Shelf Science* 65: 153–158.
- Wolfson, A., VanBlaricom, G.R., Davis, N. and Lewbel, G.S. 1979. The marine life of an offshore oil platform. *Marine Ecology Progress Series* 1:81-89.
- Womersley, H.B.S. 1987. The marine benthic flora southem Australia. Part JI. Adelaide. South Australian Government Printing Division, 484 p.
- Wood, E.J.F. and Johannes, R.E. (eds.). 1975. Tropical marine pollution. Elsevier Oceanography Series, Elsevier Scientific Publishing Company, Amsterdam-Oxford-New York, Vol. 12.
- Wood, W.W. and Sanford, W.E. 2002. Hydrogeology and solute chemistry of the coastal sabkha aquifer in the Emirate of Abu Dhabi, p. 354, in Barth, H-J. and Boer, B. (eds.). Sabkha ecosystem, Vol. 1 — The Sabkhas of the Arabian Peninsula and adjacent countries. Kluwer Academic Publishers, Dordrecht.
- Wood, W.W., Sanford, W.E. and Al Habschi, A.R. 2002. The source of solutes in the coastal sabkha of Abu Dhabi. Bulletin of the Geological Society of America 114(3): 259–268.
- Wood, W.W., Sanford, W.E. and Frape, S. 2005. Chemical openness and potential for misinterpretation of the solute environment of coastal sabkhat. *Chemical Geology* 215(1-4): 361-372.
- Wooster, W.S., Schaffer, M.B. and Robinson, M.K. 1967. Atlas of the Arabian Sea for fishery oceanography. Institute of Marine resources, University of California.
- World Health Organization. 1991. Hydrazine health and safety guide. International program on chemical safety, health and safety guide No. 56.
- Wright, D.G. (Coordinator). 1977. Artificial islands in the Beaufort Sea. A review of potential impacts. Department of Fishery and Environment. Winnipeg, Manitoba. September 1977.
- Wright, J.L. 1974. A hydrographic and acoustic survey of the Persian Gulf, Part I.M.S. Thesis, Naval Postgraduate School, 87 p.
- Wright, T.D. 1978. Aquatic dredged material disposal impacts. United States Army Engineers Waterways Experiment Station, Vicksburg, MS, USA, Tech. Report DS-78-1, 57 p.
- Wyneken, J., Musick, J.A. and Lohmann, K.J. 2013. The biology of sea turtles, Vol. III.
- Yamazi, I. 1974. Analysis of the data on temperature, salinity and chemical properties of the surface water, and zooplankton communities in the RSA in December 1968. *Transactions of the Tokyo University of Fisheries* 1: 26-51.
- Yasseen, B.T. and Abu-Al-Basal, M.A. 2008. Ecophysiology of Limonium axillare and Avicennia marina from the coastline of Arabian Gulf-Qatar. J. Coastal Conservation 12: 35-42.
- Yechieli, Y. and Wood, W.W. 2002. Hydrogeologic processes in saline systems: Playas, sabkhas, and saline lakes. *Earth Science Reviews* 58: 343–365.
- Youssef, A.M. and Al-Fredan, M.A. 2008. Community composition of

major vegetations in the coastal area of Al-Uqair, Saudi Arabia in response to ecological variations. *J. Biol. Sci.* 8:713-721.

- Youssef, T. and Ghanem, A. 2002. Salt secretion and stomatal behavior in Avicennia marina seedlings fumigated with the volatile fraction of Arabian Light crude oil. *Environmental Pollution* 116: 215–223.
- Zacttruba, J. 2009.W ater Desalination using multistage flash distillation (MSF). https://www.brighthubengineering.com/power-plants/ 29623-how-desalination-by-multi-stage-flash-distillation-works.
- Zahran, M. 1977. Africa A: Wet formations of the African Red Sea coast, pp. 215–231, in Chapman, V.J. (ed.). Ecosystems of the world I: Wet coastal ecosystems. Elsevier, Amsterdam, Oxford, New York.
- Zainal, K. 2009. The cumulative impacts of reclamation and dredging activities. Report for ROPME, Kuwait.
- Zainal, K., Al-Madany, I., Al-Sayed, H., Khamis, A., Al Shuhaby, S., Al Hisaby, A., Elhoussiny, W. and Khalaf, E. 2012. The cumulative impacts of reclamation and dredging on the marine ecology and land-use in the Kingdom of Bahrain. *Marine Pollution Bulletin* 64: 1452–1458.
- Zajonz, U., Beech, M. and Gill, A.C. 2002. Fishes of sabkha-related habitats. Sabkha ecosystems, Vol. I: *The Arabian Peninsula and Adjacent Countries* 36: 283-298.
- Zarba, M.A., Mohammed, O.S., Anderlini, V.C., Literathy, P. and Shunbo, F. 1985. Petroleum residues in surface sediments of Kuwait. *Marine Pollution Bulletin* 16(5): 209–211.
- Zarins, J.A., Al-Mughanam, A.S. and Kamal, M. 1984. Excavations at Dhahran South — The Tumuli field (208-91). 1403 A.H. 1983. A preliminary report. *Atlal* 8: 25-54.
- Zayani, A.K. and Loughland, R.A. 2009. Intertidal habitats, pp. 85-113, in Loughland, R.A. and Zainal, A.J. (eds.). Marine Atlas of Bahrain. GEOMATEC, Kingdom of Bahrain.
- Zhang, Z.Q. 2011. Animal biodiversity: An introduction to higher level classification and taxonomic richness. *Zootaxa* 3148: 7-12.
- Zieman, J-C. and Wood, E.J.F. 1975. Effect of thermal pollution on the tropical-type estuaries, with emphasis on Biscayne Bay, Florida, in pp. 75–98, Wood, E.I.F. and Johannes, R.E. (eds.). Tropical marine pollution, Elsevier.
- Zimmerman, K.D. and Heatwole, H. 1992. Ventilation rates in three prey fish species treated with venom of the olive sea snake, Aipysurus laevis. *Comparative Biochemistry and Physiology* 102C: 421–425.
- Zimmerman, K.D., Gates, G.R. and Heatwole, H. 1990. Effects of venom of the olive sea snake, Aipysurus laevis, on the behaviour and ventilation of three species of fish. *Toxicon* 28: 1468–1478.
- Zimmerman, S.E. and Heatwole, H. 1987. Olive sea snake venom, pp. 204–213, in Covacevich, J., Davie, P. and Pearn, J. (eds.). Toxic plants and animals, a guide for Australia. Queensland Museum, Brisbane.
- Zimmerman, S.E., Heatwole, H., Andreopoulos, P.C. and Yong, L.C. 1992. Proliferative glomerulonephritis in mice induced by sea snake Aipysurus laevis venom. *Experimental and Toxicologic Pathology* 44: 294–300.
- Zuykov, M., Pelletier, E. and Harper, D.A.T. 2013. Bivalve mollusks in metal pollution studies: From bioaccumulation to biomonitoring. *Chemosphere* 93(2): 201–208.
- Zwarts, L., Felemban, H.M. and Price, A.R.G. 1991. Wader counts along the Saudi Arabian Gulf coast suggest that the Gulf harbors millions of waders. *Wader Study Group Bull*. 63: 25–32.



APPENDIX I

Environmental Studies

of the Sustaining Research Project Conducted by Research Institute of King Fahd University of Petroleum and Minerals (KFUPM/RI) and Funded by Saudi Arabian Oil Company (Saudi Aramco).

Project	Project Title	Project Start	Project End
GST E-4009	Meteorological and Oceanographic Data Report	01-Sep-77	01-Mar-79
CEW0000	Preliminary Benthic Biology Survey	01-Jan-80	01-Jan-12
24004	Simulation of an Oil Spill in the Arabian Gulf	01-Jul-80	31-Dec-80
TC-4030	Pollutant Pathways Characterization in Shallow Bay Systems	01-Jul-81	01-Jul-83
24010	Ambient Air Suspended Particulate Sampling and Characterization	01-Oct-81	30-Nov-82
TSI 57-111	An Analysis of the Impact of the Ghazlan Generating Station on Benthic Marine Communities	01-Dec-81	01-Jan-82
RP878-1	Methodology for Evaluation of Multiple Cooling System Effects	01-Jan-82	01-Jan-83
24011	Trace Metals in Marine Sediments and Water Columns	20-Feb-82	30-Nov-82
AER-5229	A Survey of Infaunal Communities of the Western Arabian Gulf	01-Jun-82	01-Jun-83
TC-3598	Marjan Offshore Gas/Oil/Pipeline Current Data Analysis and Numerical Simulation	01-Oct-82	01-Oct-83
24028	Estimating Oil Spill Size by Visual Observation	13-Nov-82	15-May-83
24038	Ballast Discharge Evaluation at Yanbu' Natural Gas Liquids Facility	01-Nov-83	13-Jul-85
24058	Mixing Heights for Three Cities in the Eastern Province	01-Jan-84	30-Jun-85
24059	Marine Environmental Investigation in the Arabian Gulf with Emphasis on the Northern Area of Saudi Arabia	01-Feb-84	30-Sep-86
24065	Solid Waste Planning Guide	01-Mar-84	31-Dec-84
24079	Saudi Aramco Sustaining Research Project Marine Environmental Studies I	01-Oct-84	30-Oct-90
GST E-4032	Sampling and Monitoring Report	10-Nov-84	11-Nov-84
24108	Marine Environmental Effect of the Abu Ali-Berri Causeway Extension	01-Aug-87	28-Feb-88
24114	Groundwater Resources Evaluation in the Eastern Province of Saudi Arabia	31-Dec-87	31-Mar-88
24120	Wave Climate Study in the Arabian Gulf	15-Aug-89	15-Aug-91
24129	Marine Environmental Study at the Safaniyah GOSP-4 Offshore Facility	11-Dec-89	30-Sep-90



Project	Project Title	Project Start	Project End
24131	Sustaining Research Project Marine Environmental Studies	18-Aug-90	30-Sep-94
24137	Gulf Atmospheric Pollution 1991	01-Feb-91	30-Sep-92
24138	Arabian Gulf Oil Spill Research Program 1991 (also called Gulf Atmospheric Pollution 1991)	01-Feb-91	30-Sep-92
24142	Ras Tanura Refinery/Terminal Upgrade: Environmental Impact Assessment	15-Aug-92	15-Apr-93
21132	Solubility of Calcium Carbonate in Synthetic and Natural Oil Field Brines	01-Apr-94	31-Mar-96
24150	Contaminant Transport Model for the Ras Tanura Groundwater Investigation	22-Aug-94	15-Dec-95
24154	Sustaining Research Project Marine Environmental Studies Phase III	01-Jul-95	31-Mar-01
24162	Investigation of Ambient Concentrations of Automotive Emissions in Three Major Cities	01-May-97	30-Apr-98
24164	Development of Red Sea Biotope Maps Using Remote Sensing Imagery	01-Jul-97	30-Jun-99
CEW2217	Marine Biological and Oceanographic Database Development	15-Nov-00	15-Nov-02
CEW2236	Environmental Impact Assessment for Abu Safah Offshore AM Producing Facilities	01-Jun-01	31-Jul-01
CEW2233	Saudi Aramco/KFUPM-RI Sustaining Research Project Marine Environmental Studies Phase IV	01-Oct-01	30-Sep-06
CEW2242	Conceptual Estimate of Environmental Impacts of Existing and New Arabia- Bahrain Pipeline Routings	28-Oct-01	24-Apr-02
CEW2259	Duba Marine Terminal Permanent Berth (BI-8232) Environmental Impact Assessment for the Construction and Removal of Temporary Roads	15-Jan-03	31-Oct-06
CEW2269	Offshore MP Facilities Berri-119 Pipeline (BI-8294) Environmental Impact Assessment Study	01-Apr-03	31-Oct-03
CEW2278	Offshore MP Facilities 15 kV Cable (BI-8294) Environmental Impact Assessment	15-Sep-03	31-Dec-03
CEW2285	Environmental Impact Assessment North Safaniyah Artificial Lift (BI-10-0047)	12-Jul-04	09-Feb-05
CEW2287	Offshore MP Facilities Qatif QV Cable (BI-8294) Environmental Impact Assessment	26-Jul-04	29-Sep-04
CEW2310	Environmental Impact Assessment of the New Khursaniyah 30" Dia. Pipeline (BI-10-08022)	04-Jun-05	30-Nov-05
CEW2311	Environmental Impact Assessment Upgrade Northern Area Oil Operations Offshore Platforms Wastewater (BI-01-00197).	13-Jun-05	31-Oct-05
CEW2303	Environmental Impact Assessment for the Berri Causeway and Associated Drill Site Landfilling	24-Dec-05	12-Apr-06
CEW2325	Operational Marine Modeling System (OMMS)	01-Jan-06	31-Dec-08
CEW2328	Environmental Impact Assessment for Manifa Field Development (NAFD/L-001-06): Causeway Construction	11-Mar-06	30-Sep-06
CEW2329	Environmental Impact Assessment for Abu Ali Flanks Scraped Water Handling (BI-10-00220)	01-Apr-06	31-Jul-06
CEW2338	Environmental Impact Assessment for Manifa Field Development Program: Platforms, Pipelines and Submarine Cables (BI-01-00452 and BI-01-00453)	11-Nov-06	30-Jun-07
CEW2336	Marine Environmental Monitoring of the New Khursaniyah 30" Dia. Pipeline (BI-10-08022) Project	01-Jan-07	31-Dec-09
CEW2345	Environmental Impact Assessment for the King Abdullah University of Science & Technology Development Project	02-Jun-07	30-Jul-08
CEW2342	Marine Environmental Monitoring of the Manifa Causeway	12-Jun-07	30-Jun-10
CEW2343	Assessment of Ras Tanura Marine Environment and Bioaccumulation Monitoring along the Saudi Coastal Waters of the Arabian Gulf	21-Jul-07	30-Dec-10
CEW2350	Environmental Impact Assessment for Tanajib Channel and Basin Dredging	31-Jul-07	31-Oct-07



Project	Project Title	Project Start	Project End
CEW2344	Saudi Aramco/KFUPM-RI Sustaining Research Project, Marine Environmental Studies Phase V	15-Aug-07	16-Aug-12
CEW2353	Biodiversity of the Offshore Saudi Islands of the Arabian Gulf	21-Oct-07	31-Jul-11
CEW2354	The Western Arabian Gulf Ecosystem: A Reference for Researchers, Planners and Environmental Managers	21-Oct-07	31-Jul-11
CEW2355	Marine Atlas of the Western Arabian Gulf Phase I: Coastal and Marine Surveys and Photo Documentation	21-Oct-07	31-Jul-11
CEW2352	Environmental Impact Assessment for a Seawater Reverse Osmosis Water Treatment Plant at King Abdullah University of Science and Technology	03-Nov-07	31-Mar-08
CEW2343- 01	Assessment of Ras Tanura Marine Environment and Bioaccumulation Monitoring along the Saudi Coastal Waters of the Arabian Gulf Additional Scope	01-Jan-08	30-Nov-08
CEW2357	Environmental Impact Assessment for Karan Platforms, Power (BI-10-00579) and Pipelines (BI-10-00580) Construction	01-Jan-08	31-Aug-08
CEW2359	Environmental Impact Assessment for Drill Cutting Disposal at Manifa	01-Jun-08	31-Dec-08
CEW2360	Environmental Impact Study for Channel Dredging at Safaniyah	07-Jun-08	31-Dec-08
CEW2370	Environmental Impact Assessment for Land Filling and Reclamation at Ras Tanura Refinery	15-Nov-08	31-Dec-09
CEW2373	Environmental Impact Assessment for the Upgrade of Crude Gathering and Power Supply Facilities Phase I: Safaniyah Field	27-Jun-09	31-Mar-10
CEW2380	Conduct LC-50 Drilling Fluid Sampling and Toxicity Testing	11-Nov-09	31-Dec-11
CEW2379	Environmental Impact Assessment for Installing Instrument Scraping Facilities at Zuluf and Marjan Oil Fields (BI-10-00187)	20-Feb-10	20-Apr-10
CEW2381	Environmental Impact Assessment for Upgrade of the Fire Protection System, Ju'aymah Offshore Platform (BI-10-00185)	24-Apr-10	31-Aug-10
CEW2382	Environmental Impact Assessment for Arabiyah-Hasbah Platforms, Power (BI-10-00916) and Subsea Pipelines (BI010-00917)	19-Jun-10	19-Dec-10
CEW2374	Fisheries Program: Population Dynamics and Stock Assessment of the Major Fisheries Resources in Saudi Arabian Waters	01-Jan-11	30-Nov-13
CEW2375	Fisheries Program Assessment and Management of Essential Fish Habitats in Saudi Arabian Waters	01-Jan-11	30-Nov-13
CEW2376	Fisheries Program Environmental Impacts of Fishing Methods in Saudi Arabia: Toward Mitigation and Management	01-Jan-11	30-Nov-13
CEW2377	Fisheries Program Development of a Strategic Framework for Fisheries Management in Saudi Arabia	01-Jan-11	30-Nov-13
CEW2385	GMARS Development of GIS Compatible Marine Database and Analysis System (GMARS)	01-Feb-11	31-Jul-12
CEW2389	Red Sea Environmental Impact Assessment for Drilling Exploration in the Shallow Waters of the Northern Red Sea	11-Jun-11	03-Jun-12
CEW2390	Tarut Bay Environmental Assessment Report for Tarut Bay Pipelines & Structural Support System	02-Jul-11	31-Dec-11
CEW2392	Safaniyah Pier Environmental Assessment for the Safaniyah Pier Trestle Replacement	23-Jul-11	31-Mar-12
CEW2399	Environmental Impact Assessment for Dredging (Category III) for Upgrade of Electrical Power Supply to Abu Ali Plants	15-Feb-12	15-Aug-12



APPENDIX II Checklist of marine invertebrates

Checklist of marine invertebrates occurring in the area of the Arabian Gulf. Bold Arabic numbers (1 to 34) indicate the references of record of the species. Note that the list represented in this appendix has been modified from those published in the references used. Some non-identified species or only identified to the order/family level were excluded from the present list. Taxa identified to only genus level (noted as Genus sp.) were kept but they may refer to one or many species (belonging to the same genus) recorded in one or various references; more details about this can be obtained from the original references of record. The species belonging to each class are listed in alphabetic order. 1 Price (1991), 2 KFUPM/RI (1987), 3 Al-Yamani et al. (2012), 4 Hasam (1994), 5 Al-Naser et al. (2010), 6 Nithianandan (2012), 7

PHYLUM PORIFERA

Class Demospongiae Adocia sp. 2 Aplysina sp. 2 Axinella sp. 2 Biemna sp. 2 Cacospongia sp. 2 Gelliodes cf. incrustans 34 Callyspongia cf. siphonella 34 Callyspongia sp. 2, 34 Choristida sp. 2 Cinachyra sp. 2 *Ciocalypta* sp. 2 Cliona schmidti 2 Cliona sp. 2 Cliona vastifica 2 Coelosphaera sp. 2 *Dysidea* sp. 2 Europon sp. 2 Fasciospongia sp. 2 Gelliodes cf. incrustans 34 Gelliodes sp. 2 *Halichondria* sp. 2 Haliclona sp. 2 Haliclona sp. 2 *Mycale* sp. **2** Niphates sp. 34 Spongia sp. 2 *Tedania* sp. **2** Tethya aurantium 2 *Tethya* sp. **2** *Tetilla* sp. 2

PHYLUM CNIDARIA Class Anthozoa Acanthastrea echinata 12

1caninasirea ecninala 12

Acropora clathrata 12 Acropora downing 12 Acropora horrida 12 Acropora pharaonis 12 Acropora valenciennesi 12 Actiniaria sp. 2 Anemonactis sp. 2 Anomastrea irregularis 12 Blastomussa merleti 12 Coscinaraea monile 12 Culicia rubeola 12 *Cyphastrea micropthalma* **12** *Cyphastrea serialia* **12** Echinophyllia aspera 12 Favia favus 12 Favia pallida 12 Favia speciosa 12 Favites chinensis 12 Favites pentagona 12 Heterocyathus aequicostatus 12 Hydnophora exesa 12 Leptostrea inaequalis 12 Leptostrea purpurea 12 Leptostrea transversa 12 Madracis kirbyi 12 Montipora circumvallata 12 Montipora spumosa 12 Paracyathus sp.12 Pavona cactus 12 Pavona diffluens 12 Pavona explanulata 12 Pavona varians 12 Platygyra daedalea 12 Platygyra sinensis 12 Plesiastrea versipora 12 Pocillopora damicornis **12**

Porites harrisoni 12 Porites lutea 12 Porites murrayensis 12 Porites nodifera **12** Psammocora contigua 12 Psammocora haimeana 12 Psammoseris sp. 12 Pseudosiderastrea tayamai 12 Siderastrea savignyana 12 Stylophora pistillata 12 Tubastraea aurea 12 Turbinaria mesenterina 12 Turbinaria peltata 12 Class Hydrozoa Aequorea pensilis 13 Aglaura hemistoma 13 Amphinema rugosum 13 Campanularia crenata 2 *Clytia* cf. *gravieri* **2** Clytia discoida 13 Clytia gravieri 2 *Clytia latitheca* **2** Corynactis sp. 2 Cunina octonaria 13 Cytaeis nassa 2 Diphyes chamissonis 13 Dynamena cornicina 2 *Dynamena crisioides* **2** Dynamena quadridentata 2 Eirene viridula 13 *Eudendrium capillare* **2** *Eudendrium* sp. **2** Eutima gegenbauri 13 Gonionemus murbachi ${f 2}$ Halocordyle disticha 2

Porites compressa 12

Hydractinia cf. diogenes 2 Liriope tetraphyla 13 Obelia bispinosa **2** Obelia cf. dichotoma 2 Obelia sp. 13 Octophialucium funerarium 13 Plumularia cf. setacea 2 *Plumularia* sp. 2 Podocoryne sp. 13 Rhizorhagium robustum 2 Sanderia malayensis 13 Sertularia distans 2 Sertularia longa **2** Solmundella bitentaculata 13 Staurocladia vallentini 2 Thyroscyphus fruticosus 2

Smythe (1972), 8 Al-Khayat and Al-Ansi (2008), 9 Tehranifard and Dastan (2011), 10 Al-Khayat (2008), 11 Roper et al. (1984), 12

Sheppard and Borowitzka (2012), 13 Al-Yamani et al. (2011), 14

Carpenter et al. (1997), 15 KFUPM/RI (2003), 16 Apel and Türkay

(1999), **17** Hogart and Tigar (2002), **18** Al-Sayed and Zainal (2005), **19** Al-Khayat and Al-Maslamani (2001), **20** KFUPM/RI (1990),

21 Grabe et al. (2004), 22 Murano (1998), 23 Razzaq (1991), 24

Abdulqader (1999), 25 Price and Jones (1975), 26 Enomoto (1971), 27

Hosny (2007), 28 Badawi (1975), 29 Chen et al. (2013), 30 Monniot

and Monniot (1997), 31 KFUPM/RI (2006a), 32 KFUPM/RI

(2013), 33 KFUPM/RI (2006b), 34 Njinkoué et al. (2006).

PHYLUM ANNELIDA

Class Polychaeta Aglaophamus sp. 2 Amaeana sp. 2 Ampharete acutifrons 31 Ampharete sp. 15 Amphicteis gunneri 15 Amphicteis sp. 2 Amphiglena mediterranea 15 Amphiglina sp. 2 Amphinome sp. 15 Amphisamytha sp. 2 Amphitrite pauciseta 31 Amphitrite sp. 15 Anaitides sp. 2 Ancistargis sp. 2 Ancistrosyllis constricta 15 Ancistrosyllis parva 15 Ancistrosyllis sp. 15

Aonides oxycephala 15 Aonides sp. 2 Aphrodita sp. 2 Arabella iricolor iricolor 15 Arabella sp. 2 Aricidea curviseta **31** Aricidea fauveli 15 Aricidea jeffreysi 31 Aricidea longobranchiata 15 Aricidea sp. 15 Aricidea suecica simplex **31** Armandia intermedia 15 Armandia sp. 2 Asclerocheilus capensis 31 Asclerocheilus sp. 2 Autolytus prolifer 2 Autolytus sp. 15 Axiothella sp. 2 Bhawania goodie 31 Brada sp. 2 Brada villosea capensis 32 Branchiomma sp. 2 Brania sp. 2 Cabira sp. 2 *Capitella* sp. **2** Capitomastus sp. 2 *Caulleriella* sp. 2 *Ceratocephale* sp. 2 Ceratonereis erythraeensis 2 Ceratonereis mirabilis 2 *Ceratonereis* sp. 2 Chaetoparia sp. 2 Chaetopterus sp. 15 Chaetopterus variepedatus 31 *Chaetozone* sp. 2 Chane sp. 2



Chloeia sp. 15 Chone collaris **31** Chone filicaudata 31 Chone sp. 2 Chrysopetalum sp. 2 Cirratulus chrysoderma 15 Cirratulus cirratus 15 Cirratulus filiformis 15 Cirratulus sp. 15 Cirriformia filigera 31 Cirriformia sp. 2 Cirrophorus branchiatus 31 Cirrophorus sp. 2 Clymenella sp. 2 Cossura coasta 15 Dasybranchus caducus 15 Dasybranchus sp. 2 Decamastus sp. 2 Diopatra sp. $\overline{2}$ Dioplosyllis sp. 2 Dispio sp. 31 Dorvillea angolana 15 Dorvillea rubrovittata **31** Dorvillea rudolphi 15 Drilonereis monroi 31 Drilonereis sp. 2 Drilonerels filum 2 Ehlersia cornuta 2Ehlersia sp. 2 Epidiopatra sp. 31 Éteone foliosa 31 Eteone sp. 2 Euchone rosea 15 *Euchone* sp. **2** Euclymene lombricoides 31 Euclymene luderitziana 15 Euclymene oerstedi 31 Euclymene sp. 2 Eulalia sp. 2 Euleanira sp. 15 Eumida sp. 2 Eunice antennata 15 Eunice australis 15 Eunice indica **2** Eunice sp. 15 Eunice vittatta **31** Eunoe sp. 2 Euphrosine capensis 15 Euphrosine foliosa 15 Euphrosine myrtosa 15 Eurythoe parvencarunculata 15 Eurythoe sp. 15 Exogone clavator 15 Exogone cornuta 2 Exogone gemmifera 15 Exogone normalis 15 Exogone sp. 15 Exogone verugera 2 Filograna implexa 31 Flabelligera affinis 31 Genetyllis sp. 2 Glycera longipinnis 31 Glycera rouxi 2 *Glycera* sp. 2 Glycera spongicola **32** Glycera tesselata **31** *Glycinde* sp. 2 Glyphanostomum abyssale 31 Goniada congoensis **32** Goniada emerita **31** Goniada maculata 15

Goniada sp. 2

Goniadella gracilis 31 Grubeulepis sp. 2 Gyptis capensis 15 Haplosyllis spongicola 2 *Harmothoe* sp. 2 Hesionides sp. 2 Heteroclymene cf. Quadrilobata Heteromastus filiformis 15 Heteromastus sp. 2 Hipponoa gaudichaudi agulhana 31 Hipponoa sp. 31 Horstileanira sp. 2 Hyalinocecia tubicola **31** *Hyboscolex longiseta* **15** Hydroides heteroceros 31 Hydroides homaceros 2 Hydroides monoceros 15 *Hydroides norvegica* **2** Hydroides sp. 2 Hydroides uncinata 2 Hypsicomus phaetonia 15 Isolda pulchella **31** Isolda sp. 2 Jasmineira elegans 31 Jasminiera sp. 2 Laeonereis ankyloseta **31** Lanice conchilega 15 Laonice cirrata 31 Laonome sp. 2 Leiochrus sp. 2 Leocrates claparedeii 15 *Leodora* sp. **2** Leonnates jonaseaumei 2 Leonnates persica 2 Lepidonotus sp. 2 Linopherus sp. 15 Loimia medusa 2 Lumbrineriopsis sp. 2, 15 Lumbrineris aberrans 15 Lumbrineris albidentata 15 Lumbrineris brevicirra 31 Lumbrineris heteropoda 2 *Lumbrineris inflata* **15** Lumbrineris latrielli 15 Lumbrineris megalhaensis 15 Lumbrineris meteorana 31 Lumbrineris simplex 15 Lygdamis murata gilchrisi 15 Lygdamis sp. 15 Lysidice collaris 15 Lysidice longiceps 15 *Lysidice* sp. 2 *Lysilla* sp. 2 Magelona cincta 15 Magelona papillicornis **31** Malacoceros indicus 15 Manayunkia sp. 2 Marphysa bifurcata 15 Marphysa sp. 2 Marphysia mossambica 31 Mastobranchus sp. 2 Mediomastus capensis 31 Mediomastus sp. 2 Megalomma quadriculatum 15 Megalomma sp. 2 Melinna cristata **32** Melinna monoceroides 15 Melinna sp. 2 Melinopsides capensis 31 Mesochaetopterus minutus 15

Mesochaetopterus sp. 15 Mesospio sp. 2 *Micromaldane* sp. 2 *Micronephtys spaerocirrata* **2** Mysta sp. 2 Mystides angolensis 31 Myxicola sp. 2 Nainereis laevigata 2 Neanthes sp. 2 Neanthes unifasciata 2 Nematonereis unicornis 15 Nephtyis lyrochaeta 15 Nephtyis sphaerocirrata 15 Nephtys dibranchis 15 Nephtys hombergi 15 Nephtys polybranchia 15 Nephtys tulearensis 2 Nereimyra sp. 2 Nereis coutierei 2 Nereis persica **2** Nereis sp. 15 Nereis trifasciata 2 Nicolea macrobranchia 15 Ninoe sp. 2 Nothria sp. 2 Notomastus aberrans 31 Notomastus fauveli 31 Notomastus latericeus 31 Notomastus sp. 2 Odontosyllis polycera 2 Onuphis eremita 15 Onuphis geophiliformis 15 Onuphis holobranchiata 15 Onuphis sp. 15 *Ophelia* sp. 2 Ophelina acuminata 15 *Ophelina* sp. **2 Ophiodromus** angustifrons 15 Ophiodromus berristordei 15 **Ophiodromus** sp. 15 Orbinia angrapequensis 31 Orbinia sp. 2 Oriopsis bansei 31 Oriopsis neglecta 31 Oriopsis sp. 15 Owenia fusiformis 31 Owenia sp. 2 Paleanatus chrysolepis **31** Paleanatus debilis 31 Panthalis sp. 2 Paraamphinome indica 15 Paralacydonia paradoxa 15 Paralepidonotus ampulliferus 2 Paranaites sp. 2 Paraonides lyra lyra 31 Paraonides sp. 15 Paraonis gracilis graicilis 15 Paraonis gracilis oculata 15 Paraschlerocheilus capensis 15 Pectinaria antipoda 2 Pectinaria capensis 31 Pectinaria crassa 15 Pectinaria koneri koneri 31 Pectinaria neopolitana 31 Pectinaria papillosa 15 Pectinaria sp. 15 Perenereis cultrifera 15 Peresiella acuminatobranchiata 2 Peresiella sp. 2 Petaloproctus terricola 2 Pherusa monroi 15 Pherusa sp. 15

Phyllochaetopterus elioti 31 Phyllocomus hiltoni 31 Phyllodoce capensis 15 Phyllodoce castanea **31** Phyllodoce longipes **31** Phyllodoce malmgreni 15 Phyllodoce sp. 15 Phyllodoce tubicola 31 Phylo capensis 15 Phylo sp. 15 Pilargis sp. 2 Pionosyllis sp. 2 Piromis arenosus 15 Piromis sp. 2 Pista brevibranchia 15 Pista cristata 31 Pista dibranchis 15 Pista macrolobata 15 Pista medusaera **2** Pista sp. 15 Pista typha 2 Platynereis dumerilii 2 Platynereis isolita **33** Platynereis pulchella 2 Platynereis sp. 15 Podarke sp. $\hat{2}$ Podarkeopsis sp. 2 Poecilochaetus serpens 15 Poecilochaetus sp. 2 Polycirrus aurantiacus 31 Polycirrus cf. haematodes 15 Polycirrus plumosus 31 Polycirrus sp. 2 Polydora capensis 15 Polydora ciliata 15 Polydora kempi 31 Polydora sp. 2 Polyodontes sp. 2 Polyophthaimus sp. 2 Polyphysia crassa 15 Pomatoleios kraussii 15 Potamila linguicollaris 31 Potamila reniformis 31 Potamilla sp. 15 Potamilla tanelli 15 Praxillella sp. 2 Prionospio bocki 15 Prionospio cirrifera 31 Prionospio cirrobranchiata 15 Prionospio ehlersi 15 Prionospio pinnata 15 Prionospio sexoculata 15 Prionospio sp. 2 Procerastea perrieri 31 Protodorvillea biarticulata 15 Protodorvillea egena **2** Pseudoclymene sp. 2 Pseudomalacoceros sp. 2 Pseudonereis anomala 2 Pseudopolydora antennata 2 *Pseudopolydora* sp. 2 Pulliella armata 15 Pycnoderma congoense 31 Pygospio elegans 15 Rhamphobrachium capense 31 Rhamphobrachium sp. 15 Rhodine sp. 2 Rynchospio glutaea 15 Sabella sp. 15 Sabellaria intoshi **31** Sabellaria sp. 31

Sabellaria spinulosa alcocki 15 Sabellides capensis 31 Sabellides luderitzi 31 Sabellides octocirrata 31 Sabellides sp. 15 Schistomeringos neglecta 2 Schistomeringos rudolphi 2 Scolelepis lefebvrei 15 Scolelepis sp. 15 Scoloplos armiger 15 Scoloplos johnstonei 15 Scoloplos johnstonei 31 Scoloplos sp. 15 Scyphoproctus djiboutiensis 31 Serpula vermicularis vermicularis 15 Sigambra sp. 2 Sphaerodoridium benguellarum 15 Sphaerodoropsis sp. 2 Sphaerosyllis brenicirrus 2 Sphaerosyllis capensis 2 Sphaerosyllis semiverucossa 15 Sphaerosyllis sp. 2 Sphaerosyllis sublaevis **15** Spherodoridium capens 31 Spio filicornis 15 Spio sp. 15 Spiochaetopterus sp. 2 Spiophanes bombyx 15 Spiophanes soderstromei 31 Spirobranchus tetraceros 15 Spirorbis sp. 15 Sternaspis scutata 15 Sthenelais sp. 2 Streblosoma hesslei 15 Streblosoma persica 31 Streblosoma sp. 2 Syllides fulva **2** Syllides sp. 2 Syllidia armata 15 Syllidia sp. 15 Syllis exilis 15 Syllis longissima 15 Syllis sp. 15 Syllis spongicola 31 Tauberia sp. 2 Terebella pterochaeta 15 *Terebella* sp. 2 Terebellides sp. 2 Terebellides stroemi 2 Thalenessa sp. 2 Tharyx filibranchia 15 Tharyx marioni 31 Tharyx sp. 2 15 Thelepus plagiostoma 15 Thelepus sp. 15 *Timarete* sp. 2 Trichobranchus sp. 2 Trypanosyllis zebra 2 *Typosillis prolifera* **2** Typosyllia sp. 2 Typosyllis armillaris 2 *Typosyllis hyaline* **2** Vermiliopsis glandigerus 2 Vermiliopsis pygidialis 15 Vermiliopsis sp. 15 Zeppelina sp. 2 Class Oligochaeta Bathydrilus adriaticus 2 Bathydrilus sp. 2 Duridrilus tectus 2

Pholoe sp. 2

Heterodrilus maccaini 2 Heterodrilus sp. 2 Inanidrilus sp. 2 *Limnodriloides appendiculatus* **2** Limnodriloides bipapillatus 2 Limnodriloides tenuiductus 2 Limnodriloides sp. 2 Olavius manifae **2** Olavius verga **2** Paranais litoralis 2 Phallodrilus sp. 2 Tectidrilus arabicus **2** *Tubificoides* sp. **2** Class Sipunculidea *Apionsoma trichocephalus* **2** Aspidosiphon sp. 2 *Phascolapsis* sp. 2 Phascolion convestitum 2 Phascolion valdiviae var. sumatrense 2 Phascolion sp. 2 Phascolosoma sp. 2 Siphonosoma sp. 2 Class Echiura Anelassorhynchus branchiorhynchus 3 Listriolohus hrevirostris 3 Ikeda pirotansis 3

PHYLUM ARTHROPODA Class Crustacea Acanthephyra sp. 13 Acetes Japonicus 13 Aeginella sp. 15 Aeginellopsis arabica 15 Aglaiocypris sp. 2 Alocopocythere reticulate 2 Alpheus sp. 13 Ampelisca brevicornis 2, 15 Ampelisca hemigera 15 Ampelisca insignis 2, 15 Ampelisca scabripes 2, 15 Ampelisca sp. 2, 3 Ampelisca tulearensis 2, 15 Amphiascopsis subdebilis 20 Amphiascus minutus 20 Amphiascus sp. 2 Amphilochus neapolitanus 2 Amphilochus sp. 2 Ampilochus hemigera 15 Ampilochus neopolitanus 15 Ampithoe falsa 2, 15 Ampithoe ramondi 2, 15 Ampithoe sp. 2, 3, 15 Apanthura africana 2 Apanthura sandalensis 3 Apseudopsis sp. 2, 3 Arabanthura enigmatica 2 Arcturinoides sp. 2 Astacilla mediterranea 2, 20 Asteropterrgion sp. 2 Atergatis integerrimus 3 Azotostoma sp. 15 Balanus amphitrite 3, 13, 19, 20 Balanus sp. 3 Balanus venustus 2, 20 Biancolina sp. 15 Bodotria parva 15 Bodotria siamensis 15 Bodotria similis 2, 15, 20 Bodotria sp. 3

Bodotria sublevis 15 Branchinella spinosa 17 Branchipus schaefferi 18 Brianola sp. 2 Bulbamphiascus inermis 2, 20 Byblis sp. 3, 15 Calanopia parathompsoni 20 Calanopia sp. 2 Callianassa sp. 13 Callistocythere cf. flavidofusca intricatoides 2, 23 *Callistocythere* cf. *intricatoi* **2** Campylaspis glabra 15 Campylaspis sp. 2, 3, 15 Canuella furcigera 2, 20 Canuella sp. 2 Caprella danilevskii 2, 15 Caprella sp. 15 Carinocythereis batei 23 *Carinocythereis hamata* **2** Ceradocus rubromaculatus 2, 15 Ceradocus serratus 2, 15 Ceradocus sp. 2, 3 Cerapus sp. 2 Cerapus tubularis 2 Cheiriphtis sp. 3 Cheirocratus intermis 2 Cheirocratus unidentatus 2 Cheirophotis megacheles 2, 15 Chiromantes boulengeri 16 Cirolana parva 2 Cirolana sp. 2 Cirolana sulcata 2 Cleistostoma sp. 3 Cletodes cf. dissimilis 2 Colomastix pusselia **2** Corophinum sp. 3 Cumella forficula 2, 15, 20 Cumella nispida 15, 20 Cumella sp. 2, 3, 15 Cumopsis sp. 3 Cyclaspis cingulate **20** Cyclaspis hornelli 2, 15, 20 Cyclaspis picta 2, 15, 20 Cyclaspis sp. 3, 15 Cyclopoid sp. 2 Cyelaspis cingulate 2 Cylindroleberis sp. 2 Cymadusa filosa 2, 15 Cymadusa sp. 3 Cymodoce sp. 2 Cypridina sp. 2 Cypridinodes minuta 2 Cyproidea sp. 3 Cyproidea tecticauda 2, 15 Cytherella sp. 2, 15 *Cytherelloidea* sp. **2** Dactylopodia sp. 2 Darcythompsonia sp. 2 Dardanus sp. 13 Diogenes sp. 13 Diosaccid sp. 2 Dotilla blanfordi **16** Dotilla sulcata **16** Dulichiella appendiculata 2 Ebalia sp. 13 Ectinosoma sp. 2 Elasmopus pectinicrus 15 Elasmopus rapax 15 Eocuma affine 2, 3, 15, 20 Eocuma rosae 3 Eocuma sarsi 2, 3, 20

Eocuma sp. 3, 15 Eocuma taprobanicum 2, 15 Epixanthus frontalis 3 Erichhonius sp. 3 Erichthonius brasiliensis 2 Erythrops minuta 21 Eudactylopus andrewi 2, 20 Euphilomedes sp. 2 Euraphia withersi 3 Euroides caesaris 2, 15 Eurycarcinus orientalis 3 Euryte pseudorobusta 20 Euterpina acutifrons 20 Eviopisa sp. 3 Exanthura filiformis 20 Eyakia sp. 2 15 Galathea sp. 13 Gammaropsis atlantica 2, 15 Gammaropsis sp. 2, 15 Gastrosaccus kempi 15, 22 Gibboborchella alata 23 Gibboborchella venosa 23 Gigacuma sp. 2 Gitanopsis gouriae 15 Gitanopsis sp. 15 Gnathia africana 2 Gnathia sp. 2 3 Gonodactylus demanii 2, 29 Grandidierella bonnieroides 2, 15 Grandidierella exilis 2, 15 Guernea rhomba ${f 2}$ Gumella hispida **2** Gynodiastylis sp. 2, 15 Halectinosoma sp. 2 Haliophasma sp. 2 Haplostylus bengalensis 21 Haplostylus parerythraeus 22 Harpacticoid copepodites 20 Harpacticus nicaeensis 20 Heppomedon longimanus 2 Heppomedon normalis 2 Hersiliodes latericia **20** Heterocuma andamani 15, 20 Heterocuma sp. 15 Heteromysis proxima 22 Hippolyte sp. 2 Hornella incerta 2, 15 Hyale grandicornis **2** *Hyale* sp. **2** Hyograpsus paludicols 16 Idunella lindae 2 Idunella similis **2** Idunella sp. 2, 15 Ilyoplax frater 13, 16 Ilyoplax sp. 3 Ilyoplax sulcata 16 Indischnopus herdmani 15 Indomysis annandalei 21, 22 *Iphimedia* sp. 2 Iphinoe crassipes 15 Iphinoe ischnura 20 *Iphinoe maeotica* **3** Iphinoe sp. 3, 15 Jainella karwarensis 2 Kainomatomysis foxi 21 Kalliapseudopsis mauritanicus 2 Keijella darwini **2** Lankacxthere coralloides 2Lanocira gardineri **2** Lanocira glabra **2** Laomedia sp. 13

Laophonte inornata 20 Laophonte sp. 2 Laophontopsis lamellifera 20 Latreutes pygmaeus 2, 15 Latreutes sp. 13 Lemboides ofer 2 Lembos sp. 2 Lembos teleforus 2 Leptochela aculeocaudata 2 Leptochela sydniensis 2, 15 Leptochelia lifuensis 2 Leptochelia minuta 2 Leptochelia savignli 2 Leptochelia sp. 2 Leptochryseus kuwaitense 16 Leucosia sp. 13 Leucothoe lesson 2 Leucothoe sp. 2, 15 Leucothoe spinicarpa 2 Leucothoella bannwarthi 2, 15 Leucothoella sp. 15 Leucothoides sp. 15 Leucothrals sp. 2 Liljeborgia sp. 2 Limbos leptocheirus 2 Longipedia sp. 2 Lourinia armata 2Loxoconcha amygdalanux 2 Loxoconcha gurneyi 2 Loxoconcha indica 23 Loxoconcha multiornata 23 Loxoconcha ornatovalvae 2 Lucifer hanseni 13 Lucifer typus 13 Lycomysis platycauda 21 Lysianassa cinghalensis 2, 15 Lysianassa coelochir 2 Lysmata sp. 13 Lyssianassa sp. 2 Macrophthalmus (Macrophthalmus) laevis 16 Macrophthalmus (Macrophthalmus) sulcatus 16 Macrophthalmus (Mareotis) depressus 16 Macrophthalmus (Venitus) dentipes 3, 16 Maera hemigera 15 Maera pacifica 2, 15 Maera quadrimana 2, 15 Maera sp. 2, 15 Maera tenella 2, 15 Malacanthura africana 20 Malacanthura mombasa 2, 20 Manningia sp. 2 Manningis arabicum 16 Maua sp. 2 Medaeops granulosus 3 Megabalanus sp. 3 Megabalanus tintinnbulum 3 *Melita* sp. **2**, **3** Metamphiascopsis hirsutus 20 Metapenaeopsis mogiensis 24 Metapenaeopsis stridulans 24, 25, 26 Metapenaeus affinis 25, 27 Metapenaeus stebbingi 24, 25, 27, 28 Metaplax indicus 16 Metaprotella sandalensis 2, 15

Laophonte cornuta 20

Metopograpsus messor 3, 16 Metopograpsus thukuhar 16 Microasteropteron bacescui 2 Microlysias denoceras 2 Microlysias sp. 2 Microphotis blachei 3 Microsetella norvegiga **20** Mycrolysias xenoceras 2 Mysidopsis kempi 21 Nannastacus gibbosus 15 Nannastacus gurneyi 15, 20 Nannastacus inflatus 2, 15, 20 Nannastacus lepturus 2, 15, 20 Nannastacus lepturus 20 Nannastacus sp. 2, 15 Nannastacus stebbingi 2, 15, 20 Nannastacus zimmeri 15 Nannastacuss gurneyi **2** Nanosesarma minatum **3** Nasima ditilliformis **16** Natarajphotis manieni 15 Natatolana neglecta 2, 20 Nebalia marerubri **2** Nebalia sp. 2 Neomonoceratina sp. 23 Neonesidea schulzi 2 Nitocrella sp. 2 Nitrocra sp. 2 Ocyode rotundata **16** Oediceroides cinderella 2 Orchomene sp. 3 Pachcheles sp. 13 Paguristes sp. 13 Pagurus sp. 13 Palaemon sp. 13 Panulirus versicolor 14 *Paracytheridea* sp. **2** Paradexamine sp. 2 Paradiastylis brachyura 2, 15, 20 Paradiastylis culicoides 2 Paradiastylis sp. 2, 15 Paralaophonte congenera 20 Paralaophonte mediterranea 20 Paralaophonte sp. 2 Paranamixis sp. 2 Parapenaeopsis stylifera 13, 26 Parasesama plicatum 16 Parathalestris sp. 2 Paratymolus sp. 2 Parhyale sp. 15 Paromoera capensis 15 Parthenope sp. 13 Penaeus japonicus 26, 27 Penaeus latisulcatus 24, 25, 27 Penaeus semisulcatus 25, 26, 28 Periclimenes sp. 13 Perioculodes aequimanus 3 Perioculodes longimanus 2 Perioculodes pallidus 2 Perioculodes sp. 3 Philyra platychira 2 Philyra sp. 3 Photis digitata 15 Photis dolicammota 2 Photis longimanus 2, 15 Photis sp. 2 Pilumnopeus sp. 2 Pilumnus vespertilis 3 Pinnixa sp. 2 Platyisohnopus herdmani 3 Podocerus brasiliensis 2 Poecilostomatoida sp. 2

Portunus segnis (previously named P. pelagicus) 3 Praniza (Gnathia) sp. 2 Processa aequimana 2, 15 Processa australiensis 2 Processa japonica 2 Psammameira reducta 20 Pseudobradya sp. 2 Pseudocaprellina pambanensis 15 Pseudocyclops xiphophorus 20 Pseudodiaptomus salinus 20 Pseudodiaptomus sp. 2 Pseudosympodomma indicum 2, 15, 20 Reterocuma sndamani **2** Rhepoxynius sp. 15 Rhopalophthalmus sp. 21 Robertgurneya ilievecensis 20 Robertgurneya rostrata 20 Rocinela orientalis 2 *Rutiderma* sp. 2 Sarsiella sp. 2 Schizotrema bifrons 15, 20 Schizotrema depressum 15 Schizotrema sordidum 2, 15 Schizotrema sp. 2, 15 Scopimera crabricauda 16 Scottolana longipes 2, 20 Serenlla leachii 16 Sergestes sp. 13 Sinoediceros homopalmatus 3 Siphonoecetes arabicus 2 Siphonoecetes sp. 3 Siriella affinis 21 Siriella brevicaudata 15, 21, 22 Siriella hanseni 15, 22 Siriella sp. 21 Solenocera crassicornis 27 Solenocera hextii 13 Stenhelia sp. 2 Stenothoe adhaercus 2 Stenothoe galensis **2** Sunaristes sp. 2 Synchelidium haplocheles 2 Syncheliolium sp. 3 Synelmis sp. 2 Synssterope sp. 2 Tanella cf. gracilis 23 *Tetraleberis* sp. 2 Thalamita poissoni 2 Thalassocaris obscura 13 Thenus orietalis 3, 13, 14 Thompsonula sp. 2 Tozeuma sp. 13 Trachypenaeus curvirostris 13, 24, 25 Trachypenaeus granulosus 25, 28 Triliropus minutus 2, 15 Tylodiplax indica 16 *Tylodiplax* sp. 2 *Typhlamphiascus* sp. 2 Typhlocarcinus villosus 2 Uca annulipes albimana **16** Uca annulipes iranica 16 Uca hesperiae 16 Uca inversa **16** Uca sindensis 16 Uca tetragonon 16 Upogebia sp. 13 Urothoe grimaldi 2

Urothoe sp. 2, 3, 15 Urothoe spinidigitus 2, 15 Urothoe tumorsa 2 Vaunthompsonia arabica 2, 15,20 Vijaiella mandriensis 2 Xantho (Leptodius) exaratus 3 Xestoleberis rhomboidea 2 Xestoleberis rotunda 2, 23 Class Pycnogonida Ammothella indica 2 Anoplodactylus glandulifera 2 Anoplodactylus sp. 2 Ascorhynchus sp. 2 Callipallene pectinata 2 PHYLUM MOLLUSCA Class Polyplacophora Ischnochiton yerburyi 3 Class Gastropoda Acteon sp. 3 Alaba virgata 7 Amaea acuminata **4** Ancilla castenea ${f 4}$ Ancilla castanea 3 8 Ancilla cinnamomea 7 Ancilla fasciata 7 Ancilla sp. 8 Architectonica perspectiva 4 Architectonica sp. 3 Atys cylindrica 4, 7 Atys pellyi 3 Atys sp. 3 Babylonia spirata 4 Bittium sp. 3 Bulla ampulla 3, 4, 7 Bullia mauritiana 4 Bullaria ampulla 8 Calyptraea pellucida 3, 4 Calyptraea sp. 3 Caecum sp. 3 Casmaria ponderosa 3 Cantharus wagneri 3 Cellana rota $\mathbf{3}$ Cerithidea cingulata 3 4 Cerithidea sp. 8 Cerithium caeruleum 3 Cerithium morus 7 Cerithium petrosum 7 Cerithium rugosum 7 Cerithium ruppelli 7 Cerithium scabridum 3, 4, 7, 8 Cerithidium cerithinum 3 Cerithideopsis cingulatus 7 Chicoreus (Hexaplex) kusterianus 7 Cerithiopsis (Seila) hinduorum Cerithiopsis sp. 3 Chromodoris annulata 6,8 Chromodoris obsoleta 6 Chrysallida sp. 3 Clanculus pharaonis 3 Clypeomorus bifasciatus 3 Clypeomorus bifasciatus bifasciatus 3 Clypeomorus clypeomorus 5 Conus sp. 3, 9 Conus milesi 8 Costellaria sp. 3 Crepidula walshii 3, 4 Cronia konkanensis 3,8

Cuthona albocrusta 3 Cylichna collyra 3 Cylichna cylindracea 3 Cylichna sp. 3 Cymatium sp. 3 Cypraea arabica 4 Cypraea chinensis 4 Cypraea gracilis 7 Cypraea grayana 3, 4 Cypraea lamarckii 3 Cypraea lentiginosa 3 Cypraea pulchra 3 Cypraea tardus winkworthi 4 Cypraea turdus **3**, **7** Dendrodoris fumata 6 Dendrodoris cf. nigra 6 Diala sulcifera 7 Diala semistriata 7 Diodora funiculata 3, 4, 7, 8 Diodora funiculata subsp. 7 Diodora quadriradiata 7 Diodora rueppellii 3, 7, 8 Doriopsilla cf. miniata 6 Doto kya 3 Drupa tuberculata 7 Duplicaria duplicata **4** Ellobium sp. 3 Eurobranchus misakiensis 3 Euchelus asper 3, 5, 7 Echinolittorina arabica 3 Epitonium sp. 3 Ethminolia degregorii 3 Flabellina amabilis 3 Flabellina bicolor 6 Fusinus arabicus 3, 4, 7 Gibberula mazagonica 3 Glossaulax didyma 3 Glossodoris cf. pallida 6 Granulina oodes 3 Haminoea vitrea 3 *Hastula* sp. 8 Heliacus sp. 3 Hexaplex kusterianus 3, 4, 5, 8 Hypermastus epiphanes 3 Hypermastus sp. 8 Hypselodoris dollfusi 6 Hypselodoris maculosa 6 Leucotina gratiosa 3 Lunella coronata 3 Marginella (Persicula) mazagonica 7 Melanella cumingi 3 Melanella sp. **3** Minolia holdsworthiana 7 Mitrella blanda 3, 4, 7, 8 Monilea chiliarches 3, 4 Monilea gradata 4 Monilea obscura 7 Monodonta nebulosa **3** Murex malabricus 4 Murex scolopax 3, 4, 7 Murex tribulus 5 Nassarius albescens 3 Nassarius albescens gemmuliferus 4,8 Nassarius arcularis plicatus 4,8 Nassarius arcularius 5 Nassarius coronatus **4** Nassarius concinnus **3** Nassarius emilyae **3** Nassarius frederici 3 Nassarius marmoreus 3

Nassarius pullus 7 Nassarius sp. 3, 8 Natica pulicaris 4 Natica vitellus 4,8 Natica sp. 8 Nerita albicilla **4** Nerita sp. 3 Neverita didyma **4** Niso venosa **4** Nodilittorina subnodosa **7** Odostomia eutropia 3 Odostomia sp. 3 Oliva bulbosa 4 Omalogyra sp. 3 Perinella caillaudi 7 Perinella conica 7 Peristerina nassatula forskalii 4 Peronia peronii 3 Phasianella jaspidea 7 Phasianella solida 8 Phyllidia (Fryeria) rueppelii 6 Phyllidia sp. 8 Pirenella conica 4 *Pisania* sp. 8 Placida daguilarensis 3 Planaxis sulcatus 3, 4, 7 Plocamopherus ocellatus 6 Polynices tumidus 4 Potamides conicus 3,8 Priotrochus obscurus 3 Pseudodaphnella daedala **3** Pseudonoba alphesiboei 3 Pseudonoba columen 3 Pupa affinis **3** Pyramidella sp. 3 Ranularia boschi **4** Rapana bulbosa **4** Rapana rapiformis 3 Rapana venoza 3 Retusa sp. 3 Rhinoclavus fasciatum 7 Rhinoclavus fasciata 8 Rhinoclavis kochi **3** Ringicula propinquans 3 Rissoina sp. 3 Rissoina distans 7 Salinator fragilis 4 Scabricola desetangsii 3 Sebadoris fragilis 6 Semicassis faurotis 4 Serpulorbis variabilis 3 Siphonaria belcheri 3 Siphonaria laciniosa 4 Siphonaria rosea 7 Siphonaria savignui 3 Siphonaria tenuicostulata 4 Splendrillia sp. 3 Stomatella auricula 3 Strombus decorus 3 Strombus decorus percicus 4 7 Strombus fasciatus 4 Strombus gibberulus 4 Strombus persicus 3, 8 Strombus plicatus sibbaldi 4 Strombus sp. 8 Syrnola aclys 3 Syrnola brunnea 3 *Syrnola* sp. **3** Terebralia palustris 4 Terebellum terebellum 3 Terebellum sp. 8

Nassarius persicus **3**

Terebra sp. 3, 8 Thais carinifera 7 Thais margariticola 7 Thais mutabilis **4** Thais pseudohippocastanum 7 Thais savigny 3, 4, 8 *Thais* sp. 5, 8 Thais tissoti 4, 7, 8 Thaisella lacera 3 Thaisella tissoti 3 Tibia fusus **4** Tibia insulaechorab curta 4 Tibia insulaechorab **3** Tonna dolium **4** Tornatina inconspicua 3 Tornatina persiana **3** Tornatina sp. 3 Tricolia fordiana 7 Tricolia sp. 3 Trochus sp. 8 Trochus fultoni 3 Trochus erythraeus 3, 4, 7, 8 Turbo coronatus 7 Turbo radiatus 4 Turbonilla icela 2 7 Turbonilla linjaica 3 Turbo radiatus 3 Turitella cochlea 4,8 Turitella fultoni **8** Turitella turulosa 4 *Turitella* sp. 8 Umbonium vestiarum 3, 4, 7 Vanicoro sp. 3 Vermetus sulcatus 4.7.8 Vexillum acuminatum 4 Vexillum asiridis 3 Vexillum diaconalis 3 Volema pyrum **4** Zafra selasphora 3 Ziba sp. 8 Ziba pretiosa 8 Class Bivalvia Acar abdita **3** Acar plicata 3, 4 Acrosterigma sp. 8 Amiantis umbonella 3, 4 Amphilepida faba 3 Amphilepida peilei 3 Amphilepida sp. 3 Anadra ehrenbergi 8 Anadra birleyana 8 Anadara ehrenbergi 3, 4 Anadara erythraeonensis 3 Anadara uropigimelana 4 Anadara sp. 3 Anodontia edentula 3, 7 Anomia laqueata 4 Anomia sp. 8 Apolymetis dubia 4 Arca lacerata 7 Arca plicata 7,8 Arca uropigmelana 7 Arca sp. 3, 8 Asaphis deflorata 4 Asaphis violascens 3 Barbatia fusca 2 Barbatia decussata 3,8 Barbatia foliata 3 Barbatia fusca 3 Barbatia helblingi 4,7 Barbatia obliquata 4 Barbatia parva 8



Spondylus marisrubri 3

Barbatia plicata 8 Barbatia setigera 3,8 Barbatia sp. 3, 8 Bassina callophyla 3, 4, 8 Bassina foliacea 8 Brachiodontes variabilis 3, 4, 7 Brachiodontes sp. 8 Brachidontes variabilis 8 Brachidontes sp. 8 Callista erycina 4 Callista florida 3, 8 Callista multiradiata 4 Cardita bicolor 4 Cardita gubernaculum 4 Carditella sp. 3 Cardites bicolor 3 Cardites sp. 3 Cardium sp. 8 Chama asperella 8 Chama brassica **3** Chama pacifica **4** Chama reflexa 3,8 *Chama* sp. **3**, **8** Chlamys livida 3,8 Chlamys ruschenbergii 4, 7, 8 Chlamys senatorius 4, 7, 8 Chlamys sp. 8 Circe corrugata 4,8 Circe intermedia 3,8 Circe scripta 7,8 Circentia callipyga 4 Circenita callipyga 8 Codakia tigerina 4 Corbula sulculosa 3, 4 Corbula taitensis 3, 8 Cuna sp. 7 Curvimysella sp. 3 Decatopecten plica 4 Didimacar tenebrica 3 Diplodonta ravayensis **4** Diplodonta sp. 3 Divaricella cumingiana 4 Donax cuneatus 4 Donax scalpellum 4 Donax sp. 3 Dosinia alta 3, 4 Dosinia erythraea 3 Dosinia tumida 4 Dosinia sp. 3, 8 *Ervilia* sp. **3** Fulvia fragile 3 Fulvia australe 8 Gafrarium arabicum 7 Gafrarium callipygeum 7 Gafrarium divaricatum 7 Gafrarium pectinatum 4 Gafrarium sp. 8 Gari maculosa 3,8 Gari sp. 3 Gari (Psammobia) occidens 7 Glycemeris lividus 4 Glycemeris livida 3 Glycemeris pectunculus maskatensis 4,8 Glycemeris pectunculus 3 Gregariella simplicifilis 3 Hiatula ruppelliana 3 Hyotissa hyotis 8 Irus irus **4** Isognomen legumen 7 Isognomon sp. 8 Kellia sp. 3

Laevicardium papyraceaum 4,7 Lima sowerbyi 4 Lioconcha ornata 3, 8 Lithophaga cumingiana **4** Lithophaga robusta 3 Loripes sp. 3 Loripes fisheriana 7 Loxoglypta rhomboides 3 Lucina dentifera 8 Lutraria philippinarum 4 Mactra glabrata glabrata 4 Mactra lilacea 3 Mactra olorina 7 *Mactrinula* sp. **3** Malleus malleus 8 Malleus regula 4, 7 Malleus sp. 8 Malvifundus normalis **3** Malvufundus normalis 8 Malvufundus regula 8 Marcia ceylonensis 4 Marcia hiantina **4** Marcia marmorata 3 Marcia opima 3 Marikellia sp. 3 Meretrix metretrix 7 Modiolus ligneus 8 Musculista senhousia 3 Musculus sp. 8 Mytilicardita (Beguina) gubernaculum 7 Nemocardium sp. 8 Nemocardium aurantiacum 8 Nucula inconspicua 3 Nucula sp. 3 Nuculoma layardii **3** Ostrea cristagalli 4 Ostrea cucullata 4 Ostrea sp. 3 Paphia gallus 4 Paphia sulcaris 4 Paphia textile 3, 4 Paphia sp. 3 Parviperna dentifera 7 Pecten erythraeensis 4 Periglypta reticulata 4 Periploma indicum 3 Phaxas cultellus 4 Pinctada margarinifera 3 Pinctada margaritifera 4 Pinctada radiata 3, 4, 7, 8 Pinctada sp. 8 Pinna atropurpurea 7 Pinna bicolor 3, 8 Pinna muricata 4 Pinna sp. 8 Plicatula imbricata 4 Plicatula plicata 7 Protapes cor 3 Protapes sinuosa 3 Pteria marmorata 4 Saccostrea cucullata 3 Sanguinolaria cumingiana 4 Scintilla sp. 3 Semele scabra **4** Semele sinensis 4 Solen brevis 4 Solen dactylus 3 Soletellina rosea **3** Spondylus aculeatus 7 Spondylus exilis 4,8 Spondylus gloriandus 7

Spondylus townsendi 7 Spondylus variegatus 3 Streptopinna saccata 4 Sunetta effosa 4, 7, 8 Syndesmya sp. 3 Tapes texturata 4 Tapes bruguierei 3 Tapes sulcarius 3, 8 Tellina arsinoensis 3 Tellina donacina **3** Tellina foliacea **4** Tellina inflata **4** Tellina methoria 3 Tellina valtonis **3** Tellina vernalis $\mathbf{3}$ Tellina sp. 3, 8 Theora cadabra **3** Timoclea sp. 3, 7 Tivela adamoides 4 Trachycardium assimile 3 Trachycardium lacunosum 3, 4, 7, 8 Trachycardium maculosum 7 Trachycardium rubicundum 3, 4 Trapezium sublaevigatum 3, 7 Tridacna maxima 4 Turtonia minuta $\mathbf{3}$ Turtonia sp. 3 Venerupis deshaysei 7 Venerupis rugosa 3 Yoldia tropica 3 Class Cephalopoda Loligo duvauceli 11 Octopus cyaneus 10, 11 Sepia pharaonis 9, 10, 11 Sepia arabica 11 Sepia latimanus 11 Sepia murrayi 11 Sepia prashadi **11** Sepia savignyi 11 Sepiella inermis 11 Sepioteuthis lessoniana 11 **Class Scaphopoda** Cadulus euloides **3** Dentalium octangulatum 3,8 Laevidentalium longitrorsum 8 Tesseracme quadrapicalis 3 Class Amphineura Chiton sp. 8 PHYLUM ECHINODERMATA **Class** Crinoidea Amphilycus scripta 1 Amphiodia (Amphiodia) obtecta 1 Amphioplus (Amphioplus) seminudus 1 Amphioplus (Lymanella) hastatus 1 Amphipholis squamata **1** Amphiura (Amphiura) crispa 1 Amphiura (Amphiura) fasciata Amphiura (Amphiura) sp 1 Amphiura (Amphiura) sp. nov. 1 Asterina burtoni **1** Asteropsis carinifera 1

Astropecten polyacanthus phragmorus 1 Astropecten polyacanthus polyacanthus 1 Astropecten pugnax 1 Decametra mollis 1 Euretaster cribrosus 1 Leiaster leachi 1 Linckia multifora 1 Luidia hardwicki 1 Luidia maculata **1** Macrophiothrix elongata 1 Macrophiothrix sp. aff. Hirsuta cheneyi 1 Macrophiotrix sp. 1 Ophiactis savignyi 1 Ophionereis dubia 1 Ophiothela danae 1 Ophiothela venusta 1 **Ophiothrix** savignyi **1** Ophiura kinbergi 1 Paracrocnida persica 1 Pentaceraster mammillatus 1 Class Echinoidea Brissopsis persica 1 Clypeaster humilis 1, 2 Clypeaster reticulatus 1, 2 Clypeaster savignyi 2 Clypeaster sp. $\hat{2}$ Diadema setosum 1, 2 *Dougaloplus echinatus* **2** Dougaloplus personatus 2 Echinodiscus auritus 1 Echinodiscus auritus 2 *Echinoidea* sp. **2** Echinoidea unid. 2 Echinometra mathei 1 Lovenia elongata 1, 2 Metalia sternalis 1, 2 Metalia townsendi **1** Prionocidaris baculosa 1 Temnopleurus toreumaticus 1, 2 Temnotrema siamense 1 Temnotrema sp. 2 Class Holothurioidea Holothuria (Cystipus) rigida **1** Holothuria (Halodeima) atra 1 Holothuria (Halodeima) edulis 1 Holothuria (Mertensiothuria) leucospilota 1 Holothuria (Thymiosycia) arenicola 1, 2 Holothuria (Thymiosycia) hilla 1 Holothuria (Thymiosycia) impatiens 1, 2 Holothuria sp. 2 Labidodemas semperianum 1 Leptosynapta chela 1, 2 Ohshimella ehrenbergi 1 Protankyra pseudodigitata 1, 2 Stichopus variegatus 1 Thone sp. 1 Thyone dura 2 Class Asteroidea Asterina burtoni 2 Astropecten hemprichi 2 Astropecten monacanthus 2 Astropecten polyacanthus 2 Astropecten pugnax 2 Astropecten sp 2

Class Ophiuridea

Amphiodia microplax 2 Amphiodia obtecta 2 Amphiodia sp. 2 Amphioplus hastatus 2 Amphioplus personatus 2 Amphioplus seminudus 2 Amphipholis squamata **2** Amphiura crispa 2 Amphiura fasciata 2 Amphiura sp. 2 Amphiura tennis 2 Ophiactis savignyi 2 Ophiocentrus asper 2 *Ophiomyxa* sp. **2** *Ophioneries dubia* **2** Ophiothrix savignyi 2 Ophiura kinbergi 2 Paracrocnida persica 2

PHYLUM BRYOZOA

Class Gymnolaemata Aeverrillia setigera 2 Antropora minor (Antropora marginella) **2** Crisia elongata 2 *Hippodiplosia otto-mulleriana* **2** Jellyella (Membranipora) tuberculata 2Microporella orientalis **2** Nellia quadrilatera **2** Parasmittina cf tropica 2 Parasmittina dentigera 2 Parasmittina egyptica 2 Parasmittina gnata 2Parasmittina parsevali 2 Parasmittina raigii 2 Parasmittina signata 2 Parasmittina unispinosa 2 Patinella (Lichenopora) radiata 2 Rhynchozoon larreyi 2 Schizoporella unicornis 2 Thalamoporella gothica 2 Thalamoporella indica 2 Watersipora subtorquata 2 Class Stenolaemata Celleporaria (Holoporella) labelligera 2 Celleporaria labelligera 2

PHYLUM CHORDATA

Subphylum Cephalochordata Branchiostoma lanceolatum 2 Subphylum Tunicata (Class Ascidiacea) Aplidium rubripunctum 30 Botryllus gregalis 30 Botryllus niger 30 Didemnum obscurum 30 Didemnum yolky **30** Diplosoma listerianum **30** Ecteinascidia thurstoni **30** Eusynstyela hartmeyeri 30 Herdmania momus 30 Lissoclinum fragile 30 Phallusia nigra 30 Polyclinum constellatum **30** Styela canopus 30 Symplegma bahraini 30 Symplegma brakenhielmi 30



Astropecten indicus 1

Astropecten monacanthus 1

Editors Affiliation

- **Dr. Khaled A. Al-Abdulkader** is a senior marine environmental consultant working for the *Environmental Protection* Department of Saudi Aramco. He has a Ph.D. in biological oceanography from Texas A&M University in the United States. Before joining Saudi Aramco, he worked as a marine scientific consultant for the Research Institute of King Fahd University of Petroleum & Minerals in Dhahran, Saudi Arabia.
- **Dr. Ronald A. Loughland** is a marine scientist working for the Environmental Protection Department of Saudi Aramco. He has a Ph.D. in marine and coastal management of the Arabian Gulf obtained from Southern Cross University in Australia. Before joining Saudi Aramco, Ronald was the Director of the Centre of Environmental Research, for the Emirates Heritage Club in Abu Dhabi, UAE.
- **Dr. Mohammed A. Qurban** is Director of the Center for Environment & Water in Research Institute of King Fahd University of Petroleum & Minerals, Dhahran, Saudi Arabia. He has a Ph.D. in oceanography from University of Southampton, U.K. He is also a faculty member at Geosciences Department, College of Petroleum Engineering & Geosciences at the same university.

Finito di stampare nel mese di Giugno 2019 Papergraf.it - Via della Resistenza, 18 35016 Piazzola sul Brenta (Padova) Italia

