## **City Of San Diego Voucher Sheet**

Species: Aricidea (Acmira) sp SD1

**Authority:** Barwick, 1999 **Common Synonyms:** 

None known

Taxon: Polychaeta: Paraonidae

**Date:** May 1999 (2nd revision April 2006)

By: K. Barwick

**Voucher Specimen(s):** 

Station	Date	Depth	Storage Location/#
2518	7/23/98	112m	Bight' 98 / 981119
2472	7/22/98	25m	CSD / P-70

# **Full Description:** (14 specimens examined, one entire)

- Antenna short, does not reach past posterior of prostomium; club shaped (Fig. 2 & 4)
- 12 pairs of branchiae; start on setiger 4
- Branchiae with broad base, tapering to filiform tips; last two pairs much reduced in size with the last pair being smallest (Fig. 2)
- Prostomium rounded, triangular with nuchal slits present; pigment present on some specimens (Fig. 4)
- Postsetal notopodial lobes present from setiger one, start as short and tuberculate; transition through branchial region to filiform in the postbranchial setigers
- No postsetal neuropodial lobes
- Modified postbranchial neuropodial setae with a slight curve and distal hook; slight constriction and short hairs distally (Fig. 1)
- Pygidium with two filamentous anal cirri (Fig. 5)
- Rust colored pigment on most animals (often faded to light speckling) (Fig. 3)

## Illustrations: (K. Barwick)

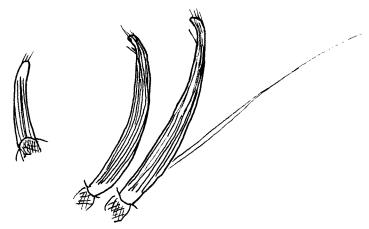


Fig 1 Modified postbranchial neurosetae 1000x



**Fig 2** Lateral view of anterior end showing median antenna and branchiae (Bight'98/981119)

# additional images on 2<sup>nd</sup> page

#### Comments:

The modified setae most closely resemble *Aricidea (Acesta) finitima* Strelzov, 1973 (pg. 113, fig. 41e & f). Also see figure 2-36c in Gaston, 1984. This species has been synonomized with *Aricidea (Acmira) rubra* Hartman, 1963 (Blake, 1996). The median antenna of *Aricidea (Acmira)* sp. SD1 is shorter than the median antenna of *Aricidea (Acmira) rubra*. *A. (Acmira)* sp. SD1 has considerably fewer pairs of branchiae and has at least some pigment in preservation. The specimens examined also lack the "extra papilla located dorsal to the podial lobe." described for *A. (Acmira) rubra by* Blake (1996).

#### **Distribution:**

Only known from voucher locations (see above). Stations are located east and south of Santa Cruz Island.

# **Additional Illustrations:** (K. Barwick)




Fig. 3 Anterior A. Dorsal view B. Ventral view (CSD/P-70)

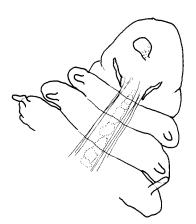


Fig. 4 Prostomium dorsal view




Fig. 5 Pygidium

#### **Literature Cited:**

Blake, J. A., 1996. Chapter 2. Family Paraonidae Cerruti, 1909. Pp. 27-70 IN: Taxonomic Atlas of the Santa Maria Basin and Western Santa Barbara Channel. J. A. Blake, B. Hilbig and P. H. Scott, (eds). Santa Barbara Museum of Natural History. Vol. 6, The Annelida Part 3. Polychaeta: Orbiniidae to Cossuridae. 418pp.

Gaston, G. R. 1984. Chapter 2. Family Paraonidae Cerruti, 1909. IN: Taxonomic Guide to the Polychaetes of the Northern Gulf of Mexico. J. Ubelacker and P. Johnson (eds). U.S. Department of the Interior, Minerals Management Service. 53pp.

Strelzov, V. E. 1973. Polychaete Worms of the Family Paraonidae Cerruti, 1909 (Polychaeta, Sedentaria). (English translation). Amerind Publishing Co. Pvt. Ltd., New Delhi. 212pp.