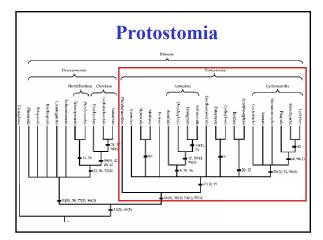
### BIO 221 Invertebrate Zoology I Spring 2010

Stephen M. Shuster Northern Arizona University

http://www4.nau.edu/isopod

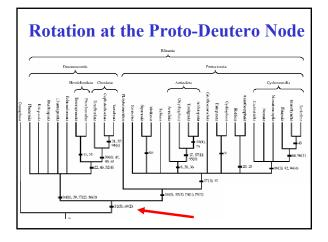
Lecture 24



### **Protostomia**

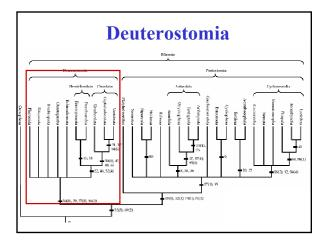
#### 1. Synapomorphies

- a. 18(0) Cleavage pattern spiral.
- b. 52(3) Ventral or ventrolateral synaptic nervous system.
- c. 74(1) Entomesoderm derived from a single mesentoblast (4d) cell.
- d. 75(1) Subepidermal muscle in sheets, derived (at least in part) from 4d cell.



# Synapomorphies Common to Bilateria

- a. 52(3) -Ventrally located nervous system.
- b. 69(2) Primary symmetry bilateral with cephalization.



#### **Deuterostomia**

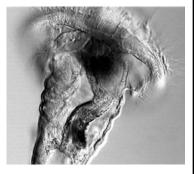
#### 1. Synapomorphies

- a. 34(1) mesoderm derived from archenteron by enterocoelic pouching
- b. 39 tri partite coelom (anterior, middle and posterior compartments)
- c. 77(2) internal body cavity lined by peritoneum (mesodermally derived).
- d. 86(0) anterior body cavity unmodified as a proboscis.

#### **Invertebrate Classification**

Note: we now have some additional characteristics that can be used to classify **Protostomes** and

Deuterostomes.



#### **Protostomes**

- a. Usually spiral, determinate cleavage.
- b. Name from "first mouth"; blastopore becomes mouth.
- c. Coelom formation by schizocoely.
- d. Represent a major evolutionary lineage.
- Some exceptions are now known; e.g.
   Lophophorates.



#### **Deuterostomes**

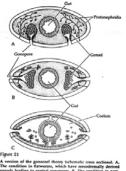
- a. Usually with radial, indeterminate cleavage
   b. Name from "second mouth" blastopore becomes anus, mouth forms later.
- c. coelom formation by enterocoely
- d. also represnt a major evolutionary lineage
  - 1. again with some exceptions.



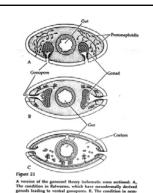
# **Invertebrate Evolution**

# Sources of Coelom

- a. Gonocoel theory
- 1. internal cavities of acoels containing gametes persisted and became body cavities.
- 2. Gametes and coelom often *are* associated
- 3. But: cavity usually appears to precede deposition of gametes into it.



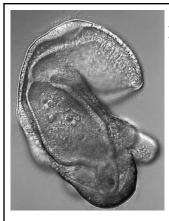
igure 21 wersian of the genoceel theory techematic cross sectional. A, we condition in flatworms, which have mesodematily derived to be condition in flatworms, which have mesodematily derived teams, which have serially arranged genotal masters leading to team, which have serially arranged genotal masters leading to the team of the condition in polychastes, in hich the limings of the genous have expanded to produce one sparse with recommendants to condition in polycraft Goodrich with a produce consideration of the controller. After Goodrich was present the controller of the controll



### Sources of Coelom

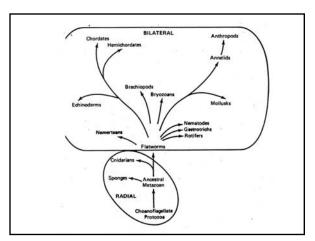
Nephrocoel Theory

- 1. Excretory openings of acoels became modified to form body cavities
- 2. Same arguments as for gonocoel model.
- 3. Also require monophlyletic origin for all coelomate phyla
- a. As we will see this is unlikely.

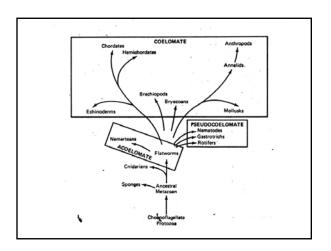


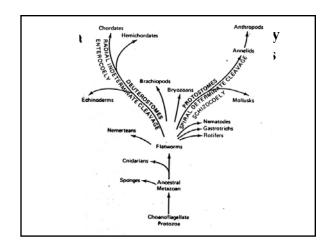
### Other Developmental Characters

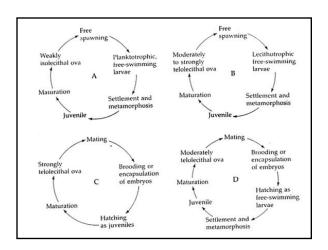
- 1. Egg characters
- 2. Cleavage characters
  - 3. Blastula
  - 4. Gastrula
- 5. Coelom characters
- 6. Note various evolutionary relationships that seem to fit, not fit.



| • | _     |
|---|-------|
|   | _     |
| , | _     |
|   | _     |
|   | -     |
| , | _     |
|   |       |
|   | _     |
|   | _     |
|   | _     |
|   | <br>_ |
| , | _     |
|   | _     |
|   |       |







### **Life History Characters**

| Isolecithal ovum                | - | Radial<br>holoblastic cleavage | -       | Coeloblastula  |   | Invagination —— | Coelogastrula E              | nterocoely |
|---------------------------------|---|--------------------------------|---------|----------------|---|-----------------|------------------------------|------------|
| Weakly<br>telolecithal ovum     | - | Spiral<br>holoblastic cleavage | -       | Stereoblastula | - | Epiboly         | Stereogastrula               | chizocoely |
| Isolecithal ovum                |   | Radial<br>holoblastic cleavage | <u></u> | Coeloblastula  | - | Ingression ——   | Diploblastic condition       |            |
| Moderately<br>telolecithal ovum | - | Modified<br>spiral cleavage    | -       | Coeloblastula  | - | Ingression      | Pseudocoelomate<br>condition |            |
| Strongly<br>telolecithal ovum   | - | Meroblastic cleavage           | -       | Discoblastula  | - | Involution ———  | Discogastrula                |            |
|                                 |   |                                |         |                |   |                 |                              |            |
|                                 |   |                                |         |                |   |                 |                              |            |

# **Metazoan Evolution**



Ernst Haeckel (1834-1919)

#### **Colonial Theory**

- 1. First proposed by Ernst Haeckel (1874)
- a. Source of "ontogeny recapitulates phylogeny"
- 1. Much philosophical debate about this
  - 2. Has leaked into human development as well.

# The Colonial Theory

b. Haeckel noticed that certain "lower" organisms resembled developmental stages of "higher" organisms.



| - |  |
|---|--|
|   |  |
|   |  |
|   |  |
|   |  |
|   |  |
|   |  |
|   |  |
|   |  |
|   |  |
|   |  |
|   |  |
|   |  |
|   |  |
|   |  |
|   |  |
|   |  |
|   |  |
|   |  |
|   |  |
|   |  |
|   |  |
|   |  |
|   |  |
|   |  |
|   |  |
|   |  |
|   |  |
|   |  |
|   |  |
|   |  |
|   |  |
|   |  |
|   |  |
|   |  |
|   |  |
|   |  |
|   |  |
|   |  |
|   |  |
|   |  |
|   |  |
|   |  |
|   |  |
|   |  |
|   |  |
|   |  |
|   |  |
|   |  |
|   |  |
|   |  |
|   |  |
|   |  |
|   |  |
|   |  |
|   |  |
|   |  |
|   |  |
|   |  |
|   |  |
|   |  |
|   |  |
|   |  |
|   |  |
|   |  |
|   |  |
|   |  |
|   |  |
|   |  |
|   |  |
|   |  |
|   |  |
|   |  |
|   |  |
|   |  |
|   |  |
|   |  |
|   |  |
|   |  |
|   |  |
|   |  |
|   |  |
|   |  |
|   |  |
|   |  |
|   |  |
|   |  |
|   |  |
|   |  |
|   |  |
|   |  |
|   |  |
|   |  |
|   |  |
|   |  |
|   |  |
|   |  |



### The Colonial Theory

- a. *Blastea* simple multicellular organism.
- 1. A hollow sphere of flagellated cells.
- 2. Simple specializations
  - a. Locomotion
  - b. Reproduction
- c. Transport, absorption via cell membranes.
  - 3. Living example: *Volvox*.

### The Colonial Theory

- a. Has led to assumption that *Volvox* WAS the ancestral example b. Not likely, but possible that similar example actually existed.
  - c. Rapid reproduction can cause cells with chloroplasts to lose them.



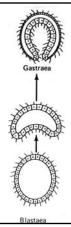
### The Colonial Theory

Gastraea

1. Bilayered organisms that arose when blastaea-like ancestor.

Underwent invagination.

- a. Produced two-layers of cells.
- b. Potential for further specialization.
- c. With "blastopore" like opening (mouth).



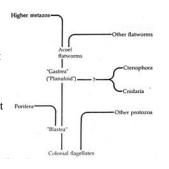
### The Colonial Theory

Gastraea

- 2. Two lineages proposed to have arisen:
  - a. Radiate phyla
  - b. Bilateral phyla.
- Both of these apparent lineages recapitulate these stages in their development.

  Porifer

  Porifer



#### **Evidence For:**

- a. Many living examples of colonial aggregations of flagellated cells
  - 1. Algae
- 2. Choanomastigotes
  - 3. Porifera multicellular, flagellated cells.
  - b. Developmental evidence.









# Evidence Against:

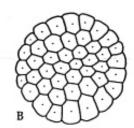
- a. Problems with ontogeny-phylogeny analogy
- 1. Examples used resemble embryonic stages, not adults.
- 2. But later same argument used to show that developmental programs are conservative.



| · |  |  |  |
|---|--|--|--|
| , |  |  |  |
| · |  |  |  |
| · |  |  |  |
| · |  |  |  |
|   |  |  |  |
|   |  |  |  |
| • |  |  |  |
|   |  |  |  |
| • |  |  |  |
| • |  |  |  |
| • |  |  |  |
| • |  |  |  |
| • |  |  |  |
|   |  |  |  |

# **Evidence Against:**

b. Cnidaria
1. gastrulas are *solid* not *hollow*.



### Revision by Metschnikoff (1887)

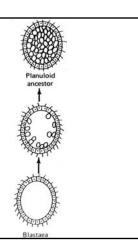
- a. Suggested that blastea didn't invaginate, it underwent *ingression*.
- b. Generated the solid gastrula characteristic of cnidarians.
  - 1. called ancestor a *Planuloid*

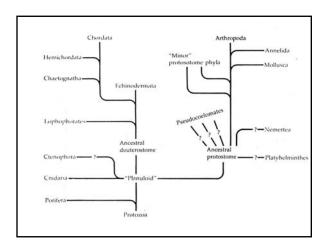


ELIE METCHNIKOFF, 1845-1916

### The Planuloid Theory

- a. An ovoid, solid mass of cells with exterior flagella, radial symmetry.
- b. No mouth, exterior phagocytosis, materials shunted inward.
- 2. Very similar to cnidarian planula larva.

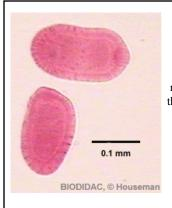




#### **Evidence For:**

a.Accounts for solid gastrula of Cnidaria.b. Is structurally similar to cnidarian planula.





# **Evidence Against:**

a. No living representatives other than the planuloid life stage of cnidaria.

### The Plakula Theory

1. Otto Butschli (1883) suggested that no model explains why a digestive layer should evolve in the first place.

a. Why should an interior cavity be any more likely to be associated with absorption than external?

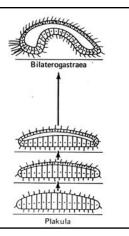


Otto Butschli (1848-1920)

### The Plakula Theory

b. Why if cnidarians have solid planula should gastrulation occur?

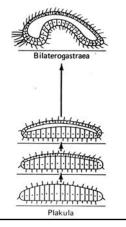
c. Proposed a multicellular ancestor called a *plakula*.



#### The Plakula Theory

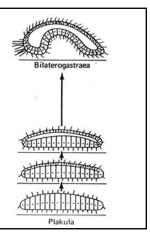
- 2. Characterisics
- a. A flat, mass of cells, two cell layers thick.
- b. Creeps on substrate, ventral surface modified for absorption.
- c. Hunches up to capture, digest food.
  d. could give rise to other forms with more

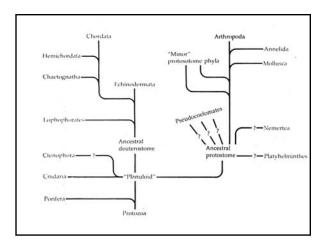
permanent cavity.



### The Plakula Theory

e. Proposed progression: creeping existence -> bilateral symmetry -> bilaterogastrea





#### **Evidence For:**

- a. Trichoplax adhaerens discovered soon after Butschli's hypothesis was articulated.
- b. Similar appearance, habits, feeding behavior.c. Hypothesis later
- revised by Grell (1969, 1985).



# Evidence Against:

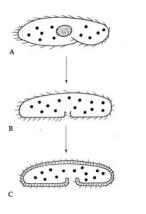
a. Still must account for appearance of radial symmetry in Cnidaria.

b. The jury is still out, but presence of extant example lends credence to idea of plakula ancestor -> bilaterogastrea.



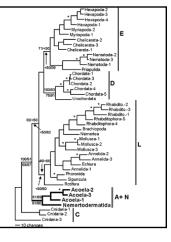
# The Syncitial Theory

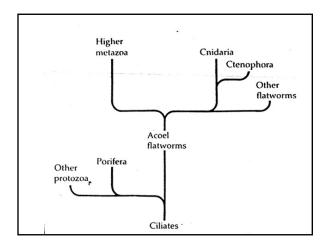
Previously popular, but recently discredited by molecular evidence suggesting that ciliates are only distantly related to Metazoa.



# The Syncitial Theory

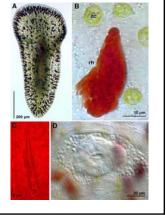
2. However, other evidence suggests that Acoel flatworms belong at the base of the Metazoan tree.





# The Syncitial Theory

a. This need not suggest a link to ciliates, only that Acoels are simple in construction.



| - |  |  |  |  |
|---|--|--|--|--|
|   |  |  |  |  |
|   |  |  |  |  |
|   |  |  |  |  |