## **Open Access**

# Diversity of Bivalve Mollusks Associated with Macroalgae on the Continental Shelf in the States of Alagoas, Sergipe and Bahia, Northeastern Brazil

Lucas Santos<sup>1</sup>, J. Weverton S. Souza<sup>1,2</sup>, Silvio Lima<sup>3,4</sup>, and Carmen Guimarães<sup>1,\*</sup>

<sup>1</sup>Federal University of Sergipe, Center for Biological and Health Sciences, Department of Biology, Coastal Ecosystems Laboratory, Avenida Marechal Rondon, Rosa Elze, São Cristóvão 49100-000, Sergipe, Brazil. E-mail: carmenparisotto@gmail.com (Santos)

<sup>2</sup>State University of Campinas, Institute of Biology, Post-Graduate Program in Ecology, Avenida Bertrand Russel, Cidade Universitária Zeferino Vaz - Barão Geraldo 13083-865, Campinas, São Paulo, Brazil. E-mail: souza.jws@gmail.com (Soutza)

<sup>3</sup>Federal University of Campina Grande, Teacher Training Center, Academic Unit of Exact and Natural Sciences, Rua Sérgio Moreira de Figueiredo, Casas Populares, Cajazeiras 58900-000, Paraíba, Brazil. E-mail: sfblima@gmail.com (Lima)

<sup>4</sup>Federal University of Paraíba - Campus I, Exact and Natural Sciences Center, Department of Systematics and Ecology, Post-Graduate Program in Biological Sciences (Zoology), Cidade Universitária, João Pessoa 58051-900, Paraíba, Brazil.

\*Correspondence: E-mail: carmenparisotto@gmail.com (Guimarães). Tel: +55 (79) 31946695

Received 7 May 2020 / Accepted 6 September 2020 / Published 19 November 2020 Communicated by Yoko Nozawa

The phytal environment is a complex system that involves the association between marine organisms and macroalgae. In this paper, we investigate the diversity of bivalves associated with macroalgae on the continental shelf between the states of Alagoas and Bahia, including Sergipe, in northeastern Brazil. Macroalgae and associated fauna were collected during two sampling campaigns under the MARSEAL project (February and July 2011 [dry and rainy seasons, respectively]), covering 24 stations and three isobaths (10, 25 and 50 m). The following ecological descriptors were calculated: abundance (N), richness (S), diversity (H') and evenness (J). A total of 1384 individuals from 20 families, 28 genera and 44 species were obtained. Arcidae was the most abundant group, followed by the families Pteriidae and Mytilidae. The most abundant species were Arca zebra, Anadara sp. 1 and Pinctada imbricata, representing 71% of the total abundance. The families Arcidae, Corbulidae and Mytilidae were considered constant, as they occurred in more than 50% of the samples. A higher abundance was recorded during the rainy season. No seasonal differences were found regarding S, H' or J. Richness increased with increasing depth, whereas the other indices (N, H' and J) were not influenced by bathymetry. This reveals that the 50 m isobath has a greater support capacity and houses richer, more diverse fauna. Bivalve richness and composition data from this study expand the information on mollusk biodiversity associated with the phytal environment on the continental shelf off northeastern Brazil.

Key words: Mollusca, Bivalvia, Phytal, Marine macrophytes, Coastal zone.

### BACKGROUND

The coastal zone is a dynamic, productive, complex ecosystem composed of a wide variety of habitats and high faunistic and floristic diversity (Ray 1991; Rodrigues 2001; Ruttenberg and Granek 2011; Balasuriya 2018). Among the habitats in the photic zone of the continental shelf, the phytal environment is dominated by macroalgae and phanerogams (Nascimento and Rosso 2007). This is a complex system of reciprocal ecological associations between marine organisms and macrophytes (Masunari and Forneris

Citation: Santos L, Souza JWS, Lima S, Guimarães C. 2020. Diversity of bivalve mollusks associated with macroalgae on the continental shelf in the states of Alagoas, Sergipe and Bahia, northeastern Brazil. Zool Stud **59**:58. doi:10.6620/ZS.2020.59-58.

1981; Flynn et al. 1996; Nascimento and Rosso 2007). Marine macrophytes have considerable importance to the epibenthic fauna, serving as substrate, protection, food sources, breeding grounds and nursery as well as attenuating luminosity and hydrodynamic factors (Brawley 1992; Viejo 1999; Nakaoka et al. 2001; Chavanichi and Harris 2002).

Phytal communities composed of marine invertebrates associated with macrophytes are abundant and diversified (Johnson and Scheibling 1987; Taylor and Cole 1994; Jacobucci and Leite 2002; Leite and Turra 2003). Members of the phylum Mollusca are among the most representative marine invertebrates in these communities (Chemello and Milazzo 2002; Jacobucci and Leite 2002; Jacobucci et al. 2006; Nascimento and Rosso 2007; Leite et al. 2009). Gastropods and bivalves are the main groups of mollusks and marine organisms in the metazoan community of the phytal environment (Tararan and Wakabara 1981; Viejo 1999; Jacobucci and Leite 2002; Lacerda et al. 2009; Barros and Rocha-Barreira 2010).

Mollusks in the class Bivalvia are commonly representative components of phytal communities (Masunari 1983; Leite and Turra 2003; Jacobucci et al. 2006; Nascimento and Rosso 2007; Lacerda et al. 2009). A number of studies have demonstrated the ecological importance of bivalves as numerous, frequent metazoans in phytal environments (Masunari 1983; Leite and Turra 2003; Jacobucci et al. 2006; Lacerda et al. 2009; Miloslavich and Huck 2009; Rosenfeld et al. 2017), the abundance and density of which vary significantly among macroalgal species (Johnson and Scheibling 1987).

More research is needed on the bivalve communities associated with macrophytes on the continental shelf off northeastern Brazil in view of the ecological importance of the group and to help protect and manage coastal biodiversity.

The aim of the present study was to investigate the diversity of bivalves associated with macroalgae on the continental shelf from the southern portion of the state of Alagoas to the northern portion of the state of Bahia in northeastern Brazil.

### MATERIALS AND METHODS

### Study area

The continental shelf off the state of Alagoas is approximately 220 km long and 20 to 40 km wide. It is delimited to the south (state of Sergipe) by the mouth of the São Francisco River. The continental slope of Alagoas begins between 60 and 80 m in depth. The shelf is characterized by an uneven, irregular relief involving several environments formed by fluvial sedimentation, Holocene and Pleistocene marine terraces, carbonate sediments, calcareous and chalky sands, sand, mud, algae, coral and sandstone reefs (Araújo et al. 2006; Fontes et al. 2017).

The coast of the state of Sergipe  $(10^{\circ}30'-11^{\circ}40'S)$ , 37°25'-36°10'W) is 168 km long (Guimarães 2010; Lemos Júnior 2011) and passes through the continental shelf and the beginning of the continental slope (Guimarães and Landim 2017). It is a depositional environment with a smooth declivity, small width (12 to 35 km) and variable depths (mean: 41 m) at the limit between the continental shelf and the slope (Guimarães 2010; Lemos Júnior et al. 2014; Fontes et al. 2017; Guimarães and Landim 2017). The shelf is strongly influenced by the intense river inputs, especially the estuaries of the São Francisco River to the north and the Japaratuba, Sergipe and Vaza-Barris Rivers and the Piauí-Fundo-Real river complex to the south (Guimarães 2010; Lemos Júnior 2011; Knopper et al. 2018), which give rise to five submarine canyons (Guimarães 2010; Lemos Júnior et al. 2014; Oliveira Junior et al. 2017). This environment is dominated by fine terrigenous sediment, a sandy bottom in the coastal region and a gravel bottom in deeper regions (Guimarães 2010; Fontes et al. 2017; Guimarães and Landim 2017).

The continental shelf off the state of Bahia is the narrowest in the country, with an average width of 14 km, and includes the beginning of the continental slope (next to the city of Salvador) at a depth of about 50 m. The transition from the inner to the outer continental shelf has a marked gradient. The inner continental shelf reaches the 20 m isobath, while the outer continental shelf falls between the 30 m and 50 m isobaths. The shelf has rocky outcrops and hard substrates at the edge, enabling the formation of reef constructions, siliciclastic and bioclast componentes, with a predominance of fragments of coral algae, mollusks, foraminifera and bryozoans in some areas. There is essentially carbonate sedimentation covering part of the consolidated substrate and recesses in the margin, where a sharp retreat is found with the deposition of thin sediments (Dominguez et al. 2011).

### Sampling design

The bivalve fauna associated with macroalgae considered in this study were collected during oceanographic sampling campaigns carried out in February and July 2011 (dry and rainy seasons, respectively) under the MARSEAL project – Environmental Characterization of Sergipe and Alagoas Basin, coordinated by Petrobras/Cenpes, in the SergipeAlagoas Basin, northeastern Brazil. Eight transects (A to H) were established over the area studied (10°36' to 11°21'S and 36°32' to 37°05'W) each covering three stations in the 10, 25 and 50 m isobaths, so counting twenty-four stations sampled (Fig. 1). Each sampling event involved bottom trawls performed using fishing trawlers with net sizes and mesh openings: 50 mm in the sleeve, 40 mm in the body and 26 mm in the drawer (Carneiro and Arguelho 2018). The trawlings were diurnal and lasted approximately 30 min at a speed of 2 to 2.5 knots, carried out in the opposite direction to the prevailing sea current. The coordinates shown (Table 1) represent the midpoint between the start and end coordinates of the drag.

# Laboratory procedures, identification and analysis

Collected leafy macroalgae and associated fauna were immediately stored in a cold container. All material was sent to the Coastal Ecosystems Laboratory at the Federal University of Sergipe (LABEC/UFS) for washing on a 500  $\mu$ m sieve and fixed with formaldehyde. Bivalves were separated from other taxa and identified mainly based on Rios (2009), Tunnell Jr. et al. (2010) and Redfern (2013). Juvenile mollusks and individuals with damaged shells were considered only to make up the total abundance of the community. Specimens were preserved in 70% ethanol and deposited into the scientific zoological collection of the Federal University of Sergipe (CZUFS), Sergipe, Brazil.

We estimated Bivalvia richness and abundance at each station where macroalgae were found. The frequency of occurrence (FO) of each taxon was determined by dividing the total number of stations at which the taxon was found by the total number of stations with bivalves and multiplying by 100. Frequency was classified based on Dajoz (1983): species present in more than 50% of the samples were considered constant; those found in 25 to 50% were considered common; and those found in less than 25% of the samples were classified as rare. Taxa identified to the genus level were considered for the determination of richness when only one species in the genus was found.

The structure of the bivalve community was defined using the following ecological descriptors: abundance (N)—number of individuals present in samples; richness (S)—number of taxa in each sample (Nibbaken 1982); diversity (H')—calculated by the Shannon-Wiener index, expressed as  $H' = -\Sigma$  (pi\*lnpi), according to Pielou (1975); equitativity (J)—determined by the Pielou (1969) index using the formula J = J'/lnS, in which H' is diversity expressed by the Shannon-

Wiener index and S is the number of species, with values ranging from 0 to 1. Results close to 1 represent an even distribution of the number of individuals among the species. The relative frequency (Fr) was calculated using the following formula:  $Fr = n/N^*(100)$ , in which *n* is the abundance of each species divided by *N* (total abundance) multiplied by 100.

Generalized linear models (GLM) were developed to determine spatial (depth) and seasonal (dry and rainy seasons) variations. To do so, all descriptors (N, S, H' and J) were logarithmized by  $\log (x+1)$  to correct asymmetry in the data due to very large differences between samples, which is a common pattern in biological and count data. Subsequently, the occurrence of overdispersion (residual deviance >> residual d.f.) or *underdispersion* (residual deviance << residual *d.f.*) was determined using the arm package (Gelman and Su 2018). As a result, quasi-Poisson distribution was considered for abundance, richness and evenness due to overdispersion and nonparametric error distribution, and Gaussian distribution was considered for diversity due to underdispersion and parametric error distribution (Crawley 2013). The ecological descriptors (N, S, H' and J) were used as a response factor and continuous variables, whereas the dry and rainy seasons and isobaths were treated as explanatory variables, fixed factors and categorical variables. The adequacy of the models was determined using the RT4Bio package (Reis-Jr et al. 2015) in the R software (R Core Team 2017) to determine the adequacy of the error of the response variable regarding the chosen statistical family (quasi-Poisson and Gaussian). A contrast analysis was performed to determine binary (peer to peer) temporal and spatial differences.

Species richness was compared among the three depths (10, 25 and 50 m) using the number of individuals as the sampling effort. From this, a cut line was defined to standardize the sample size of the three communities (Gotelli and Colwell 2001; Colwell et al. 2012). This analysis was performed using the Past software (Hammer et al. 2001).

### RESULTS

A total of 1384 living individuals (276 and 1108 in the dry and rainy season, respectively) were captured in the 24 sampling stations associated with macroalgae. These individuals belong to 20 families, 28 genera and at least 40 bivalve species (Table 2). Most of the bivalves studied were represented by adult individuals. A few taxa belonging to the families Arcidae, Chamidae, Corbulidae, Gastrochaenidae, Limidae, Lyonsiidae, Mytilidae, Ostreidae, Pectinidae,

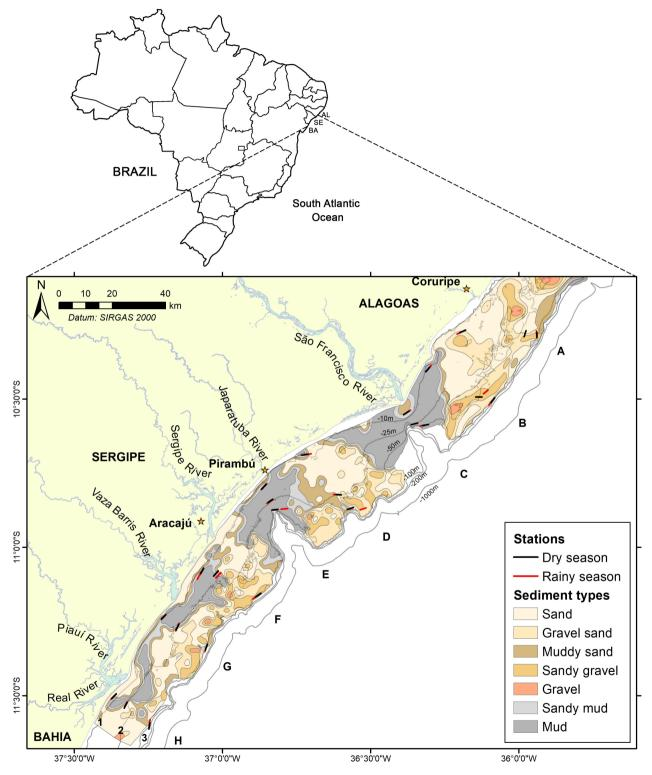


Fig. 1. Map of study area showing sampling stations and transects on the continental shelf between the southern portion of the state of Alagoas (AL) and the northern portion of the state of Bahia (BA), including the state of Sergipe (SE), during oceanographic campaigns conducted in February and July 2011 (Carneiro and Arguelho 2018).

Philobryidae, Spondylidae, Ungulinidae and Veneridae were not identified to the species level due to the poor state of preservation of the shells or the fact that the specimens were juveniles. We found no species of bivalves that were considered invasive.

The families with the largest number of species were Arcidae (S = 7), Corbulidae (S = 6) and Mytilidae (S = 5) (Fig. 2). These three groups accounted for 42% of all species collected. In contrast, Chamidae, Crassatellidae, Gastrochaenidae, Limidae, Lyonsiidae, Myidae, Noetiidae, Nuculanidae, Ostreidae, Propeamussiidae, Semelidae, Spondylidae and Ungulinidae were the least represented families in the samples, accounting for approximately 23.8% of all species collected.

All bivalves studied here are suspension feeders, except Semelidae, which is a marine bivalve family of deposit and suspension feeders. All the taxa identified to the species level are widely distributed in the Western Atlantic between the coast of North America (states of Massachusetts, North Caroline, Georgia and Florida, USA) to South America (Brazil, Uruguay and Argentina). Among the bivalves in the area studied, very limited information is available on members of the family Lyonsiidae along the Brazilian coast. *Lyonsia* sp. may be a new and endemic species for the coast of Brazil. On the other hand, *Sphenia fragilis* and *Crenella decussata* are distributed in the eastern Pacific and Arctic circumboreal regions.

Arcidae was the most abundant group (N = 905; Fr = 67.68%) (Table 2; Fig. 2). *Arca zebra* was the most abundant bivalve and arcid, with 549 individuals, followed in abundance by *Anadara* sp. 1, with 311 individuals (Table 2; Fig. 3). These species together accounted for 64% of the total abundance of individuals found. Pteriidae was the second most abundant family (N = 123; Fr = 9.19) (Table 2; Fig. 2). *Pinctada imbricata* was the third most abundant bivalve and the most abundant pteriid, with a total of 117 individuals collected at 45.83% of the stations (Table 2; Fig. 3). Mytilidae was the third most abundant group (N = 97; Fr = 7%) (Table 2; Fig. 2). These three families together accounted for 84.14% of the total abundance of the individuals found.

Chamidae, Crassatellidae, Gastrochaenidae, Limidae, Lyonsiidae, Noetiidae, Nuculanidae, Ostreidae, Propeamussiidae, Semelidae, Spondylidae and Ungulinidae comprised about 33% of the bivalve

Station	Coord	Depth	
	Х	у	
A1	807103.72	8862859.78	10 m
A2	830916.53	8862189.55	25 m
A3	835234.61	8860839.75	50 m
B1	795260.13	8849649.61	10 m
B2	815935.95	8840373.82	25 m
B3	818232.21	8836817.84	50 m
C1	787288.88	8833271.62	10 m
C2	789893.64	8828868.86	25 m
C3	792974.52	8828232.73	50 m
D1	749725.19	8817701.98	10 m
D2	760609.30	8802660.27	25 m
D3	770510.18	8797283.35	50 m
E1	733813.90	8805712.77	10 m
E2	735635.38	8800020.33	25 m
E3	740730.52	8797459.45	50 m
F1	709695.25	8772501.83	10 m
F2	716955.40	8772951.71	25 m
F3	730893.14	8764884.31	50 m
G1	697031.20	8757925.49	10 m
G2	701339.44	8752870.67	25 m
G3	711976.07	8745238.54	50 m
H1	677573.24	8727459.93	10 m
H2	682342.64	8724538.79	25 m
H3	691110.92	8716999.39	50 m

 Table 1. Geographic coordinates (SIRGAS 2000) show midpoints between the start and end of the trawlings. Oceanographic campaigns were carried out in February and July 2011

**Table 2.** Checklist of bivalves associated with macroalgae on the continental shelf between the southern portion of the state of Alagoas and the northern portion of the state of Bahia, including the state of Sergipe, collected during the dry and rainy seasons. The number after each sampling station indicates an isobath: 1 = 10 m, 2 = 25 m and 3 = 50 m. The voucher indicates the collection into which the specimens were deposited in Brazil. Ab = abundance. Juveniles and individuals without intact shells were not considered

A1       A2         BIVALVIA       Arcidae         Arca zebra Swainson, 1833       Anadara aff. notabilis (Röding, 1798)         Anadara sp. 1       Anadara sp. 2         Barbatia domingensis (Lamarck, 1819)       Barbatia aff. candida (Helbling, 1779)       01         Fugleria tenera (C. B. Adams, 1845)       Chamidae       Corbulidae         Corbula operculata Philippi, 1848       Corbula sp.       Caryocorbula contracta (Say, 1822)         Caryocorbula contracta (Say, 1822)       Caryocorbula aff. contracta (Say, 1822)       Caryocorbula sp.         Caryocorbula swiftiana (C. B. Adams, 1852)       Caryocorbula contracta (Say, 1822)       Caryocorbula contracta (Say, 1822)         Caryocorbula chittyana (C. B. Adams, 1852)       Caryocorbula contracta (Conrad, 1834)       Gastrochaenidae         Lamychaena hians (Gmelin, 1791)       Limidae       Jyonsia sp.         Myidae       Sphenia fragilis (H. Adams & A. Adams, 11854)       01         Mytilidae       Amygdahum sagittatum (Rehder, 1935)       Musculua lateralis (Say, 1822)         Botula fusca (Gmelin, 1791)       Dacrydium vitreum (Meller, 1842)       Orenelia decussata (Montagu, 1808)         Noetiidae       Arcopsis adamsi (Dall, 1886)       03         Nuculanidae       Muculanidae       O1         Nuculanidae       Crassostrea sp.       01	A3 13 01 03 01 01	B1	B2 01	B3 12 01 02	Cl	C2	C3	D1		D3 369 04 21 03 01 01 01	E1	E2	E3		01 41 01 05	F3 1147 08 01 01 01	G1 36	G2 07	G3 01 01		H2 01 12 02	H3	549 08 311 06 29 01 01 01 01 01 01 01 02	CZUFS BIV-00035 CZUFS BIV-00044 CZUFS BIV-00046 CZUFS BIV-00047 CZUFS BIV-00048 CZUFS BIV-00028 CZUFS BIV-00029 CZUFS BIV-00030 CZUFS BIV-00032
Arcidae Arca zebra Swainson, 1833 Anadara aff. notabilis (Röding, 1798) Anadara sp. 1 Anadara sp. 1 Anadara sp. 2 Barbatia domingensis (Lamarck, 1819) Barbatia aff. candida (Helbling, 1779) 01 Fugleria tenera (C. B. Adams, 1845) Chamidae Corbula operculata Philippi, 1848 Corbula operculata Philippi, 1848 Corbula operculata Philippi, 1848 Corbula sp. Caryocorbula contracta (Say, 1822) Caryocorbula aff. contracta (Say, 1824) Gastrochaenidae Lamychaen hians (Gmelin, 1791) Limidae Lyonsii ap. Mytildae Anogdalum sagittatum (Rehder, 1935) Musculus lateralis (Say, 1822) Botula fusca (Gmelin, 1791) Dacrydium vitreum (Møller, 1842) Crenella decussata (Montagu, 1808) Noetidae Arcopsis adamsi (Dall, 1886) Ostreidae Cassostrea sp. 01 Pectinidae Leptopecten bavayi (Dautzenberg, 1900) In Spathochlamys benedicti (Verrill & Bush [in Verrill], 1897) Lindapecten sp. Philobryidae Cratis antillensis (Dall, 1881)	01	02		01		01			02	04 21 03 01 01					<ul><li>41</li><li>01</li><li>05</li></ul>	08 01 01	36	07	01	255	12	01	08 311 06 29 01 01 01 01 50 01 01 01	CZUFS BIV-00044 CZUFS BIV-00046 CZUFS BIV-00047 CZUFS BIV-00028 CZUFS BIV-00029 CZUFS BIV-00029
Arca zebra Swainson, 1833Anadara aff. notabilis (Röding, 1798)Anadara sp. 1Anadara sp. 2Barbatia domingensis (Lamarck, 1819)Barbatia aff. candida (Helbling, 1779)01Fugleria tenera (C. B. Adams, 1845)ChamidaeCorbula operculata Philippi, 1848Corbula operculata Philippi, 1848Corbula ap.Caryocorbula contracta (Say, 1822)Caryocorbula sp.Caryocorbula sylitana (C. B. Adams, 1852)Caryocorbula sylitana (C. B. Adams, 1852)Caryocorbula chittyana (C. B. Adams, 1852)Carsocorbane actinata (Conrad, 1834)GastrochaenidaeLamychaena hians (Gmelin, 1791)LimidaeLyonsia sp.MyidaeSphenia fragilis (H. Adams & A. Adams, 1854)MyidaeMyidaeAnnygdalum sagittatum (Rehder, 1935)Musculus lateralis (Say, 1822)Botula fusca (Gmelin, 1791)Dacrydium vitreum (Møller, 1842)Crenella decussata (Montagu, 1808)NoetiidaeArcopsis adamsi (Dall, 1886)OstreidaeCarsostrea sp.OlSpathochlamys benedicti (Verrill & Bush [in Verrill], 1897)Lindapecten sp.PhilobryidaeCrass antillensis (Dall, 1881)	01	02		01		01			02	04 21 03 01 01					<ul><li>41</li><li>01</li><li>05</li></ul>	08 01 01	36	07	01	255	12	01	08 311 06 29 01 01 01 01 50 01 01 01	CZUFS BIV-00044 CZUFS BIV-00046 CZUFS BIV-00047 CZUFS BIV-00028 CZUFS BIV-00029 CZUFS BIV-00029
Anadara aff. notabilis (Röding, 1798)         Anadara sp. 1         Anadara sp. 2         Barbatia domingensis (Lamarck, 1819)         Barbatia aff. candida (Helbling, 1779)       01         Fugleria tenera (C. B. Adams, 1845)         Chamidae         Corbula operculata Philippi, 1848         Corbula operculata Philippi, 1848         Corbula operculata Philippi, 1848         Corbula sp.         Caryocorbula aff. contracta (Say, 1822)         Caryocorbula aff. contracta (Say, 1822)         Caryocorbula chittyana (C. B. Adams, 1852)         Carsyocorbula chittyana (C. B. Adams, 1852)         Castrochaenidae         Lanychaena hians (Gmelin, 1791)         Limidae         Lyonsia sp.         Myidae         Annygdalum sagittatum (Rehder, 1935)         Musculus lateralis (Say, 1822)         Botula fusca (Gmelin, 1791)         Dacrydium vitreum (Meller, 1842)         Crenella decussata (Montagu, 1808)         Noetiidae         Arcopsis adamsi (Dall, 1886)       03         Nuculanidae       01         Spethochlamys benedicti (Verrill & Bush [in Vertill], 1897)       01         Spathochlamys benedicti (Vertill & Bush [in Vertill], 1897)       01         Spathochlamys benedicti (Ve	01	02		01		01			02	04 21 03 01 01					<ul><li>41</li><li>01</li><li>05</li></ul>	08 01 01	36	07	01	255	12	01	08 311 06 29 01 01 01 01 50 01 01 01	CZUFS BIV-00044 CZUFS BIV-00046 CZUFS BIV-00047 CZUFS BIV-00028 CZUFS BIV-00029 CZUFS BIV-00029
Anadara sp. 1Anadara sp. 2Barbatia domingensis (Lamarck, 1819)Barbatia affi. candida (Helbling, 1779)01Fugleria tenera (C. B. Adams, 1845)ChamidaeCorbulidaeCorbula operculata Philippi, 1848Corbula sp.Caryocorbula contracta (Say, 1822)Caryocorbula contracta (Say, 1822)Caryocorbula swiftiana (C. B. Adams, 1852)Carsyocorbula chittyana (C. B. Adams, 1852)Crassinella lunulata (Conrad, 1834)GastrochaenidaeLamychaena hians (Gmelin, 1791)LimidaeLyonsiidaeLyonsiidaeJonsia sp.MyidaeSphenia fragilis (H. Adams & A. Adams, 1854)MytidaeAmygdalum sagittatum (Rehder, 1935)Musculus lateralis (Say, 1822)Boula fusca (Gmelin, 1791)Dacrydium vitreum (Møller, 1842)Crenella decussata (Montagu, 1808)NoetiidaeNuculanidaeNuculanidaeNuculana concentrica (Say, 1824)OstreidaeCrassostrea sp.O1Spathochlamys benedicti (Verrill & Bush [in Verril], 1897)Lindapecten sp.PhilobryidaeCratis antillensis (Dall, 1881)	03	02	01			01			01	21 03 01 01					41 01 05	01 01	36	07		255			311 06 29 01 01 01 01 50 01 01 01	CZUFS BIV-00046 CZUFS BIV-00047 CZUFS BIV-00048 CZUFS BIV-00028 CZUFS BIV-00029 CZUFS BIV-00030
Anadara sp. 2Barbatia domingensis (Lamarck, 1819)Barbatia aff. candida (Helbling, 1779)01Fugleria tenera (C. B. Adams, 1845)ChamidaeCorbulidaeCorbula operculata Philippi, 1848Corbula sp.Caryocorbula contracta (Say, 1822)Caryocorbula aff. contracta (Say, 1822)Caryocorbula swiftiana (C. B. Adams, 1852)CrassatellidaeCrassinella lunulata (Conrad, 1834)GastrochaenidaeLamychaen hians (Gmelin, 1791)LimidaeLyonsii daeLyonsii ags.MyidaeSphenia fragilis (H. Adams & A. Adams, 1854)MytilidaeAnygdalum sagittatum (Rehder, 1935)Musculus lateralis (Say, 1822)Caryodium vitreum (Moller, 1842)Crenella decussata (Montagu, 1808)NoetiidaeArcopsis adamsi (Dall, 1886)NuculanidaeNuculanidaeNuculanidaeNuculanidaeIndepecten bavayi (Dautzenberg, 1900)O1Spathochlamys benedicti (Verrill & Bush [in Verrill, 1897)Lindapecten sp.PhilobryidaeCratis antillensis (Dall, 1881)	03	02	01			01				03 01 01					01 05	01 01	36	07	02	255			06 29 01 01 01 50 01 01 01	CZUFS BIV-00047 CZUFS BIV-00048 CZUFS BIV-00028 CZUFS BIV-00029 CZUFS BIV-00030
Barbatia domingensis (Lamarck, 1819)Barbatia aff. candida (Helbling, 1779)01Fugleria tenera (C. B. Adams, 1845)01ChamidaeCorbula operculata Philippi, 1848Corbula operculata Philippi, 184801Corbula operculata Philippi, 184801Caryocorbula contracta (Say, 1822)01Caryocorbula aff. contracta (Say, 1822)01Caryocorbula aff. contracta (Say, 1822)01Caryocorbula aff. contracta (Say, 1822)01Caryocorbula chittyana (C. B. Adams, 1852)1852)Crassatellidae01Crassinella lunulata (Conrad, 1834)03Gastrochaenidae1854)Lamychaen hians (Gmelin, 1791)11Limidae1854)Mytilidae01Amsgdalum sagittatum (Rehder, 1935)01Musculus lateralis (Say, 1822)03Noetilaae03Nuculanidae01Parcopsis adamsi (Dall, 1886)03Nuculanidae01Pectinidae01Leptopecten bavayi (Dautzenberg, 1900)01Spathochlamys benedicti (Verrill & Bush [in Verrill], 1897)01Lindapecten sp.PhilobrytidaeCratis antillensis (Dall, 1881)01	03	02	01			01				03 01 01	01				01 05	01 01			02		02		29 01 01 01 50 01 01 01	CZUFS BIV-00047 CZUFS BIV-00048 CZUFS BIV-00028 CZUFS BIV-00029 CZUFS BIV-00030
Barbatia aff. candida (Helbling, 1779)01Fugleria tenera (C. B. Adams, 1845)ChamidaeCorbulidaeCorbulida perculata Philippi, 1848Corbula operculata Philippi, 1848Corbula sp.Caryocorbula contracta (Say, 1822)Caryocorbula aff. contracta (Say, 1822)Caryocorbula swifitana (C. B. Adams, 1852)Caryocorbula swifitana (C. B. Adams, 1852)Caryocorbula chittyana (C. B. Adams, 1852)CarsosatellidaeCrassatellidaeCrassinella lunulata (Conrad, 1834)GastrochaenidaeLamychaena hians (Gmelin, 1791)LimidaeLyonsia sp.MyidaeMyidaeAnygdalum sagittatum (Rehder, 1935)Musculus lateralis (Say, 1822)Botula fusca (Gmelin, 1791)Dacrydium vitreum (Moller, 1842)Crenella decussata (Montagu, 1808)O3NoetiidaeArcopsis adamsi (Dall, 1886)NuculanidaeNuculanidaeLeptopecten bavayi (Dautzenberg, 1900)01Spathochlamys benedicti (Verrill & Bush [in Verrill], 1897)01PectinidaeLeptopecten sp.PhilobryidaeCratis antillensis (Dall, 1881)	01		01			01				03 01 01					01 05	01 01			02				01 01 01 50 01 01 01	CZUFS BIV-00047 CZUFS BIV-00048 CZUFS BIV-00028 CZUFS BIV-00029 CZUFS BIV-00030
Fugleria tenera (C. B. Adams, 1845)ChamidaeCorbulidaeCorbula operculata Philippi, 1848Corbula sp.Caryocorbula contracta (Say, 1822)Caryocorbula aff. contracta (Say, 1822)Caryocorbula aff. contracta (Say, 1822)Caryocorbula aff. contracta (Say, 1822)Caryocorbula chittyana (C. B. Adams, 1852)Caryocorbula chittyana (C. B. Adams, 1852)Caryocorbula chittyana (C. B. Adams, 1852)CarsochaenidaeLamychaena hians (Gmelin, 1791)LimidaeLyonsia sp.MyidaeSphenia fragilis (H. Adams & A. Adams, 1854)MyidaeAnygdalum sagittatum (Rehder, 1935)Musculus lateralis (Say, 1822)Botula fusca (Gmelin, 1791)Dacrydium vitreum (Meller, 1842)Crenella decussata (Montagu, 1808)NoetiidaeArcopis adamsi (Dall, 1886)OstreidaeCrassostrea sp.OlSpathochlamys benedicti (Verrill & Bush [in Verrill, 1897)Lindapecten sp.PhilobryidaeCratis antillensis (Dall, 1881)	01		01			01				01 01 01					01 05	01			02				01 01 50 01 01 01	CZUFS BIV-00048 CZUFS BIV-00028 CZUFS BIV-00029 CZUFS BIV-00030
Chamidae Corbulidae Corbulidae Corbulidae Corbula operculata Philippi, 1848 Corbula sp. Caryocorbula contracta (Say, 1822) Caryocorbula aff. contracta (Say, 1822) Caryocorbula swiftiana (C. B. Adams, 1852) Crassatellidae Crassinella lunulata (Conrad, 1834) Gastrochaenidae Lamychaena hians (Gmelin, 1791) Limidae Lyonsii dae Lyonsii fragilis (H. Adams & A. Adams, 1854) Mytildae Amygdalum sagittatum (Rehder, 1935) Musculus lateralis (Say, 1822) Boula fusca (Gmelin, 1791) Dacrydium vitreum (Møller, 1842) Crenella decussata (Montagu, 1808) Noetiidae Arcopsis adamsi (Dall, 1886) 03 Nuculanidae Nuculana concentrica (Say, 1824) Ostreidae Crassostrea sp. 01 Pectinidae Leptopecten bavayi (Dautzenberg, 1900) 01 Spathochlamys benedicti (Verrill & Bush [in Verril], 1897) Lindapecten sp. Philobryidae Cratis antillensis (Dall, 1881)	01		01			01				01 01 01					01 05	01			02				01 50 01 01 01	CZUFS BIV-00028 CZUFS BIV-00029 CZUFS BIV-00030
Corbulidae Corbula operculata Philippi, 1848 Corbula sp. Caryocorbula contracta (Say, 1822) Caryocorbula aff. contracta (Say, 1822) Caryocorbula swiftiana (C. B. Adams, 1852) Caryocorbula chityana (C. B. Adams, 1852) Crassatellidae Crassinella lunulata (Conrad, 1834) Gastrochaenidae Lamychaen hians (Gmelin, 1791) Limidae Lyonsii dae Lyonsii asp. Myidae Sphenia fragilis (H. Adams & A. Adams, 1854) Mytilidae Amygdalum sagittatum (Rehder, 1935) Musculus lateralis (Say, 1822) Botula fisca (Gmelin, 1791) Dacrydium vitreum (Moller, 1842) Crenella decussata (Montagu, 1808) Noetiidae Arcopsis adamsi (Dall, 1886) Ol Pectinidae Leptopecten bavayi (Dautzenberg, 1900) Lindapecten sp. Philobryidae Cratis antillensis (Dall, 1881)	01		01			01			01	01 01 01					01 05	01			02				50 01 01 01	CZUFS BIV-00029 CZUFS BIV-00030
Corbula operculata Philippi, 1848Corbula sp.Caryocorbula contracta (Say, 1822)Caryocorbula shi contracta (Say, 1822)Caryocorbula shiftinan (C. B. Adams, 1852)Carsocorbula chityana (C. B. Adams, 1852)Carsocorbula chityana (C. B. Adams, 1852)CrassatellidaeCrassatellidaeCrassatellidaeCrassatellidaeCrassinella lumulata (Conrad, 1834)GastrochaenidaeLamychaena hians (Gmelin, 1791)LimidaeLyonsiidaeLyonsiidaeJyosiidaeJyosiidaeJyosia sp.MyidaeSphenia fragilis (H. Adams & A. Adams, 1854)MytilidaeAmygdalum sagittatum (Rehder, 1935)Musculus lateralis (Say, 1822)Botula fusca (Gmelin, 1791)Dacrydium vitreum (Møller, 1842)Crenella decussata (Montagu, 1808)NoetiidaeArcopsis adamsi (Dall, 1886)O3NuculanicaeNuculanicaeNuculana concentrica (Say, 1824)OstreidaeCrassostrea sp.01Spathochlamys benedicti (Verrill & Bush [in Verrill], 1897)Lindapecten sp.PhilobryidaeCratis antillensis (Dall, 1881)	01		01			01			01	01 01 01					01 05				02				01 01 01	CZUFS BIV-00029 CZUFS BIV-00030
Corbula sp. Caryocorbula contracta (Say, 1822) Caryocorbula adi. contracta (Say, 1822) Caryocorbula swiftiana (C. B. Adams, 1852) Caryocorbula chittyana (C. B. Adams, 1852) Carsochaenidae Lamychaena hians (Conrad, 1834) Gastrochaenidae Lamychaena hians (Gmelin, 1791) Limidae Lyonsiidae Lyonsiidae Lyonsiidae Sphenia fragilis (H. Adams & A. Adams, 1854) Mytidae Sphenia fragilis (H. Adams & A. Adams, 1854) Mytidae Mytididae Anygdalum sagittatum (Rehder, 1935) Musculus lateralis (Say, 1822) Botula fusca (Gmelin, 1791) Dacrydium vitreum (Møller, 1842) Crenella decussata (Montagu, 1808) Noetiidae Arcopsis adamsi (Dall, 1886) 03 Nuculanidae Nuculana concentrica (Say, 1824) Ostreidae Crassostrea sp. 01 Spathochlamys benedicti (Verrill & Bush [in Verrill], 1897) Lindapecten sp. Philobryidae Cratis antillensis (Dall, 1881)	01		01			01			01	01 01 01					01 05				02				01 01 01	CZUFS BIV-00029 CZUFS BIV-00030
Caryocorbula contracta (Say, 1822) Caryocorbula aff. contracta (Say, 1822) Caryocorbula chittyana (C. B. Adams, 1852) Caryocorbula chittyana (C. B. Adams, 1852) Crassatellidae Crassinella lunulata (Conrad, 1834) Gastrochaenidae Lamychaena hians (Gmelin, 1791) Limidae Lyonsidae Lyonsidae Lyonsidae Sphenia fragilis (H. Adams & A. Adams, 1854) Mytidae Amygdalum sagittatum (Rehder, 1935) Musculus lateralis (Say, 1822) Botula fusca (Gmelin, 1791) Dacrydium vitreum (Meller, 1842) Crenella decussata (Montagu, 1808) Noetiidae Arcopsis adamsi (Dall, 1886) Nuculanicae Nuculana concentrica (Say, 1824) Ostreidae Crassostrea sp. 01 Spathochlamys benedicti (Verrill & Bush [in Verrill], 1897) Lindapecten sp. Philobryidae Cratis antillensis (Dall, 1881)			01			01			01	01					05	01							01 01	CZUFS BIV-00030
Caryocorbula aff. contracta (Say, 1822) Caryocorbula swiftiana (C. B. Adams, 1852) Crassatellidae Crassinella lunulata (Conrad, 1834) Gastrochaenidae Lamychaena hians (Gmelin, 1791) Limidae Lyonsiidae Lyonsiidae Lyonsia sp. Myidae Sphenia fragilis (H. Adams & A. Adams, 1854) Mytildae Amygdalum sagittatum (Rehder, 1935) Musculus lateralis (Say, 1822) Botula fusca (Gmelin, 1791) Dacrydium vitreum (Møller, 1842) Crenella decussata (Montagu, 1808) Noetiidae Arcopsis adamsi (Dall, 1886) Ol Pectinidae Leptopecten bavayi (Dautzenberg, 1900) Iin Verrill, 1897) Lindapecten sp. Philobryidae Cratis antillensis (Dall, 1881)			01			01			01	01					05	01							01	CZUFS BIV-00030
Caryocorbula swiftiana (C. B. Adams, 1852) Caryocorbula chityana (C. B. Adams, 1852) Crassatellidae Crassinella lunulata (Conrad, 1834) Gastrochaenidae Lamychaen hinas (Gmelin, 1791) Limidae Lyonsiidae Lyonsiidae Lyonsia sp. Myidae Sphenia fragilis (H. Adams & A. Adams, 1854) Mytilidae Amygdalum sagittatum (Rehder, 1935) Musculus lateralis (Say, 1822) Botula fusca (Gmelin, 1791) Dacrydium vitreum (Moller, 1842) Crenella decussata (Montagu, 1808) Noetiidae Arcopsis adamsi (Dall, 1886) Ostreidae Crassostrea sp. 01 Pectinidae Leptopecten bavayi (Dautzenberg, 1900) Lindapecten sp. Philobryidae Cratis antillensis (Dall, 1881)			01			01			01	01					05									
1852) Caryocorbula chittyana (C. B. Adams, 1852) Crassatellidae Crassatellidae Crassitella lunulata (Conrad, 1834) Gastrochaenidae Lamychaena hians (Gmelin, 1791) Limidae Lyonsiidae Lyonsiidae Lyonsiidae Sphenia fragilis (H. Adams & A. Adams, 1854) Mytilidae Amygdalum sagittatum (Rehder, 1935) Musculus lateralis (Say, 1822) Botula fusca (Gmelin, 1791) Dacrydium vitreum (Møller, 1842) Crenella decussata (Montagu, 1808) Noetiidae Arcopsis adamsi (Dall, 1886) Osteridae Muculanidae Nuculanidae Nuculanidae Nuculanidae Crassostrea sp. 01 Pectinidae Leptopecten bavayi (Dautzenberg, 1900) 01 Spathochlamys benedicti (Verrill & Bush [in Verrill], 1897) Lindapecten sp. Philobryidae Cratis antillensis (Dall, 1881)			01			01			01						05								02	CZUFS BIV-00032
Caryocorbula chittyana (C. B. Adams, 1852)         Crassatellidae         Crassatellidae         Crassatellidae         Crassatellidae         Crassatellidae         Crassatellidae         Crassatellidae         Castrochaenidae         Lamychaena hians (Gmelin, 1791)         Limidae         Lyonsia sp.         Myidae         Sphenia fragilis (H. Adams & A. Adams, 1854)         Mytilidae         Amygdalum sagittatum (Rehder, 1935)         Musculus lateralis (Say, 1822)         Botula fusca (Gmelin, 1791)         Dacrydium vitreum (Møller, 1842)         Crenella decussata (Montagu, 1808)         Noetiidae         Arcopsis adamsi (Dall, 1886)       03         Nuculanidae       01         Pectinidae       01         Leptopecten bavayi (Dautzenberg, 1900)       01         Spathochlamys benedicti (Verrill & Bush [in Verrill], 1897)       01         Lindapeeten sp.       01         Philobryidae       01         Crass antillensis (Dall, 1881)       01			01			01									05									
1852) Crassatellidae Crassinella lunulata (Conrad, 1834) Gastrochaenidae Lamychaena hians (Gmelin, 1791) Limidae Lyonsiidae Lyonsiidae Lyonsiidae Lyonsia sp. Myidae Sphenia fragilis (H. Adams & A. Adams, 01 Mytilidae Amygdalum sagittatum (Rehder, 1935) Musculus lateralis (Say, 1822) Botula fusca (Gmelin, 1791) Dacrydium vitreum (Møller, 1842) Crenella decussata (Montagu, 1808) Noetiidae Arcopsis adamsi (Dall, 1886) O3 Nuculanidae Nuculana concentrica (Say, 1824) Ostreidae Crassostrea sp. 01 Pectinidae Leptopecten bavayi (Dautzenberg, 1900) 01 Spathochlamys benedicti (Verrill & Bush [in Verrill], 1897) Lindapecten sp. Philobryidae Cratis antillensis (Dall, 1881)			01			01																		
Crassatellidae Crassinella lunulata (Conrad, 1834) Gastrochaenidae Lamychaena hians (Gmelin, 1791) Limidae Lyonsiidae Lyonsia sp. Myidae Sphenia fragilis (H. Adams & A. Adams, 1854) Mytilidae Amygdalum sagittatum (Rehder, 1935) Musculus lateralis (Say, 1822) Botula fusca (Gmelin, 1791) Dacrydium vitreum (Moller, 1842) Crenella decussata (Montagu, 1808) Noetlidae Arcopsis adamsi (Dall, 1886) Ostreidae Crassostrea sp. Ostreidae Leptopecten bavayi (Dautzenberg, 1900) In Vertill, 1897) Lindapecten sp. Philobryidae Cratis antillensis (Dall, 1881)			01												01								06	CZUFS BIV-00033
Crassinella lunulata (Conrad, 1834)         Gastrochaenidae         Lamychaena hians (Gmelin, 1791)         Limidae         Lyonsiidae         Lyonsiidae         Lyonsiidae         Jyonsia sp.         Myidae         Sphenia fragilis (H. Adams & A. Adams, 1854)         Mytilidae         Amygdalum sagittatum (Rehder, 1935)         Musculus lateralis (Say, 1822)         Botula fusca (Gmelin, 1791)         Dacrydium vitrum (Møller, 1842)         Crenella decussata (Montagu, 1808)         Noetiidae         Arcopsis adamsi (Dall, 1886)         Nuculanidae         Nuculanidae         Crassostrea sp.         Ol         Pectinidae         Leptopecten bavayi (Dautzenberg, 1900)         Spathochlamys benedicti (Verrill & Bush [in Verrill], 1897)         Lindapecten sp.         Philobryidae         Cratis antillensis (Dall, 1881)			01												01									
Gastrochaenidae Lamychaena hians (Gmelin, 1791) Limidae Lyonsiidae Lyonsiidae Jyonsia sp. Myidae Sphenia fragilis (H. Adams & A. Adams, 1854) Mytilidae Amygdalum sagittatum (Rehder, 1935) Musculus lateralis (Say, 1822) Botula fusca (Gmelin, 1791) Dacrydium vitreum (Møller, 1842) Crenella decussata (Montagu, 1808) Noetiidae Arcopsis adamsi (Dall, 1886) O3 Nuculanidae Crassostrea sp. Philobryidae Cratis antillensis (Dall, 1881)			01													02			0.1				00	CZUEC DIV 00000
Lamychaena hians (Gmelin, 1791) Limidae Lyonsiidae Lyonsia sp. Myidae Sphenia fragilis (H. Adams & A. Adams, 1854) 01 Mytilidae Amygdalum sagittatum (Rehder, 1935) Musculus lateralis (Say, 1822) Botula fusca (Gmelin, 1791) Dacrydium vitreum (Meller, 1842) Crenella decussata (Montagu, 1808) Noetiidae Arcopsis adamsi (Dall, 1886) 03 Nuculanidae Nuculana concentrica (Say, 1824) Ostreidae Crassostrea sp. 01 Pectinidae Leptopecten bavayi (Dautzenberg, 1900) 01 Spathochlamys benedicti (Verrill & Bush [in Verrill], 1897) Lindapecten sp. Philobryidae Cratis antillensis (Dall, 1881)										03					01	02			01				06	CZUFS BIV-00099
Limidae Lyonsiidae Lyonsiidae Jyonsia sp. Myidae Sphenia fragilis (H. Adams & A. Adams, 1854) 01 Mytilidae Amygdalum sagittatum (Rehder, 1935) Musculus lateralis (Say, 1822) Botula fusca (Gmelin, 1791) Dacrydium vitreum (Møller, 1842) Crenella decussata (Montagu, 1808) Noetiidae Arcopsis adamsi (Dall, 1886) 03 Nuculanidae Nuculana concentrica (Say, 1824) Ostreidae Crassostrea sp. 01 Pectinidae Leptopecten bavayi (Dautzenberg, 1900) 01 Spathochlamys benedicti (Verrill & Bush [in Verrill], 1897) Lindapecten sp. Philobryidae Cratis antillensis (Dall, 1881)				02						03										01			01 02	CZUES DIV 00105
Lyonsiidae Lyonsia sp. Myidae Sphenia fragilis (H. Adams & A. Adams, 1854) Mytilidae Amygdalum sagittatum (Rehder, 1935) Musculus lateralis (Say, 1822) Botula fusca (Gmelin, 1791) Dacrydium vitreum (Møller, 1842) Crenella decussata (Montagu, 1808) Noetiidae Arcopsis adamsi (Dall, 1886) Ostreidae Crassostrea sp. Ostreidae Crassostrea sp. 01 Pectinidae Leptopecten bavayi (Dautzenberg, 1900) [in Verrill], 1897) Lindapecten sp. Philobryidae Cratis antillensis (Dall, 1881)	01			02						0.5										01			02	CZUFS BIV-00105
Lyonsia sp. Myidae Sphenia fragilis (H. Adams & A. Adams, 1854) Mytilidae Amygdalum sagittatum (Rehder, 1935) Musculus lateralis (Say, 1822) Botula fusca (Gmelin, 1791) Dacrydium vitreum (Møller, 1842) Crenella decussata (Montagu, 1808) Noetiidae Arcopsis adamsi (Dall, 1886) 03 Nuculanidae Nuculanidae Nuculanidae Nuculanidae Crasostrea sp. 01 Pectinidae Leptopecten bavayi (Dautzenberg, 1900) 01 Spathochlamys benedicti (Verrill & Bush [in Verrill], 1897) Lindapecten sp. Philobryidae Cratis antillensis (Dall, 1881)	01																						05	
Myidae       Sphenia fragilis (H. Adams & A. Adams, 1854)       01         Mytilidae       Amygdalum sagittatum (Rehder, 1935)       01         Musculus lateralis (Say, 1822)       Botula fusca (Gmelin, 1791)       0         Dacrydium vitreum (Møller, 1842)       Crenella decussata (Montagu, 1808)         Noetiidae       Arcopsis adamsi (Dall, 1886)       03         Nuculanidae       Nuculanidae       01         Pectinidae       01       Crassostrea sp.       01         Pectinidae       Leptopecten bavayi (Dautzenberg, 1900)       01         Spathochlamys benedicti (Verrill & Bush [in Verrill], 1897)       Lindapeeten sp.         Philobryidae       Cratis antillensis (Dall, 1881)       01	01									01													01	
Sphenia fragilis (H. Adams & A. Adams, 11854)       01         Mytilidae       Anygdalum sagittatum (Rehder, 1935)         Musculus lateralis (Say, 1822)       Botula fusca (Gmelin, 1791)         Dacrydium vitreum (Møller, 1842)       Crenella decussata (Montagu, 1808)         Noetiidae       Arcopsis adamsi (Dall, 1886)       03         Nuculanidae       Nuculanidae       01         Pectinidae       Crassostrea sp.       01         Pectinidae       Leptopecten bavayi (Dautzenberg, 1900)       01         Spathochlamys benedicti (Verrill & Bush [in Verrill], 1897)       Lindapecten sp.         Philobryidae       Cratis antillensis (Dall, 1881)	01									01													01	
1854)         Mytilidae         Amygdalum sagittatum (Rehder, 1935)         Musculus lateralis (Say, 1822)         Botula fusca (Gmelin, 1791)         Dacrydium vitreum (Møller, 1842)         Crenella decussata (Montagu, 1808)         Noetiidae         Arcopsis adamsi (Dall, 1886)         Nuculanidae         Nuculanidae         Nuculanidae         Crassostrea sp.         O1         Peetinidae         Leptopecten bavayi (Dautzenberg, 1900)         Spathochlamys benedicti (Verrill & Bush [in Verrill], 1897)         Lindapecten sp.         Philobryidae         Cratis antillensis (Dall, 1881)	01																							
Mytilidae Amygdalum sagittatum (Rehder, 1935) Musculus lateralis (Say, 1822) Botula fusca (Gmelin, 1791) Dacrydium vitreum (Møller, 1842) Crenella decussata (Montagu, 1808) Noetiidae Arcopsis adamsi (Dall, 1886) 03 Nuculanidae Nuculanidae Nuculanidae Nuculanidae Ostreidae Crassostrea sp. 01 Pectinidae Leptopecten bavayi (Dautzenberg, 1900) 01 Spathochlamys benedicti (Verrill & Bush [in Verrill], 1897) Lindapecten sp. Philobryidae Cratis antillensis (Dall, 1881)	01																01			13	04		19	CZUFS BIV-00100
Amygdalum sagittatum (Rehder, 1935)         Musculus lateralis (Say, 1822)         Botula fusca (Gmelin, 1791)         Dacrydium vitreum (Møller, 1842)         Crenella decussata (Montagu, 1808)         Noetiidae         Arcopsis adamsi (Dall, 1886)         Nuculanidae         Nuculanidae         Nuculanidae         Nuculanidae         Ostreidae         Crassostrea sp.         Ol         Pectinidae         Leptopecten bavayi (Dautzenberg, 1900)         Stathochlamys benedicti (Verrill & Bush [in Verrill], 1897)         Lindapecten sp.         Philobryidae         Cratis antillensis (Dall, 1881)	01												15										15	
Musculus lateralis (Say, 1822)         Botula fusca (Gmelin, 1791)         Dacrydium vitreum (Møller, 1842)         Crenella decussata (Montagu, 1808)         Noetiidae         Arcopsis adamsi (Dall, 1886)         O3         Nuculanidae         Nuculanidae         Nuculanidae         Crassostrea sp.         Crassostrea sp.         01         Pectinidae         Leptopecten bavayi (Dautzenberg, 1900)         Spathochlamys benedicti (Verrill & Bush [in Verril]], 1897)         Lindapeeten sp.         Philobryidae         Cratis antillensis (Dall, 1881)	01												10							02			02	CZUFS BIV-00048
Botula fusca (Gmelin, 1791)         Dacrydium vitreum (Møller, 1842)         Crenella decussata (Montagu, 1808)         Noetiidae         Arcopsis adamsi (Dall, 1886)         O3         Nuculanidae         Nuculanidae         Nuculanidae         Pectinidae         Crassostrea sp.       01         Pectinidae         Leptopecten bavayi (Dautzenberg, 1900)       01         Spathochlamys benedicti (Verrill & Bush [in Verrill], 1897)         Lindapecten sp.         Philobryidae         Cratis antillensis (Dall, 1881)				02						06					05	03				02	05		24	CZUFS BIV-00055
Dacrydium vitreum (Moller, 1842)         Crenella decussata (Montagu, 1808)         Noctiidae         Arcopsis adamsi (Dall, 1886)       03         Nuculanidae       03         Nuculanidae       03         Ostreidae       03         Crassostrea sp.       01         Peetinidae       01         Leptopecten bavayi (Dautzenberg, 1900)       01         Spathochlamys benedicti (Verrill & Bush [in Verrill], 1897)       1         Lindapecten sp.       Philobryidae         Cratis antillensis (Dall, 1881)																01							01	CZUFS BIV-00056
Crenella decussata (Montagu, 1808)         Noetiidae         Arcopsis adamsi (Dall, 1886)       03         Nuculanidae       03         Nuculanidae       03         Nuculanidae       03         Ostreidae       03         Crassostrea sp.       01         Pectinidae       01         Leptopecten bavayi (Dautzenberg, 1900)       01         Spathochlamys benedicti (Verrill & Bush [in Verrill], 1897)       01         Lindapecten sp.       Philobryidae         Cratis antillensis (Dall, 1881)       Cratis antillensis (Dall, 1881)				06						29						08							43	CZUFS BIV-00057
Noetiidae Arcopsis adamsi (Dall, 1886) 03 Nuculanidae Nuculanidae Nuculana concentrica (Say, 1824) Ostreidae Crassostrea sp. 01 Pectinidae Leptopecten bavayi (Dautzenberg, 1900) 01 Spathochlamys benedicti (Verrill & Bush [in Verrill], 1897) Lindapecten sp. Philobryidae Cratis antillensis (Dall, 1881)	03									07						01			01				12	CZUFS BIV-00062
Nuculanidae Nuculana concentrica (Say, 1824) Ostreidae Crassostrea sp. 01 Pectinidae Leptopecten bavayi (Dautzenberg, 1900) 01 Spathochlamys benedicti (Verrill & Bush [in Verrill], 1897) Lindapecten sp. Philobryidae Cratis antillensis (Dall, 1881)																								
Nuculana concentrica (Say, 1824) Ostreidae Crassostrea sp. 01 Pectinidae Leptopecten bavayi (Dautzenberg, 1900) 01 Spathochlamys benedicti (Verrill & Bush [in Verrill], 1897) Lindapecten sp. Philobryidae Cratis antillensis (Dall, 1881)	01									01						01							06	CZUFS BIV-00109
Ostreidae Crassostrea sp. 01 Pectinidae Leptopecten bavayi (Dautzenberg, 1900) 01 Spathochlamys benedicti (Verrill & Bush [in Verrill], 1897) Lindapecten sp. Philobryidae Cratis antillensis (Dall, 1881)																								
Crassostrea sp.01Pectinidae01Leptopecten bavayi (Dautzenberg, 1900)01Spathochlamys benedicti (Verrill & Bush [in Verrill], 1897)01Lindapecten sp.01Philobryidae01Cratis antillensis (Dall, 1881)01										01			01										02	CZUFS BIV-00092
Pectinidae Leptopecten bavayi (Dautzenberg, 1900) 01 Spathochlamys benedicti (Verrill & Bush [in Verrill], 1897) Lindapecten sp. Philobryidae Cratis antillensis (Dall, 1881)																	01			14			15	
Leptopecten bavayi (Dautzenberg, 1900) 01 Spathochlamys benedicti (Verrill & Bush [in Verrill], 1897) Lindapecten sp. Philobryidae Cratis antillensis (Dall, 1881)																							01	
Spathochlamys benedicti (Verrill & Bush [in Verrill], 1897) Lindapecten sp. Philobryidae Cratis antillensis (Dall, 1881)																								
[in Verrill], 1897) Lindapecten sp. Philobryidae Cratis antillensis (Dall, 1881)															02					02			05	CZUFS BIV-00072
Lindapecten sp. Philobryidae Cratis antillensis (Dall, 1881)	02			02					01	01						05							11	CZUFS BIV-00069
Philobryidae Cratis antillensis (Dall, 1881)	02			02					01	01						05							11	CZ013 BIV-00009
Cratis antillensis (Dall, 1881)															02								02	
Cratis sp.				06						49													55	CZUFS BIV-00083
										01						05							06	
Propeamussiidae																								
Parvamussium pourtalesianum (Dall,										01													01	CZUFS BIV-00093
1886)																								
Pteriidae																40								
Pinctada imbricata Röding, 1798 39	02		05	01					03	01						48	01	01		06	10			CZUFS BIV-00080
Pteria colymbus (Röding, 1798) 02									04														06	CZUFS BIV-00081
Semelidae																								
Cumingia lamellosa G. B. Sowerby I, 1833									01														01	CZUFS BIV-00090
										01													01	
Spondylidae Ungulinidae										01						08							01 08	
-																00								
Veneridae Couldia caring (C. P. Adams, 1845)	01			01					01	01									02				01	CZUES DIV 00090
Gouldia cerina (C. B. Adams, 1845)	01			01					01	01 01									02				05 01	CZUFS BIV-00089
Cyclinella sp. Abundance 48 00	01						00	00	18		02	00	16								21	01	1342	
48 00		02	07		00	01		00	10	504	04	00		00	58	240	30	08	08	205	54	111		
Richness 07 00	01 28	02	07	33	00	01	00						10	00	58	240	39	08	08	295		01	1242	

richness found (although some of the taxa were not identified on the species level) and approximately 3.81% of the individuals associated with macroalgae.

The bivalves associated with macroalgae were widely distributed across the three areas of the continental shelf studied (southern Alagoas, Sergipe and northern Bahia). However, only Arcidae (FO = 66.6%) was considered to occur constantly in more than 50% of the samples. The families Pteriidae (FO = 45.83%), Mytilidae (FO = 33.3%), Pectinidae (33.3%) and Corbulidae (FO = 29.1%) were considered common (FO  $\geq 25\% \leq 50\%$ ), while most families (S = 14) were considered rare (FO  $\leq 25\%$ ) (Fig. 2). No species was considered constant, but *Pinctada imbricata* (FO = 45.8%), *Arca zebra* (FO = 37.5%) and *Musculus lateralis* (FO = 29.1%) were common. Most species (S = 33) occurred in less than 25% of the samples and were therefore considered rare.

Regarding the variation in ecological descriptors, abundance varied significantly (p = 0.01) between seasons, with higher abundance during the rainy season (N = 1108 individuals). In contrast, no significant seasonal differences were found regarding richness (p = 0.1), diversity (p = 0.6) or equitativity (p = 0.6).

The variation in bivalve fauna among isobaths was significant for richness (p = 0.03), with an increase in species richness directly correlated with the increase in

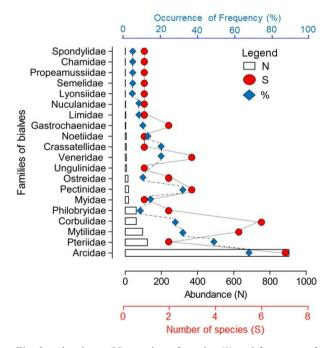


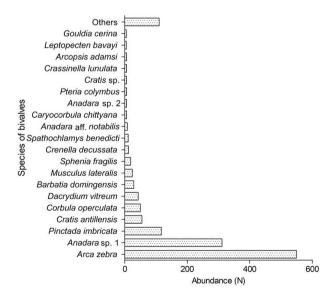
Fig. 2. Abundance (N), number of species (S) and frequency of occurrence (%) per bivalve family associated with macroalgae on the continental shelf between the southern portion of the state of Alagoas and the northern portion of the state of Bahia, including the state of Sergipe, in the dry and rainy seasons.

depth to the 50 m isobath (greatest depth sampled). No significant differences among isobaths were found for abundance (p = 0.2), diversity (p = 0.1) or equitativity (p = 0.4).

Among the predominant taxa, *Anadara* sp. 1 (Fr = 73%), *Corbula operculata* (Fr = 33%) and *Arca zebra* (Fr = 67%) were well represented at depths of 10, 25 and 50 m, respectively. *Pinctada imbricata* was well distributed at all depths, whereas a considerable number of the taxa were not representative in each bathymetric zone (Fig. 4). When standardizing the sampling effort using the number of individuals, the rarefaction curves indicate no variation in the number of species among the isobaths (Fig. 5), differing from the pattern found in the analysis weighted by the number of samples used in the GLM.

### DISCUSSION

The present study provides important insights regarding the composition of bivalves associated with macroalgae in shallow areas of the continental shelf between the southern portion of the state of Alagoas and the northern portion of the state of Bahia, with a greater sampling effort on the continental shelf off the state of Sergipe. The richness of bivalve taxa found in this study was higher than those found in a number of previous studies. Rocha and Martins (1998) found nine families and 24 species associated with calcareous algae



**Fig. 3.** Total abundance of bivalve species associated with macroalgae on the continental shelf between the southern portion of the state of Alagoas and the northern portion of the state of Bahia, including the state of Sergipe, in the dry and rainy seasons.

on the continental shelf off the state of Ceará. Jacobucci et al. (2006) recognized seven families and six species associated with Sargassum spp. off Queimada Pequena Island, on the southern coast of the state of São Paulo. Lacerda et al. (2009) identified seven families and 10 species associated with three different species of algae off Caiobá Beach in the state of Paraná. Cunha et al. (2013) found four families and only three species associated with brown algae of the genus Dictyota spp. in the Sebastião Gomes Reef and Abrolhos Archipelago of the state of Bahia. In contrast, Soares-Gomes and Pires-Vanin (2003) found greater bivalve richness (31 families and 59 species) compared to the present investigation and previous studies that collected specimens using a dredger and beam trawler. Soares-Gomes and Fernandes (2005) also found high bivalve richness (27 families and 44 species) on the continental shelf off Cabo Frio in the state of Rio de Janeiro, which is similar to the richness found in the present study. However, there were substantial differences regarding species composition between the study conducted by Soares-Gomes and Fernandes (2005) and the present investigation. It is noteworthy that all these studies were conducted in habitats with distinct algal species and/ or substrate types, sample sizes and sampling efforts and employed different collection methods. The lack

of standardization with regards to sampling explains the differences in richness and abundance among invertebrates associated with macroalgae (Nascimento and Rosso 2007).

In the bivalve fauna of the areas studied, there was a predominance of the families Arcidae, Corbulidae and Mytilidae. The latter two have stood out in some studies due to the richness found on macroalgae along the Brazilian coast and other ecoregions of the Western Atlantic (Jacobucci et al. 2006; Lacerda et al. 2009; Miloslavich and Huck 2009; Rodríguez and Campos 2013). A high abundance of taxa of the family Mytilidae has also been reported in studies on mollusk assemblages associated with the phytal environment off Caiobá Beach in the state of Paraná (Lacerda et al. 2009) and with seagrasses off Guayacán Beach in Venezuela (Miloslavich and Huck 2009). That families had low richness and abundance (e.g., Chamidae, Crassatellidae, Gastrochaenidae, Lyonsiidae and Spondylidae) in this study and other surveys of phytal bivalves (Rocha and Martins 1998; Jacobucci et al. 2006; Lacerda et al. 2009; Miloslavich and Huck 2009; Cunha et al. 2013; Rodríguez and Campos 2013) may be related to the unusual association between the individuals and macroalgae (i.e., lyonsiids are mostly known as infaunal bivalves and unusual in

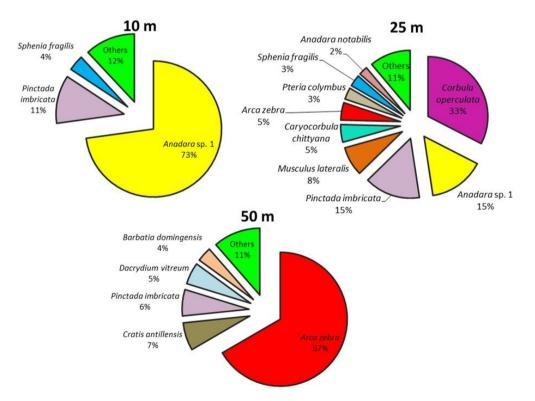
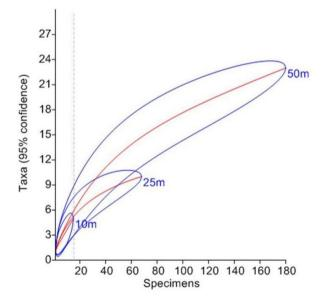


Fig. 4. Percentage abundance of bivalve species associated with macroalgae on the continental shelf between the southern portion of the state of Alagoas and the northern portion of the state of Bahia, including the state of Sergipe, at 10 m, 25 m and 50 m isobaths in the dry and rainy seasons.

algal holdfasts, spondylids are more diverse on hard substrate (Mikkelsen and Bieler 2008), and limids are frequent in small rocky crevices and uncommon on algae/algae-covered rocks (Redfern 2013)), aspects inherent to the structural complexity of macroalgae (Chemello and Milazzo 2002), hydrodynamic features as well as physical and environmental constraints (*i.e.*, chamids are epifaunal bivalves, most are stenohaline and intolerant to water turbidity conditions), predation rate (i.e., crassatellids are preyed on by vertebrates and other invertebrates and likely have a higher predation rate compared to other bivalves), sampling difficulty due to a restricted habitat (i.e., gastrochaenids are endolithic bivalves that construct calcareous tubes in hard substrate (Mikkelsen and Bieler 2008)), the lack of different sampling methods, etc.

Most bivalves sampled in this study typically occur in shallow coastal habitats, while a few taxa have also been recorded in deeper areas of the continental shelf, including the upper continental slope. In the present survey, the greatest richness and abundance of arcids, corbulids and mytillids was found at depths of 50 m. The taxa identified are usually collected on the inner continental shelf (Rios 2009; Tunnell Jr. et al. 2010; Redfern 2013), with some rarely found on the



**Fig. 5.** Rarefaction curves representing number of bivalve species associated with macroalgae on the continental shelf between the southern portion of the state of Alagoas and the northern portion of the state of Bahia, including the state of Sergipe, at the 10 m, 25 m and 50 m isobaths in the dry and rainy seasons. Red solid lines are rarefaction curves and blue polygons are 95% confidence intervals calculated from variance. Vertical dashed line represents the comparison among species among communities, standardizing the number of individuals at 17, which was the lowest abundance recorded among the three depths.

outer continental shelf and slope (Rios 2009; Tunnell Jr. et al. 2010).

The bivalves co-occurring with the macroalgae in the area studied were mainly members of the genera Arca, Anadara and Barbatia (Arcidae); Corbula and Carvocorbula (Corbulidae); and Musculus, Dacrydium and Crenella (Mytilidae). The association with arcids, corbulids, mytilids and other groups is recurrent in ecological studies (Soares-Gomes and Pires-Vanin 2003; Soares-Gomes and Fernandes 2005; Lacerda et al. 2009; Miloslavich and Huck 2009; Rodríguez and Campos 2013). Among the bivalves found in the present investigation, very limited information was found on members of the genus Lyonsia and in association with macroalgae along the Brazilian coast. Species in this genus usually live in shallow areas of the continental shelf with sandy bottoms (Mikkelsen and Bieler 2008; Tunnell Jr. et al. 2010). We did not identify any invasive bivalves in this survey.

The study area has well-defined dry and rainy seasons (greater rainfall in winter) and is strongly influenced by the variation in rainfall throughout the year. The bivalve fauna was ~ 4-fold more abundant during the rainy season (N = 1108) compared to the dry season (N = 276). Studying the structure and dynamics of the benthic megafauna off the coast of Sergipe, Guimarães (2010) found temporal variability in the mollusk fauna, with higher abundance during the rainy season. However, Cocentino et al. (2018) found no significant difference in the occurrence of the macroalgae that housed the Bivalvia used in this present study between the dry and rainy periods.

The richness of bivalves associated with macroalgae differed significantly among the bathymetric zones (10, 25 and 50 m), with the greatest richness found for the 50 m isobath. This is the same pattern obtained by Concentino et al. (2018) for both richness and biomass of the macroalgae. This is in agreement with data reported by Soares-Gomes and Pires-Vanin (2003), who also found a significant difference in bivalve fauna among the isobaths studied on the continental shelf off Ubatuba in the state of São Paulo and reported higher bivalve diversity values in the bathymetric range of 50 m. Soares-Gomes and Fernandes (2005) also found a very well-structured bivalve taxocenosis along the depth gradient studied on the continental shelf off Cabo Frio in the state of Rio de Janeiro.

The GLMs revealed greater species richness in the 50 m isobath. This may be related to the greater water transparency and the occurrence of thicker, poorly selected sediments capable of creating a more heterogeneous environment in the middle area of the continental shelf (Guimarães 2010; Lemos Júnior 2011), which enables more algae to develop (Pereira et al. 2014; Cocentino et al. 2018) and consequently provides more available habitats for colonization.

Soares-Gomes and Pires-Vanin (2003) also estimated greater bivalve richness for the 50 m isobath on the inner continental shelf off Ubatuba, Brazil using rarefaction analysis. The authors attributed this greater richness mainly to the physical factors of the habitat, such as changes in sediment characteristics and hydrological events, which cause bioturbation and make such environments unstable, contributing to increased richness and diversity. In addition to these factors, the heterogeneity of the bottom also contributes to greater shellfish diversity, as evidenced by Absalão (1991) on the continental shelf off of southern Brazil. In the state of Sergipe, the continental shelf has greater environmental heterogeneity beginning with the 25-m isobath, which translates to greater resource availability (Souza 2018) as well as greater richness, abundance and diversity of biological groups (Lemos Júnior et al. 2014; Pereira et al. 2014; Santos et al. 2017; Alcântara and Sigueira 2018; Cocentino et al. 2018; Guimarães et al. 2018; Vieira and Lemos Júnior 2018; Mendonça et al. 2019a b). Among the groups studied in the region, only the meiofauna does not follow the bathymetric pattern, but instead follows the bottom type pattern (Pinto et al. 2018).

#### CONCLUSIONS

The present study expands on the knowledge about the richness and composition of bivalves associated with the phytal environment over an extensive area of the continental shelf off northeastern Brazil. It can be concluded that bivalve richness has a direct relationship with depth, as there were fewer species in the shallower areas sampled and richer and consequently greater harboring capacity in the deepest zone of the continental shelf of the studied area. Unlike S, H' or J, abundance varied significantly between seasons, with higher number of bivalves collected in the rainy season. The study recorded a taxon in the family Lyonsiidae and genus *Lyonsia* that may be a new and endemic species for the coast of Brazil.

**Acknowledgments:** The authors are grateful to PETROBRAS S.A. (Brazilian Petroleum Co.) for making the collection and studying the material, the team of the Coastal Ecosystems Laboratory of the Federal University of Sergipe for processing the material and making the data available for study, Dr. Ivan C. Lemos Júnior (UFS) for helping us obtain the literature, CNPq (Proc. n° 870361/1997-0) and FAPESP (Proc.  $n^{\circ}$  19/20108-7) for the PhD scholarship granted to JWSS, and the anonymous reviewers for their contributions to revising the manuscript.

**Authors' contributions:** CRPG conceived the research ideas and designed the study. LRS, SFBL, JWSS and CRPG performed data analysis. All authors wrote and approved the final manuscript.

**Competing interests:** The authors declare that they have no competing interest.

**Availability of data and materials:** All the data are provided within the manuscript.

Consent for publication: Not applicable.

**Ethics approval consent to participate:** Not applicable.

#### REFERENCES

- Absalão RS. 1991. Environmental discrimination among soft-bottom mollusc associations off Lagoa dos Patos, South Brazil. Estuar Coast Shelf Sci 32:71–85.
- Alcântara AV, Siqueira KLF. 2018. Ictiofauna demersal da plataforma continental de Sergipe e sul de Alagoas. *In*: Carneiro MER and Arguelho MLPM (eds) Plataforma Continental de Sergipe e sul de Alagoas: Geoquímica e Comunidade bêntica. UFS, São Cristóvão, pp. 379–419.
- Araújo TCM, Lima RCA, Seoane JCS, Manso VAV. 2006. Alagoas. *In*: Muehe D (ed) Erosão e Progradação do Litoral Brasileiro. MMA, Brasilia, pp. 197–212.
- Balasuriya A. 2018. Coastal Area Management: Biodiversity and Ecological Sustainability in Sri Lankan Perspective. Biodiversity and Climate Change Adaptation in Tropical Islands 2018:701– 724. doi:10.1016/B978-0-12-813064-3.00025-9.
- Barros KVS, Rocha-Barreira CA. 2010. Caracterização da dinâmica espaço-temporal da macrofauna bentônica em um banco de *Halodule wrightii* Ascherson (Cymodoceaceae) por meio de estratificação. Rev Nord Zool 4:73–81.
- Brawley SH. 1992. Mesoherbivores. In: John DM, Hawkins SJ, Price JH. (eds) Plant–Animal Inter-actions in the Marine Benthos. Clarendon Press, Oxford, pp. 235–263.
- Carneiro MER, Arguelho MLPM. 2018. Plataforma Continental de Sergipe e sul de Alagoas: Geoquímica e Comunidade bêntica. UFS, São Cristóvão.
- Chavanich S, Harris LG. 2002. The influence of macroalgae on seasonal abundance and feeding preference of a subtidal snail, *Lacuna vincta* (Montangu) (Littorinidae) in the Gulf of Maine. J Molluscan Stud **68**:73–78. doi:10.1093/mollus/68.1.73.
- Chemello R, Milazzo M. 2002. Effect of algal architeture on associated fauna: Some evidences from phytal molluscs. Mar Biol **140:**981–990. doi:10.1007/s00227-002-0777-x.
- Cocentino ALM, Vieira IB, Reis TNV, Paes ET. 2018. Fitobentos da plataforma continental de Sergipe e sul de Alagoas. *In*: Carneiro MER, Arguelho MLPM (eds) Plataforma Continental de Sergipe e sul de Alagoas: Geoquímica e Comunidade bêntica. UFS, São Cristóvão.

Colwell RK, Chao A, Gotelli NJ, Lin S, Mao CX, Chazdon RL, Longino JT. 2012. Models and estimators linking individualbased and sample-based rarefaction, extrapolation, and comparison of assemblages. J Plant Ecol 5:3–21. doi:10.1093/ jpe/rtr044.

Crawley MJ. 2013. The R Book. 2° edition. Wiley, London, UK.

Cunha TJ, Güth AZ, Bromberg S, Sumida PYG. 2013. Macrofauna associated with the brown algae *Dictyota* spp. (Phaeophyceae, Dictyotaceae) in the Sebastião Gomes Reef and Abrolhos Archipelago, Bahia, Brazil. Cont Shelf Res **70**:140–149. doi:10.1016/j.csr.2013.09.001.

Dajoz R. 1983. Ecologia Geral. Vozes, Petrópolis.

- Dominguez JML, Ramos JMF, Rebouças RC, Nunes AS, Melo LCF. 2011. A Plataforma Continental do Município de Salvador: geologia, uso múltiplos e recursos minerais. Companhia Baiana de Pesquisa Mineral, Salvador.
- Flynn MN, Tararam AS, Wakabara Y. 1996. Effects of habitat complexity on the structure of macrobenthic association in a *Spartina altemiflora* marsh. Rev Bras Oceanogr 44:09–21. doi:10.1590/S1413-77391996000100002.
- Fontes LCS, Santos JR, Santos LA, Mendonça JBS, Santos MS. 2017. Geomorfologia da plataforma continental de Sergipe-Alagoas. *In*: Fontes LCS, Kowsmann RO, Puga-Bernabéu A (eds) Geologia e Geomorfologia da Bacia de Sergipe-Alagoas. UFS, São Cristóvão, pp. 24–61.
- Gelman A, Su Y. 2018. arm: Data Analysis Using Regression and Multilevel/Hierarchical Models. R package version 1.10-1.
- Gotelli NJ, Colwell RK. 2001. Quantifitying biodiversity: procedures and pitfalls in the measurement and comparison of species richness. Ecol Lett **4:**379–391. doi:10.1046/j.1461-0248.2001.00230.x.
- Guimarães CRP. 2010. Estrutura e dinâmica dos sedimentos superficiais e da fauna bêntica na plataforma continental de Sergipe. PhD dissertation, Federal University of Bahia.
- Guimarães CRP, Landim MF. 2017. Plataforma continental de Sergipe: caracterização, usos e prognósticos. *In*: Crestana S, Castellano EG, Rossi A (eds) Bens e Recursos Ambientais e o Direito Ambiental. Embrapa, Brasília, pp. 811–826.
- Guimarães CRP, Carvalho MAO, Sousa GS, Paes ET. 2018. Comunidade macrobêntica da plataforma continental de Sergipe e sul de Alagoas. *In*: Carneiro MER, Arguelho MLPM (eds) Plataforma Continental de Sergipe e sul de Alagoas: Geoquímica e Comunidade bêntica. UFS, São Cristóvão.
- Hammer O, Harper DAT, Ryan PD. 2001. Past Paleontological Statistics software package for education and data analysis. Palaeontologia Eletronica 41:1–9.
- Jacobucci GB, Leite FPP. 2002. Distribuição vertical e flutuação sazonal da macrofauna associada a Sargassum cymosum C. Agardh, na Praia do Lázaro, Ubatuba, São Paulo, Brasil. Rev Bras Zool 19:87–100. doi:10.1590/S0101-81752002000500004.
- Jacobucci GB, Güth AZ, Turra A, Magalhães CA, Denadai MR, Chaves AMR, Souza ECF. 2006. Assessment of Sargassum spp. Macrofauna at Queimada Pequena Island, Ecological Station of Tupiniquins, Southern coast of São Paulo State, Brazil. Biota Neotrop 6:1–8. doi:10.1590/S1676-06032006000200023.
- Johnson SC, Scheibling RE. 1987. Structure and dynamics of epifaunal assemblages on intertidal macroalgae Ascophyllum nodosum and Fucus vesiculosus in Nova Scotia, Canada. Mar Ecol Prog Ser 37:209–227.
- Knoppers BA, Carneiro MER, Fontes LCS, Souza WFL, Medeiros PRP. 2018. Plataforma continental de Sergipe e Alagoas. *In*: Carneiro MER, Arguelho MLPM (eds) Plataforma Continental de Sergipe e sul de Alagoas: Geoquímica e Comunidade bêntica. UFS, São Cristóvão.

- Lacerda MB, Dubiaski-Silva J, Masunari S. 2009. Malacofauna de três fitais da Praia de Caiobá, Matinhos, Paraná. Act Biol Paran 38:59–74. doi:10.5380/abpr.v38i0.16413.
- Leite FPP, Tambourgi MRS, Cunha CM. 2009. Gastropods associated with the green seaweed *Caulerpa racemosa*, on two beaches of the Northern coast of the State of São Paulo, Brazil. Strombus **16:**1–10.
- Leite FPP, Turra A. 2003. Temporal Variation in Sargassum Biomass, Hypnea Epiphytism and Associated Fauna. Braz Arch Biol Techn 46:665–671. doi:10.1590/S1516-89132003000400021.
- Lemos Júnior IC. 2011. Distribuição e aspectos tafonômicos de foraminíferos recentes na plataforma continental de Sergipe, Brasil. PhD Dissertation, Federal University of Bahia.
- Lemos Júnior IC, Machado AJ, Andrade EJ, Vieira FS, Guimarães CRP. 2014. Macroforaminíferos da plataforma continental de Sergipe, Brasil. Sci Plena **10**:1–11.
- Masunari S. 1983. The phytal of the alga *Amphiroa fragilissima* (Linnaeus) Lamaroux, 1816. Stud Neotrop Fauna E **18:**151–161. doi:10.1080/01650528309360628.
- Masunari S, Forneris L. 1981. O ecossistema fital uma revisão. Academia Brasileira de Ciências, Rio de Janeiro.
- Mendonça LMC, Guimarães CRP, Lima SFB. 2019a. Mollusk bycatch in trawl fisheries targeting the Atlantic seabob shrimp *Xiphopenaeus kroyeri* on the coast of Sergipe, northeastern Brazil. Pap Avulsos Zool 59:1–12. doi:10.11606/1807-0205/2019.59.33.
- Mendonça LMC, Guimarães CRP, Santos RC, Alves DFR, Barros-Alves SP, Silva SLR, Hirose GL.2019b. Decapod Crustaceans from the continental shelf of Sergipe, northeastern Brazil. Zootaxa **4712:3**01–344. doi:10.11646/zootaxa.4712.3.1.
- Mikkelsen PM, Bieler R. 2008. Seashells of Southern Florida: Living Marine Mollusks of the Florida Keys and Adjacent Regions. Princeton University Press, Princeton, USA.
- Miloslavich P, Huck E. 2009. Mollusk assemblages in seagrasses and macroalgal rocky shores in venezuela: implementing the NaGISA Protocol. Memoria de la Fundación La Salle de Ciencias Naturales **171**:81–98.
- Nakaoka M, Toyohara T, Matsumasa M. 2001. Seasonal and between-substrate variation in mobile epifaunal community in a multispecific seagrass bed of Otsuch Bay, Japan. Mar Ecol **22:**379–395. doi:10.1046/j.1439-0485.2001.01726.x.
- Nascimento EFI, Rosso S. 2007. Fauna associada às macroalgas marinhas bentônicas (Rhodophyta e Phaeophyta) da Região de São Sebastião, São Paulo. Braz J Ecol **1:3**8–51.
- Nibbaken JW. 1982. Marine Biology: an ecological approach. Harper & Row, New York, USA.
- Oliveira Junior EA, Kowsmann RO, Schreiner S, Ferreira ETI. 2017. Geomorfologia do talude da bacia de Sergipe-Alagoas. In: Fontes LCS, Kowsmann RO, Puga-Bernabéu A (eds) Geologia e Geomorfologia da Bacia de Sergipe-Alagoas. UFS, São Cristóvão, pp. 97–136.
- Pereira SMB, Torres J, Gestinari LMS. 2014. Composition and distribution of Deep Water Macroalgae Species from the Continental Shelf of Sergipe State, Brazil. Phytotaxa 190:250– 267. doi:10.11646/phytotaxa.190.1.15.
- Pielou EC. 1969. An introduction to Mathematical Ecology. Wilwy-Intercience, New York, USA.
- Pielou EC. 1975. Ecological Diversity. John Willey & Sons Inc., New York, USA.
- Pinto TK, Rocha EM, Ferreira RC, Silva MC, Guilherme BC. 2018. Meiofauna da plataforma continental de Sergipe e sul de Alagoas. *In*: Carneiro MER, Arguelho MLPM (eds) Plataforma Continental de Sergipe e sul de Alagoas: Geoquímica e Comunidade bêntica. UFS, São Cristóvão.

- Ray GC. 1991. Coastal-Zone Biodiversity Patterns. BioScience 41:490–498. doi:10.2307/1311807.
- R Core Team. 2017. A language and environmental for statistical computing. R Foundation for Statistical Computing, Vienna, Austria. https://www.R-project.org/. Accessed 10 Oct. 2019.
- Redfern C. 2013. Bahamian Seashells: 1161 species from Abaco, Bahamas. Bahamianseashells.com Inc., Florida, USA.
- Reis-Jr R, Oliveira ML, Borges GRA. 2015. RT4Bio: R Tools for Biologists (RT4Bio). R package version 1.0.
- Rios EC. 2009. Compendium of Brazilian sea shells. Evangraf, Rio Grande.
- Rocha CA, Martins IX. 1998. Estudo da malacofauna bêntica na plataforma continental do litoral oeste do estado do Ceará, Brasil. Arq C Mar **31:**65–72.
- Rodrigues CSL. 2001. Fauna de moluscos gastrópodes associados a Ulva lactuca L. (Chlorophyta) no recife Ponta do Percevejo, Maceió, Alagoas, Brasil. PhD Dissertation, Federal University of Pernambuco, Brazil.
- Rodríguez JQ, Campos NH. 2013. Moluscos asociados a ensamblajes macroalgales en el litoral rocoso de Córdoba, Caribe Colombiano. Boletin de Investig Mar y Costeras 42:101–120.
- Rosenfeld S, Aldea C, Ojeda J, Marambio J, Hüne M, Troncoso JS, Mansilla A. 2017. Molluscan assemblages associated with Gigartina beds in the Strait of Magellan and the South Shetland Islands (Antarctica): a comparison of composition and abundance. Polar Research 36:1297915. doi:10.1080/17518369. 2017.1297915.
- Ruttenberg BI, Granek EF. 2011. Bridging the marine-terrestrial disconnect to improve marine coastal zone science and management. Mar Ecol Prog Ser 434:203–212.doi:10.3354/ meps09132.

Santos RC, Silva SLR, Costa RC, Davanso TM, Hirose GL. 2017.

Evaluation of the management plan for penaeid shrimps in the Continental Shelf of Sergipe, Brazil. Bol Inst Pesca **43:**308–321. doi:10.20950/1678-2305.2017v43n3p308.

- Soares-Gomes A, Fernandes FC. 2005. Spatial distribution of bivalve mollusc assemblages in the upwelling ecosystem of the continental shelf of Cabo Frio, Rio de Janeiro, Brazil. Rev Bras Zool 22:73–80. doi:10.1590/S0101-81752005000100009.
- Soares-Gomes A, Pires-Vanin AMS. 2003. Padrões de riqueza e diversidade de moluscos bivalves na plataforma continental ao largo de Ubatuba, São Paulo, Brasil: uma comparação metodológica. Revista Landa 20:717–725.
- Souza JWS. 2018. Capitellidae (Annelida) na plataforma continental de Sergipe, Nordeste do Brasil: estrutura da comunidade e do habitat. PhD Dissertation, Federal University of Sergipe.
- Tararan AS, Wakabara Y. 1981. The mobile fauna especially Gammaridea of Sargassum cymosum. Mar Ecol Prog Ser 5:157– 163.
- Taylor RB, Cole RG. 1994. Mobile epifauna on subtidal brown seaweeds in northeastern New Zealand. Mar Ecol Prog Ser 115:271–282. doi:10.3354/meps115271.
- Tunnell Jr. JW, Andrews J, Barrera NC, Moretzsohn F. 2010. Encyclopedia of Texas Seashells: Identification, Ecology, Distribution, and History Natural History. College Station, Texas A & M University Press, Texas, USA.
- Vieira FS, Lemos Júnior IC. 2018. Foraminíferos da plataforma continental de Sergipe e sul de Alagoas. *In*: Carneiro MER and Arguelho MLPM (eds) Plataforma Continental de Sergipe e sul de Alagoas: Geoquímica e Comunidade bêntica. UFS, São Cristóvão, pp. 224–249.
- Viejo RM. 1999. Mobile epifauna inhabiting the invasive Sargassum muticum and two local seaweeds in northern Spain. Aquatic Botany 64:131–149. doi:10.1016/S0304-3770(99)00011-X.